
# CRIME IN NEVADA 2010



Earson Eity Mint, Earson Eity

**Brian Sandoval**Governor



Chris Perry Director

Patrick J. Conmay Division Chief

### Records and Technology Division

333 West Nye Lane, Suite 100 Carson City, Nevada 89706 Telephone (775) 684-6262 – Fax (775) 684-6265 www.nvrepository.state.nv.us

#### **FORWARD**

With great pride the Nevada Department of Public Safety, Records and Technology Division's Uniform Crime Reporting Program presents the seventeenth annual report of *Crime in Nevada 2010*. The name of the publication has been changed to accurately reflect its contents.

Without the efforts of Nevada's law enforcement agencies this publication would not be possible. We would like to extend our sincere thanks and appreciation to each agency for their dedication and commitment in providing accurate and timely crime statistics to the state Uniform Crime Reporting Program. In recognition, this year's theme is focusing on our contributing agencies specialized units. Let us be reminded of the service and sacrifice of our great state's law enforcement.

A new addition is included in this year's book. Criminal fingerprint submission statistics by arresting agency and offense class will be provided in this publication as well as all future editions of *Crime in Nevada*.

If we can be of assistance, please contact the Uniform Crime Reporting Program at 775-684-6261 or <a href="mailto:jporter@dps.state.nv.us">jporter@dps.state.nv.us</a>.

All category photos as well as the cover used with permission and provided by: http://www.ghosttowns.com/states/nv/nv.html

This publication is available online at: <a href="http://www.nvrepository.state.nv.us/ucr/crimejustice.shtml">http://www.nvrepository.state.nv.us/ucr/crimejustice.shtml</a>

Respectfully,

Patrick Conmay Division Chief





**Director Chris Perry** 

VISION: To be the premiere public safety agency and provide advanced law enforcement services to the citizens of Nevada. To support and empower DPS employees by encouraging diversity in the workforce, results oriented service, productivity and meaningful career growth. The DPS is committed to achieving the highest standards of excellence through the use of comprehensive training programs, progressive technology, federal, state and local government partnerships with interagency cooperation to ensure the safety of all citizens and visitors in Nevada.

MISSION STATEMENT: In partnership with the people of Nevada, the Department of Public Safety provides services in support of protecting our citizens and visitors by promoting safer communities through prevention, preparedness, response, recovery, education, and enforcement.



# STATE OF NEVADA DEPARTMENT OF PUBLIC SAFETY

Brian Sandoval, Governor

Chris Perry, Director Department of Public Safety

Patrick J. Conmay, Division Chief Records and Technology Division

Nicole Davis, Administrative Assistant IV Josh Porter, Statistician II Mindy McKay, Management Analyst I Dianne Draper, NCJIS Program Supervisor



#### **APPRECIATION**

The success of the Nevada Uniform Crime Reporting Program hinges on the complete, accurate and timely participation of all of Nevada's law enforcement agencies. The program was established with the support of criminal justice and law enforcement agencies statewide in July of 1991 (NRS 179A.078).

Although responsibility for actual development and execution of the program was vested in the Nevada Department of Public Safety, the individuals at the municipal, county and state levels who submit the raw data are the entities ultimately critical to viability. Accordingly, we recognize the following dedicated people.

Inez Dunmire

Boulder City Police Department

**Karen Carr** 

Carlin Police Department

**Becky Neep** 

Carson City Sheriff's Office

LaRonda Atchison

Churchill County Sheriff's Office

**Neva Herrold** 

Clark County School District PD

**Karis Drake** 

Douglas County Sheriff's Office

Lisa Kern

Elko County Sheriff's Office

Laura Mandros

Elko Police Department

Michelle Knight

Esmeralda County Sheriff's Office

Louise Wright

Eureka County Sheriff's Office

Glenda Dockery

Fallon Police Department

| Hillary Velado

Henderson Police Department

Darlene Thon

Humboldt County Sheriff's Office

Wendy Rogers

Lander County Sheriff's Office

**Corporal Stever** 

Lincoln County Sheriff's Office

Laura Richardson

Lovelock Police Department

Ben Hoge

Las Vegas Fire Department

**Rosie Watson** 

Las Vegas Metropolitan PD

**Nancy Hronesh** 

Lyon County Sheriff's Office

Commander Clarissa Larsen

Mesquite Police Department

Bryn Skvarna

Mineral County Sheriff's Office

Jean McGuire

Nevada Investigation Division

Trooper Mleczko

NHP Region I - Las Vegas

Amy Markesen

NHP Region II - Reno

Sgt. Troy Lindley

NHP Region III - Elko

Luz Cheng

North Las Vegas Police Department

Deputy Robert

Nye County Sheriff's Office

Kavla Stevens

Pershing County Sheriff's Office

Vikki Welding

Reno Police Department

**Teresa Wiley** 

Sparks Police Department

**Pete Litano** 

Sparks Fire Department

**Monique Cruse** 

Storey County Sheriff's Office

Natalie Infurno

Taxicab Authority

Kaylene Brady

TMCC Police Department

James Morrow

**UNLV Police Department** 

**Angelica Borrayo** 

**UNR Police Department** 

Lori Larson

Washoe County School District PD

Melissa Stoltz

Washoe County Sheriff's Office

**Bobbie Bostock** 

West Wendover Police Department

Capt. Scott Henroid

White Pine County Sheriff's Office

Denise Arguello

Winnemucca Police Department

**Helen Sturtevant** 

Yerington Police Department

#### **AUTHORITY**

The Sixty-Sixth Session of the 1991 Nevada Legislature created a Uniform Crime Reporting Program within the Central Repository.

#### NRS 179A.078

Uniform program for reporting crimes; advisory committee to assist in establishing and carrying out program.

NRS 179A.078 Uniform Program for Reporting Crimes: Establishment; purpose. The Director of the Department shall establish within the Central Repository a Uniform Program for Reporting Crimes that is designed to collect statistical data relating to crime or delinquency of children and to facilitate the collection and analysis of statistical data relating to crime at a central location.

(Added to NRS by 1991, 824; A 1993, 362; 1997, 454; 2005, 903)

# NEVADA



### **TABLE OF CONTENTS**

| Introduction  | 8    |
|---|------|
| Crime Factors   | 8    |
| Potential Uses of UCR Data                            | 9    |
| Reporting Procedure                                   | 10   |
| Hierarchy Rule  | 12   |
| Verification Procedure                                | 12   |
| Policy, Release of UCR Statistical Information        | 13   |
| Profile, State of Nevada                              | 14   |
| Nevada Crime Clock                                    | 15   |
| Crime in Nevada - Highlights                          | 16   |
| Nevada Index Crimes                                   | 18   |
| Nevada Statewide Index Crimes                         | 19   |
| Statewide Index Crimes/Clearances                     | 21   |
| Total Index Crimes in Nevada, 2000-2010               | 22   |
| Total Index Crimes and Clearances by County and Month | 23   |
| Annual Crimes/Clearances Summary                      | 24   |
| Comparison of Crimes/Clearances                       | 28   |
| Index Crimes: Violent                                 | 31   |
| Property  | 32   |
| Murder  | 33   |
| Rape  | 37   |
| Robbery   | 40   |
| Aggravated Assault                                    | 44   |
| Burglary  | 47   |
| Larceny-Theft   |      |
| Motor Vehicle Theft                                   |      |
| Arson   | 59   |
| Clearance Rates                                       | 63   |
| Arrest Data   | 65   |
| Hate Crimes   | 141  |
| Arrest Data - Drug & Liquor Violations                |      |
| Stolen and Recovered Property Values                  |      |
| Enforcement Personnel Employment Data                 |      |
| Enforcement Personnel Assaults                        |      |
| Classification of Offenses                            |      |
| Calculation of Rates                                  |      |
| Domestic Violence                                     |      |
| Protection Orders                                     |      |
| Crimes Committed Against Older Persons                | 2/18 |

#### INTRODUCTION

The Uniform Crime Reporting (UCR) Program is a nationwide cooperative effort of over 17,000 city, county, and state law enforcement agencies voluntarily reporting data on crime. The monthly contributions to Nevada's current program, with 39 local law enforcement agencies reporting full-time, represent a solid beginning in establishing an effective statewide criminal justice information system (CJIS). We invite remaining non-participating local law enforcement agencies to join their peers in this effort and to participate in this important program.

#### Inquiries concerning Uniform Crime Reporting may be directed to:

Department of Public Safety Records and Technology Division Uniform Crime Reporting 333 West Nye Lane Suite 100 Carson City, NV 89706 Tel (775) 684-6262

Ideally, UCR data will eventually merge with that of the other major components of the criminal justice system (i.e., prosecutors, courts, and corrections) to form an integrated system for the exchange of vital management information. The availability of such data will enhance law enforcement's proactive response to crime and justice in Nevada. The Nevada Department of Public Safety has administered the UCR Program as a statewide, standardized method of collecting statistics on crime as it is reported to law enforcement. The UCR program also produces a reliable set of criminal statistics for use in law enforcement administration, operation, and management. Additionally, Nevada's statistics are forwarded monthly to the FBI for inclusion in its annual report <u>Crime in the United States</u>.

We hope UCR data will be used over the years as a leading social indicator. With this annual report, Nevada's citizens can look to UCR as the primary information source on the nature and extent of crime in Nevada. Criminologists, sociologists, legislators, state and local planners, the media, and academicians can use the statistics for wide and varied research, planning, as well as for other applications.

#### CRIME FACTORS

Statistics gathered under the UCR Program are submitted by the participating law enforcement agencies of Nevada and represent a spectrum of crime on statewide, county, and municipal levels. Awareness of the presence of unique variables is necessary if fair and equitable conclusions are to be drawn. These crime-influencing factors are present, to some degree, in every community and their presence affects, in varying degrees, the crime developments of the community. Comparison of crime figures between communities should not be made without first considering individual factors present in each community. Crime, as an outgrowth of society, remains a social problem of grave concern and the police are limited in their role as to its detection and suppression. As stated by the President's Commission on Law Enforcement and Administration of Criminal Justice in its report, The Challenge of Crime in a Free Society, (Page 92):

But the fact that the police deal daily with crime does not mean that they have unlimited power to prevent it, or reduce it, or deter it. The police did not create and cannot resolve the social conditions that stimulate crime. They did not start and cannot stop the convulsive social changes that are taking place in America.

They do not enact the laws that they are required to enforce, nor do they dispose of the criminals they arrest. The police are only one part of the criminal justice system; the government is only one part of society. Insofar as crime is a social phenomenon, crime prevention is the responsibility of every part of society. The criminal process is limited to case-by-case operations, one criminal or one crime at a time.

Following are some conditions that will, by type and volume, affect crime that occurs from place to place.

- --Size and density of community population and the degree of urbanization in the surrounding area
- --Compositions of population with particular reference to youth concentration
- --Economic status of population, median income and job availability
- --Relative stability of population, including commuters, seasonal, and other transient types
- --Modes of transportation and area highway systems
- --Climate, including seasonal weather conditions
- --Cultural conditions such as educational, recreational, and religious characteristics
- --Standards governing appointments to the police force
- --Policies of prosecuting officials, the courts, correctional and parole/probation officials
- --Effective strength of law enforcement agencies
- --Attitude of the public toward reporting crime and participation in the prosecution of offenders
- --The administrative and investigative efficiency of local law enforcement agencies, including the degree of adherence to crime reporting standards
- --Organization and cooperation of adjoining and overlapping police jurisdictions

The primary goal of the UCR program is to identify crime and related problems. Statistics in this publication should not be used to measure or to evaluate workloads and results of individual contributing departments. While most police agencies are collectively viewed as crime-fighting units, considerable independent research shows only a small portion of the workload of many departments is spent fighting crime. Because of other assigned duties, the peculiar cycle of crime and clearances, and different community factors that normally affect crime statistics, no conclusions regarding individual departments should be made without consulting directly with the agency being analyzed.

Crime rates in this publication are based on the resident population of the state and its subdivisions as established and published by the Nevada State Demographer. Population estimates are revised annually. Seasonal population figures are too inaccurate and fluctuate too rapidly to be used in the determination of crime rates. Most Nevada communities experience rather wide seasonal population fluctuations due to the nature of the state's major industries, gaming and tourism. Accordingly, actual crime rates per thousand reported here may appear higher than might be expected for a community of comparable size without substantial fluctuations. This should not deter police administrators from using the data for planning and administrative purposes. Local seasonal population data is available which can be utilized for further statistical refinements.

Additionally, readers are cautioned not to make direct comparisons between crime rates reported for Nevada communities and those of communities of similar size in other states without first carefully analyzing and applying local modifying factors.

#### POTENTIAL USES OF UCR DATA

The Nevada program is unique among similar state programs as it is dedicated to doing more than just gathering statistics. The program is dedicated to providing statistical support services to its contributors and to produce a variety of reports, or crime profiles, on an as-needed basis. These crime profiles will set the stage for extensive use of the data by police administrators and other criminal justice agencies.

Persons reading this report may ask, "How good are Uniform Crime Reports and how can they be used?" Initial responses that come to mind may be limited, but as the information is examined more closely, many and varied uses are discovered. Foremost is keeping the public informed as to the volume and nature of crime, that they may judge and act accordingly. In actuality, UCR is a multi-faceted vehicle of many uses. Here are a few, but by no means all such uses, as they relate to different groups and agencies.

#### **Law Enforcement Contributors**

Administrative information relating to:

- 1. Budget need and justification
- Staffing number needed relating to state average number of employees vs. population and crime rate
- 3. Department composition Patrol, Administration, Jail, Laboratory, Detective Division, Juvenile
- 4. Identification of specific problem crimes

- 5. Disbursement of personnel and shifts in accordance with the crime picture of individual communities with avoidance of duplication of services in cases of concurrent jurisdiction
- 6. Training according to crime problem prioritization
- 7. Equipment procurement by justified need
- 8. Selective enforcement by crime volume, particular times, and seasons through UCR information
- 9. Crime Profiles identification of problems unique to individual communities
- 10. Long-range Planning as anticipated by crime trends

#### **Governor and Legislature**

- 1. Broad, accurate picture of crime in Nevada by location, volume, type, and rate, as reported and derived from records of all participating enforcement agencies
- 2. Guide to validate funding needs of special interest groups and their requests for funding of the same
- 3. Need for more or fewer specialized programs
- 4. Identification of crime trends and their relationship(s) to training, courts, corrections, and other criminal justice agencies
- 5. Identification of various social problems relating to drugs, alcohol, juveniles and rehabilitation
- 6. Effectiveness of various social programs related to drugs, alcohol, juveniles and rehabilitation

#### **Courts - Prosecution**

- 1. Valuable general research information on crimes within the areas being served
- 2. Crime trend information
- 3. Identification of specific crimes to be considered in the prosecutorial and judicial processes

#### **Press**

A factual source for use in reporting crime and socially-related problems

#### **Social Agencies**

- 1. Identification of problem areas for concentration of remedial activities
- 2. Application for general evaluation of program effectiveness

#### **Educational Institutions**

Educators at all levels can use UCR data for various studies, budget preparation, and planning.

The above listed are a few possible uses, undoubtedly many more exist. The larger the UCR database becomes, the clearer its value will become. Since effective problem solving begins with problem identification, UCR will continue to be meaningful for years to come.

Nevada UCR believes the data provided here can serve as a catalyst for some departments to establish modern record systems for the first time. With other agencies it may spur emplacement of needed system upgrades. This will enable administrators at the chief and sheriff levels to be able to take a renewed look at their departments, potentially effecting beneficial internal operational changes. Awareness by subordinate personnel that their reports and arrest information are being used, not just filed away, will result in better and more comprehensive reporting. Finally, the periodic release of crime information to the general public will keep the crime problem in its proper perspective.

#### REPORTING PROCEDURE

In Nevada's UCR, contributing law enforcement agencies are wholly responsible for compiling their own crime reports and submitting them to the Uniform Crime Reporting Section of the Records and Technology Division in Carson City. The UCR Program, to maintain data quality and uniformity, furnishes to the contributing agencies continuous training and instruction in Uniform Crime Reporting procedures. All contributors are also given data submission guidelines, report forms, and a UCR Guide furnished by the FBI that outlines, in detail, procedures to score and to classify offenses. The guide illustrates and discusses the monthly and annual report forms.

A centralized record system is vital to the sound operation of any law enforcement agency. It is an essential element for crime reporting. Trained UCR personnel at the state level assist contributors in following established reporting procedures.

Law enforcement agencies (state, county and municipal) report the number of offenses that become known to them in the following crime categories:

#### 1. Criminal Homicide

- a. Murder and Non-Negligent Manslaughter
- b. Manslaughter by Negligence (not an index crime)

#### 2. Forcible Rape

- a. Rape by Force
- b. Attempts to Commit Forcible Rape

#### 3. Robbery

- a. Firearm
- b. Knife or Cutting Instrument
- c. Other Dangerous Weapon
- d. Strong-Arm (Hands, Fists, Feet, etc.)

#### 4. Assault

- a. Firearm
- b. Knife or Cutting Instrument
- c. Other Dangerous Weapon
- d. Hands, Fists, Feet, etc, Aggravated
- e. Hands, Fists, Feet, Not Aggravated (not an index crime)

#### 5. Burglary

- a. Forcible Entry
- b. Unlawful Entry No Force
- c. Attempted Forcible Entry

#### 6. Larceny-Theft (except motor vehicle theft)

#### 7. Motor Vehicle Theft

- a. Autos
- b. Trucks and Buses
- c. Other Vehicles

#### 8. Arson

In addition, the agencies submit the number of arrests recorded, by sex and age, for 21 other "Part II" offenses. Descriptions of these offenses are provided under the offense classification section.

Another facet of the UCR Program involves the collection of "hate crimes". In 1990, the President of the United States signed into law the "Hate Crime Statistics Act of 1990". The data identifies crimes that manifest evidence of prejudice based on race, religion, sexual orientation, ethnicity, and physical or mental disabilities.

Whenever complaints of crime are determined through investigation to be unfounded or false, they are subtracted from the actual count. The number of "actual offenses known" in these crime categories is reported to the Nevada UCR Unit whether or not anyone is arrested for the crime; the stolen property is recovered; prosecution is undertaken; or any other restrictive consideration is in effect.

Other data configurations which contributing agencies tally through the UCR system are as follows:

- --Number of crimes cleared by arrest or exceptional means
- --Number of crimes cleared involving persons under age 18
- --Number of enforcement officers killed or assaulted
- --Type and value of property stolen and recovered

- --Number of arrests for all criminal acts (except traffic violations), broken out by arrestee age, sex and race
- --Number of sworn and civilian enforcement personnel employed by agency type

#### HIERARCHY RULE

The experience of law enforcement agencies handling UCR data shows that, for the most part, offenses of law occur singly as opposed to many being committed simultaneously. In these single-offense situations, it must be decided whether the crime was one of the Index Offenses, and if so, it is scored accordingly. However, if several offenses are committed at the same time by a person or a group of persons, a different approach must be used in classifying and scoring. As a general rule, a multiple-offense situation requires classification of each of the offenses and identification of those that are Part I crimes. The Part I offenses involved must then be located within their ranked list, which goes from most to least priority. The offense, which is highest on the list, is scored. The other offenses involved in the incident are ignored. The Hierarchy Rule, which requires counting only the highest offense on the list and ignoring all others, applies only to crime reporting and does not affect the number of charges for which the defendant may be prosecuted in the courts.

#### VERIFICATION PROCEDURE

Data uniformity and accuracy is of primary concern under this program. With coverage of approximately 39 reporting jurisdictions within the State of Nevada, the problems with attaining uniformity are apparent. Issuance of instructions and training of personnel within contributing agencies does not complete the role of the UCR Unit. It is standard operating procedure to examine each incoming report for mathematical accuracy and completeness.

Clearance factors, recovery rates, and other elements are scrutinized and changes are suggested to the contributors where needed. In the instance of minor mathematical corrections, the contributing agency is either contacted by mail, fax, telephone, e-mail or in-person visitations made by qualified UCR Program personnel.

The possibility of report duplication requires constant verification through internal consistency checks. If duplication is suspected, the contributing agency is immediately contacted and the matter is resolved in accordance with guidelines. Continual analysis of reports is ongoing to assist contributors, and to maintain the quality necessary for a factual and successful program. In addition, an FBI Quality Assurance Group periodically visits contributors to cooperatively assist in necessary auditing of records and reporting methods.

Regardless of the extent of the quality control process employed by the Uniform Crime Reporting Unit, the accuracy of the data assembled under this program depends on the sincere effort exerted by each contributor to meet the necessary standards of reporting. We are especially grateful to the UCR support staff in each contributing agency for their diligence and persistence, and for their constant attention to reporting policies and procedures.

#### STATEMENT OF POLICY FOR RELEASE OF UCR STATISTICAL INFORMATION

The following policies provide guidance concerning the release of UCR statistical information. Prior to being released, all information is approved by senior UCR staff.

- 1. This report is available on a computer CD by request, or on the Criminal History Repository website at <a href="http://nvrepository.state.nv.us/crimejustice.shtml">http://nvrepository.state.nv.us/crimejustice.shtml</a>
- 2. UCR statistical monthly reports are available online at http://nvrepository.state.nv.us/monthlyucr.shtml
- 3. Information contained in the published annual report may be released via telephone, letter, etc., to any interested party.
- 4. All requests for unpublished information should be directed to the UCR Program Supervisor at (775) 684-6242 or email ddraper@dps.state.nv.us
- 5. These special requests will be honored only for the current reporting year.
- 6. Law enforcement agencies may receive interim, unpublished, specialized reports germane to their agency upon request.

#### PROFILE OF THE STATE OF NEVADA

This profile is presented to provide some general knowledge and facts about the State of Nevada. The information might assist users of this publication in understanding the environment in which reported crime incidence and arrest data occurred.

#### **NEVADA FACTS AND FIGURES**

- ---Nevada is the seventh largest state in the United States, covering 109,826 square miles. The state's long western border is shared with California, the most populous state in the Union. On its northern and eastern borders are the states of Oregon, Idaho, Utah, and Arizona. The state's longest distance from the northwest corner to the southern tip is approximately 600 miles. At the widest point it is nearly 350 miles.
- ---Nevada consists of seventeen counties, ranging in size from 153 square miles for the state capitol of Carson City to over 18,000 square miles for Nye County, one of the largest counties in the United States.
- ---The geography of the state consists of rugged desert and mountain terrain, with the highest mountain peak (Boundary Peak in Esmeralda County) having an elevation of 13,146 feet above sea level and the lowest point on the Colorado River having an elevation of 490 feet.
- ---Nevada has a four-season climate, with wide variations between its northern and southern latitudes. Low temperatures in the north can go well below zero in the winter months, while high temperatures in the south can climb well over 100° Fahrenheit in the summer. It is the most arid state in the country, receiving an average of less than ten inches of precipitation annually.
- ---Of Nevada's total land area, 85.3% is controlled by the federal government. State and local governments control .3% and 1.6% falls under the jurisdiction of 22 American Indian Reservations. The United States military, which has a significant presence, has also reserved large areas.
- ---Nevada's population increased by over 54% between 1980 and 1990 (from 800,508 to 1,236,130), 60.0% from 1990 to 2000 (1,236,130 to 2,065,610) and 31% from 2000 to 2010 (2,065,610 to 2,700,551) Nevada has had one of the fastest rates of growth in the nation for the past several years. Due to these tremendous long-term increases, several communities have been hard-pressed to provide necessary infrastructures. Despite this growth, Nevada remains one of the most sparsely populated states, with about 25 people per square mile. Fully 88% of the state's total population is located in the counties of Clark (1,951,269 72%) and Washoe (421,407–16%).
- ---The Nevada State Demographer-University of Nevada, Reno, estimates the following population composition for Nevada in 2010: White, 66%; Hispanic, 27%; African Americans, 8%; Asian, Pacific Islanders, 7%, American Indians, Eskimo, Aluet 1%. Age 1-4, 7%, Ages 5-19, 20%, Ages 20-64, 61% and ages 65 and over, 12%. Males, 51%, and Females, 49%.
- ---Tourism and gaming are the state's largest industries. The gaming industry generated revenue of \$10,405,018,000 in 2010. Approximately 50,101,227 people visited in 2010. These and other interesting statistics are available at <a href="https://www.travelnevada.com">www.travelnevada.com</a> at the top of page click "Press" and "Visitor Statistics". Of concern to Nevada is the rapid spread of gaming to other states and Indian reservations. The Las Vegas area has responded by expanding and building huge "destination" or "theme" resorts, catering to a broader spectrum of interests.
- ---Nevada is the largest gold producer in the United States and ranks in the top ten in the world. The bulk of this mining boom has occurred within the past fifteen years and has primarily taken place in the rural northern part of the state.

# NEVADA CRIME CLOCK - 2010 HIGHLIGHTS



One
INDEX CRIME OFFENSE
every 5 minutes, 39 seconds

One **VIOLENT CRIME**every 28 minutes, 44 seconds

One **MURDER** every 2 days, 6 hours

One
RAPE
every 9 hours, 9 minutes

One **ROBBERY** every 1 hour, 39 minutes

One
AGGRAVATED ASSAULT
every 44 minutes, 22 seconds

One
PROPERTY CRIME
every 7 minutes, 2 seconds

One **BURGLARY** every 23 minutes, 39 seconds

One **LARCENY**every 12 minutes, 33 seconds

One
MOTOR VEHICLE THEFT
every 51 minutes, 38 seconds

One
ARSON
every 19 hours, 22 minutes

The crime clock should be viewed with care. Being the most aggregate representation of UCR data, it is designed to convey the annual reported crime experience by showing the relative frequency of occurrence of the Index Offenses. This mode of display should not be taken to imply regularity in the commission of the offenses; rather, it represents the annual ratio of crime to fixed time intervals.

### **CRIME IN NEVADA 2010 - HIGHLIGHTS**

**CRIME RATE** 

The Nevada Crime Rate is based on the occurrence of an index offense per 1,000 residents of the state. Municipal and county rates are based on their individual populations. The state crime rate for 2010 was 33.4 per 1,000. The comparable rate for 2009 was 36.4. The state population utilized was 2,724,634 the latest available estimate for 2010 from the State Demographer, Bureau of Business and Economic Research, University of Nevada, Reno.

**INDEX OFFENSES** 

Law Enforcement reported 92,995 Index Offenses in 2010, a decrease of 6,760 offenses (6.8%) from the 99,755 offenses reported in 2009. Nevada's ten-year average for total index offenses (2001-2010) was 107,043.

**VIOLENT CRIMES** 

Murder, rape, robbery and aggravated assault make up the "violent crimes" category. Violent crimes as a group decreased by 309 offenses from 2009 for a 1% decrease. During 2010 violent crimes totaled 18,285. The 2009 total was 18,594. Violent crimes accounted for 19.7% of all reported Index Crimes (18.6% in 2009) and displayed a crime rate of 6.7 per 1,000 population. Nevada's ten-year average for violent crimes (2000-2009) was 16,256.

**PROPERTY CRIMES** 

Property crimes, consisting of burglary, larceny, motor vehicle theft, and arson decreased in 2010 by 6,451 offenses (7.9%) from 2009. There were 74,710 offenses reported in 2009, with 81,161 reported in 2009. Property crimes accounted for 80.3% of all index crimes in 2009, with a crime rate of 27.3 offenses per 1,000 population. Nevada's ten-year average for property crimes (2001-2010) was 90,787.

**MURDER** 

There were 161 murders committed in Nevada during 2010, down 9 (5%) from the 170 murders reported in 2009. Law enforcement cleared 132 murders this year (82%). Nevada's tenyear average for homicide offenses (2001-2010) was 188.

**RAPE** 

Forcible and attempted rapes decreased by 58 during 2010. There were 956 offenses reported to enforcement in 2010, compared to 1,014 in 2009. Of the total, 798 were actual rapes, while 158 were classified as attempts. Nevada's ten-year average for rape offenses (2001 - 2010) was 990.

**ROBBERY** 

Robberies decreased by 749 offenses (12.3%), from 6,045 in 2009 to 5,296 in 2010. Nevada's ten-year average for robbery offenses (2001-2010) was 5,665.

AGGRAVATED ASSAULT

Nevada law enforcement reported 11,872 aggravated assaults during 2010, an increase of 507 (4.4%) from the 2009 figure of 11,365. In addition, there were 36,777 simple assaults in 2010. Nevada's ten-year average for aggravated assault offenses (2001-2010) was 9,413.

#### **BURGLARY**

Burglary increased in 2010 by 194 offenses (1%) from the 2009 total of 22,029. The 22,223 burglaries reported in 2010 resulted in property loss totaling \$71,583,560. Burglaries represented 24% of all reported Index Offenses. Nevada's ten-year average for burglary offenses (2001-2010) was 22,329.

#### **LARCENY**

The number of larcenies reported in Nevada for 2010 totaled 41,856, a decrease of 4,380 offenses (9%) from the 2009 figure of 46,236. Thefts from buildings represented 16.7% of all larceny crimes reported. Nevada's ten-year average for larceny-theft offenses (2001-2010) was 48,795.

#### **MOTOR VEHICLE THEFT**

The number of motor vehicle thefts decreased by 2,188 (17.7%) during 2010, from 12,367 in 2009 to 10,179. Nevada's ten-year average for motor vehicles stolen (2001-2010) was 19,035.

#### **ARSON**

Arson was added to the list of reportable index crimes in 1980. During 2010 there were 452 arsons reported in Nevada, compared to 529 in 2009. This represents a decrease of 14.6%. Estimated property loss from these offenses totaled \$6,068,375. Nevada's ten-year average for arson (2001-2010) was 629.

#### STOLEN/RECOVERED PROPERTY

During 2010 law enforcement agencies recorded \$168,482,884 worth of property stolen during the commission of index crimes. They were able to recover \$29,484,425 (17.5%).

#### **CLEARANCE RATE**

Law enforcement agencies cleared 25.4% of all index crimes in Nevada in 2010, an increase of .4% over 2009. Nationally, 22.1% were cleared in 2009.

#### **ARRESTS**

The total number of persons arrested, summoned, or cited by enforcement in 2010, including juveniles and adults, was 159,449 a 9.4% decrease over the 2009 total of 176,153. Drug arrests by the Department of Public Safety, Investigation Division in 2010 were 383. Nevada's total arrest rate per 1,000 population in 2010 was 54.9. This does not include drug or DUI arrests by the Nevada Highway Patrol.

#### POLICE EMPLOYMENT DATA

Statewide there were 5,852 full-time sworn law enforcement officers in Nevada in 2010. This represents a ratio of 2.14 officers per 1,000 population. Nationally the average ratio per 1,000 was 3.0 in 2009.

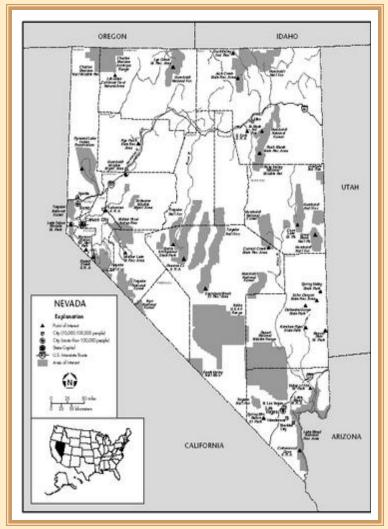
#### **OFFICER ASSAULTS**

Nevada law enforcement officers experienced 458 assaults in 2010, a decrease of 208 (30%) from the 666 reported in 2009. Law enforcement cleared 426 (93.0%) of all assaults on personnel.

# INDEX CRIMES

The first inhabitants of what is now Nevada arrived about 12,000 years ago. They were fishermen, as well as hunters and food gatherers, for the glacial lakes of the ancient Great Basin were then beginning only to recede. Numerous sites of early human habitation have been found, the most famous being Pueblo Grande de Nevada (also known as Lost City). In modern times, four principal Indian groups have inhabited Nevada: Southern Paiute, Northern Paiute, Shoshoni, and Washo.

Probably the first white explorer to enter the state was the Spanish priest Francisco Garces, who apparently penetrated extreme southern Nevada in 1776. The year 1826 saw Peter Skene Ogden of the British Hudson's Bay Company enter the northeast in a prelude to his later exploration of the Humboldt River; the rival



American trapper Jedediah Smith traversed the state in 1826–27. During 1843–44, John C. Frémont led the first of his several expeditions into Nevada.

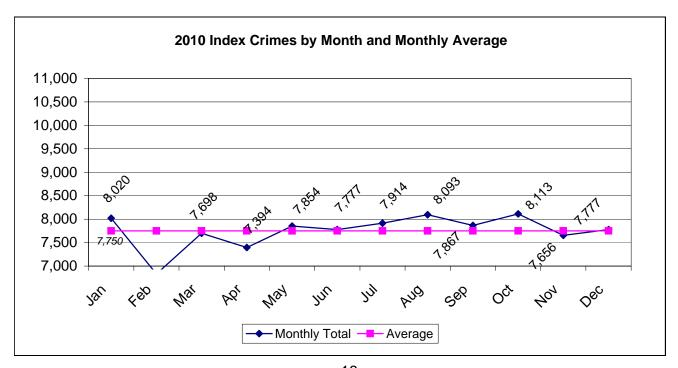
For more Nevada history go to <a href="http://www.city-data.com/states/Nevada-History.html">http://www.city-data.com/states/Nevada-History.html</a>

# 2008-2010 Nevada Index Crimes

The figures displayed here represent the latest three calendar-years of data collection and compilation under the state-run Nevada UCR Program. Thirty-seven agencies are currently reporting UCR data, covering 99% of the state's population.

Crime rates as they appear in this publication are per 1,000 population. No attempt is made to incorporate transient populations or other factors which contribute to the ratio and the types of crime in given areas. Any effort to make comparisons of crime rates between areas should be tempered by these population and environmental variables.

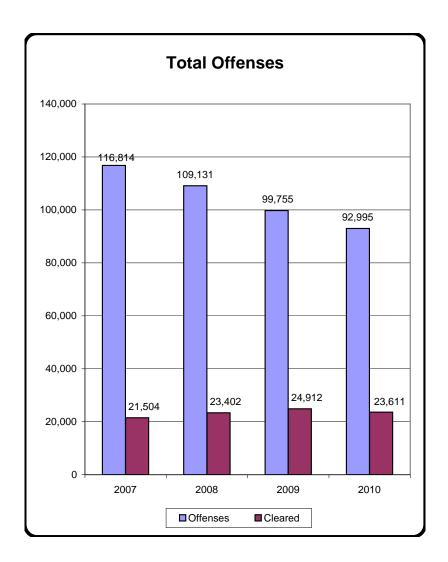
| Offense            | Numbe   | er of Off | enses  | Perc   | ent of T | otal   |   | Rate  | :/1,000 F | Рор   |
|--------------------|---------|-----------|--------|--------|----------|--------|---|-------|-----------|-------|
|                    | 2008    | 2009      | 2010   | 2008   | 2009     | 2010   | _ | 2008  | 2009      | 2010  |
| Murder             | 168     | 170       | 161    | 0.15   | 0.17     | 0.17   |   | 0.06  | 0.06      | 0.06  |
| Rape               | 1,102   | 1,014     | 956    | 1.01   | 1.02     | 1.03   |   | 0.40  | 0.37      | 0.35  |
| Robbery            | 6,473   | 6,045     | 5,296  | 5.93   | 6.06     | 5.69   |   | 2.36  | 2.21      | 1.94  |
| Aggravated Assault | 11,097  | 11,365    | 11,872 | 10.17  | 11.39    | 12.77  |   | 4.05  | 4.15      | 4.35  |
| Burglary           | 24,156  | 22,029    | 22,223 | 22.13  | 22.08    | 23.90  |   | 8.82  | 8.04      | 8.14  |
| Larceny            | 49,575  | 46,236    | 41,856 | 45.43  | 46.35    | 45.01  |   | 18.10 | 16.88     | 15.32 |
| MV Theft           | 15,904  | 12,367    | 10,179 | 14.57  | 12.40    | 10.95  |   | 5.81  | 4.52      | 3.73  |
| Arson              | 656     | 529       | 452    | 0.60   | 0.53     | 0.49   | _ | 0.24  | 0.19      | 0.17  |
| Total              | 109,131 | 99,755    | 92,995 | 100.00 | 100.00   | 100.00 | _ | 39.85 | 36.42     | 34.04 |

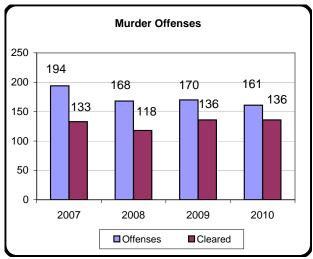


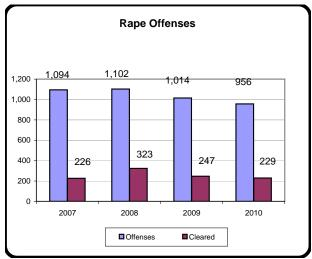
<sup>18</sup> 

<sup>\*</sup>The criminal statistics within this publication are only those criminal statistics reported to the Uniform Crime Reporting Program by the participating law enforcement agencies.

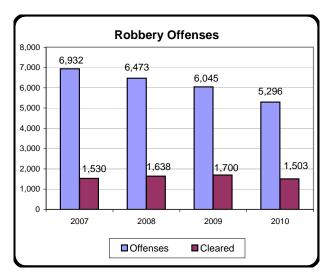
# Nevada Statewide Index Crimes, 2007 - 2010

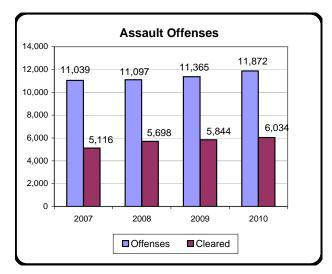


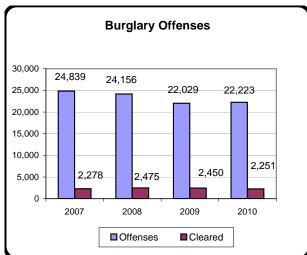


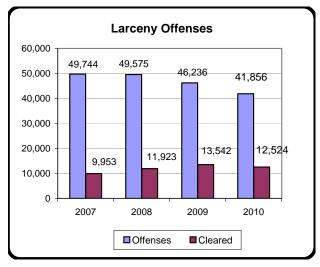


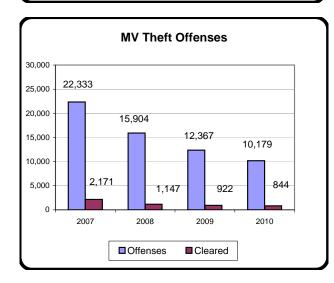
# Nevada Statewide Index Crimes, 2007 - 2010

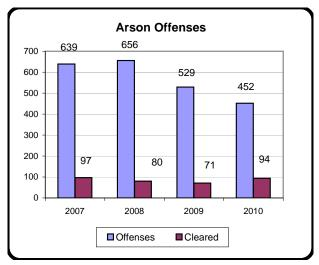












# Statewide Index Crimes/Clearances, Month to Month, 2010

| _  | Murder | Rape | Robbery | Assault | Burglary | Larceny | MV Theft | Arson | Total |
|--|--------|------|---------|---------|----------|---------|----------|-------|-------|
| January                                  |        |      |         |         |          |         |          |       |       |
| # Offenses                               | 20     | 78   | 462     | 896     | 1,895    | 3,821   | 822      | 26    | 8,020 |
| # Clearances                             | 14     | 20   | 132     | 456     | 177      | 1,296   | 47       | 2     | 2,144 |
| February                                 |        |      |         |         |          |         |          |       |       |
| # Offenses                               | 7      | 81   | 328     | 864     | 1,489    | 3,362   | 673      | 28    | 6,832 |
| # Clearances                             | 9      | 20   | 100     | 426     | 173      | 1,129   | 61       | 8     | 1,926 |
| March                                    |        |      |         |         |          |         |          |       |       |
| # Offenses                               | 13     | 72   | 448     | 909     | 1,757    | 3,617   | 839      | 43    | 7,698 |
| # Clearances                             | 13     | 21   | 136     | 492     | 174      | 1,194   | 73       | 11    | 2,114 |
| April                                    |        |      |         |         |          |         |          |       |       |
| # Offenses                               | 13     | 83   | 434     | 967     | 1,667    | 3,469   | 718      | 43    | 7,394 |
| # Clearances                             | 14     | 20   | 135     | 493     | 206      | 1,063   | 70       | 7     | 2,008 |
| Мау                                      |        |      |         |         |          |         |          |       |       |
| # Offenses                               | 13     | 68   | 474     | 1,033   | 1,816    | 3,609   | 797      | 44    | 7,854 |
| # Clearances                             | 10     | 11   | 149     | 487     | 193      | 1,092   | 62       | 19    | 2,023 |
| June                                     |        |      |         |         |          |         |          |       |       |
| # Offenses                               | 11     | 83   | 434     | 1,067   | 1,767    | 3,608   | 772      | 35    | 7,777 |
| # Clearances                             | 9      | 26   | 131     | 538     | 192      | 1,091   | 69       | 5     | 2,06  |
| July                                     |        |      |         |         |          |         |          |       |       |
| # Offenses                               | 15     | 104  | 483     | 1,014   | 1,864    | 3,430   | 964      | 40    | 7,914 |
| # Clearances                             | 7      | 27   | 126     | 530     | 194      | 1,055   | 93       | 10    | 2,042 |
| August                                   |        |      |         |         |          |         |          | -     |       |
| # Offenses                               | 15     | 99   | 476     | 995     | 1,894    | 3,528   | 1,045    | 41    | 8,093 |
| # Clearances                             | 12     | 25   | 130     | 514     | 193      | 989     | 118      | 4     | 1,985 |
| September                                |        |      |         |         |          |         |          |       |       |
| # Offenses                               | 15     | 82   | 464     | 1,140   | 1,986    | 3,219   | 915      | 46    | 7,867 |
| # Clearances                             | 7      | 22   | 127     | 644     | 193      | 930     | 61       | 8     | 1,992 |
| October                                  |        |      |         |         |          |         |          |       |       |
| # Offenses                               | 9      | 73   | 468     | 1,170   | 2,067    | 3,400   | 884      | 42    | 8,113 |
| # Clearances                             | 16     | 15   | 128     | 550     | 184      | 1,003   | 67       | 11    | 1,974 |
| November                                 |        |      |         |         |          |         |          |       |       |
| # Offenses                               | 19     | 71   | 421     | 908     | 1,999    | 3,332   | 873      | 33    | 7,656 |
| # Clearances                             | 11     | 7    | 120     | 449     | 205      | 871     | 64       | 6     | 1,733 |
| December                                 |        |      |         |         |          |         |          |       |       |
| # Offenses                               | 11     | 62   | 404     | 909     | 2,022    | 3,461   | 877      | 31    | 7,77  |
| # Clearances                             | 10     | 15   | 89      | 455     | 167      | 811     | 59       | 3     | 1,609 |
| Total                                    |        |      |         |         |          |         |          |       |       |
| # Offenses                               | 161    | 956  | 5,296   | 11,872  | 22,223   | 41,856  | 10,179   | 452   | 92,99 |
| # Clearances                             | 132    | 229  | 1,503   | 6,034   | 2,251    | 12,524  | 844      | 94    | 23,61 |
| Index Crime Rate<br>per 1,000 Population | 0.06   | 0.35 | 1.94    | 4.35    | 8.14     | 15.32   | 3.73     | 0.17  | 34.04 |

<sup>\*</sup>The criminal statistics within this publication are only those criminal statistics reported to the Uniform Crime Reporting Program by the participating law enforcement agencies.

# **Total Index Crimes In Nevada, 2001-2010**

|         | Mondan | Dana  | Dahhami | A 14    | Dunalom  | 1       | NAV/ Thirt | A     | Total Index<br>Offenses | Rate/      |
|---------|--------|-------|---------|---------|----------|---------|------------|-------|-------------------------|------------|
|         | Murder | Rape  | Robbery | Assault | Burglary | Larceny | MV Theft   | Arson | Offerises               | 1,000 Pop. |
| 2001    | 186    | 883   | 4,932   | 6,337   | 17,710   | 45,072  | 14,703     | 536   | 90,359                  | 42.37      |
| 2002    | 184    | 930   | 5,119   | 7,634   | 18,953   | 47,461  | 17,485     | 630   | 98,396                  | 44.60      |
| 2003    | 197    | 871   | 5,215   | 7,528   | 21,962   | 53,325  | 20,849     | 573   | 110,520                 | 48.12      |
| 2004    | 180    | 954   | 4,905   | 8,348   | 23,137   | 52,437  | 22,636     | 692   | 113,289                 | 44.98      |
| 2005    | 210    | 1,015 | 4,709   | 8,727   | 23,458   | 51,983  | 26,934     | 777   | 117,813                 | 46.77      |
| 2006    | 229    | 1,079 | 7,027   | 10,178  | 24,819   | 50,258  | 26,962     | 801   | 121,353                 | 46.26      |
| 2007    | 194    | 1,094 | 6,932   | 11,039  | 24,839   | 49,744  | 22,333     | 639   | 116,814                 | 42.97      |
| 2008    | 168    | 1,102 | 6,473   | 11,097  | 24,156   | 49,575  | 15,904     | 656   | 109,131                 | 39.20      |
| 2009    | 170    | 1,014 | 6,045   | 11,365  | 22,029   | 46,236  | 12,367     | 529   | 99,755                  | 35.83      |
| 2010    | 161    | 956   | 5,296   | 11,872  | 22,223   | 41,856  | 10,179     | 452   | 92,995                  | 33.41      |
| TOTAL   | 1,879  | 9,898 | 56,653  | 94,125  | 223,286  | 487,947 | 190,352    | 6,285 | 1,070,425               |            |
| AVERAGE | 188    | 990   | 5,665   | 9,413   | 22,329   | 48,795  | 19,035     | 629   | 107,043                 |            |

<sup>\*</sup>The criminal statistics within this publication are only those criminal statistics reported to the Uniform Crime Reporting Program by the participating law enforcement agencies.

# Total 2010 Index Crimes and Clearances by County and Month

|               | Jan   |       | ¢ø⁄o  | ,     | Mar   |       | P.Q.  |       | Way   | <b>,</b> | June  | •     | kını  |       | Auq   | <b>,</b> | 5 <sup>gR</sup> | !     | o <sup>č</sup> | •     | 404   |       | d <sub>ec</sub> |       | Total<br>Index<br>Crimes | Total<br>Index<br>Crimes<br>Cleared |
|---------------|-------|-------|-------|-------|-------|-------|-------|-------|-------|----------|-------|-------|-------|-------|-------|----------|-----------------|-------|----------------|-------|-------|-------|-----------------|-------|--------------------------|-------------------------------------|
| Carson        | 105   | 44    | 71    | 32    | 108   | 42    | 109   | 39    | 120   | 41       | 140   | 37    | 120   | 40    | 107   | 46       | 117             | 39    | 90             | 25    | 97    | 20    | 114             | 40    | 1,298                    | 445                                 |
| Churchill     | 43    | 28    | 26    | 12    | 51    | 11    | 29    | 11    | 52    | 19       | 57    | 4     | 54    | 25    | 85    | 11       | 59              | 16    | 47             | 19    | 44    | 12    | 52              | 12    | 599                      | 180                                 |
| Clark         | 6,193 | 1,607 | 5,274 | 1,446 | 5,895 | 1,582 | 5,682 | 1,508 | 5,934 | 1,455    | 5,988 | 1,529 | 6,128 | 1,475 | 6,245 | 1,418    | 6,057           | 1,435 | 6,508          | 1,539 | 6,082 | 1,293 | 6,302           | 1,122 | 72,288                   | 17,409                              |
| Douglas       | 52    | 16    | 86    | 12    | 99    | 18    | 61    | 8     | 76    | 17       | 85    | 17    | 85    | 11    | 90    | 23       | 59              | 23    | 58             | 11    | 70    | 17    | 66              | 29    | 887                      | 202                                 |
| Elko          | 92    | 17    | 101   | 23    | 106   | 19    | 77    | 20    | 102   | 15       | 88    | 19    | 66    | 9     | 64    | 15       | 95              | 31    | 103            | 19    | 71    | 21    | 50              | 18    | 1,015                    | 226                                 |
| Esmeralda     | 0     | 0     | 0     | 0     | 1     | 0     | 0     | 0     | 0     | 0        | 0     | 0     | 0     | 0     | 0     | 0        | 0               | 0     | 3              | 3     | 0     | 0     | 0               | 0     | 4                        | 3                                   |
| Eureka        | 0     | 0     | 1     | 1     | 1     | 0     | 2     | 0     | 3     | 0        | 5     | 2     | 3     | 1     | 4     | 2        | 2               | 0     | 1              | 0     | 3     | 1     | 1               | 1     | 26                       | 8                                   |
| Humboldt      | 9     | 6     | 26    | 8     | 15    | 10    | 22    | 9     | 31    | 9        | 26    | 17    | 28    | 12    | 19    | 9        | 19              | 11    | 18             | 7     | 14    | 5     | 11              | 7     | 238                      | 110                                 |
| ດ<br>ພ Lander | 14    | 10    | 8     | 5     | 11    | 6     | 13    | 9     | 15    | 7        | 6     | 2     | 15    | 13    | 12    | 10       | 22              | 18    | 10             | 5     | 3     | 2     | 9               | 8     | 138                      | 95                                  |
| Lincoln       | 2     | 3     | 3     | 2     | 5     | 3     | 4     | 0     | 5     | 1        | 2     | 2     | 7     | 1     | 1     | 2        | 4               | 0     | 3              | 2     | 5     | 0     | 5               | 4     | 46                       | 20                                  |
| Lyon          | 79    | 34    | 71    | 27    | 73    | 39    | 80    | 27    | 88    | 24       | 55    | 15    | 72    | 29    | 92    | 28       | 76              | 33    | 54             | 20    | 58    | 20    | 63              | 14    | 861                      | 310                                 |
| Mineral       | 3     | 3     | 5     | 4     | 4     | 3     | 6     | 6     | 9     | 6        | 6     | 4     | 1     | 1     | 3     | 2        | 5               | 2     | 4              | 1     | 5     | 3     | 2               | 1     | 53                       | 36                                  |
| Nye           | 125   | 30    | 85    | 16    | 125   | 21    | 146   | 32    | 195   | 50       | 129   | 23    | 153   | 32    | 126   | 31       | 161             | 35    | 132            | 21    | 131   | 30    | 92              | 31    | 1,600                    | 352                                 |
| Pershing      | 11    | 10    | 8     | 3     | 9     | 3     | 7     | 6     | 12    | 8        | 14    | 7     | 8     | 7     | 20    | 6        | 30              | 12    | 16             | 9     | 13    | 12    | 8               | 4     | 156                      | 87                                  |
| Storey        | 3     | 0     | 3     | 1     | 5     | 2     | 4     | 0     | 6     | 0        | 7     | 0     | 6     | 0     | 0     | 0        | 6               | 0     | 7              | 2     | 8     | 2     | 2               | 3     | 57                       | 10                                  |
| Washoe        | 1,278 | 336   | 1,049 | 333   | 1,179 | 353   | 1,138 | 328   | 1,191 | 367      | 1,158 | 382   | 1,160 | 384   | 1,200 | 371      | 1,137           | 331   | 1,036          | 284   | 1,037 | 290   | 993             | 313   | 13,556                   | 4,072                               |
| White Pine    | 11    | 0     | 15    | 1     | 11    | 2     | 14    | 5     | 15    | 4        | 11    | 1     | 8     | 2     | 25    | 11       | 18              | 6     | 23             | 7     | 15    | 5     | 7               | 2     | 173                      | 46                                  |
| 2010<br>Total | 8,020 | 2,144 | 6,832 | 1,926 | 7,698 | 2,114 | 7,394 | 2,008 | 7,854 | 2,023    | 7,777 | 2,061 | 7,914 | 2,042 | 8,093 | 1,985    | 7,867           | 1,992 | 8,113          | 1,974 | 7,656 | 1,733 | 7,777           | 1,609 | 92,995                   | 23,611                              |

<sup>\*</sup>The criminal statistics within this publication are only those criminal statistics reported to the Uniform Crime Reporting Program by the participating law enforcement agencies.

| County/Agency         | Est. Pop  | Mur | der | Rap | е   | Robl  | pery  | Assa  | ult   | Burgi  | ary   | Larce  | eny   | MV Th | eft | Arso | n  | Total<br>Crimes | Crime<br>Rate | Total<br>Clear. | Clear.<br>Percent |
|-----------------------|-----------|-----|-----|-----|-----|-------|-------|-------|-------|--------|-------|--------|-------|-------|-----|------|----|-----------------|---------------|-----------------|-------------------|
| Carson County         |           |     |     |     |     |       |       |       |       |        |       |        |       |       |     |      |    |                 |               |                 |                   |
| Carson SO             | 55,850    | 0   | 0   | 1   | 0   | 20    | 9     | 141   | 114   | 281    | 68    | 768    | 229   | 84    | 25  | 3    | 0  | 1,298           | 23.24         | 445             | 34.28%            |
| County Total          | 55,850    | 0   | 0   | 1   | 0   | 20    | 9     | 141   | 114   | 281    | 68    | 768    | 229   | 84    | 25  | 3    | 0  | 1,298           | 23.24         | 445             | 34.28%            |
| Churchill County      |           |     |     |     |     |       |       |       |       |        |       |        |       |       |     |      |    |                 |               |                 |                   |
| Churchill SO          | 26,360    | 1   | 1   | 6   | 6   | 1     | 1     | 31    | 27    | 88     | 22    | 92     | 34    | 33    | 4   | 2    | 2  | 254             | 9.64          | 97              | 38.19%            |
| Fallon PD             | 8,903     | 0   | 0   | 2   | 0   | 8     | 2     | 19    | 16    | 54     | 7     | 256    | 57    | 4     | 1   | 2    | 0  | 345             | 38.75         | 83              | 24.06%            |
| County Total          | 35,263    | 1   | 1   | 8   | 6   | 9     | 3     | 50    | 43    | 142    | 29    | 348    | 91    | 37    | 5   | 4    | 2  | 599             | 16.99         | 180             | 30.05%            |
| Clark County          |           |     |     |     |     |       |       |       |       |        |       |        |       |       |     |      |    |                 |               |                 |                   |
| Boulder PD            | 15,359    | 0   | 0   | 1   | 0   | 1     | 1     | 12    | 10    | 49     | 8     | 53     | 7     | 18    | 0   | 2    | 1  | 136             | 8.85          | 27              | 19.85%            |
| Clark Co. Schools PD* | 313,600   | 0   | 0   | 2   | 0   | 37    | 20    | 39    | 30    | 166    | 52    | 749    | 149   | 19    | 3   | 34   | 9  | 1,046           | 3.34          | 263             | 25.14%            |
| Henderson PD          | 267,270   | 8   | 7   | 35  | 27  | 189   | 80    | 311   | 228   | 1,280  | 199   | 3,406  | 1,138 | 510   | 22  | 43   | 8  | 5,782           | 21.63         | 1,709           | 29.56%            |
| LV Metro PD           | 1,446,442 | 111 | 87  | 652 | 108 | 4,003 | 1,081 | 7,886 | 3,527 | 13,824 | 842   | 22,231 | 7,014 | 7,164 | 446 | 155  | 0  | 56,026          | 38.73         | 13,105          | 23.39%            |
| LV Fire Dept*         |           |     |     |     |     |       |       |       |       |        |       |        |       |       |     | 85   | 10 | 85              | N/A           | 10              | 11.76%            |
| Mesquite PD           | 20,440    | 0   | 1   | 1   | 0   | 7     | 5     | 21    | 20    | 47     | 6     | 189    | 79    | 18    | 1   | 0    | 0  | 283             | 13.85         | 112             | 39.58%            |
| North Las Vegas PD    | 217,482   | 15  | 9   | 82  | 16  | 453   | 121   | 1,553 | 897   | 2,214  | 183   | 2,976  | 692   | 890   | 52  | 20   | 11 | 8,203           | 37.72         | 1,981           | 24.15%            |
| Taxicab Authority     | 0         | 0   | 0   | 0   | 0   | 0     | 0     | 2     | 2     | 3      | 1     | 462    | 181   | 0     | 0   | 0    | 0  | 467             | 0.00          | 184             | 39.40%            |
| UNLV PD*              | 30,850    | 0   | 0   | 0   | 0   | 6     | 0     | 4     | 3     | 50     | 4     | 181    | 12    | 18    | 0   | 1    | 0  | 260             | 8.43          | 19              | 7.31%             |
| County Total          | 1,966,993 | 134 | 104 | 773 | 151 | 4,696 | 1,308 | 9,828 | 4,717 | 17,633 | 1,295 | 30,247 | 9,272 | 8,637 | 524 | 340  | 39 | 72,288          | 36.75         | 17,410          | 24.08%            |
| Douglas County        |           |     |     |     |     |       |       |       |       |        |       |        |       |       |     |      |    |                 |               |                 |                   |
| Douglas SO            | 49,242    | 0   | 1   | 3   | 2   | 4     | 2     | 54    | 37    | 176    | 29    | 605    | 120   | 37    | 8   | 8    | 3  | 887             | 18.01         | 202             | 22.77%            |
| County Total          | 49,242    | 0   | 1   | 3   | 2   | 4     | 2     | 54    | 37    | 176    | 29    | 605    | 120   | 37    | 8   | 8    | 3  | 887             | 18.01         | 202             | 22.77%            |

| County/Agency    | Est. Pop | Murde | er | Rape |    | Robber | у | Assau | lt | Burgla | ry | Larcer | ny | MV Theft |    | Arson | Total<br>Crimes | Crime<br>Rate | Total<br>Clear. | Clear.<br>Percent |
|------------------|----------|-------|----|------|----|--------|---|-------|----|--------|----|--------|----|----------|----|-------|-----------------|---------------|-----------------|-------------------|
| Elko County      |          |       |    |      |    |        |   |       |    |        |    |        |    |          |    |       |                 |               |                 |                   |
| Elko SO (+Wells) | 25,886   | 0     | 0  | 1    | 1  | 0      | 0 | 11    | 10 | 27     | 11 | 18     | 15 | 4        | 10 | 1 (   | 62              | 2.40          | 47              | 75.81%            |
| Carlin PD        | 2,370    | 0     | 0  | 0    | 0  | 0      | 0 | 6     | 5  | 14     | 6  | 16     | 6  | 0        | 0  | 1     | 37              | 15.61         | 18              | 48.65%            |
| Elko PD          | 18,842   | 0     | 0  | 14   | 3  | 12     | 6 | 48    | 31 | 219    | 23 | 431    | 68 | 48       | 5  | 4     | 776             | 41.18         | 136             | 17.53%            |
| West Wendover PD | 4,999    | 0     | 0  | 8    | 0  | 3      | 1 | 8     | 3  | 37     | 10 | 80     | 10 | 3        | 0  | 1 (   | 140             | 28.01         | 24              | 17.14%            |
| County Total     | 52,097   | 0     | 0  | 23   | 4  | 15     | 7 | 73    | 49 | 297    | 50 | 545    | 99 | 55       | 15 | 7     | 1,015           | 19.48         | 225             | 22.17%            |
| Esmeralda County |          |       |    |      |    |        |   |       |    |        |    |        |    |          |    |       |                 |               |                 |                   |
| Esmeralda SO     | 1,145    | 0     | 0  | 0    | 0  | 0      | 0 | 2     | 2  | 1      | 0  | 0      | 0  | 0        | 0  | 1     | 4               | 3.49          | 3               | 75.00%            |
| County Total     | 1,145    | 0     | 0  | 0    | 0  | 0      | 0 | 2     | 2  | 1      | 0  | 0      | 0  | 0        | 0  | 1     | 4               | 3.49          | 3               | 75.00%            |
| Eureka County    |          |       |    |      |    |        |   |       |    |        |    |        |    |          |    |       |                 |               |                 |                   |
| Eureka SO        | 1,609    | 0     | 0  | 0    | 0  | 0      | 0 | 8     | 5  | 6      | 0  | 11     | 3  | 1        | 0  | 0     | 26              | 16.16         | 8               | 30.77%            |
| County Total     | 1,609    | 0     | 0  | 0    | 0  | 0      | 0 | 8     | 5  | 6      | 0  | 11     | 3  | 1        | 0  | 0     | 26              | 16.16         | 8               | 30.77%            |
| Humboldt County  |          |       |    |      |    |        |   |       |    |        |    |        |    |          |    |       |                 |               |                 |                   |
| Humboldt SO      | 10,403   | 1     | 1  | 0    | 0  | 0      | 0 | 49    | 42 | 20     | 5  | 27     | 5  | 6        | 5  | 0     | 103             | 9.90          | 58              | 56.31%            |
| Winnemucca PD    | 7,961    | 0     | 0  | 0    | 0  | 2      | 1 | 10    | 9  | 29     | 12 | 81     | 28 | 12       | 1  | 1     | 135             | 16.96         | 52              | 38.52%            |
| County Total     | 18,364   | 1     | 1  | 0    | 0  | 2      | 1 | 59    | 51 | 49     | 17 | 108    | 33 | 18       | 6  | 1     | 238             | 12.96         | 110             | 46.22%            |
| Lander County    |          |       |    |      |    |        |   |       |    |        |    |        |    |          |    |       |                 | _             |                 |                   |
| Lander SO        | 5,992    | 0     | 0  | 11   | 11 | 0      | 0 | 32    | 30 | 47     | 27 | 40     | 20 | 8        | 7  | 0     | 138             | 23.03         | 95              | 68.84%            |
| County Total     | 5,992    | 0     | 0  | 11   | 11 | 0      | 0 | 32    | 30 | 47     | 27 | 40     | 20 | 8        | 7  | 0     | 138             | 23.03         | 95              | 68.84%            |

| County/Agency   | Est. Pop | Murc | der | Rap | е | Robbe | ery | Assa | ult | Burgla | ary | Larce | ny  | MV The | eft | Arson |   | Total<br>Crimes | Crime<br>Rate | Total<br>Clear. | Clear.<br>Percent |
|-----------------|----------|------|-----|-----|---|-------|-----|------|-----|--------|-----|-------|-----|--------|-----|-------|---|-----------------|---------------|-----------------|-------------------|
| Lincoln County  |          |      |     |     |   |       |     |      |     |        |     |       |     |        |     |       |   |                 |               |                 |                   |
| Lincoln SO      | 4,631    | 0    | 0   | 0   | 0 | 0     | 0   | 7    | 5   | 4      | 4   | 34    | 11  | 1      | 0   | 0     | 0 | 46              | 9.93          | 20              | 43.48%            |
| County Total    | 4,631    | 0    | 0   | 0   | 0 | 0     | 0   | 7    | 5   | 4      | 4   | 34    | 11  | 1      | 0   | 0     | 0 | 46              | 9.93          | 20              | 43.48%            |
| Lyon County     |          |      |     |     |   |       |     |      |     |        |     |       |     |        |     |       |   |                 |               |                 |                   |
| Lyon SO         | 33,900   | 2    | 2   | 3   | 2 | 11    | 4   | 79   | 70  | 210    | 33  | 439   | 175 | 58     | 19  | 5     | 5 | 807             | 23.81         | 310             | 38.41%            |
| Yerington PD    | 18,434   | 0    | 0   | 0   | 0 | 0     | 0   | 23   | 0   | 22     | 0   | 8     | 0   | 1      | 0   | 0     | 0 | 54              | 2.93          | 0               | 0.00%             |
| County Total    | 52,334   | 2    | 2   | 3   | 2 | 11    | 4   | 102  | 70  | 232    | 33  | 447   | 175 | 59     | 19  | 5     | 5 | 861             | 16.45         | 310             | 36.00%            |
| Mineral County  |          |      |     |     |   |       |     |      |     |        |     |       |     |        |     |       |   |                 |               |                 |                   |
| Mineral SO      | 4,471    | 0    | 0   | 0   | 0 | 0     | 0   | 22   | 22  | 18     | 9   | 11    | 5   | 2      | 0   | 0     | 0 | 53              | 11.85         | 36              | 67.92%            |
| County Total    | 4,471    | 0    | 0   | 0   | 0 | 0     | 0   | 22   | 22  | 18     | 9   | 11    | 5   | 2      | 0   | 0     | 0 | 53              | 11.85         | 36              | 67.92%            |
| Nye County      |          |      |     |     |   |       |     |      |     |        |     |       |     |        |     |       |   |                 |               |                 |                   |
| Nye SO          | 45,459   | 4    | 3   | 15  | 4 | 39    | 28  | 276  | 135 | 468    | 56  | 653   | 98  | 134    | 24  | 11    | 4 | 1,600           | 35.20         | 352             | 22.00%            |
| County Total    | 45,459   | 4    | 3   | 15  | 4 | 39    | 28  | 276  | 135 | 468    | 56  | 653   | 98  | 134    | 24  | 11    | 4 | 1,600           | 35.20         | 352             | 22.00%            |
| Pershing County |          |      |     |     |   |       |     |      |     |        |     |       |     |        |     |       |   |                 |               |                 |                   |
| Pershing SO     | 4,859    | 0    | 0   | 7   | 2 | 0     | 0   | 18   | 8   | 18     | 7   | 28    | 4   | 3      | 1   | 0     | 0 | 74              | 15.23         | 22              | 29.73%            |
| Lovelock PD     | 2,274    | 0    | 0   | 1   | 0 | 0     | 0   | 21   | 18  | 22     | 20  | 34    | 26  | 4      | 1   | 0     | 0 | 82              | 36.06         | 65              | 79.27%            |
| County Total    | 7,133    | 0    | 0   | 8   | 2 | 0     | 0   | 39   | 26  | 40     | 27  | 62    | 30  | 7      | 2   | 0     | 0 | 156             | 21.87         | 87              | 55.77%            |
| Storey County   |          |      |     |     |   |       |     |      |     |        |     |       |     |        |     |       |   |                 |               |                 |                   |
| Storey SO       | 4,234    | 0    | 0   | 0   | 0 | 0     | 0   | 5    | 2   | 17     | 6   | 30    | 0   | 3      | 1   | 2     | 1 | 57              | 13.46         | 10              | 17.54%            |
| County Total    | 4,234    | 0    | 0   | 0   | 0 | 0     | 0   | 5    | 2   | 17     | 6   | 30    | 0   | 3      | 1   | 2     | 1 | 57              | 13.46         | 10              | 17.54%            |

| County/Agency      | Est. Pop  | Murd | ler | Rap | е   | Robb  | ery   | Assa   | ult   | Burgl  | ary   | Larce  | eny    | MV The | eft | Arso | n  | Total<br>Crimes | Crime<br>Rate | Total<br>Clear. | Clear.<br>Percent |
|--------------------|-----------|------|-----|-----|-----|-------|-------|--------|-------|--------|-------|--------|--------|--------|-----|------|----|-----------------|---------------|-----------------|-------------------|
| Washoe County      |           |      |     |     |     |       |       |        |       |        |       |        |        |        |     |      |    |                 |               |                 |                   |
| Washoe SO          | 107,766   | 1    | 3   | 23  | 5   | 11    | 3     | 197    | 150   | 386    | 83    | 596    | 129    | 115    | 61  | 8    | 4  | 1,337           | 12.41         | 438             | 32.76%            |
| Reno PD            | 217,282   | 9    | 10  | 46  | 19  | 385   | 100   | 728    | 416   | 1,638  | 230   | 5,101  | 1,458  | 729    | 99  | 29   | 9  | 8,665           | 39.88         | 2,341           | 27.02%            |
| Sparks PD          | 92,331    | 8    | 6   | 35  | 23  | 103   | 37    | 211    | 132   | 699    | 271   | 1,829  | 669    | 233    | 44  | 17   | 13 | 3,135           | 33.95         | 1,195           | 38.12%            |
| UNR PD*            | 16,671    | 0    | 0   | 0   | 0   | 0     | 0     | 10     | 8     | 31     | 3     | 169    | 11     | 8      | 0   | 0    | 0  | 218             | 13.08         | 22              | 10.09%            |
| Washoe Co Schl PD* | 107,766   | 0    | 0   | 0   | 0   | 0     | 0     | 4      | 4     | 5      | 3     | 148    | 57     | 2      | 1   | 12   | 9  | 0               | 0.00          | 74              | 0.00%             |
| TMCC PD*           | 14,339    | 0    | 0   | 0   | 0   | 0     | 0     | 0      | 0     | 3      | 0     | 27     | 2      | 0      | 0   | 0    | 0  | 30              | 2.09          | 2               | 6.67%             |
| County Total       | 417,379   | 18   | 19  | 104 | 47  | 499   | 140   | 1,150  | 710   | 2,762  | 590   | 7,870  | 2,326  | 1,087  | 205 | 66   | 35 | 13,385          | 32.07         | 4,072           | 30.42%            |
| White Pine County  |           |      |     |     |     |       |       |        |       |        |       |        |        |        |     |      |    |                 |               |                 |                   |
| White Pine SO      | 9,503     | 1    | 1   | 7   | 0   | 1     | 1     | 24     | 16    | 50     | 11    | 77     | 12     | 9      | 3   | 4    | 2  | 173             | 18.20         | 46              | 26.59%            |
| County Total       | 9,503     | 1    | 1   | 7   | 0   | 1     | 1     | 24     | 16    | 50     | 11    | 77     | 12     | 9      | 3   | 4    | 2  | 173             | 18.20         | 46              | 26.59%            |
| Statewide Totals   |           |      |     |     |     |       |       |        |       |        |       |        |        |        |     |      |    |                 |               |                 |                   |
| Grand Total        | 2,731,699 | 161  | 132 | 956 | 229 | 5,296 | 1,503 | 11,872 | 6,034 | 22,223 | 2,251 | 41,856 | 12,524 | 10,179 | 844 | 452  | 94 | 92,995          | 34.04         | 23,611          | 25.39%            |

<sup>\*</sup> School population figures are not included in the county totals.

These population figures are those reported by the Nevada State Demographer.

# Comparison of Crimes/Clearances 2010

#### **Nevada vs National Index Crime Rates**

Per 1,000 Population

|          | Murder | Rape | Robbery | Assault | Burglary | Larceny | MV Theft | Arson | Total |
|----------|--------|------|---------|---------|----------|---------|----------|-------|-------|
| Nevada   |        |      |         |         |          |         |          |       |       |
| 2007     | 0.07   | 0.40 | 2.55    | 4.06    | 9.14     | 18.30   | 8.22     | 0.24  | 42.97 |
| 2008     | 0.06   | 0.40 | 2.36    | 4.05    | 8.82     | 18.10   | 5.81     | 0.24  | 39.85 |
| 2009     | 0.06   | 0.37 | 2.21    | 4.15    | 8.04     | 16.88   | 4.52     | 0.19  | 36.42 |
| 2010     | 0.06   | 0.35 | 1.93    | 4.33    | 8.11     | 15.28   | 3.72     | 0.17  | 33.96 |
| National |        |      |         |         |          |         |          |       |       |
| 2007     | 0.01   | 0.30 | 1.48    | 2.84    | 7.23     | 21.78   | 3.63     | 0.25  | 37.52 |
| 2008     | 0.05   | 0.29 | 1.45    | 2.75    | 7.31     | 21.67   | 3.15     | 0.20  | 36.87 |
| 2009     | 0.05   | 0.29 | 1.33    | 2.62    | 7.16     | 20.61   | 2.59     | 0.21  | 34.86 |

#### **Nevada vs National Crime Clearance Rates**

By Percent

|          | Murder | Rape  | Robbery | Assault | Burglary | Larceny | MV Theft | Arson | Total |
|----------|--------|-------|---------|---------|----------|---------|----------|-------|-------|
| Nevada   |        |       |         |         |          |         |          |       |       |
| 2007     | 68.56  | 20.66 | 22.07   | 46.34   | 9.17     | 20.01   | 9.72     | 15.18 | 18.41 |
| 2008     | 70.24  | 29.31 | 25.31   | 51.35   | 10.25    | 24.05   | 7.21     | 12.20 | 21.44 |
| 2009     | 80.00  | 24.36 | 28.12   | 51.42   | 11.12    | 29.29   | 7.46     | 13.42 | 24.97 |
| 2010     | 81.99  | 23.95 | 28.38   | 50.83   | 10.13    | 29.92   | 8.29     | 20.80 | 25.39 |
| National |        |       |         |         |          |         |          |       |       |
| 2007     | 61.20  | 40.00 | 25.90   | 54.10   | 12.40    | 18.60   | 12.60    | 18.30 | 24.31 |
| 2008     | 63.60  | 40.40 | 26.80   | 54.90   | 12.50    | 19.90   | 12.00    | 17.80 | 24.79 |
| 2009     | 66.60  | 41.20 | 28.20   | 56.80   | 12.50    | 21.50   | 12.40    | 18.50 | 25.77 |
|          |        |       |         |         |          |         |          |       |       |

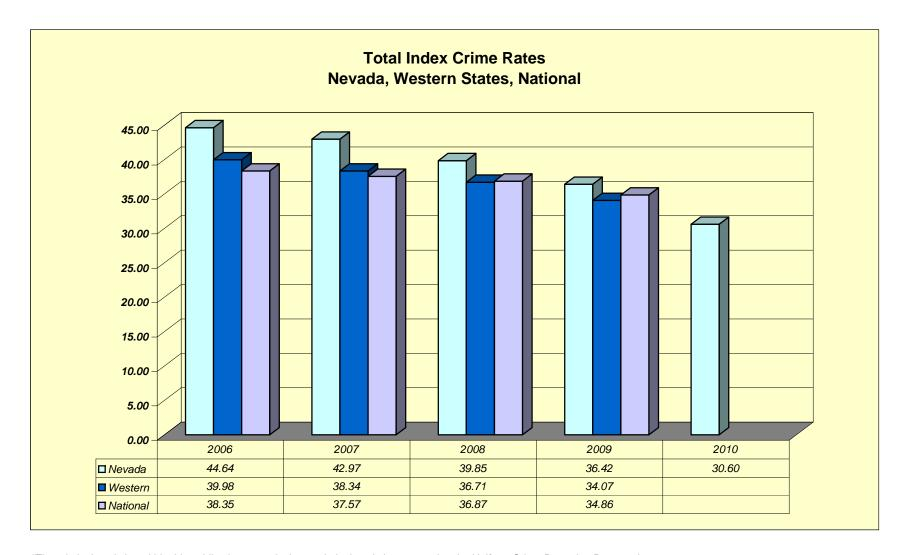
<sup>\*</sup>The criminal statistics within this publication are only those criminal statistics reported to the Uniform Crime Reporting Program by the participating law enforcement agencies.

# Comparison of Index Crime Rates per 1,000 population 2006-2010

|          | Murder | Rape  | Robbery | Assault | Burglary | Larceny | MV Theft | Arson | Total  |
|----------|--------|-------|---------|---------|----------|---------|----------|-------|--------|
| 2006     |        |       |         |         |          |         |          |       |        |
| Nevada   | 0.08   | 0.40  | 2.59    | 3.74    | 9.13     | 18.49   | 9.92     | 0.29  | 44.64  |
| Western  | 0.05   | 0.31  | 1.55    | 2.86    | 7.20     | 21.35   | 6.34     | 0.32  | 39.98  |
| National | 0.060  | 0.310 | 1.490   | 2.880   | 7.290    | 22.070  | 3.980    | 0.270 | 38.350 |
| 2007     |        |       |         |         |          |         |          |       |        |
| Nevada   | 0.07   | 0.40  | 2.55    | 4.06    | 9.14     | 18.30   | 8.22     | 0.24  | 42.97  |
| Western  | 0.05   | 0.31  | 1.50    | 2.77    | 6.90     | 20.95   | 5.57     | 0.29  | 38.34  |
| National | 0.060  | 0.300 | 1.480   | 2.840   | 7.230    | 21.780  | 3.630    | 0.247 | 37.567 |
| 2008     |        |       |         |         |          |         |          |       |        |
| Nevada   | 0.06   | 0.41  | 2.38    | 4.08    | 8.89     | 18.24   | 5.85     | 0.24  | 40.15  |
| Western  | 0.05   | 0.30  | 1.46    | 2.64    | 6.79     | 20.63   | 4.58     | 0.26  | 36.71  |
| National | 0.05   | 0.29  | 1.45    | 2.75    | 7.31     | 21.67   | 3.15     | 0.20  | 36.87  |
| 2009     |        |       |         |         |          |         |          |       |        |
| Nevada   | 0.06   | 0.37  | 2.21    | 4.15    | 8.04     | 16.88   | 4.52     | 0.19  | 36.42  |
| Western  | 0.05   | 0.30  | 1.34    | 2.53    | 6.52     | 19.31   | 3.80     | 0.22  | 34.07  |
| National | 0.05   | 0.29  | 1.33    | 2.62    | 7.16     | 20.61   | 2.59     | 0.21  | 34.86  |
| 2010     |        |       |         |         |          |         |          |       |        |
| Nevada   | 0.06   | 0.35  | 1.93    | 4.33    | 8.11     | 15.28   | 3.72     | 0.17  | 33.96  |
| Western  | n/a    | n/a   | n/a     | n/a     | n/a      | n/a     | n/a      | n/a   | n/a    |
| National | n/a    | n/a   | n/a     | n/a     | n/a      | n/a     | n/a      | n/a   | n/a    |

The Western States consist of Arizona, Colorado, Idaho, Montana, Nevada, New Mexico, Utah and Wyoming.

<sup>\*</sup>The criminal statistics within this publication are only those criminal statistics reported to the Uniform Crime Reporting Program by he participating law enforcement agencies.



<sup>\*</sup>The criminal statistics within this publication are only those criminal statistics reported to the Uniform Crime Reporting Program by the participating law enforcement agencies.

# **VIOLENT CRIMES**

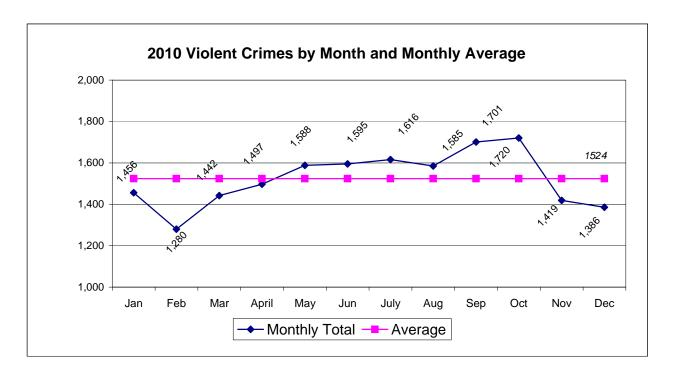
#### 2010

#### Crime Clock - One Violent Crime Every 28 Minutes, 44 Seconds

Crimes of violence involve the element of personal confrontation between the perpetrator and victim and entail the threat or use of violence. By their very nature, violent crimes (murder, rape, robbery and aggravated assault) are considered more serious than property crimes. The total number indicates only the number of incidents reported to enforcement and does not reflect the number of criminals who committed them or the number of injuries inflicted.

The 2010 violent crime rate in Nevada was 6.7 offenses per 1,000 population. Violent crimes represented 19.7% of all reported index crimes. Enforcement agencies cleared 7,898 violent crimes for a 43.2% clearance rate.

|              | 2007   | 2008   | Number<br>Change | Percent<br>Change | 2009   | 2010   | Number<br>Change | Percent<br>Change |
|--------------|--------|--------|------------------|-------------------|--------|--------|------------------|-------------------|
| Murder       | 194    | 168    | -26              | -13.4%            | 170    | 161    | -9               | -5.3%             |
| Rape         | 1,094  | 1,102  | 8                | 0.7%              | 1,014  | 956    | -58              | -5.7%             |
| Robbery      | 6,932  | 6,473  | -459             | -6.6%             | 6,045  | 5,296  | -749             | -12.4%            |
| Agg. Assault | 11,039 | 11,097 | 58               | 0.5%              | 11,365 | 11,872 | 507              | 4.5%              |
| Totals       | 19,259 | 18,840 | -419             | -2.2%             | 18,594 | 18,285 | -309             | -1.7%             |



<sup>\*</sup>The criminal statistics within this publication are only those criminal statistics reported to the Uniform Crime Reporting Program by the participating law enforcement agencies.

# **PROPERTY CRIMES**

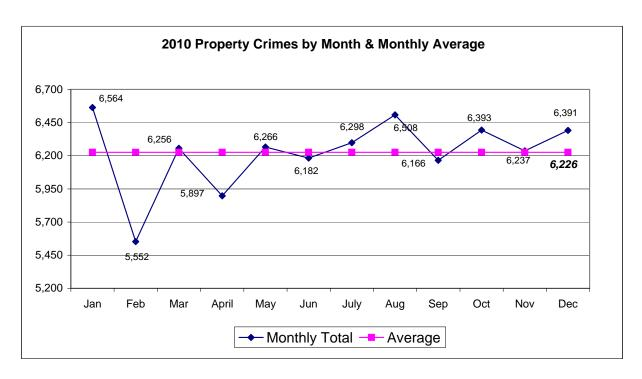
2010

#### Crime Clock - One Property Crime Every 7 Minutes, 2 Seconds

Property crimes include burglary, larceny, motor vehicle theft and arson. These crimes do not involve the threat of violence, but entail property taken from one by another, or the destruction of property by arson. Because arson is the most recent addition to the crime index, to this point in time, the UCR Program has not fully reported it along with the other offenses. The reason for this is not all agencies participating in the UCR Program have consistently reported arson information, thus data reliability is still marginal.

There were 74,710 property crimes reported in 2010, representing 80.3% of total reported index crimes. Enforcement agencies cleared 15,713 (21%) of the property offenses. Nevada's property crime rate per 1,000 population in 2009 was 27.3.


|          | 2007   | 2008   | Number<br>Change | Percent<br>Change | 2009   | 2010   | Number<br>Change | Percent<br>Change |
|----------|--------|--------|------------------|-------------------|--------|--------|------------------|-------------------|
|          |        |        |                  |                   |        |        |                  |                   |
| Burglary | 24,839 | 24,156 | -683             | -2.7%             | 22,029 | 22,223 | 194              | 0.9%              |
| Larceny  | 49,744 | 49,575 | -169             | -0.3%             | 46,236 | 41,856 | -4,380           | -9.5%             |
| MV Theft | 22,333 | 15,904 | -6,429           | -28.8%            | 12,367 | 10,179 | -2,188           | -17.7%            |
| Arson    | 639    | 656    | 17               | 2.7%              | 529    | 452    | -77              | -14.6%            |
| Totals   | 97,555 | 90,291 | -7,264           | -7.4%             | 81,161 | 74,710 | -6,451           | -7.9%             |



<sup>\*</sup>The criminal statistics within this publication are only those criminal statistics reported to the Uniform Crime Reporting Program by the participating law enforcement agencies.

# MURDER

# ALABAMA Elko County



The Alabama Mining District in Elko County was established in 1871 around Blanchard Mountain. Many small mines worked during the next 20 years and was gradually absorbed by the Contact district. As many as 100 lived here at one time and mine ruins, stone cabins, and other interesting fare abound in a six square mile area. Submitted by: Shawn Hall @ nvghosttowns.com

# MURDER AND NEGLIGENT MANSLAUGHTER 2010

#### Crime Clock - One Murder Every 2 Days, 6 Hours

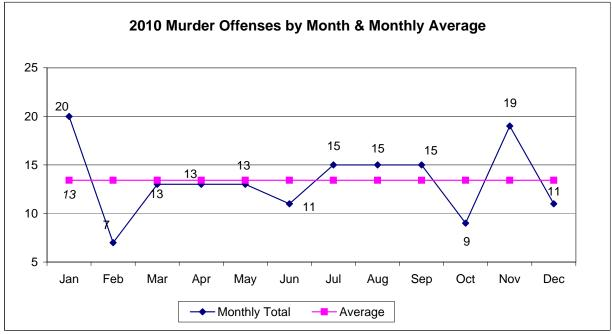
Murder and non-negligent manslaughter are described by UCR as the willful (non-negligent) killing of one human being by another, or, if the death is the result of the commission of another criminal act.

Murder--NRS 200.010: "Murder is the unlawful killing of a human being . (1) With malice aforethought, either express or implied. (2) Caused by a controlled substance which was sold, given, traded or otherwise made available to a person in violation of Chapter 453 of NRS." (3) Caused by a violation of NRS 453.3325

Manslaughter--NRS 200.040: (1) "Manslaughter: (a) Is the unlawful killing of a human being, without malice express or implied, and without any mixture of deliberation...(2) Manslaughter must be voluntary, upon a sudden heat of passion, caused by provocation apparently sufficient to make the passion irresistible; or, involuntary, in the commission of an unlawful act without due caution or circumspection. (3) Manslaughter does not include vehicular manslaughter

Included in this publication's count for this offense classification are deaths caused by negligence. Although manslaughter by negligence is recorded on the "offense known to police" form along with murder, it is not considered by the UCR Program to be an index offense. Attempts to murder or assaults to murder are scored as aggravated assaults and not murder.

|      | Trends             |                                |            |  |
|------|--------------------|--------------------------------|------------|--|
|      | Number<br>Reported | % Change from<br>Previous Year | Rate/1,000 |  |
| 2006 | 229                | 9.0%                           | 0.09       |  |
| 2007 | 194                | -15.3%                         | 0.07       |  |
| 2010 | 168                | -13.4%                         | 0.06       |  |
| 2009 | 170                | 1.2%                           | 0.06       |  |
| 2010 | 161                | -5.3%                          | 0.06       |  |

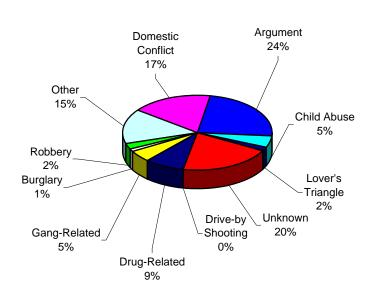


<sup>\*</sup>The criminal statistics within this publication are only those criminal statistics reported to the Uniform Crime Reporting Program by the participating law enforcement agencies.

33

### **Murder Distribution by Circumstances and Relationship**

| Circumstances*    | Number | % of Total |
|-------------------|--------|------------|
| Burglary          | 2      | 1%         |
| Robbery           | 4      | 2%         |
| Other             | 24     | 15%        |
| Domestic Conflict | 28     | 17%        |
| Argument          | 38     | 24%        |
| Child Abuse       | 8      | 5%         |
| Lover's Triangle  | 3      | 2%         |
| Unknown           | 32     | 20%        |
| Drive-by Shooting | 0      | 0%         |
| Drug-Related      | 14     | 9%         |
| Gang-Related      | 8      | 5%         |
| Total             | 161    | 100%       |



<sup>\*</sup>Due to the unlimited set of possible circumstances surrounding homicides, it is difficult to provide clear-cut or precise statistical categories for all. To achieve uniformity, the number of circumstance categories has been kept to a minimum. Caution is suggested in drawing generalizations from the data without more deliberate analysis. This table makes no attempt to analyze the motives of offenders, but rather to display general circumstances surrounding events. Also note that it is possible to have more than one victim/murder for each circumstance.

<sup>\*\*</sup>The number of relationships may not agree with the number of victims due to instances of multiple offenders or victims.

| Relationship - Victim to Offender** |      | Number |      |      |      |  |       | %     | of Tot | al    |       |
|-------------------------------------|------|--------|------|------|------|--|-------|-------|--------|-------|-------|
|                                     | 2006 | 2007   | 2008 | 2009 | 2010 |  | 2006  | 2007  | 2008   | 2009  | 2010  |
| Wife                                | 12   | 8      | 9    | 7    | 8    |  | 5.2%  | 4.1%  | 5.4%   | 4.1%  | 5.0%  |
| Husband                             | 4    | 1      | 1    | 3    | 2    |  | 1.7%  | 0.5%  | 0.6%   | 1.8%  | 1.2%  |
| Son                                 | 5    | 2      | 1    | 6    | 7    |  | 2.2%  | 1.0%  | 0.6%   | 3.5%  | 4.3%  |
| Daughter                            | 4    | 2      | 4    | 7    | 1    |  | 1.7%  | 1.0%  | 2.4%   | 4.1%  | 0.6%  |
| Other Family Member                 | 4    | 9      | 7    | 11   | 15   |  | 1.7%  | 4.6%  | 4.2%   | 6.5%  | 9.3%  |
| Total Family                        | 29   | 22     | 22   | 34   | 33   |  | 12.7% | 11.3% | 13.1%  | 20.0% | 20.5% |
| Dating Relationship                 | 13   | 11     | 13   | 10   | 18   |  | 5.7%  | 5.7%  | 7.7%   | 5.9%  | 11.2% |
| Former Spouse                       | 2    | 3      | 1    | 1    | 0    |  | 0.9%  | 1.5%  | 0.6%   | 0.6%  | 0.0%  |
| Former Cohabitant                   | 0    | 0      | 0    | 0    | 0    |  | 0.0%  | 0.0%  | 0.0%   | 0.0%  | 0.0%  |
| Friend                              | 14   | 4      | 5    | 7    | 11   |  | 6.1%  | 2.1%  | 3.0%   | 4.1%  | 6.8%  |
| Acquaintance                        | 43   | 35     | 33   | 41   | 30   |  | 18.8% | 18.0% | 19.6%  | 24.1% | 18.6% |
| Stranger                            | 26   | 34     | 43   | 30   | 33   |  | 11.4% | 17.5% | 25.6%  | 17.6% | 20.5% |
| Unknown                             | 102  | 85     | 51   | 47   | 36   |  | 44.5% | 43.8% | 30.4%  | 27.6% | 22.4% |
| Total Other                         | 200  | 172    | 146  | 136  | 128  |  | 87.3% | 88.7% | 86.9%  | 80.0% | 79.5% |
| Total                               | 229  | 194    | 168  | 170  | 161  |  | 100%  | 100%  | 100%   | 100%  | 100%  |

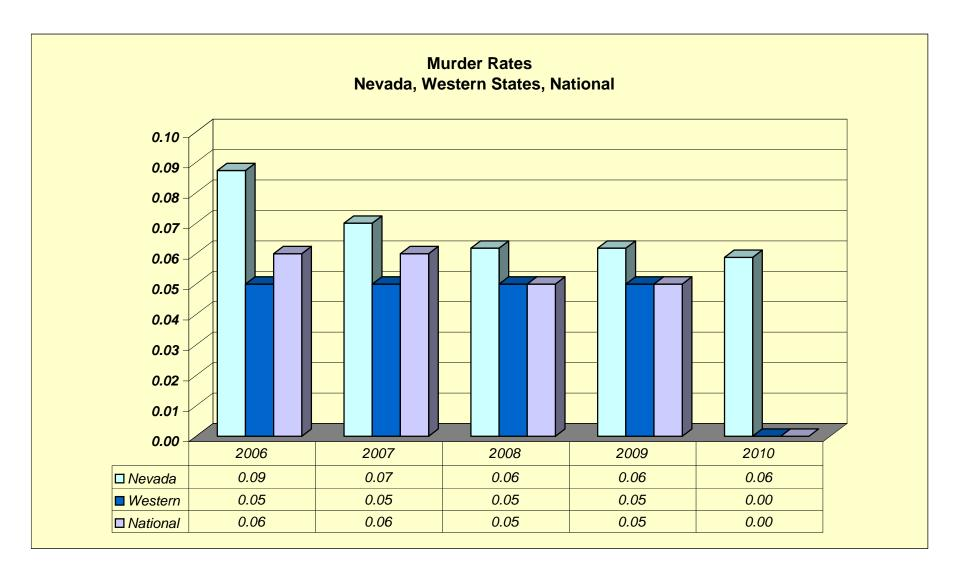
### Murder Distribution by Age, Sex and Weapon, 2005 - 2009

| Victims |      | Male |      |      |      |  | Female |      |      |      |      | Cumulative<br>Total |
|---------|------|------|------|------|------|--|--------|------|------|------|------|---------------------|
|         | 2006 | 2007 | 2008 | 2009 | 2010 |  | 2006   | 2007 | 2008 | 2009 | 2010 |                     |
| 00 - 14 | 12   | 8    | 4    | 13   | 9    |  | 4      | 2    | 6    | 7    | 4    | 69                  |
| 15 - 24 | 57   | 48   | 39   | 41   | 23   |  | 14     | 11   | 11   | 4    | 14   | 262                 |
| 25 - 34 | 35   | 40   | 35   | 29   | 31   |  | 8      | 9    | 8    | 3    | 7    | 205                 |
| 35 - 44 | 32   | 24   | 13   | 21   | 16   |  | 11     | 8    | 10   | 7    | 6    | 148                 |
| 45 - 54 | 15   | 15   | 13   | 16   | 18   |  | 11     | 5    | 5    | 10   | 5    | 113                 |
| 55 - 64 | 8    | 12   | 10   | 5    | 9    |  | 5      | 5    | 7    | 1    | 4    | 66                  |
| 65+     | 8    | 2    | 2    | 5    | 6    |  | 6      | 3    | 3    | 8    | 9    | 52                  |
| Unknown | 3    | 1    | 1    | 0    | 0    |  | 0      | 1    | 1    | 0    | 0    | 7                   |
| Total   | 170  | 150  | 117  | 130  | 112  |  | 59     | 44   | 51   | 40   | 49   | 922                 |

| Offenders |      |      | Male |      |      | Female |      |      |      |      | Cumulative<br>Total |
|-----------|------|------|------|------|------|--------|------|------|------|------|---------------------|
|           | 2006 | 2007 | 2008 | 2009 | 2010 | 2006   | 2007 | 2008 | 2009 | 2010 |                     |
| 00 - 14   | 0    | 0    | 1    | 0    | 1    | 0      | 0    | 0    | 0    | 0    | 2                   |
| 15 - 24   | 55   | 57   | 38   | 57   | 39   | 0      | 3    | 6    | 8    | 2    | 263                 |
| 25 - 34   | 38   | 29   | 39   | 35   | 49   | 7      | 3    | 3    | 2    | 5    | 205                 |
| 35 - 44   | 18   | 18   | 15   | 16   | 21   | 5      | 2    | 1    | 5    | 2    | 101                 |
| 45 - 54   | 11   | 8    | 13   | 17   | 11   | 3      | 2    | 1    | 1    | 4    | 67                  |
| 55 - 64   | 7    | 8    | 8    | 6    | 10   | 13     | 0    | 0    | 2    | 0    | 54                  |
| 65+       | 9    | 2    | 2    | 4    | 4    | 0      | 1    | 1    | 1    | 0    | 24                  |
| Unknown*  | 90   | 80   | 38   | 42   | 41   | 0      | 0    | 10   | 1    | 1    | 589                 |
| Total     | 228  | 202  | 154  | 177  | 176  | 28     | 11   | 22   | 20   | 14   | 1,305               |

<sup>\* 5</sup> year compilation when the sex of the offender is unknown

| Weapon                   |      |      | Numbe | r    |      | % of Total |       |       |       |       |
|--------------------------|------|------|-------|------|------|------------|-------|-------|-------|-------|
|                          | 2006 | 2007 | 2008  | 2009 | 2010 | 2006       | 2007  | 2008  | 2009  | 2010  |
| Handgun                  | 104  | 90   | 91    | 91   | 86   | 44.3%      | 46.2% | 54.2% | 53.5% | 53.4% |
| Long-gun                 | 12   | 11   | 7     | 6    | 9    | 5.1%       | 5.6%  | 4.2%  | 3.5%  | 5.6%  |
| Firearm,<br>Unknown      | 21   | 23   | 0     | 3    | 0    | 8.9%       | 11.8% | 0.0%  | 1.8%  | 0.0%  |
| Knife, Cutting<br>Device | 37   | 25   | 30    | 20   | 22   | 15.7%      | 12.8% | 17.9% | 11.8% | 13.7% |
| Hands, Fists,<br>Feet    | 15   | 13   | 8     | 22   | 18   | 6.4%       | 6.7%  | 4.8%  | 12.9% | 11.2% |
| Blunt Inst.              | 21   | 19   | 17    | 10   | 10   | 8.9%       | 9.7%  | 10.1% | 5.9%  | 6.2%  |
| Fire/Smoke<br>Inhalation | 14   | 0    | 0     | 0    | 1    | 6.0%       | 0.0%  | 0.0%  | 0.0%  | 0.6%  |
| Asphyxiation/<br>Gas     | 4    | 4    | 4     | 3    | 9    | 1.7%       | 2.1%  | 2.4%  | 1.8%  | 5.6%  |
| Unknown                  | 6    | 6    | 8     | 3    | 1    | 2.6%       | 3.1%  | 4.8%  | 1.8%  | 0.6%  |
| Other                    | 1    | 4    | 3     | 12   | 5    | 0.4%       | 2.1%  | 1.8%  | 7.1%  | 3.1%  |
| Total                    | 235  | 195  | 168   | 170  | 161  | 100%       | 100%  | 100%  | 100%  | 100%  |



<sup>\*</sup>The criminal statistics within this publication are only those criminal statistics reported to the Uniform Crime Reporting Program by the participating law enforcement agencies.

## RAPE



Belmont, a 19th-century mining camp where ruins outnumber residents, is the 1876 Nye County Courthouse. The county conducted its official business here until 1905, when the county seat was moved to Tonopah. The two-story brick building is the centerpiece of the Belmont Courthouse State Historic Site.

## BELMONT Nye County



Belmont's old metal jail cells with their heavy iron doors are stashed behind the courthouse.

#### **FORCIBLE RAPE**

#### 2010

#### Crime Clock - One Rape Every 9 Hours, 10 Minutes

Forcible rape, as defined in the UCR Program, is the carnal knowledge of a female forcibly and against her will. Assaults or attempts to commit rape by force or threat of force are also included. Statutory rape (without force) and other sex offenses are excluded.

Sexual Assault--NRS 200.366: (1) "A person who subjects another person to sexual penetration, or who forces another person to make a sexual penetration on himself or another, or on a beast, against the victim's will or under conditions in which the perpetrator knows or should know that the victim is mentally or physically incapable of resisting or understanding the nature of his conduct, is guilty of sexual assault."

Forcible rape differs from other violent crimes in that the victim, in many cases, is reluctant to report the offense to police. The investigation by police, medical examination, court procedure, embarrassment and fear of accompanying stigma all have a deterrent effect on the victim's willingness to make the offense known to police.

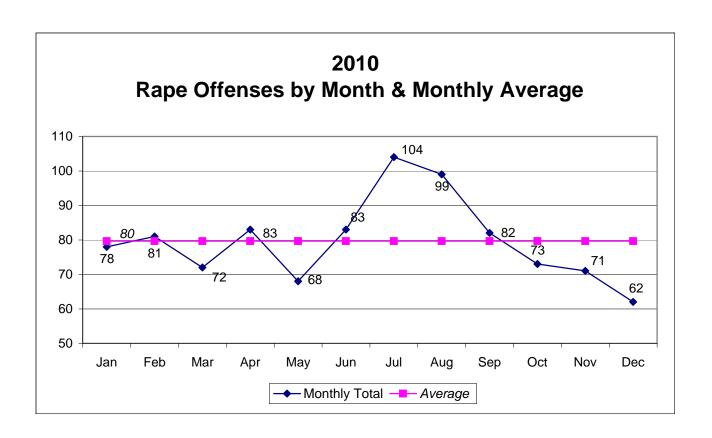
Most rapes in Nevada in 2010 occurred during the months of July (104) and August (99) accounting for 203 (21.23%) of the yearly total of 956.

In 2010 Nevada law enforcement was able to clear 23.95% of forcible rapes

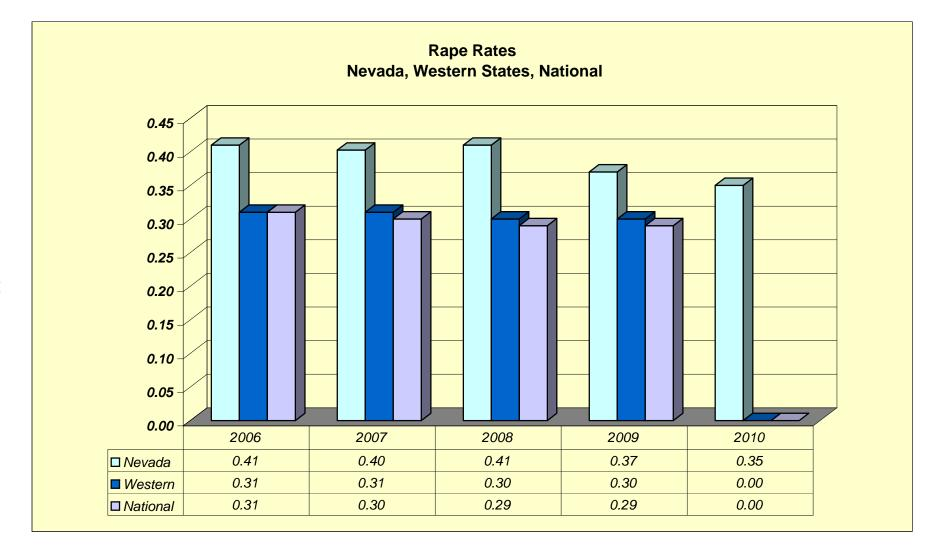
|      | Trends             |                                |            |  |  |  |  |  |  |  |  |  |
|------|--------------------|--------------------------------|------------|--|--|--|--|--|--|--|--|--|
|      | Number<br>Reported | % Change from<br>Previous Year | Rate/1,000 |  |  |  |  |  |  |  |  |  |
| 2006 | 1,079              | 6.31%                          | 0.41       |  |  |  |  |  |  |  |  |  |
| 2007 | 1,094              | 1.39%                          | 0.40       |  |  |  |  |  |  |  |  |  |
| 2008 | 1,102              | 0.73%                          | 0.41       |  |  |  |  |  |  |  |  |  |
| 2009 | 1,014              | -7.99%                         | 0.37       |  |  |  |  |  |  |  |  |  |
| 2010 | 956                | -5.72%                         | 0.35       |  |  |  |  |  |  |  |  |  |
|      |                    |                                |            |  |  |  |  |  |  |  |  |  |

|      | Forcible and Attempted Rapes |           |       |  |  |  |  |  |  |  |
|------|------------------------------|-----------|-------|--|--|--|--|--|--|--|
|      | Forcible                     | Attempted | Total |  |  |  |  |  |  |  |
| 2006 | 923                          | 156       | 1,079 |  |  |  |  |  |  |  |
| 2007 | 924                          | 170       | 1,094 |  |  |  |  |  |  |  |
| 2008 | 926                          | 176       | 1,102 |  |  |  |  |  |  |  |
| 2009 | 872                          | 142       | 1,014 |  |  |  |  |  |  |  |
| 2010 | 798                          | 158       | 956   |  |  |  |  |  |  |  |

<sup>\*</sup>The criminal statistics within this publication are only those criminal statistics reported to the Uniform Crime Reporting Program by the participating law enforcement agencies.




| Profile of Persons Arrested |      |      |      |      |      |                 |  |  |  |  |  |
|-----------------------------|------|------|------|------|------|-----------------|--|--|--|--|--|
| AGE                         | 2006 | 2007 | 2008 | 2009 | 2010 | 5-year<br>Total |  |  |  |  |  |
| 17 and Under                | 26   | 24   | 32   | 18   | 23   | 123             |  |  |  |  |  |
| 18-24                       | 42   | 45   | 67   | 41   | 41   | 236             |  |  |  |  |  |
| 25-29                       | 31   | 17   | 36   | 27   | 25   | 136             |  |  |  |  |  |
| 30-34                       | 23   | 26   | 25   | 39   | 15   | 128             |  |  |  |  |  |
| 35-39                       | 29   | 33   | 31   | 30   | 23   | 146             |  |  |  |  |  |
| 40 and Over                 | 54   | 47   | 73   | 49   | 41   | 264             |  |  |  |  |  |
| Total                       | 205  | 192  | 264  | 204  | 168  | 1,033           |  |  |  |  |  |
| Mala                        | 000  | 400  | 004  | 000  | 400  | 4.000           |  |  |  |  |  |
| Male                        | 202  | 189  | 264  | 203  | 168  | 1,026           |  |  |  |  |  |
| Female                      | 3    | 3    | 2    | 1    | 0    | 9               |  |  |  |  |  |



# ROBBERY

# MARIETTA Mineral County

Marietta in Mineral County was a source of salt and borax starting about 1867, and became a town in 1877. Within one year it contained 150 people, 13 saloons, a post office, several stores, and many stone and adobe huts. The daily horse stage was robbed 30 times in 1880 and in one week of that year it was robbed 4 times! The borax plants maintained productions until the 1890's and were then abandoned for more prosperous sites in Death Valley.



### **ROBBERY**

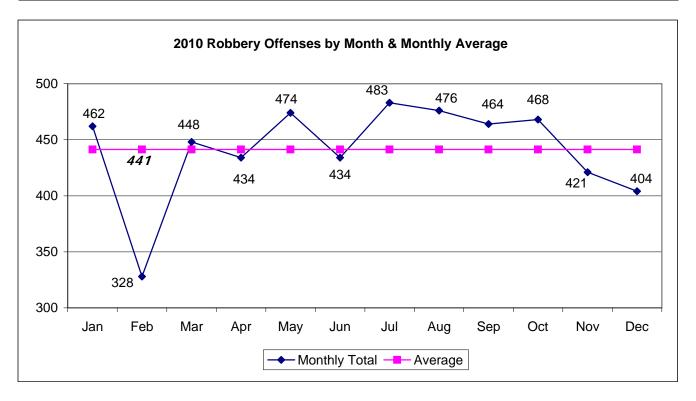
#### 2010

#### Crime Clock - One Robbery Every 1 Hour, 39 Minutes

Robbery is defined by UCR as "the felonious and forcible taking of the property of another against his will by violence or by putting him in fear." All attempts to rob are included in the UCR report.

Robbery--NRS 200.380: "Robbery is the unlawful taking of personal property from the person of another, or in the presence, against his will, by means of force or violence or fear of injury, immediate or future, to his person or property, or the person or property of a member of his family, or of anyone in his company at the time of the robbery. A taking is by means of force or fear if used to: (a) Obtain or retain possession of the property; (b) Prevent or overcome resistance to the taking; or (c) Facilitate escape. The degree of force used is immaterial if it is used to compel acquiescence to the taking of or escaping with the property. A taking constitutes robbery whenever it appears that, although the taking was fully completed without the knowledge of the person from whom taken, such knowledge was prevented by the use of force or fear."

|      | Trends             |                                |            |  |  |  |  |  |  |  |
|------|--------------------|--------------------------------|------------|--|--|--|--|--|--|--|
|      | Number<br>Reported | % Change from<br>Previous Year | Rate/1,000 |  |  |  |  |  |  |  |
| 2006 | 7,027              | 49.22%                         | 2.68       |  |  |  |  |  |  |  |
| 2007 | 6,932              | -1.35%                         | 2.55       |  |  |  |  |  |  |  |
| 2008 | 6,473              | -6.62%                         | 2.36       |  |  |  |  |  |  |  |
| 2009 | 6,045              | -6.61%                         | 2.21       |  |  |  |  |  |  |  |
| 2010 | 5,296              | -12.39%                        | 1.93       |  |  |  |  |  |  |  |



<sup>\*</sup>The criminal statistics within this publication are only those criminal statistics reported to the Uniform Crime Reporting Program by the participating law enforcement agencies.

# Robbery Weapon Types, Persons Arrested, Offenses by Location

| Weapon T | vpes | Used |
|----------|------|------|
|----------|------|------|

| ТҮРЕ         | 2006  | 2007  | 2008  | 2009  | 2010  | 5-year<br>Total |
|--------------|-------|-------|-------|-------|-------|-----------------|
| Firearm      | 3,476 | 3,043 | 2,693 | 2,292 | 1,914 | 13,418          |
| Knife        | 612   | 619   | 593   | 525   | 473   | 2,822           |
| Other Weapon | 483   | 604   | 557   | 517   | 519   | 2,680           |
| Strong Arm   | 2,456 | 2,666 | 2,630 | 2,711 | 2,390 | 12,853          |
| Total        | 7,027 | 6,932 | 6,473 | 6,045 | 5,296 | 31,773          |

#### Profile of Persons Arrested

| AGE          | 2006  | 2007  | 2008  | 2009  | 2010  | 5-year<br>Total |
|--------------|-------|-------|-------|-------|-------|-----------------|
| 17 and Under | 252   | 285   | 367   | 441   | 339   | 1,684           |
| 18-24        | 631   | 657   | 680   | 727   | 652   | 3,347           |
| 25-29        | 268   | 242   | 246   | 294   | 253   | 1,303           |
| 30-34        | 155   | 163   | 169   | 180   | 188   | 855             |
| 35-39        | 139   | 125   | 119   | 124   | 92    | 599             |
| 40 and Over  | 205   | 267   | 254   | 298   | 245   | 1,269           |
| Total        | 1,650 | 1,739 | 1,835 | 2,064 | 1,769 | 9,057           |
|              | _     |       |       |       |       |                 |
| Male         | 1,455 | 1,519 | 1,569 | 1,780 | 1,482 | 7,805           |
| Female       | 195   | 220   | 266   | 284   | 287   | 1,252           |

#### Classification by Location and Number of Offenses

| LOCATION                | 2006  | 2007  | 2008  | 2009  | 2010  | 5-year<br>Total |
|-------------------------|-------|-------|-------|-------|-------|-----------------|
| Highway, Street, Alley, |       |       |       |       |       |                 |
| etc.                    | 2,125 | 1,929 | 1,806 | 1,837 | 1,459 | 9,156           |
| Commercial House        | 1,601 | 1,814 | 1,680 | 1,495 | 1,340 | 7,930           |
| Gas/Service Station     | 93    | 92    | 121   | 102   | 90    | 498             |
| Convenience Store       | 485   | 512   | 444   | 425   | 371   | 2,237           |
| Residence               | 957   | 1,412 | 1,385 | 1,256 | 1,253 | 6,263           |
| Bank/Lending Inst.      | 158   | 107   | 146   | 126   | 139   | 676             |
| Miscellaneous           | 1,608 | 1,066 | 891   | 804   | 644   | 5,013           |
|                         |       |       |       |       |       |                 |
| Total                   | 7,027 | 6,932 | 6,473 | 6,045 | 5,296 | 31,773          |

<sup>\*</sup>The criminal statistics within this publication are only those criminal statistics reported to the Uniform Crime Reporting Program by the participating law enforcement agencies.

## Robbery Value of Property Stolen in Nevada

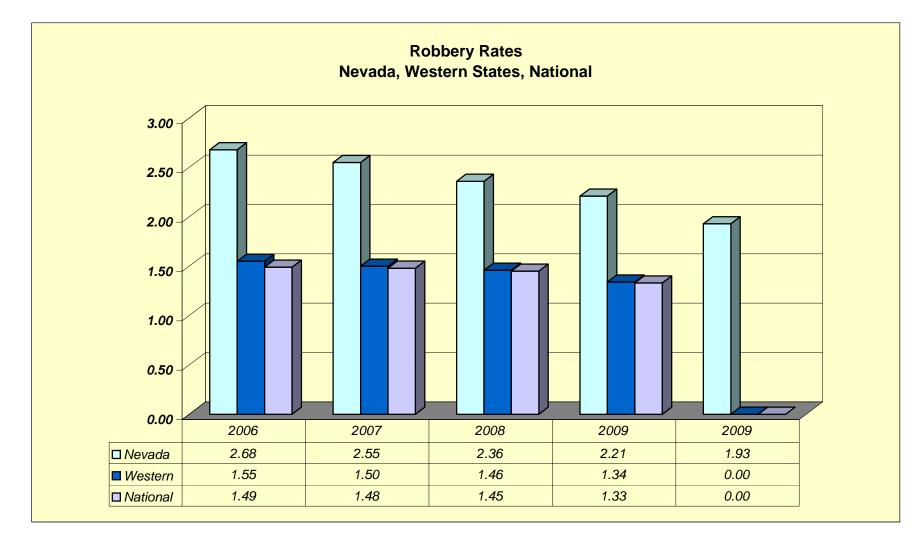
| Classification by Location and Value of Property St |
|---|
|---|

| LOCATION                   | 2006         | 2007        | 2008         | 2009         | 2010        | 5-year<br>Total |
|----------------------------|--------------|-------------|--------------|--------------|-------------|-----------------|
| Highway, Street, Alley,    |              |             |              |              |             |                 |
| etc.                       | \$2,020,017  | \$1,445,844 | \$1,320,367  | \$1,110,080  | \$1,124,836 | \$7,021,144     |
| <b>Commercial House</b>    | \$3,338,345  | \$2,074,933 | \$4,159,910  | \$3,644,538  | \$3,146,935 | \$16,364,661    |
| <b>Gas/Service Station</b> | \$58,219     | \$66,351    | \$37,007     | \$70,704     | \$93,138    | \$325,419       |
| Convenience Store          | \$349,639    | \$240,370   | \$172,458    | \$169,114    | \$169,074   | \$1,100,655     |
| Residence                  | \$1,254,160  | \$3,047,419 | \$1,921,887  | \$4,459,529  | \$1,437,119 | \$12,120,114    |
| Bank/Lending Inst.         | \$1,043,759  | \$569,630   | \$1,529,028  | \$548,213    | \$530,402   | \$4,221,032     |
| Miscellaneous              | \$2,254,129  | \$963,204   | \$1,117,085  | \$463,554    | \$303,702   | \$5,101,674     |
|                            |              |             |              |              |             |                 |
| Total                      | \$10,318,268 | \$8,407,751 | \$10,257,742 | \$10,465,732 | \$6,805,206 | \$46,254,699    |

#### Classification by Location and Value of Property Stolen

| 2006   | 2007  | 2008   | 2009   | 2010   |
|--------|---|--|--|--|
|        |   |  |  |  |
| 19.6%  | 17.2%   | 12.6%  | 10.6%  | 16.5%  |
| 32.4%  | 24.7%   | 39.7%  | 34.8%  | 46.2%  |
| 0.6%   | 0.8%  | 0.4%   | 0.7%   | 1.4%   |
| 3.4%   | 2.9%  | 1.6%   | 1.6%   | 2.5%   |
| 12.2%  | 36.2%   | 18.4%  | 42.6%  | 21.1%  |
| 10.1%  | 6.8%  | 14.6%  | 5.2%   | 7.8%   |
| 21.8%  | 11.5%   | 10.7%  | 4.4%   | 4.5%   |
| 100.0% | 100.0%  | 100.0%   | 100.0%   | 100.0%   |
|        | 19.6%<br>32.4%<br>0.6%<br>3.4%<br>12.2%<br>10.1%<br>21.8% | 19.6%       17.2%         32.4%       24.7%         0.6%       0.8%         3.4%       2.9%         12.2%       36.2%         10.1%       6.8%         21.8%       11.5% | 19.6%       17.2%       12.6%         32.4%       24.7%       39.7%         0.6%       0.8%       0.4%         3.4%       2.9%       1.6%         12.2%       36.2%       18.4%         10.1%       6.8%       14.6%         21.8%       11.5%       10.7% | 19.6%       17.2%       12.6%       10.6%         32.4%       24.7%       39.7%       34.8%         0.6%       0.8%       0.4%       0.7%         3.4%       2.9%       1.6%       1.6%         12.2%       36.2%       18.4%       42.6%         10.1%       6.8%       14.6%       5.2%         21.8%       11.5%       10.7%       4.4% |

<sup>\*</sup>The criminal statistics within this publication are only those criminal statistics reported to the Uniform Crime Reporting Program by the participating law enforcement agencies.



<sup>\*</sup>The criminal statistics within this publication are only those criminal statistics reported to the Uniform Crime Reporting Program by the participating law enforcement agencies.

# AGGRAVATED ASSAULT

# WASHOE CITY Washoe County



Smelters and sawmills to serve mining camps on both sides of the High Sierras were the two reasons Washoe City came into being. It did just that at the foot of Mt. Davidson during 1860-1861 when the first buildings were constructed. During the next few years, a few sawmills were producing lumber for the booming Virginia City. Population by that time reached 2,500. Smelters were busy refining ore brought in from Virginia City and other mining camps spread along the slopes of the Sierras. When shipments of ore to Washoe City began to decline along with the demand for lumber, the end was in sight, its reason for being gone. The final blow came in 1871 when the prestige of being the county seat was removed and transferred to Reno, a few miles north of Washoe City. Nearby is the imposing mansion of Sandy and Orrum Bowers whose story is told in the brief history of Gold Hill. Submitted by Henry Chenoweth.



#### AGGRAVATED ASSAULT

2010

#### Crime Clock - One Aggravated Assault Every 44 Minutes, 24 Seconds

An aggravated assault is an attempt or offer, with unlawful force or violence, to do physical injury to another. This type of assault is usually accompanied by the use of a weapon or other means likely to produce death or serious bodily injury. Attempts are included since it is not necessary that an injury result when a gun, knife, or other weapon is used which could and probably would result in serious personal injury if the crime is successfully completed. Assaults with personal weapons (hands, fists, feet) are scored as aggravated if there is personal injury requiring more than simple first-aid treatment.

Assault--NRS 200.471: (a) "Assault" means: (1) Unlawfully attempting to use physical force against another person; or (2) Intentionally placing another person in reasonable apprehension of immediate bodily harm.

Battery--NRS 200.481: (1) (a) "...means any willful and unlawful use of force or violence upon the person of another."

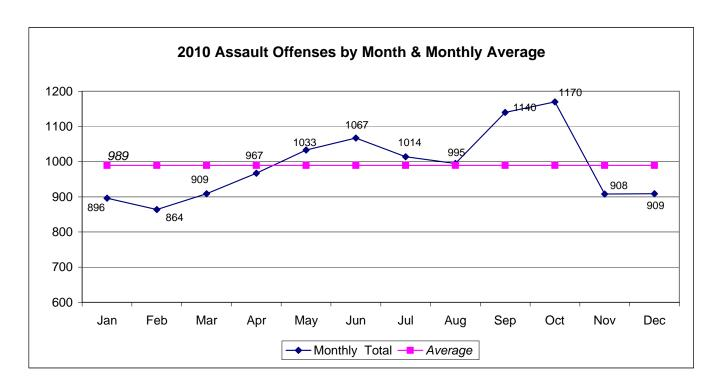
Not included in this class are simple (non-aggravated) assaults. Simple assaults are non-index offenses, although a record is kept of these assaults on the "Offenses Known to Police" form. During 2010, there were 36,777 simple assaults reported in Nevada, with a clearance rate of 54.2%.

There were 11,872 aggravated assault offenses reported to enforcement in 2010. The range went from 864 in February to 1,170 in October.

In 2010, Nevada law enforcement cleared 6,034 aggravated assaults (50.82%).

|      | 7                  | Trends                         |            |
|------|--------------------|--------------------------------|------------|
|      | Number<br>Reported | % Change from<br>Previous Year | Rate/1,000 |
| 2006 | 10,178             | 16.63%                         | 3.88       |
| 2007 | 11,039             | 8.46%                          | 4.06       |
| 2008 | 11,097             | 0.53%                          | 4.05       |
| 2009 | 11,365             | 2.42%                          | 4.15       |
| 2010 | 11,872             | 4.46%                          | 4.35       |

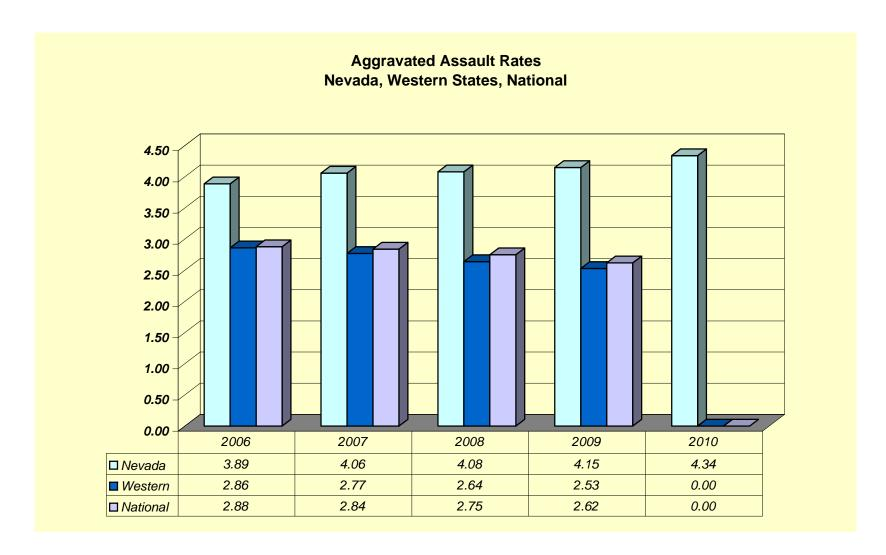
<sup>\*</sup>The criminal statistics within this publication are only those criminal statistics reported to the Uniform Crime Reporting Program by the participating law enforcement agencies.



|              | 1     | 1     | 4     | 1.3460132 | 1     | _               |
|--------------|-------|-------|-------|-----------|-------|-----------------|
| TYPE         | 2006  | 2007  | 2008  | 2009      | 2010  | 5-year<br>Total |
| Firearm      | 2,089 | 2,237 | 1,936 | 1,748     | 1,682 | 9,692           |
| Knife        | 1,864 | 2,036 | 2,144 | 2,028     | 2,024 | 10,096          |
| Other Weapon | 4,557 | 5,036 | 5,214 | 5,725     | 5,877 | 26,409          |
| Strong Arm   | 1,668 | 1,730 | 1,803 | 1,864     | 2,289 | 9,354           |

|              | Profil | e of Perso | ns Arreste | ed    |       |                 |
|--------------|--------|------------|------------|-------|-------|-----------------|
| AGE          | 2006   | 2007       | 2008       | 2009  | 2010  | 5-year<br>Total |
| 17 and Under | 306    | 340        | 500        | 541   | 598   | 2,285           |
| 18-24        | 684    | 870        | 962        | 1,198 | 1,180 | 4,894           |
| 25-29        | 468    | 569        | 664        | 832   | 829   | 3,362           |
| 30-34        | 324    | 406        | 496        | 623   | 675   | 2,524           |
| 35-39        | 321    | 406        | 431        | 552   | 562   | 2,272           |
| 40 and Over  | 733    | 973        | 1,191      | 1,496 | 1,536 | 5,929           |
| Total        | 2,836  | 3,564      | 4,244      | 5,242 | 5,380 | 21,266          |
| Male         | 2,318  | 2,824      | 3,333      | 3,914 | 3,940 | 16,329          |
| Female       | 518    | 740        | 911        | 1,328 | 1,440 | 4,937           |

<sup>\*</sup>The criminal statistics within this publication are only those criminal statistics reported to the Uniform Crime Reporting Program by the participating law enforcement agencies.



<sup>\*</sup>The criminal statistics within this publication are only those criminal statistics reported to the Uniform Crime Reporting Program by the participating law enforcement agencies.

# BURGLARY

# AURUM White Pine County

Located in the Silver Canyon District, the first discoveries were made in 1869. A small camp of 50 reached its peak in 1872 and by 1873 the site was empty. In 1878, new discoveries were made and a new town called Aurum was organized. Aurum had become a fair sized town by 1881, and maintained a post office, a merchandise store, a saloon, a blacksmith shop, several boarding houses, and a school. In 1882, Aurum experienced a mining slowdown and the mill shut down only 8 men were working the Aurum mines at the time. But Aurum experienced a revival in 1887 and by 1888 Aurum once again had 50 residents. The revival peaked in 1898 and by 1906 the district was all but abandoned. The last resident left in the mid-1920s and Aurum officially joined the White Pine County ghost roll.



#### **BURGLARY**

#### 2010

#### Crime Clock - One Burglary Every 23 Minutes, 39 Seconds

Burglary, also known as breaking and entering, is "...the unlawful entry or attempted forcible entry of any structure to commit a felony or larceny."

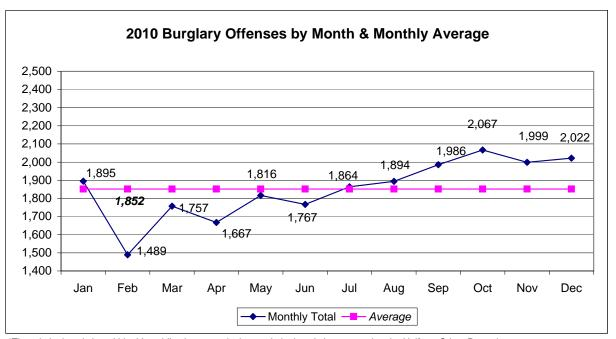
Burglary--NRS 205.060: (1) "A person who, by day or night, enters any house, room, apartment, tenement, shop, warehouse, store, mill, barn, stable, outhouse, or other building, tent, vessel, vehicle, vehicle trailer, semi-trailer or house trailer, airplane, glider, boat or railroad car, with intent to commit grand or petit larceny, assault or battery on any person or any felony, is guilty of burglary."

Incidents of burglary occurred most frequently during the months of January (2,208), and November (1,929).

Of the 22,223 burglaries reported to law enforcement in Nevada in 2010 10.13% were cleared.

Nevada's burglary rate per 1,000 population in 2010 was 8.11. The highest recorded rate for the past fifteen years was in 1997 at 12.38 per 1,000.

|      | 7                  | rends                          |            |
|------|--------------------|--------------------------------|------------|
|      | Number<br>Reported | % Change from<br>Previous Year | Rate/1,000 |
| 2006 | 24,819             | 5.8%                           | 9.31       |
| 2007 | 24,839             | 0.1%                           | 9.07       |
| 2008 | 24,156             | -2.7%                          | 8.82       |
| 2009 | 22,029             | -8.8%                          | 8.04       |
| 2010 | 22,223             | 0.9%                           | 8.11       |



<sup>\*</sup>The criminal statistics within this publication are only those criminal statistics reported to the Uniform Crime Reporting Program by the participating law enforcement agencies.

#### **Profile of Persons Arrested**

|              |          |       |       |       |          | 5-year |
|--------------|----------|-------|-------|-------|----------|--------|
| AGE          | 2006     | 2007  | 2008  | 2009  | 2010     | Total  |
| 17 and Under | 641      | 700   | 982   | 838   | 643      | 3,804  |
| 18-24        | 826      | 902   | 961   | 938   | 798      | 4,425  |
| 25-29        | 390      | 357   | 417   | 371   | 393      | 1,928  |
| 30-34        | 291      | 274   | 294   | 276   | 315      | 1,450  |
| 35-39        | 283      | 257   | 292   | 220   | 194      | 1,246  |
| 40 and Over  | 526      | 482   | 567   | 493   | 481      | 2,549  |
| Total        | 2,957    | 2,972 | 3,513 | 3,136 | 2,824    | 15,402 |
|              | <u> </u> |       |       |       | <u> </u> |        |
| Male         | 2,340    | 2,343 | 2,815 | 2,490 | 2,193    | 12,181 |
| Female       | 617      | 629   | 698   | 646   | 631      | 3,221  |

## Type of Entry

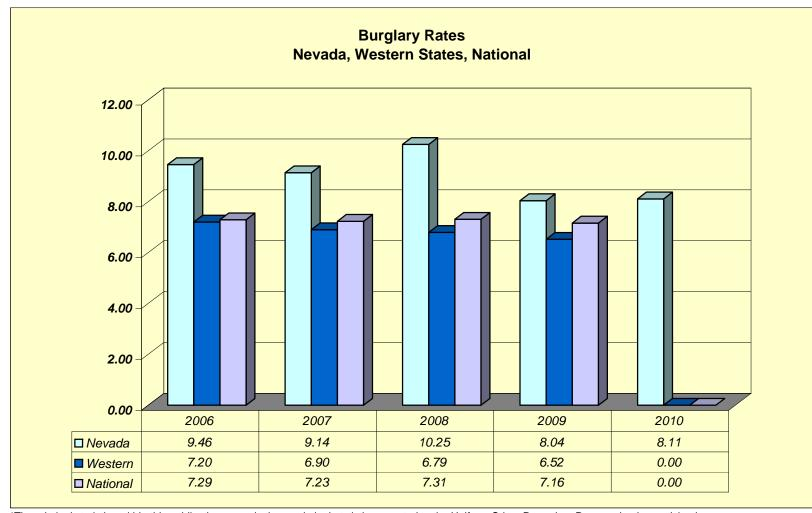
|                    |        |        |        |        |        | 5-year  |
|--------------------|--------|--------|--------|--------|--------|---------|
| TYPE               | 2006   | 2007   | 2008   | 2009   | 2010   | Total   |
| Forcible Entry     | 15,571 | 15,538 | 15,013 | 13,547 | 13,150 | 72,819  |
| Unlawful Entry-No  |        |        |        |        |        |         |
| Force              | 7,662  | 7,568  | 7,488  | 6,918  | 7,616  | 37,252  |
| Attempted Forcible |        |        |        |        |        |         |
| Entry              | 1,586  | 1,733  | 1,655  | 1,564  | 1,457  | 7,995   |
|                    |        |        |        |        | _      |         |
| Total              | 24,819 | 24,839 | 24,156 | 22,029 | 22,223 | 118,066 |

<sup>\*</sup>The criminal statistics within this publication are only those criminal statistics reported to the Uniform Crime Reporting Program by the participating law enforcement agencies.

### Burglary Offenses and Value by Time of Day

| Residence     | 2      | 006          | 2      | 007          | 2      | 800          | 2      | 009          | 2      | 010          |
|---------------|--------|--------------|--------|--------------|--------|--------------|--------|--------------|--------|--------------|
| 6 pm - 6 am   | 2,451  | \$6,389,659  | 2,414  | \$6,712,400  | 2,362  | \$7,597,998  | 2,333  | \$6,104,055  | 2,426  | \$7,044,813  |
| 6 am - 6 pm   | 5,104  | \$17,925,845 | 5,305  | \$20,406,012 | 5,624  | \$23,054,455 | 4,509  | \$15,619,861 | 4,591  | \$17,131,532 |
| Unknown       | 9,405  | \$26,528,145 | 9,102  | \$29,994,019 | 9,271  | \$41,358,969 | 8,142  | \$29,479,946 | 8,724  | \$29,135,039 |
| Subtotal      | 16,960 | \$50,843,650 | 16,821 | \$57,112,431 | 17,257 | \$72,011,422 | 14,984 | \$51,203,862 | 15,741 | \$53,311,384 |
| Non Residence |        |              |        |              |        |              |        |              |        |              |
| 6 pm - 6 am   | 1,837  | \$5,400,344  | 1,887  | \$4,054,477  | 1,627  | \$3,890,339  | 1,528  | \$3,017,002  | 1,488  | \$3,363,553  |
| 6 am - 6 pm   | 1,089  | \$2,684,218  | 1,192  | \$2,259,899  | 987    | \$2,363,877  | 1,203  | \$3,107,894  | 1,201  | \$2,180,022  |
| Unknown       | 4,933  | \$16,320,881 | 4,939  | \$17,675,972 | 4,285  | \$17,181,690 | 4,314  | \$15,912,595 | 3,793  | \$12,728,601 |
| Subtotal      | 7,859  | \$24,405,443 | 8,018  | \$23,990,347 | 6,899  | \$23,435,906 | 7,045  | \$22,037,491 | 6,482  | \$18,272,176 |
| Grand Total   | 24,819 | \$75,249,092 | 24,839 | \$81,102,778 | 24,156 | \$95,447,328 | 22,029 | \$73,241,353 | 22,223 | \$71,583,560 |


<sup>\*</sup>The criminal statistics within this publication are only those criminal statistics reported to the Uniform Crime Reporting Program by the participating law enforcement agencies.



<sup>\*</sup>The criminal statistics within this publication are only those criminal statistics reported to the Uniform Crime Reporting Program by the participating law enforcement agencies.

# LARCENY-THEFT

# PALMETTO Esmeralda County





Mill ruins and office building in background. View east toward Lida Range. January 1997. Courtesy David A. Wright Great Basin Research

Palmetto was discovered and established in 1866 when silver was found. A 12 stampmill was erected but there was a lack of ore, so the town was abandoned that same year. In 1906 mines were reopened and a tent city sprang up. The town had restaurants, a bakery, a bank, a doctor's office, a post office, and many saloons and assorted shops. But again the town lasted under a year when it was abandoned for other more profitable sites, one being Blair, Nevada. In 1920 another attempt was made with the same results. The townsite is completely abandoned today.

Submitted by: Cat Evans

### LARCENY-THEFT

2010

#### Crime Clock - One Larceny Every 12 Minutes, 33 Seconds

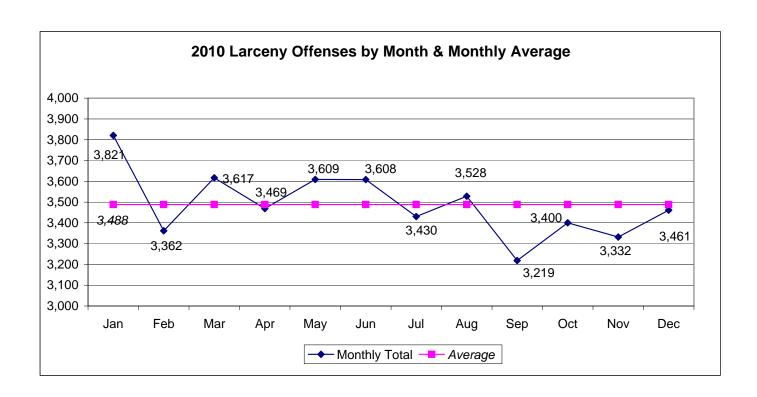
Larceny is the unlawful taking of the property of another with the intent to deprive him of ownership.

Theft--NRS 205.0832: "A person commits theft if, without lawful authority, he knowingly:

- (a) Controls any property of another person with the intent to deprive that person of the property.
- (b) Converts, makes an unauthorized transfer of an interest in, or without authorization controls any property of another person, or uses the services or property of another person entrusted to him or placed in his possession for a limited, authorized period of determined or prescribed duration or for a limited use.
- (c Obtains real or personal property or the services of another person by a material misrepresentation with intent to deprive that person of the property or services. As used in this subsection, "material misrepresentation" means the use of any pretense, or the making of any promise, representation or statement of present, past or future fact which is fraudulent and which, when used or made, is instrumental in causing the wrongful control or transfer of property or services. The pretense may be verbal or it may be a physical act.
- (d) Comes into control of lost, mislaid or misdelivered property of another person under circumstances providing means of inquiry as to the true owner and appropriates that property to his own use or that of another person without reasonable efforts to notify the true owner.
  - (e) Controls property of another person knowing or having reason to know that the property was stolen.
- (f) Obtains services which he knows are available only for compensation without paying or agreeing to pay compensation or diverts the services of another person to his own benefit or that of another person without lawful authority to do so.
- (g) Takes, destroys, conceals or disposes of property in which another person has a security interest, with intent to defraud that person.
  - (h) Commits any act that is declared to be theft by a specific statute.
- (i) Draws or passes a check, and in exchange obtains property or services, if he knows that the check will not be paid when presented."
- (j) Obtains gasoline or other fuel or automotive products which are available only for compensation without paying or agreeing to pay compensation.

|      | Trends             |                                |            |  |  |  |  |
|------|--------------------|--------------------------------|------------|--|--|--|--|
|      | Number<br>Reported | % Change from<br>Previous Year | Rate/1,000 |  |  |  |  |
| 2006 | 50,258             | -3.3%                          | 18.49      |  |  |  |  |
| 2007 | 49,744             | -1.0%                          | 18.30      |  |  |  |  |
| 2008 | 49,575             | -0.3%                          | 18.10      |  |  |  |  |
| 2009 | 46,236             | -6.7%                          | 16.88      |  |  |  |  |
| 2010 | 41,856             | -9.5%                          | 15.28      |  |  |  |  |

<sup>\*</sup>The criminal statistics within this publication are only those criminal statistics reported to the Uniform Crime Reporting Program by the participating law enforcement agencies.



| 2006           | 2007           | 2008   | 2009   | 2010  | 5-year<br>Tota   |
|----------------|----------------|--|--|---|--|
|                |                |  |  |   | 15,706   |
|                | •              | •  | •  |   | 15,655   |
|                | 1,195          | •  | 1,608  |   | 6,844  |
| 919            | 885            | •  | 1,210  |   | 5,158  |
| 959            | 988            | 935  | •  | 934   | 4,907  |
| 2,359          | 2,394          | 2,656  | 3,080  | 2,913   | 13,402   |
| 10,060         | 10,848         | 12,710   | 14,563   | 13,491  | 61,672   |
| 10,060         | 10,848         | 12,710   | 14,563   | 13,491  | 61,67  |
| 6,688<br>3,372 | 6,978<br>3,870 | 7,762<br>4,948   | 8,345<br>6,218   | 7,551<br>5,940  | 37,324<br>24,348   |
|                | 959<br>2,359   | 2,422 2,696<br>2,245 2,690<br>1,156 1,195<br>919 885<br>959 988<br>2,359 2,394 | 2,422     2,696     3,422       2,245     2,690     3,264       1,156     1,195     1,406       919     885     1,027       959     988     935       2,359     2,394     2,656       10,060     10,848     12,710 | 2,422     2,696     3,422     3,674       2,245     2,690     3,264     3,900       1,156     1,195     1,406     1,608       919     885     1,027     1,210       959     988     935     1,091       2,359     2,394     2,656     3,080 | 2,422     2,696     3,422     3,674     3,492       2,245     2,690     3,264     3,900     3,556       1,156     1,195     1,406     1,608     1,479       919     885     1,027     1,210     1,117       959     988     935     1,091     934       2,359     2,394     2,656     3,080     2,913       10,060     10,848     12,710     14,563     13,491 |

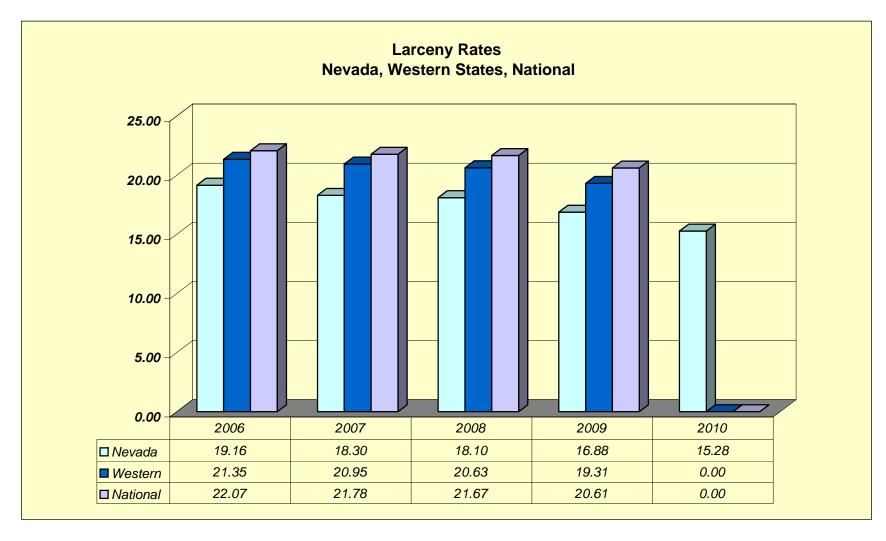
<sup>\*</sup>The criminal statistics within this publication are only those criminal statistics reported to the Uniform Crime Reporting Program by the participating law enforcement agencies.

#### Ö

## Larceny Offenses and Value by Classification

|                           | 2      | 006          | 2      | 007          | 2      | 800          | 2      | 009          | 2      | 010          |
|---------------------------|--------|--------------|--------|--------------|--------|--------------|--------|--------------|--------|--------------|
| Pocket-Picking            | 392    | \$179,239    | 347    | \$236,953    | 424    | \$283,940    | 373    | \$358,469    | 472    | \$368,230    |
| Purse-Snatching           | 507    | \$224,459    | 565    | \$276,768    | 566    | \$290,093    | 425    | \$263,814    | 383    | \$191,144    |
| Shoplifting               | 3,959  | \$1,682,006  | 5,545  | \$1,458,982  | 6,540  | \$1,474,881  | 11,376 | \$2,233,029  | 11,294 | \$2,080,751  |
| From Motor<br>Vehicles    | 11,837 | \$10,297,367 | 10,559 | \$10,322,420 | 10,483 | \$10,625,704 | 13,188 | \$14,181,039 | 11,991 | \$12,149,191 |
| MV Parts &<br>Accessories | 7,168  | \$12,173,396 | 4,039  | \$5,270,559  | 3,323  | \$11,713,142 | 2,392  | \$1,967,723  | 2,267  | \$2,156,729  |
| Bicycles                  | 675    | \$309,860    | 612    | \$225,179    | 643    | \$278,200    | 633    | \$317,055    | 847    | \$445,598    |
| From Buildings            | 18,536 | \$30,688,914 | 18,347 | \$29,940,673 | 17,726 | \$30,071,371 | 10,078 | \$25,269,666 | 6,968  | \$18,281,802 |
| From Coin-Op<br>Machines  | 172    | \$85,793     | 185    | \$86,445     | 161    | \$53,683     | 162    | \$45,231     | 111    | \$78,302     |
| All Other                 | 7,012  | \$19,337,671 | 9,545  | \$26,950,363 | 9,709  | \$28,464,261 | 7,609  | \$19,683,707 | 7,523  | \$22,702,466 |
|                           |        |              |        |              |        |              |        |              |        |              |
| Total                     | 50,258 | \$74,978,704 | 49,744 | \$74,768,342 | 49,575 | \$83,255,275 | 46,236 | \$64,319,733 | 41,856 | \$58,454,213 |

<sup>\*</sup>The criminal statistics within this publication are only those criminal statistics reported to the Uniform Crime Reporting Program by the participating law enforcement agencies.



<sup>\*</sup>The criminal statistics within this publication are only those criminal statistics reported to the Uniform Crime Reporting Program by the participating law enforcement agencies.

# MOTOR VEHICLE THEFT

# ORMSBY COUNTY Carson City



The U. S. Mint, in Carson City, was established in 1866, and in 1870 began minting silver and gold coins, including silver dollars, double and half eagles. Later, silver dimes, twenty cent pieces, quarters, and half dollars were minted. The mint was closed in 1893 when gold and silver production on the Comstock declined. During the years between 1893 and 1939 the building was used for various purposes. In 1939 it was acquired by the State of Nevada for a museum. It has since attracted a large number of visitors and regularly displays exhibits of historical artifacts.



## **MOTOR VEHICLE THEFT**

2010

#### Crime Clock 1 Motor Vehicle Theft Every 51 Minutes, 38 Seconds

Uniform Crime Reporting defines motor vehicle theft as the larceny or attempted larceny of a motor vehicle, including "joy riding." Excluded from this class is a reported offense where there is lawful access to the vehicle, such as a family situation or unauthorized use by others with lawful access, such as with employees.

Motor vehicles are defined by UCR as self-propelled vehicles that run on the surface of the land and not on rails, such as automobiles, trucks, buses, motorcycles, motor scooters, snowmobiles, ATV's, etc. Not included are farm equipment, construction equipment, airplanes, motorboats.

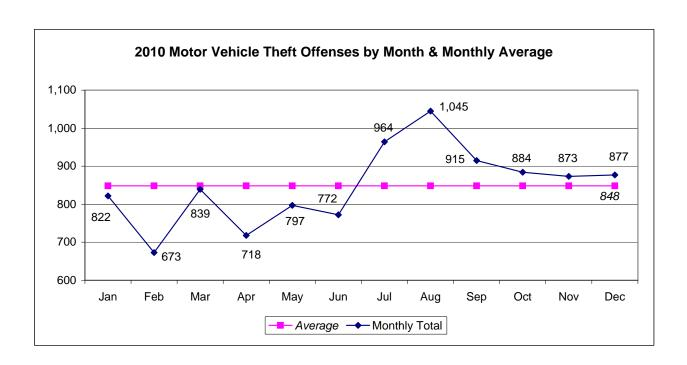
Motor Vehicle Theft--NRS 205.2715: "(1) Every person who takes and carries away or drives away the vehicle of another without the intent to permanently deprive the owner thereof but without the consent of the owner of such vehicles is guilty of a gross misdemeanor. (2) Every person who is in possession of a vehicle without the consent of the owner of such vehicle may reasonably be inferred to have taken and carried away or driven away the vehicle."

Motor vehicle thefts occurred most frequently during the months of August (1,045) and January (964). These months collectively accounted for 19.7% (2,009) of 2010's total motor vehicle theft offenses.

Law enforcement cleared 844 (8.29%) of all motor vehicle thefts in Nevada in 2010.

|      | Trends             |                                |            |  |  |  |  |  |
|------|--------------------|--------------------------------|------------|--|--|--|--|--|
|      | Number<br>Reported | % Change from<br>Previous Year | Rate/1,000 |  |  |  |  |  |
| 2006 | 26,962             | 0.1%                           | 10.28      |  |  |  |  |  |
| 2007 | 22,333             | -17.2%                         | 8.22       |  |  |  |  |  |
| 2008 | 15,904             | -28.8%                         | 5.81       |  |  |  |  |  |
| 2009 | 12,367             | -22.2%                         | 4.52       |  |  |  |  |  |
| 2010 | 10,179             | -17.7%                         | 3.72       |  |  |  |  |  |
| 2010 | 10,179             | -17.770                        | 3.12       |  |  |  |  |  |

<sup>\*</sup>The criminal statistics within this publication are only those criminal statistics reported to the Uniform Crime Reporting Program by the participating law enforcement agencies.



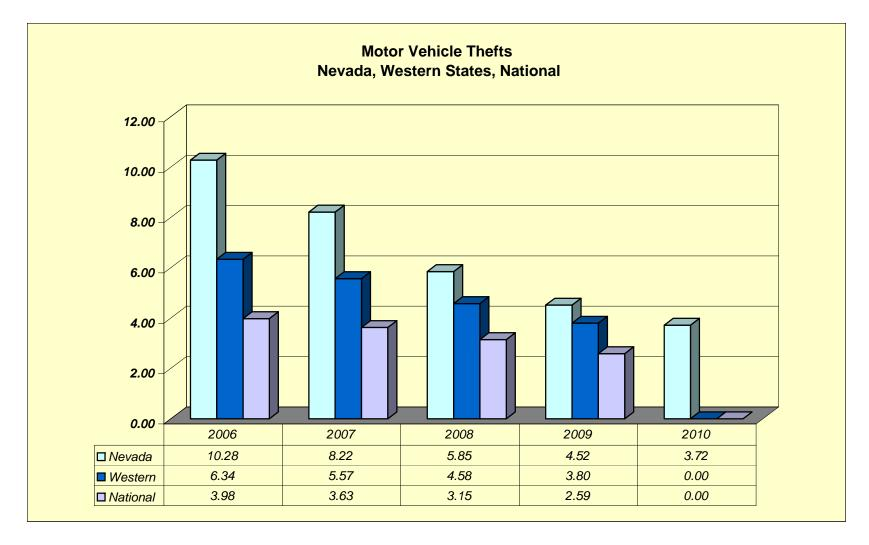
| AGE          | 2006  | 2007  | 2008  | 2009 | 2010 | 5-year<br>Total |
|--------------|-------|-------|-------|------|------|-----------------|
| 17 and Under | 193   | 206   | 253   | 147  | 92   | 891             |
| 18-24        | 702   | 634   | 337   | 222  | 200  | 2,095           |
| 25-29        | 407   | 374   | 163   | 131  | 112  | 1,187           |
| 30-34        | 269   | 222   | 120   | 98   | 78   | 787             |
| 35-39        | 212   | 168   | 91    | 62   | 49   | 582             |
| 40 and Over  | 302   | 249   | 158   | 85   | 87   | 881             |
| Total        | 2,085 | 1,853 | 1,122 | 745  | 618  | 6,423           |
| Male         | 1,711 | 1,523 | 936   | 590  | 500  | 5,260           |
| Female       | 374   | 330   | 186   | 155  | 118  | 1,163           |

<sup>\*</sup>The criminal statistics within this publication are only those criminal statistics reported to the Uniform Crime Reporting Program by the participating law enforcement agencies.

|               | 2006   | 2007   | 2008   | 2009  | 2010  | 5-year<br>Total |
|---------------|--------|--------|--------|-------|-------|-----------------|
| Automobile    | 17,783 | 15,117 | 11,882 | 9,067 | 7,412 | 61,261          |
| Truck/Bus     | 7,298  | 6,276  | 2,976  | 2,284 | 1,737 | 20,571          |
| Other Vehicle | 1,862  | 940    | 1,046  | 1,016 | 1,030 | 5,894           |

| _   | 2006   | 2007   | 2008   | 2009   | 2010  | 5-year<br>Total |
|---|--------|--------|--------|--------|-------|-----------------|
| Stolen and Recovered Locally                        | 24,773 | 16,193 | 12,193 | 9,947  | 7,052 | 70,158          |
| Stolen Locally - Recovered by Other Jurisdiction    | 4,394  | 3,465  | 2,685  | 2,097  | 1,512 | 14,153          |
| Total   | 29,167 | 19,658 | 14,878 | 12,044 | 8,564 | 84,311          |
| Stolen in Other Jurisdiction -<br>Recovered Locally | 3,833  | 3,435  | 2,608  | 1,786  | 1,215 | 12,877          |

<sup>\*</sup>The criminal statistics within this publication are only those criminal statistics reported to the Uniform Crime Reporting Program by the participating law enforcement agencies.



<sup>\*</sup>The criminal statistics within this publication are only those criminal statistics reported to the Uniform Crime Reporting Program by the participating law enforcement agencies.

## ARSON



# WHITE CLOUD CITY (COPPEREID) Churchill County



Copper was discovered in the Stillwater Range in 1869 in a remote canyon called White Cloud. A camp near the mines formed with a store, saloon and about 40 people. To draw more attention to their mine, a townsite was platted at the mouth of the canyon called White Cloud City. Growth didn't come and the camp stayed small. In 1893 a copper smelter was built and shipped a limited amount. The town languished until 1907, when the Nevada United Mining Company enlarged operations and the town of Coppereid was born in the location of the original camp of White Cloud City. Enough people came to town to warrant a post office, boarding house, commissary, saloons. Production was also limited and the area was ghosted by 1912. Submitted by: David A. Wright

## **ARSON**

#### 2010

#### Crime Clock - One Arson Every 19 hours, 22 Minutes

Arson--NRS 205.005: "Any person shall be deemed to have set fire to a building, structure or any property mentioned in NRS 205.010 to 205.030, inclusive, whenever any part thereof or anything therein shall be scorched, charred or burned."

Nationally, 53,852 arsons were reported by 14,274 agencies in 2009. A 14% decrease from 2008. The national overall rate of arson per 1000 population was .19. Nationally, the average dollar loss for property damage or destroyed in reported arsons was \$17,411 Arsons involving structures (residential, storage, public, etc) accounted for 44.5% of the total number of arsons reported Nationally.

There were 452 arsons reported in Nevada in 2010, compared to 529 reported in 2009. Nevada's arson rate was .17 per 1,000 population. The average dollar loss for property damaged or destroyed in reported arsons was \$11,352 Arsons involving structures accounted for 97.36% of the dollar value loss and 83.55% of the number of arsons reported.

In 2010, arson offenses in Nevada occurred most frequently during the months of Sep (46), and May (44). These months represented 20% of the year's total. Law enforcement cleared 94 (20.80%) of reported arson offenses in 2010.

| Trends |                    |                                |            |  |  |  |  |  |  |  |
|--------|--------------------|--------------------------------|------------|--|--|--|--|--|--|--|
|        | Number<br>Reported | % Change from<br>Previous Year | Rate/1,000 |  |  |  |  |  |  |  |
| 2006   | 801                | 3.1%                           | 0.31       |  |  |  |  |  |  |  |
| 2007   | 639                | -20.2%                         | 0.24       |  |  |  |  |  |  |  |
| 2008   | 656                | 2.7%                           | 0.24       |  |  |  |  |  |  |  |
| 2009   | 529                | -19.4%                         | 0.19       |  |  |  |  |  |  |  |
| 2010   | 452                | -14.6%                         | 0.17       |  |  |  |  |  |  |  |

<sup>\*</sup>The criminal statistics within this publication are only those criminal statistics reported to the Uniform Crime Reporting Program by the participating law enforcement agencies.



| Profile of Persons Arrested | Profile | of Pers | ons A | rrester |
|-----------------------------|---------|---------|-------|---------|
|-----------------------------|---------|---------|-------|---------|

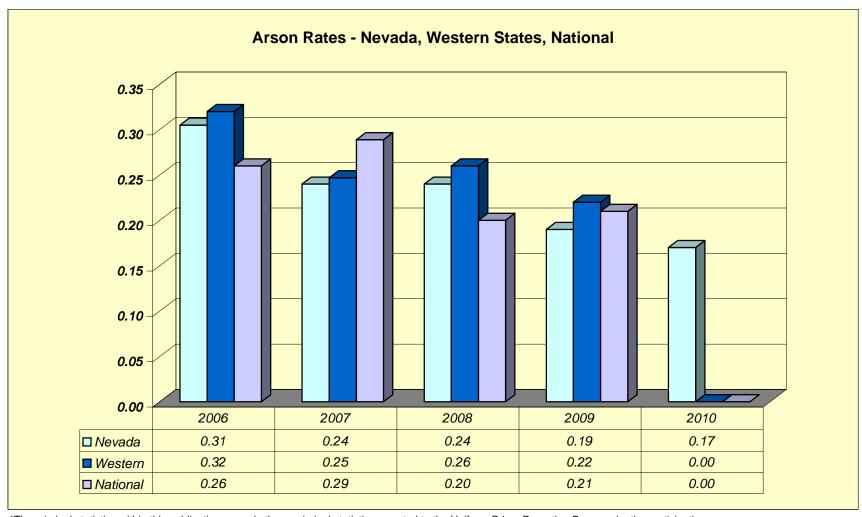
| AGE          | 2006 | 2007 | 2008 | 2009 | 2010 | 5-year<br>Total |
|--------------|------|------|------|------|------|-----------------|
| 17 and Under | 107  | 66   | 119  | 65   | 49   | 406             |
| 18-24        | 18   | 18   | 34   | 24   | 23   | 117             |
| 25-29        | 5    | 9    | 22   | 20   | 10   | 66              |
| 30-34        | 7    | 9    | 9    | 13   | 12   | 50              |
| 35-39        | 9    | 12   | 6    | 9    | 10   | 46              |
| 40 and Over  | 11   | 26   | 31   | 26   | 20   | 114             |
| Total        | 157  | 140  | 221  | 157  | 124  | 799             |
| Male         | 125  | 113  | 183  | 127  | 100  | 648             |
| Female       | 32   | 27   | 38   | 30   | 24   | 151             |

<sup>\*</sup>The criminal statistics within this publication are only those criminal statistics reported to the Uniform Crime Reporting Program by the participating law enforcement agencies.

## Arson Offenses by Property Type and Estimated Value

|                               | 2006     |              | 2007     |              | 2008     |              | 2009     |             | 2010     |             |
|-------------------------------|----------|--------------|----------|--------------|----------|--------------|----------|-------------|----------|-------------|
|                               | # of     | Value of     | # of     | Value of     | # of     | Value of     | # of     | Value of    | # of     | Value of    |
| Structural                    | offenses | loss         | offenses | loss         | offenses | loss         | offenses | loss        | offenses | loss        |
| Residential                   | 144      | \$4,455,873  | 167      | \$4,316,477  | 150      | \$3,873,539  | 165      | \$2,347,860 | 127      | \$4,240,550 |
| Non-Residential               | 136      | \$4,931,999  | 119      | \$23,224,030 | 124      | \$3,424,689  | 82       | \$1,033,897 | 80       | \$812,225   |
| Mobile                        |          |              |          |              |          |              |          |             |          |             |
| Cars, Trailers,<br>Boats, etc | 368      | \$2,891,488  | 244      | \$2,105,324  | 255      | \$2,946,202  | 195      | \$1,635,630 | 150      | \$913,316   |
| All Other                     |          |              |          |              |          |              |          |             |          |             |
| Crops, Fields,<br>Signs, etc  | 153      | \$459,560    | 109      | \$328,028    | 127      | \$44,017     | 87       | \$124,250   | 95       | \$102,284   |
|                               |          |              |          |              |          |              |          |             |          |             |
| Total                         | 801      | \$12,738,920 | 639      | \$29,973,859 | 656      | \$10,288,447 | 529      | \$5,141,637 | 452      | \$6,068,375 |

<sup>\*</sup>The criminal statistics within this publication are only those criminal statistics reported to the Uniform Crime Reporting Program by the participating law enforcement agencies.



<sup>\*</sup>The criminal statistics within this publication are only those criminal statistics reported to the Uniform Crime Reporting Program by the participating law enforcement agencies.

<sup>\*\*</sup> Western States information not available

# CLEARANCE RATES

#### AUSTIN Lander County



Austin was actually discovered in 1862 by a horse belonging to a W.H. Talbott. The horse, by accident, kicked up a piece of quartz containing gold and silver. By December 19, 1862 Lander County constituted almost one-third of Nevada and by 1863, almost 10,000 people flocked to the Austin area. Austin's boom prompted the territories legislature to move the county seat from Jacobsville to the young silver mining camp.

There were schools, churches, hotels, stores and, of course, the required number of saloons. Many of the structures were of adobe and brick, which minimized the damage from fires. Floods, however, were the culprit, especially those of 1868 and 1874 which ravaged the town. By 1880, the mines began to show signs of exhaustion and its total of \$50 million in ore production was history.



**Gridley Store** 

#### **CLEARANCE RATES**

#### 2010

For Uniform Crime Reporting purposes, a crime index offense is cleared when a law enforcement agency has identified the offender, there is enough evidence to charge him and he is actually taken into custody. The arrest of one person can clear several crimes, or several persons may be arrested in the process of clearing one crime.

Crime solutions are also recorded in exceptional circumstances when some elements beyond law enforcement control preclude formal charges against the offender. An offense may be exceptionally cleared when it falls into one of the following categories:

- 1. The offender commits suicide.
- 2. A double murder occurs (two persons kill each other).
- 3. The offender dies after making a confession (dying declaration).
- 4. The offender is killed by law enforcement officers.
- 5. The offender confesses to committing a crime while already in custody for another crime or serving a sentence for another crime.
- 6. The offender is prosecuted in another city for a different crime or the same crime by federal, state or local authorities, and the other juristiction refuses to release the order.
- 7. Another jurisdiction refuses to extradite the offender.
- 8. The victim of a crime refuses to cooperate in the prosecution.
- 9. The offender is prosecuted for a less serious charge than the one for which he was arrested.
- 10. The offender is a juvenile who is handled by a verbal or written notice to the parents in instances involving minor offenses such as petit or simple larceny.

During 2010, 25.39% of reported index crimes in Nevada were cleared, either by arrest or exceptional means. The percentage of violent crimes cleared in Nevada in 2010 was 43.19% compared to the national 2009 figure of 47.1%. Nevada's property crime clearances were 21.03% compared to the national 2009 level of 18.6% (arson with 18.5% is included separately in the national clearance percentage).

#### Clearance Rates for Index Offenses, 2006-2010

| Offenses | 200      | 06         | 200      | 07         | 200      | 08         | 200      | 09         | 20 <sup>-</sup> | 10         |
|----------|----------|------------|----------|------------|----------|------------|----------|------------|-----------------|------------|
|          | Offenses | Clearances | Offenses | Clearances | Offenses | Clearances | Offenses | Clearances | Offenses        | Clearances |
| Murder   | 229      | 155        | 194      | 133        | 168      | 118        | 170      | 136        | 161             | 132        |
| Rape     | 1,079    | 271        | 1,094    | 226        | 1,102    | 323        | 1,014    | 247        | 956             | 229        |
| Robbery  | 7,027    | 1,270      | 6,932    | 1,530      | 6,473    | 1,638      | 6,045    | 1,700      | 5,296           | 1,503      |
| Assault  | 10,178   | 4,137      | 11,039   | 5,116      | 11,097   | 5,698      | 11,365   | 5,844      | 11,872          | 6,034      |
| Burglary | 24,819   | 2,286      | 24,839   | 2,278      | 24,156   | 2,475      | 22,029   | 2,450      | 22,223          | 2,251      |
| Larceny  | 50,258   | 9,405      | 49,744   | 9,953      | 49,575   | 11,923     | 46,236   | 13,542     | 41,856          | 12,524     |
| MV Theft | 26,962   | 2,571      | 22,333   | 2,171      | 15,904   | 1,147      | 12,367   | 922        | 10,179          | 844        |
| Arson    | 801      | 164        | 639      | 97         | 656      | 80         | 529      | 71         | 452             | 94         |
| Total    | 121,353  | 20,259     | 116,814  | 21,504     | 109,131  | 23,402     | 99,755   | 24,912     | 92,995          | 23,611     |

**Note**: Offenses cleared do not necessarily relate to the actual offenses which occurred during the calendar year period. Offenses can be cleared from prior periods.

<sup>\*</sup>The criminal statistics within this publication are only those criminal statistics reported to the Uniform Crime Reporting Program by the participating law enforcement agencies.

# ARREST DATA

# ROCHESTER Pershing County



Headframe at Rochester

All of Rochester is on a slope with very little level ground. Actually, there are two Rochesters, an "Upper" and a "Lower." The upper Rochester is referred to as the "old town." The lower town is a bit newer but less picturesque. There are many foundations and basements for homes that are no longer attesting to the town's population of 1,500 at the height of its silver mining operation between the years 1860 and 1913. It was during this period Rochester's mines produced about \$10 million worth of silver. Rochester is just south of Unionville in Pershing County.



Blacksmith shop

#### **ARREST DATA**

#### 2010

Primarily a gauge of law enforcement's response to crime, arrest counts also provide definitive data concerning the age, sex and race of perpetrators. Arrest practices, policies and enforcement emphases vary from place to place and even within a community from time to time. While the practices for certain unlawful conduct such as drunkenness, disorderly conduct, vagrancy and related violations may differ among agencies, those for robbery, burglary and other serious crime arrests are more likely to be uniform and consistent throughout all jurisdictions. The UCR Program procedures require that an arrest be counted on each separate occasion a person is taken into custody, notified or cited. Annual arrest figures do not measure the number of individuals arrested since one person may be arrested several times during the year for the same or different offenses. For UCR purposes, a juvenile is counted as "arrested" when the circumstances are such that if he or she were an adult an arrest would result, but in fact, there may not have been a formal charge.

Nationwide, law enforcement agencies made an estimated 13.6 million arrests in 2009 (the latest figures available) for all criminal infractions. When the overall arrest volume was related to the total United States population, the rate was 46.1 arrests per 1000 inhabitants. In Nevada, law enforcement reports to UCR in 2009 indicated a total arrest figure of 176,502. The arrest rate per 1,000 in population for the state was 57.3.

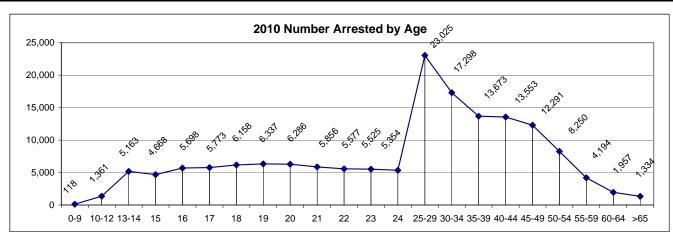
#### **During 2010:**

\*Note: Nevada DPS Investigation Division arrest totals are not included. See Drug/Liquor Arrest section.

- -- 14.3% of all arrests were juveniles, 85.7% were adults
- -- Index Offenses accounted for 34.80% of juvenile arrests
- -- For Adults, 25.51% of arrests were for index offenses
- -- 39.5% of adult arrests were between the ages of 25 and 40.

# Number of Persons Arrested by Age Category\* 2007-2010

|                 | Nur     | mber of Pers | sons Arreste | ed      | Pe   | ercent Dis | stribution |      |
|-----------------|---------|--------------|--------------|---------|------|------------|------------|------|
|                 | 2007    | 2008         | 2009         | 2010    | 2007 | 2008       | 2009       | 2010 |
| Juveniles       |         |              |              |         |      |            |            |      |
| 0-9             | 198     | 185          | 168          | 118     | 0.1  | 0.1        | 0.1        | 0.1  |
| 10-12           | 1,361   | 1,383        | 1,319        | 1,361   | 0.8  | 0.8        | 0.7        | 0.9  |
| 13-14           | 4,847   | 5,423        | 5,478        | 5,163   | 2.8  | 3.2        | 3.1        | 3.2  |
| 15              | 4,375   | 4,760        | 4,926        | 4,668   | 2.6  | 2.8        | 2.8        | 2.9  |
| 16              | 5,238   | 5,901        | 6,178        | 5,698   | 3.1  | 3.5        | 3.5        | 3.6  |
| 17              | 6,179   | 6,890        | 6,361        | 5,773   | 3.6  | 4.1        | 3.6        | 3.6  |
| Total Juveniles | 22,198  | 24,542       | 24,430       | 22,781  | 12.9 | 13.0       | 13.9       | 14.3 |
| Adults          | ·       |              | •            | ·       |      |            |            |      |
| 18              | 5,610   | 5,580        | 6,745        | 6,158   | 3.1  | 3.3        | 3.8        | 3.9  |
| 19              | 6,710   | 6,656        | 7,086        | 6,337   | 3.7  | 3.9        | 4.0        | 4.0  |
| 20              | 6,409   | 6,498        | 6,570        | 6,286   | 3.7  | 3.8        | 3.7        | 3.9  |
| 21              | 6,481   | 6,239        | 6,469        | 5,856   | 3.8  | 3.8        | 3.7        | 3.7  |
| 22              | 6,115   | 6,041        | 6,392        | 5,577   | 3.6  | 3.6        | 3.6        | 3.5  |
| 23              | 5,788   | 5,794        | 6,178        | 5,525   | 3.3  | 3.4        | 3.5        | 3.5  |
| 24              | 5,567   | 5,270        | 5,803        | 5,354   | 3.2  | 3.3        | 3.3        | 3.4  |
| 25-29           | 24,275  | 23,426       | 25,282       | 23,025  | 14.1 | 14.2       | 14.4       | 14.4 |
| 30-34           | 17,670  | 16,858       | 18,382       | 17,298  | 10.7 | 10.3       | 10.4       | 10.8 |
| 35-39           | 17,496  | 15,784       | 16,068       | 13,673  | 10.5 | 10.2       | 9.1        | 8.6  |
| 40-44           | 17,134  | 15,216       | 15,479       | 13,553  | 10.6 | 10.0       | 8.8        | 8.5  |
| 45-49           | 14,234  | 13,396       | 14,180       | 12,291  | 8.2  | 8.3        | 8.0        | 7.7  |
| 50-54           | 8,277   | 8,453        | 9,156        | 8,250   | 4.7  | 4.8        | 5.2        | 5.2  |
| 55-59           | 3,827   | 4,105        | 4,328        | 4,194   | 2.2  | 2.2        | 2.5        | 2.6  |
| 60-64           | 1,732   | 1,886        | 2,141        | 1,957   | 1.0  | 1.0        | 1.2        | 1.2  |
| >65             | 1,263   | 1,286        | 1,464        | 1,334   | 0.7  | 0.7        | 8.0        | 0.8  |
| Total Adults    | 142,104 | 142,488      | 151,723      | 136,668 | 87.1 | 87.0       | 86.1       | 85.7 |
| Grand Totals    | 164,302 | 167,030      | 176,153      | 159,449 | 100  | 100        | 100        | 100  |



\*Note: Nevada Department of Public Safety/Investigation Division drug arrest totals are not included. See Drug/Liquor Arrest section.

#### **Statewide Arrests by Offense and Age**

|                                       |        | 9 &     |           |            |           |            |           |              |            |            |            |            |
|---------------------------------------|--------|---------|-----------|------------|-----------|------------|-----------|--------------|------------|------------|------------|------------|
| OFFENSE                               | SEX    | Under   | 10-12     | 13-14      | 15        | 16         | 17        | Total <18    | 18         | 19         | 20         | 21         |
| Murder                                | M<br>F | 0       | 0         | 1<br>0     | 0         | 2          | 2<br>0    | 5<br>0       | 5<br>1     | 8          | 2          | 2          |
| Warder                                | M      | 0       | 0         | 0          | 0         | 0          | 1         | 1            | 1          | 1          | 0          | 1          |
| Manslaughter by Negligence            | F      | 0       | 0         | 0          | 0         | 0          | 0         | 0            | 0          | 0          | 0          | 0          |
| Forcible Rape                         | M<br>F | 0       | 2         | 11<br>0    | 5<br>0    | 3          | 2         | 23<br>0      | 7<br>0     | 6<br>0     | 8          | 4          |
| 1 orollo rapo                         | M      | 0       | 11        | 36         | 48        | 91         | 87        | 273          | 115        | 108        | 76         | 67         |
| Robbery                               | F      | 0       | 5         | 10         | 18        | 20         | 13        | 66           | 13         | 17         | 22         | 16         |
| Aggravated Assault                    | M<br>F | 11<br>0 | 54<br>10  | 110<br>37  | 69<br>36  | 96<br>39   | 97<br>39  | 437<br>161   | 112<br>41  | 117<br>41  | 117<br>33  | 147<br>48  |
| riggiarated ricedan                   | M      | 20      | 183       | 423        | 305       | 355        | 313       | 1,599        | 295        | 331        | 355        | 428        |
| Other Assaults                        | F      | 5       | 112       | 322        | 229       | 220        | 199       | 1,087        | 169        | 179        | 158        | 246        |
| Burglary                              | M<br>F | 5<br>1  | 48<br>11  | 117<br>34  | 134<br>20 | 127<br>17  | 104<br>25 | 535<br>108   | 142<br>16  | 114<br>29  | 108<br>19  | 83<br>22   |
|                                       | M      | 9       | 134       | 452        | 382       | 423        | 432       | 1,832        | 394        | 321        | 296        | 239        |
| LarcenyTheft                          | F      | 8       | 116       | 354        | 380       | 415        | 387       | 1,660        | 383        | 275        | 261        | 202        |
| Motor Vehicle Theft                   | M<br>F | 0       | 3         | 9          | 17<br>7   | 22<br>5    | 22<br>4   | 73<br>19     | 36<br>7    | 25<br>1    | 23<br>4    | 34<br>3    |
| moto. Vollido illon                   | M      | 1       | 5         | 20         | 10        | 6          | 0         | 42           | 3          | 3          | 7          | 1          |
| Arson                                 | F      | 0       | 2         | 4          | 1         | 0          | 0         | 7            | 0          | 0          | 0          | 3          |
| Forgery & Counterfeiting              | M<br>F | 0       | 0         | 1          | 0         | 2          | 3<br>0    | 6<br>0       | 8<br>7     | 14<br>9    | 8<br>7     | 22<br>16   |
| r organy a countermining              | M      | 0       | 0         | 3          | 4         | 6          | 11        | 24           | 23         | 26         | 27         | 26         |
| Fraud                                 | F      | 0       | 1         | 6          | 4         | 2          | 4         | 17           | 6          | 13         | 13         | 21         |
| Embezzlement                          | M<br>F | 0       | 0         | 1          | 0         | 1          | 2<br>1    | 4<br>1       | 3<br>4     | 16<br>12   | 14<br>10   | 11<br>10   |
| Embezziement                          | M      | 1       | 10        | 39         | 51        | 58         | 50        | 209          | 60         | 61         | 41         | 37         |
| Stolen Property-Buy, Possess, Receive | F      | 0       | 3         | 14         | 13        | 10         | 9         | 49           | 16         | 15         | 9          | 24         |
| Vandalism                             | M<br>F | 10      | 129<br>21 | 373<br>30  | 238<br>16 | 261<br>11  | 228<br>16 | 1,239<br>95  | 145<br>17  | 96<br>16   | 91<br>9    | 66<br>6    |
| varidalisiii                          | M      | 5       | 20        | 86         | 43        | 54         | 74        | 282          | 76         | 64         | 74         | 63         |
| Weapons-carrying, possession, etc.    | F      | 0       | 6         | 5          | 5         | 3          | 3         | 22           | 4          | 6          | 3          | 11         |
| Prostitution & Commercialized Vice    | M<br>F | 0       | 0         | 0          | 0<br>9    | 0<br>15    | 1<br>24   | 1<br>51      | 11<br>169  | 14<br>205  | 20<br>249  | 19<br>222  |
| 1 Todatation & Commercialized Vice    | M      | 4       | 31        | 44         | 19        | 21         | 24        | 143          | 41         | 28         | 25         | 39         |
| Other Sex Offenses                    | F      | 0       | 2         | 3          | 2         | 2          | 2         | 11           | 5          | 7          | 2          | 4          |
| Drug Abuse Violations                 | M<br>F | 0       | 61<br>14  | 407<br>110 | 360<br>80 | 455<br>82  | 537<br>92 | 1,820<br>378 | 687<br>135 | 708<br>110 | 703<br>137 | 665<br>164 |
| Drug Abuse Violations                 | M      | 0       | 0         | 0          | 0         | 0          | 1         | 1            | 3          | 6          | 5          | 0          |
| Gambling                              | F      | 0       | 0         | 0          | 0         | 1          | 0         | 1            | 5          | 3          | 3          | 2          |
| Offenses Against Family & Children    | M<br>F | 1       | 3         | 5<br>2     | 3         | 6<br>6     | 14<br>4   | 32<br>19     | 101<br>24  | 68<br>16   | 56<br>25   | 59<br>13   |
| Chonses Against Fallilly & Chillulett | M      | 0       | 1         | 2          | 5<br>4    | 16         | 45        | 68           | 182        | 214        | 269        | 383        |
| Driving Under the Influence           | F      | 0       | 0         | 0          | 0         | 8          | 13        | 21           | 45         | 66         | 81         | 151        |
| Liquor Lawe                           | M      | 0       | 12        | 118        | 201       | 383        | 590       | 1,304<br>654 | 787<br>254 | 722        | 606        | 98         |
| Liquor Laws                           | F<br>M | 0       | 9         | 115<br>7   | 127<br>6  | 193<br>13  | 210<br>17 | 654<br>43    | 254<br>7   | 249<br>6   | 194<br>6   | 25<br>3    |
| Drunkeness                            | F      | 0       | 1         | 6          | 3         | 9          | 4         | 23           | 2          | 2          | 2          | 0          |
| Disorderly Conduct                    | M<br>F | 2       | 44<br>24  | 170        | 159       | 146        | 136<br>47 | 657<br>372   | 54<br>12   | 45<br>7    | 28         | 82         |
| Disorderly Colludot                   | M      | 0       | 0         | 123<br>4   | 88<br>7   | 89<br>8    | 5         | 24           | 12<br>30   | 30         | 9<br>21    | 14<br>10   |
| Vagrancy                              | F      | 0       | 0         | 0          | 3         | 2          | 5         | 10           | 88         | 93         | 105        | 1          |
| All Other Offenses (average Traffic)  | М      | 21      | 124       | 682        | 620       | 804        | 789       | 3,040        | 1,048      | 1,300      | 1,309      | 1,331      |
| All Other Offenses (except Traffic)   | F<br>M | 5       | 51<br>0   | 244<br>1   | 257<br>1  | 282        | 230       | 1,069<br>2   | 359<br>0   | 514<br>0   | 636        | 712<br>0   |
| Suspicion                             | F      | 0       | 0         | 1          | 0         | 0          | 0         | 1            | 0          | 0          | 0          | 0          |
| Confess and Laborita 1. 17. 17.       | М      | 6       | 33        | 239        | 300       | 447        | 528       | 1,553        |            |            |            |            |
| Curfew and Loitering Law Violations   | F<br>M | 0       | 29<br>21  | 165<br>106 | 170<br>81 | 239<br>106 | 195<br>61 | 798<br>375   |            |            |            |            |
| Runaway                               | F      | 1       | 13        | 105        | 128       | 116        | 71        | 434          |            |            |            |            |
| GRAND TOTAL                           |        | 118     | 1,361     | 5,163      | 4,668     | 5,698      | 5,773     | 22,781       | 6,158      | 6,337      | 6,286      | 5,856      |

<sup>\*</sup>The criminal statistics within this publication are only those criminal statistics reported to the Uniform Crime Reporting Program by the participating law enforcement agencies.

# **Statewide Arrests by Offense and Age**

| 22         | 23         | 24         | 25-29        | 30-34        | 35-39        | 40-44        | 45-49        | 50-54      | 55-59      | 60-64     | over<br>64 | Total >18       | Grand Total     |
|------------|------------|------------|--------------|--------------|--------------|--------------|--------------|------------|------------|-----------|------------|-----------------|-----------------|
| 5<br>0     | 6<br>1     | 4<br>0     | 26<br>4      | 20<br>1      | 10<br>1      | 4            | 5<br>3       | 7<br>0     | 5<br>0     | 1<br>0    | 0          | 110<br>12       | 115<br>12       |
| 1          | 0          | 1          | 1            | 2            | 1            | 0            | 1            | 0          | 0          | 0         | 1          | 11              | 12              |
| 1 2        | 0          | 0<br>6     | 1<br>25      | 1<br>15      | 0<br>23      | 0<br>18      | 11           | 7          | 0          | 0         | 0          | 4<br>145        | 4<br>168        |
| 0          | 0          | 0          | 0            | 0            | 0            | 0            | 0            | 0          | 0          | 0         | 0          | 0               | 0               |
| 58         | 66         | 47         | 209          | 162          | 83           | 90           | 62           | 38         | 19         | 7         | 2          | 1,209           | 1,482           |
| 19<br>128  | 14<br>116  | 14<br>124  | 44<br>592    | 26<br>508    | 9<br>404     | 8<br>353     | 330          | 235        | 3<br>111   | 0<br>58   | 1<br>51    | 221<br>3,503    | 287<br>3,940    |
| 43         | 62         | 51         | 237          | 167          | 158          | 146          | 119          | 78         | 32         | 12        | 11         | 1,279           | 1,440           |
| 441<br>220 | 456<br>227 | 438<br>216 | 2,026<br>816 | 1,617<br>551 | 1,281<br>477 | 1,183<br>415 | 1,003<br>350 | 664<br>250 | 295<br>106 | 147<br>41 | 172<br>41  | 11,132<br>4,462 | 12,731<br>5,549 |
| 69         | 70         | 72         | 286          | 219          | 131          | 144          | 118          | 69         | 21         | 6         | 6          | 1,658           | 2,193           |
| 17<br>216  | 18<br>202  | 19<br>190  | 107<br>802   | 96<br>667    | 63<br>527    | 45<br>607    | 44<br>566    | 20<br>345  | 6<br>191   | 0<br>97   | 2<br>59    | 523<br>5,719    | 631<br>7,551    |
| 207        | 186        | 184        | 677          | 450          | 407          | 343          | 283          | 214        | 107        | 53        | 48         | 4,280           | 5,940           |
| 23         | 17         | 10         | 92           | 61           | 36           | 32           | 21           | 8          | 7          | 1         | 1          | 427             | 500             |
| 5<br>1     | 5<br>2     | 7<br>1     | 20<br>7      | 17<br>10     | 13<br>6      | 10<br>6      | 5<br>6       | 3          | 1          | 0         | 0          | 99<br>58        | 118<br>100      |
| 0          | 1          | 1          | 3            | 2            | 4            | 0            | 2            | 0          | 1          | 0         | 0          | 17              | 24              |
| 28<br>11   | 22<br>15   | 25<br>18   | 138<br>83    | 108<br>60    | 80<br>46     | 79<br>39     | 51<br>31     | 26<br>13   | 16<br>4    | 4         | 1<br>1     | 630<br>363      | 636<br>363      |
| 34         | 44         | 33         | 177          | 190          | 121          | 131          | 109          | 76         | 37         | 16        | 15         | 1,085           | 1,109           |
| 19<br>13   | 27<br>10   | 27<br>11   | 110<br>32    | 65<br>34     | 79<br>28     | 57<br>24     | 51<br>18     | 44<br>11   | 15<br>12   | 7<br>6    | 8          | 562<br>243      | 579<br>247      |
| 8          | 6          | 8          | 30           | 30           | 24           | 25           | 15           | 11         | 6          | 6         | 2          | 207             | 208             |
| 52         | 47         | 44         | 207<br>49    | 205          | 113          | 103          | 67           | 35         | 17         | 3         | 7<br>0     | 1,099           | 1,308           |
| 16<br>47   | 23<br>55   | 13<br>57   | 219          | 50<br>121    | 30<br>85     | 22<br>84     | 13<br>90     | 33         | 21         | 0<br>13   | 6          | 283<br>1,229    | 332<br>2,468    |
| 3          | 8          | 8          | 29           | 20           | 25           | 25           | 17           | 5          | 2          | 2         | 2          | 194             | 289             |
| 59<br>5    | 51<br>6    | 55<br>7    | 258<br>33    | 189<br>17    | 126<br>7     | 114<br>20    | 77<br>6      | 55<br>3    | 33<br>2    | 16<br>3   | 14<br>0    | 1,324<br>133    | 1,606<br>155    |
| 24         | 10         | 24         | 92           | 108          | 90           | 62           | 47           | 33         | 23         | 15        | 18         | 610             | 611             |
| 227<br>40  | 206<br>36  | 187<br>22  | 564          | 316<br>128   | 239<br>123   | 218<br>142   | 148<br>135   | 91<br>122  | 28<br>83   | 9<br>48   | 2<br>27    | 3,080<br>1,190  | 3,131<br>1,333  |
| 40         | 4          | 3          | 151<br>15    | 15           | 7            | 20           | 155          | 6          | 4          | 0         | 1          | 1,190           | 1,333           |
| 596        | 586        | 544        | 2,378        | 1,657        | 1,135        | 1,054        | 751          | 471        | 181        | 88        | 25         | 12,229          | 14,049          |
| 131        | 131        | 138<br>0   | 551<br>2     | 372<br>0     | 269<br>0     | 259<br>3     | 193<br>1     | 99         | 34<br>0    | 8         | 7          | 2,738<br>22     | 3,116<br>23     |
| 0          | 0          | 0          | 0            | 0            | 0            | 1            | 1            | 0          | 0          | 0         | 0          | 15              | 16              |
| 39<br>16   | 26<br>16   | 30<br>15   | 114<br>124   | 96<br>97     | 78<br>88     | 66<br>65     | 50<br>25     | 28<br>10   | 18<br>5    | 1<br>5    | 8          | 838<br>547      | 870<br>566      |
| 405        | 392        | 401        | 1,935        | 1,509        | 1,179        | 1,045        | 914          | 673        | 426        | 233       | 203        | 10,363          | 10,431          |
| 136        | 147        | 128        | 549          | 443          | 369          | 340          | 354          | 204        | 129        | 69        | 43         | 3,254           | 3,275           |
| 77<br>15   | 83<br>14   | 71<br>14   | 296<br>67    | 312<br>56    | 333<br>63    | 486<br>82    | 602<br>94    | 531<br>68  | 274<br>31  | 145<br>7  | 85<br>9    | 5,508<br>1,242  | 6,812<br>1,896  |
| 4          | 5          | 5          | 16           | 14           | 17           | 19           | 23           | 10         | 12         | 4         | 3          | 154             | 197             |
| 75         | 1<br>64    | 1<br>56    | 2<br>234     | 1<br>154     | 5<br>135     | 106          | 161          | 100        | 53         | 0<br>21   | 0<br>15    | 26<br>1,383     | 2,040           |
| 16         | 12         | 16         | 47           | 37           | 34           | 28           | 31           | 15         | 12         | 1         | 4          | 295             | 667             |
| 9          | 14<br>8    | 11<br>9    | 110<br>23    | 76<br>18     | 78<br>14     | 161<br>21    | 184<br>20    | 168<br>33  | 137<br>6   | 38<br>2   | 20<br>1    | 1,097<br>449    | 1,121<br>459    |
| 1,261      | 1,282      | 1,224      | 5,865        | 4,718        | 3,850        | 4,080        | 4,077        | 2,768      | 1,433      | 686       | 338        | 36,570          | 39,610          |
| 743<br>0   | 717<br>0   | 764<br>0   | 2,550<br>0   | 1,490<br>0   | 1,169<br>0   | 1,162<br>1   | 980          | 558<br>0   | 228        | 73<br>0   | 69<br>0    | 12,724<br>1     | 13,793          |
| 0          | 0          | 0          | 0            | 0            | 0            | 0            | 0            | 0          | 0          | 0         | 0          | 0               | 1               |
|            |            |            |              |              |              |              |              |            |            |           |            | 0               | 1,553           |
|            |            |            |              |              |              |              |              |            |            |           |            | 0               | 798<br>375      |
|            |            |            |              |              |              |              |              |            |            |           |            | 0               | 434             |
| 5,577      | 5,525      | 5,354      | 23,025       | 17,298       | 13,673       | 13,553       | 12,291       | 8,250      | 4,194      | 1,957     | 1,334      | 136,668         | 159,449         |

#### **Boulder City PD Arrests By Offense and Age**

| OFFENSE                               | SEX    | 9 &<br>Under | 10-12 | 13-14 | 15     | 16     | — <i>– —</i><br>17 | Total <18 | 18     | 19     | 20     |        |
|---------------------------------------|--------|--------------|-------|-------|--------|--------|--------------------|-----------|--------|--------|--------|--------|
|                                       | M      | 0            | 0     | 0     | 0      | 0      | 0                  | 0         | 0      | 0      | 0      | 0      |
| Murder                                | F<br>M | 0            | 0     | 0     | 0      | 0      | 0                  | 0         | 0      | 0      | 0      | 0      |
| Manslaughter by Negligence            | F      | 0            | 0     | 0     | 0      | 0      | 0                  | 0         | 0      | 0      | 0      | 0      |
| Forcible Rape                         | M<br>F | 0            | 0     | 0     | 0      | 0      | 0                  | 0         | 0      | 0      | 0      | 0      |
| ·                                     | М      | 0            | 0     | 0     | 0      | 0      | 0                  | 0         | 0      | 0      | 0      | 0      |
| Robbery                               | F<br>M | 0            | 0     | 0     | 0      | 0      | 0                  | 0         | 0      | 0      | 0      | 0      |
| Aggravated Assault                    | F      | 0            | 0     | 0     | 0      | 0      | 0                  | 0         | 0      | 0      | 0      | 0      |
| Other Assaults                        | M<br>F | 0            | 0     | 0     | 0<br>0 | 0      | 0                  | 0         | 0      | 1<br>0 | 0      | 0      |
| Burglary                              | M<br>F | 0            | 0     | 1 0   | 0      | 2      | 0                  | 3         | 1 0    | 0 0    | 0      | 0      |
| •                                     | M      | 0            | 0     | 0     | 0      | 0      | 0                  | 0         | 0      | 0      | 0      | 0      |
| LarcenyTheft                          | F<br>M | 0            | 0     | 0     | 0      | 0      | 0                  | 0         | 0      | 0      | 0      | 0      |
| Motor Vehicle Theft                   | F      | 0            | 0     | 0     | 0      | 0      | 0                  | 0         | 0      | 0      | 0      | 0      |
| Arson                                 | M<br>F | 0            | 0     | 0     | 0      | 0      | 0                  | 0         | 0      | 0      | 0      | 0      |
| Alson                                 | М      | 0            | 0     | 0     | 0      | 0      | 0                  | 0         | 0      | 0      | 0      | 0      |
| Forgery & Counterfeiting              | F<br>M | 0            | 0     | 0     | 0      | 0      | 0                  | 0         | 0      | 0      | 0      | 0      |
| Fraud                                 | F      | 0            | 0     | 0     | 0      | 0      | 0                  | 0         | 0      | 0      | 0      | 0      |
| Embezzlement                          | M<br>F | 0            | 0     | 0     | 0      | 0      | 0                  | 0         | 0      | 0<br>0 | 0      | 0      |
| Linbezziement                         | M      | 0            | 0     | 0     | 0      | 0      | 0                  | 0         | 1      | 0      | 0      | 0      |
| Stolen Property-Buy, Possess, Receive | F<br>M | 0            | 0     | 0     | 0      | 0      | 0                  | 0         | 0      | 0      | 0      | 0      |
| Vandalism                             | F      | 0            | 0     | 0     | 0      | 0      | 0                  | 0         | 0      | 0      | 0      | 0      |
| Weapons-carrying, possession, etc     | M<br>F | 0            | 0     | 0     | 0      | 0      | 0                  | 0         | 0      | 0      | 0      | 0      |
| weapons-carrying, possession, etc     | M      | 0            | 0     | 0     | 0      | 0      | 0                  | 0         | 0      | 0      | 0      | 0      |
| Prostitution & Commercialized Vice    | F<br>M | 0            | 0     | 0     | 0      | 0      | 0                  | 0         | 0      | 0      | 0      | 0      |
| Other Sex Offenses                    | F      | 0            | 0     | 0     | 0      | 0      | 0                  | 0         | 0      | 0      | 0      | 0      |
| Drug Abuse Violations                 | M<br>F | 0            | 0     | 0     | 0      | 0      | 0                  | 0         | 1<br>1 | 0<br>0 | 0      | 2      |
| Drug Abuse Violations                 | M      | 0            | 0     | 0     | 0      | 0      | 0                  | 0         | 0      | 0      | 0      | 0      |
| Gambling                              | F<br>M | 0            | 0     | 0     | 0      | 0      | 0                  | 0         | 0      | 0      | 0      | 0      |
| Offenses Against Family & Children    | F      | 0            | 0     | 0     | 1      | 1      | 1                  | 3         | 0      | 0      | 0      | 0      |
| Driving Under the Influence           | M<br>F | 0            | 0     | 0     | 0      | 0      | 1 0                | 1 0       | 2      | 0<br>1 | 3<br>1 | 7<br>0 |
| Driving Orider the mildence           | M      | 0            | 0     | 0     | 0      | 0      | 0                  | 0         | 0      | 0      | 0      | 1      |
| Liquor Laws                           | F<br>M | 0            | 0     | 0     | 0      | 0      | 0                  | 0         | 0      | 0      | 0      | 0      |
| Drunkeness                            | F      | 0            | 0     | 0     | 0      | 0      | 0                  | 0         | 0      | 0      | 0      | 0      |
| Disorderly Conduct                    | M<br>F | 0            | 0     | 0     | 0      | 1<br>0 | 0                  | 1         | 0      | 0      | 1      | 0      |
| Districtly Conduct                    | М      | 0            | 0     | 0     | 0      | 0      | 0                  | 0         | 0      | 0      | 0      | 0      |
| Vagrancy                              | F<br>M | 0            | 0     | 0     | 0      | 0      | 0                  | 5         | 0      | 9      | 9      | 0      |
| All Other Offenses (except Traffic)   | F      | 0            | 0     | 0     | 0      | 0      | 0                  | 0         | 2      | 3      | 2      | 2      |
| Suspicion                             | M<br>F | 0            | 0     | 0     | 0      | 0      | 0                  | 0         | 0      | 0<br>0 | 0      | 0      |
|                                       | М      | 0            | 0     | 0     | 0      | 0      | 0                  | 0         | 0      | 0      | 0      | 0      |
| Curfew and Loitering Law Violations   | F<br>M | 0            | 0     | 0     | 0      | 0      | 0                  | 0         | 0      | 0      | 0      | 0      |
| Runaway                               | F      | 0            | 0     | 0     | 0      | 0      | 0                  | 0         | 0      | 0      | 0      | 0      |
| GRAND TOTAL                           |        | 1            | 3     | 4     | 4      | 6      | 4                  | 22        | 17     | 18     | 16     | 21     |

<sup>\*</sup>The criminal statistics within this publication are only those criminal statistics reported to the Uniform Crime Reporting Program by the participating law enforcement agencies.

# **Boulder City PD Arrests By Offense and Age**

| 22     | 23     | 24     | 25-29   | 30-34   | 35-39   | 40-44   | 45-49   | 50-54   | 55-59  | 60-64 | over<br>64 | Total >18 | Grand Total |
|--------|--------|--------|---------|---------|---------|---------|---------|---------|--------|-------|------------|-----------|-------------|
| 0<br>0 | 0      | 0<br>0 | 0       | 0       | 0       | 0<br>0  | 0       | 0       | 0      | 0     | 0<br>0     | 0         | 0<br>0      |
| 0      | 0      | 0      | 0       | 0       | 0       | 0       | 0       | 0       | 0      | 0     | 0          | 0         | 0           |
| 0      | 0      | 0      | 0       | 0       | 0       | 0       | 0       | 0       | 0      | 0     | 0          | 0         | 0           |
| 0      | 0      | 0      | 0       | 0       | 0       | 1       | 0       | 0       | 0      | 0     | 0          | 1         | 1           |
| 0      | 0      | 1      | 0       | 0       | 0 2     | 0       | 0       | 0       | 0      | 0     | 0          | 0 4       | 0 4         |
| 0      | 0      | 0      | 0       | 0       | 0       | 0       | 0       | 0       | 0      | 0     | 0          | 0<br>5    | 0<br>5      |
| 0      | 0      | 0      | 0       | 0       | 0       | 0       | 0       | 0       | 0      | 0     | 0          | 0         | 0           |
| 0      | 0      | 0      | 0       | 0       | 0       | 0       | 0       | 0       | 0      | 0     | 0          | 0         | 0           |
| 0      | 1<br>0 | 0      | 1       | 0       | 0       | 0       | 0       | 0       | 1      | 0     | 0          | 3         | 3 0         |
| 0      | 0      | 0      | 0       | 1 0     | 0       | 0       | 0       | 1 0     | 0      | 0     | 0          | 3         | 3<br>0      |
| 0      | 0      | 0      | 0       | 0       | 0       | 1 0     | 0       | 0       | 0      | 0     | 0          | 1 0       | 1<br>0      |
| 0      | 1      | 0      | 0       | 0       | 0       | 0       | 0       | 0       | 0      | 0     | 0          | 1 0       | 1 0         |
| 0      | 0      | 0      | 0       | 0       | 0       | 1       | 0       | 0       | 0      | 0     | 0          | 3         | 3           |
| 0      | 0      | 0      | 0       | 0       | 0       | 0       | 0       | 0       | 0      | 0     | 0          | 0         | 0           |
| 0      | 0      | 0      | 0       | 0       | 0       | 0       | 0       | 0       | 0      | 0     | 0          | 0         | 0           |
| 0      | 0      | 0      | 0       | 0       | 0       | 0       | 0       | 0       | 0      | 0     | 0          | 0         | 0           |
| 0      | 0      | 0      | 0       | 0       | 0       | 0       | 0       | 0       | 0      | 0     | 0          | 0         | 0           |
| 0      | 0<br>0 | 0      | 0       | 0       | 0       | 0       | 0       | 0       | 0      | 0     | 0          | 0         | 0           |
| 0      | 0      | 0      | 0       | 0       | 0       | 0       | 0       | 0       | 0      | 0     | 0          | 0         | 0           |
| 0      | 0      | 0      | 0       | 0       | 0       | 0       | 0       | 0       | 0      | 0     | 0          | 1 0       | 1 0         |
| 1      | 2      | 1      | 2 0     | 4       | 2       | 2 2     | 4       | 1       | 1      | 0     | 0          | 23        | 23          |
| 0      | 0      | 0      | 0       | 0       | 0       | 0       | 0       | 0       | 0      | 0     | 0          | 0         | 0           |
| 1      | 0      | 2      | 3       | 5       | 6       | 1       | 1       | 4       | 1      | 0     | 0          | 27        | 36          |
| 0<br>5 | 1 4    | 0      | 4<br>8  | 7       | 10      | 12      | 3<br>14 | 1 8     | 0<br>6 | 3     | 1 4        | 17<br>94  | 20<br>95    |
| 0      | 0      | 0      | 4 0     | 5       | 2       | 0       | 6       | 2       | 4 0    | 1     | 0          | 27<br>3   | 27<br>3     |
| 0      | 0      | 0      | 0       | 0       | 0       | 1 0     | 0       | 0       | 0 3    | 0     | 0          | 1 9       | 1 9         |
| 0      | 0      | 0      | 0       | 0       | 2       | 3       | 0       | 0       | 1      | 0     | 0          | 6         | 6           |
| 0      | 0      | 1<br>0 | 1<br>0  | 0       | 0       | 0<br>0  | 0       | 0       | 1<br>0 | 0     | 0          | 4<br>0    | 5<br>0      |
| 0      | 0      | 0      | 0       | 0       | 0       | 0       | 0       | 0       | 0      | 0     | 0          | 0         | 0           |
| 6      | 7<br>2 | 9      | 36<br>8 | 32<br>8 | 23<br>8 | 13<br>4 | 18<br>1 | 10<br>1 | 4 2    | 1     | 3          | 196<br>45 | 201<br>45   |
| 0      | 0      | 0      | 0       | 0       | 0       | 0       | 0       | 0       | 0      | 0     | 0          | 0         | 0           |
| 0      | 0      | 0      | 0       | 0       | 0       | 0       | 0       | 0       | 0      | 0     | 0          | 0         | 0           |
| 0      | 0      | 0      | 0       | 0       | 0       | 0       | 0       | 0       | 0      | 0     | 0          | 0         | 0           |
| 16     | 10     | 17     | 70      | 0       | 0       | 0       | 0       | 0       | 0      | 0     | 10         | 0         | 500         |
| 16     | 19     | 17     | 70      | 66      | 58      | 46      | 54      | 30      | 24     | 5     | 10         | 487       | 509         |

#### **Carlin PD Arrests By Offense and Age**

| OFFENSE                               | OEV      | 9 &        | 40.40 | 40.44  | 45      | 40      | 47      | Total <18 |         | 40      | 00     | 04      |
|---------------------------------------|----------|------------|-------|--------|---------|---------|---------|-----------|---------|---------|--------|---------|
| OFFENSE                               | SEX<br>M | Under<br>0 | 10-12 | 13-14  | 15<br>0 | 16<br>0 | 17<br>0 | 0         | 18<br>0 | 19<br>0 | 20     | 21<br>0 |
| Murder                                | F        | 0          | 0     | 0      | 0       | 0       | 0       | 0         | 0       | 0       | 0      | 0       |
| Manalaughtar by Nagliganas            | M<br>F   | 0          | 0     | 0      | 0       | 0       | 0       | 0         | 0       | 0       | 0      | 0       |
| Manslaughter by Negligence            | M        | 0          | 0     | 0      | 0       | 0       | 0       | 0         | 0       | 0       | 0      | 0       |
| Forcible Rape                         | F        | 0          | 0     | 0      | 0       | 0       | 0       | 0         | 0       | 0       | 0      | 0       |
| Robbery                               | M<br>F   | 0          | 0     | 0      | 0       | 0       | 0       | 0         | 0       | 0       | 0      | 0       |
| representation                        | M        | 0          | 0     | 0      | 0       | 0       | 0       | 0         | 0       | 0       | 0      | 0       |
| Aggravated Assault                    | F        | 0          | 0     | 0      | 0       | 0       | 0       | 0         | 0       | 0       | 0      | 0       |
| Other Assaults                        | M<br>F   | 0          | 0     | 1<br>0 | 0       | 1<br>0  | 0       | 2         | 0       | 1       | 0      | 0       |
|                                       | М        | 0          | 0     | 1      | 0       | 1       | 1       | 3         | 0       | 0       | 0      | 0       |
| Burglary                              | F<br>M   | 0          | 0     | 0      | 0       | 0       | 0       | 0         | 0       | 0       | 0      | 0       |
| LarcenyTheft                          | F        | 0          | 0     | 0      | 0       | 0       | 0       | 0         | 0       | 0       | 0      | 0       |
| Makes Vehicle Thef                    | М        | 0          | 0     | 0      | 0       | 0       | 0       | 0         | 0       | 0       | 0      | 0       |
| Motor Vehicle Theft                   | F<br>M   | 0          | 0     | 0      | 0       | 0       | 0       | 0         | 0       | 0       | 0      | 0       |
| Arson                                 | F        | 0          | 0     | 0      | 0       | 0       | 0       | 0         | 0       | 0       | 0      | 0       |
| Forgon, 9 Countarioiting              | М        | 0          | 0     | 0      | 0       | 0       | 0       | 0         | 0       | 0       | 0      | 0       |
| Forgery & Counterfeiting              | F<br>M   | 0          | 0     | 0      | 0       | 0       | 0       | 0         | 0       | 0       | 0      | 0       |
| Fraud                                 | F        | 0          | 0     | 0      | 0       | 0       | 0       | 0         | 0       | 0       | 0      | 0       |
| Embezzlement                          | M<br>F   | 0          | 0     | 0      | 0       | 0       | 0       | 0         | 0       | 0       | 0      | 0       |
| Embezziement                          | M        | 0          | 0     | 0      | 0       | 0       | 0       | 0         | 0       | 0       | 0      | 0       |
| Stolen Property-Buy, Possess, Receive | F        | 0          | 0     | 0      | 0       | 0       | 0       | 0         | 0       | 0       | 0      | 0       |
| Vandalism                             | M<br>F   | 0          | 0     | 0      | 0       | 0       | 0       | 0         | 0       | 0       | 0      | 0       |
| Variation                             | M        | 0          | 0     | 0      | 0       | 0       | 0       | 0         | 0       | 0       | 0      | 0       |
| Weapons-carrying, possession, etc     | F        | 0          | 0     | 0      | 0       | 0       | 0       | 0         | 0       | 0       | 0      | 0       |
| Prostitution & Commercialized Vice    | M<br>F   | 0          | 0     | 0      | 0       | 0       | 0       | 0         | 0       | 0       | 0      | 0       |
|                                       | М        | 0          | 0     | 0      | 0       | 0       | 0       | 0         | 0       | 0       | 0      | 0       |
| Other Sex Offenses                    | F        | 0          | 0     | 0      | 0       | 0       | 0       | 0         | 0       | 0       | 0      | 0       |
| Drug Abuse Violations                 | M<br>F   | 0          | 0     | 1<br>0 | 0       | 0       | 0       | 0         | 0       | 0       | 1<br>1 | 0       |
|                                       | М        | 0          | 0     | 0      | 0       | 0       | 0       | 0         | 0       | 0       | 0      | 0       |
| Gambling                              | F<br>M   | 0          | 0     | 0      | 0       | 0       | 0       | 0         | 0       | 0       | 0      | 0       |
| Offenses Against Family & Children    | F        | 0          | 0     | 0      | 0       | 0       | 0       | 0         | 0       | 0       | 0      | 0       |
|                                       | М        | 0          | 0     | 0      | 0       | 0       | 0       | 0         | 1       | 1       | 1      | 0       |
| Driving Under the Influence           | F<br>M   | 0          | 0     | 0      | 0       | 0       | 0       | 0         | 0       | 2       | 0      | 0       |
| Liquor Laws                           | F        | 0          | 0     | 0      | 0       | 0       | 0       | 0         | 0       | 0       | 1      | 0       |
| Drunkeness                            | M<br>F   | 0          | 0     | 0      | 0       | 0       | 1 0     | 1         | 0       | 0       | 0      | 0       |
| Didireness                            | M        | 0          | 0     | 0      | 0       | 0       | 0       | 0         | 0       | 0       | 0      | 0       |
| Disorderly Conduct                    | F        | 0          | 0     | 0      | 0       | 0       | 0       | 0         | 0       | 0       | 0      | 0       |
| Vagrancy                              | M<br>F   | 0          | 0     | 0      | 0       | 0       | 0       | 0         | 0       | 0       | 0      | 0       |
| - Agranoj                             | M        | 0          | 0     | 0      | 1       | 1       | 0       | 2         | 0       | 1       | 0      | 0       |
| All Other Offenses (except Traffic)   | F        | 0          | 0     | 0      | 0       | 0       | 0       | 0         | 0       | 0       | 0      | 0       |
| Suspicion                             | M<br>F   | 0          | 0     | 0      | 0       | 0       | 0       | 0         | 0       | 0       | 0      | 0       |
|                                       | М        | 0          | 0     | 0      | 0       | 0       | 0       | 0         | 0       | 0       | 0      | 0       |
| Curfew and Loitering Law Violations   | F        | 0          | 0     | 1      | 0       | 0       | 0       | 1         | 0       | 0       | 0      | 0       |
| Runaway                               | M<br>F   | 0<br>0     | 0     | 3<br>0 | 1<br>0  | 0       | 0       | 4<br>0    | 0<br>0  | 0<br>0  | 0<br>0 | 0<br>0  |
| GRAND TOTAL                           |          | 0          | 0     | 7      | 2       | 3       | 2       | 14        | 1       | 5       | 5      | 0       |

<sup>\*</sup>The criminal statistics within this publication are only those criminal statistics reported to the Uniform Crime Reporting Program by the participating law enforcement agencies.

# Carlin PD Arrests By Offense and Age

| 22     | 23     | 24     | 25-29  | 30-34  | 35-39  | 40-44  | 45-49 | 50-54 | 55-59 | 60-64 | over<br>64 | Total >18 | Grand Total |
|--------|--------|--------|--------|--------|--------|--------|-------|-------|-------|-------|------------|-----------|-------------|
| 0      | 0      | 0      | 0      | 0      | 0      | 0      | 0     | 0     | 0 0   | 0     | 0          | 0         | 0           |
| 0      | 0      | 0      | 0      | 0      | 0      | 0      | 0     | 0     | 0     | 0     | 0          | 0         | 0           |
| 0      | 0      | 0      | 0      | 0      | 0      | 0      | 0     | 0     | 0     | 0     | 0          | 0         | 0           |
| 0      | 0      | 0      | 0      | 0      | 0      | 0      | 0     | 0     | 0     | 0     | 0          | 0         | 0           |
| 0      | 0      | 0      | 0      | 0      | 0      | 0      | 0     | 0     | 0     | 0     | 0          | 0 2       | 0 2         |
| 0      | 0      | 0      | 0      | 1      | 0      | 0      | 0     | 0     | 0     | 0     | 0          | 1         | 1           |
| 1<br>0 | 1<br>0 | 1<br>0 | 1 0    | 4<br>0 | 2      | 0      | 2     | 0     | 2     | 0     | 0          | 15<br>1   | 17<br>1     |
| 0      | 0      | 0      | 0      | 0      | 0      | 0      | 0     | 0     | 0     | 0     | 0          | 0         | 3           |
| 0      | 0      | 0      | 0      | 0      | 0      | 0      | 0     | 0     | 1     | 0     | 0          | 1         | 1           |
| 0      | 0      | 0      | 0      | 0      | 0      | 0      | 0     | 0     | 0     | 0     | 0          | 0         | 0           |
| 0      | 0      | 0      | 0      | 0      | 0      | 0      | 0     | 0     | 0     | 0     | 0          | 0         | 0           |
| 0      | 0      | 0      | 0      | 0      | 0      | 0      | 0     | 0     | 0     | 0     | 0          | 0         | 0           |
| 0      | 0      | 0      | 0      | 0      | 0      | 0      | 0     | 0     | 0     | 0     | 0          | 0         | 0           |
| 0      | 0      | 0      | 0      | 0      | 0      | 0      | 0     | 0     | 0     | 0     | 0          | 0         | 0           |
| 0      | 0      | 0      | 0      | 0      | 0      | 0      | 0     | 0     | 0     | 0     | 0          | 0         | 0           |
| 0      | 0      | 0      | 0      | 0      | 0      | 0      | 0     | 0     | 0     | 0     | 0          | 0         | 0           |
| 0      | 0      | 0      | 0      | 0      | 0      | 0      | 0     | 0     | 0     | 0     | 0          | 0         | 0           |
| 0<br>0 | 0<br>0 | 0      | 0      | 0      | 0      | 0      | 0     | 0     | 0     | 0     | 0          | 0         | 0           |
| 0      | 0      | 0      | 0      | 0      | 0      | 0      | 0     | 0     | 0 0   | 0     | 0          | 0         | 0           |
| 0      | 0      | 0      | 0      | 0      | 0      | 0      | 0     | 0     | 0     | 0     | 0          | 0         | 0           |
| 0      | 0      | 0      | 0      | 0      | 0      | 0      | 0     | 0     | 0     | 0     | 0          | 0         | 0           |
| 0      | 0      | 0      | 0      | 0      | 0      | 0      | 0     | 0     | 0     | 0     | 0          | 0         | 0<br>7      |
| 0      | 0      | 0      | 0      | 0      | 0      | 0      | 0     | 0     | 0     | 0     | 0          | 1         | 1           |
| 0      | 0      | 0      | 0      | 0      | 0      | 0      | 0     | 0     | 0     | 0     | 0          | 0         | 0           |
| 0      | 0      | 0      | 0      | 0      | 0      | 0      | 0     | 0     | 0     | 0     | 0          | 0         | 0           |
| 2      | 1      | 1      | 0      | 0      | 1      | 3      | 4     | 3     | 0     | 0     | 1          | 20        | 0<br>20     |
| 0      | 0      | 0      | 0      | 0      | 0      | 0      | 1 0   | 0     | 0     | 0     | 0          | 4 2       | 2           |
| 0      | 0      | 0      | 0      | 0      | 0      | 0      | 0     | 0     | 0     | 0     | 0          | 1 0       | 1           |
| 0      | 0      | 0      | 0      | 0      | 0      | 0      | 0     | 0     | 0     | 0     | 0          | 0         | 0           |
| 0      | 0<br>1 | 0      | 4 0    | 0<br>1 | 1      | 0<br>1 | 1     | 1 0   | 0     | 0     | 0          | 7<br>4    | 7<br>4      |
| 0      | 0      | 0      | 0      | 0      | 0      | 0      | 0     | 0     | 0     | 0     | 0          | 0         | 0           |
| 0      | 0      | 0      | 0      | 0      | 0      | 0      | 1     | 0     | 1     | 1     | 0          | 0<br>5    | 7           |
| 0      | 0      | 0      | 0      | 0      | 0      | 2      | 0     | 0     | 0     | 0     | 0          | 2         | 0           |
| 0      | 0      | 0      | 0      | 0      | 0      | 0      | 0     | 0     | 0     | 0     | 0          | 0         | 0           |
| 0      | 0<br>0 | 0<br>0 | 0      | 0<br>0 | 0      | 0      | 0     | 0     | 0     | 0     | 0          | 0         | 0           |
| 0<br>0 | 0      | 0      | 0<br>0 | 0<br>0 | 0<br>0 | 0      | 0     | 0     | 0     | 0     | 0          | 0<br>0    | 4<br>0      |
| 3      | 3      | 2      | 8      | 7      | 6      | 7      | 12    | 6     | 6     | 1     | 1          | 73        | 87          |

#### **Carson City SO Arrests by Offense and Age**

| OFFENSE                               | CEV    | 9 &        | 10.12      | 12.14    | 15       | 16       | 17       | Total <18 | 18       | 19       | 20       | 21       |
|---------------------------------------|--------|------------|------------|----------|----------|----------|----------|-----------|----------|----------|----------|----------|
| OTTENSE                               | M      | Under<br>0 | 10-12<br>0 | 0        | 15<br>0  | 0        | 0        | 0         | 0        | 0        | 20       | 21       |
| Murder                                | F<br>M | 0          | 0          | 0        | 0        | 0        | 0        | 0         | 0        | 0        | 0        | 0        |
| Manslaughter by Negligence            | F      | 0          | 0          | 0        | 0        | 0        | 0        | 0         | 0        | 0        | 0        | 0        |
| Forcible Rape                         | M<br>F | 0          | 0          | 0        | 0        | 0        | 0        | 0         | 0        | 0        | 1<br>0   | 0        |
| Torcible Nape                         | M      | 0          | 0          | 0        | 0        | 0        | 0        | 0         | 0        | 0        | 0        | 1        |
| Robbery                               | F<br>M | 0          | 0          | 0        | 0        | 0        | 0        | 0<br>7    | 0        | 0<br>5   | 0<br>5   | 0        |
| Aggravated Assault                    | F      | 0          | 2          | 0        | 0        | 1        | 0        | 3         | 0        | 2        | 2        | 2        |
| Other Assaults                        | M<br>F | 0          | 2<br>2     | 6<br>2   | 0        | 2        | 8        | 18<br>4   | 5<br>2   | 9        | 11<br>2  | 6        |
| Out of 7 lood dute                    | М      | 0          | 0          | 0        | 7        | 4        | 2        | 13        | 7        | 5        | 11       | 1        |
| Burglary                              | F<br>M | 0 2        | 0          | 2        | 2<br>12  | 9        | 7        | 4<br>42   | 0<br>13  | 1 8      | 4<br>10  | 9        |
| LarcenyTheft                          | F      | 0          | 2          | 5        | 6        | 8        | 7        | 28        | 8        | 12       | 8        | 5        |
| Motor Vehicle Theft                   | M<br>F | 0          | 0          | 0        | 0        | 0        | 0        | 0<br>0    | 0        | 0        | 0        | 0        |
| MOTOL VEHICLE THEIT                   | M      | 0          | 0          | 0        | 0        | 1        | 0        | 1         | 1        | 0        | 1        | 0        |
| Arson                                 | F<br>M | 0          | 0          | 0        | 0        | 0        | 0        | 0         | 0        | 0        | 0        | 1 0      |
| Forgery & Counterfeiting              | F      | 0          | 0          | 0        | 0        | 0        | 0        | 0         | 0        | 0        | 0        | 0        |
| Fraud                                 | M<br>F | 0          | 0          | 0        | 0        | 0        | 0        | 0<br>0    | 2        | 2<br>1   | 3<br>1   | 0        |
| i iauu                                | M      | 0          | 0          | 0        | 0        | 0        | 0        | 0         | 0        | 0        | 1        | 1        |
| Embezzlement                          | F<br>M | 0          | 0          | 0        | 0        | 0        | 0        | 0<br>3    | 0        | 0        | 0        | 0        |
| Stolen Property-Buy, Possess, Receive | F      | 0          | 0          | 0        | 0        | 0        | 2        | 2         | 1        | 1        | 0        | 0        |
| Vandalism                             | M<br>F | 0          | 0          | 0        | 0        | 0        | 3        | 3<br>0    | 0        | 0        | 3        | 1        |
| varidalisiii                          | M      | 0          | 1          | 2        | 0        | 0        | 2        | 5         | 2        | 0        | 0        | 2        |
| Weapons-carrying, possession, etc     | F<br>M | 0          | 0          | 0        | 0        | 0        | 0        | 0         | 1        | 0        | 0        | 0        |
| Prostitution & Commercialized Vice    | F      | 0          | 0          | 0        | 0        | 0        | 0        | 0         | 0        | 0        | 0        | 0        |
| Other Sex Offenses                    | M<br>F | 0          | 1<br>0     | 0        | 0        | 0        | 0        | 1<br>0    | 1<br>1   | 0        | 0        | 1        |
| Other dex offenses                    | M      | 0          | 2          | 6        | 3        | 5        | 8        | 24        | 11       | 8        | 13       | 6        |
| Drug Abuse Violations                 | F<br>M | 0          | 0          | 0        | 1        | 0        | 1        | 4         | 2        | 1<br>0   | 1        | 5<br>0   |
| Gambling                              | F      | 0          | 0          | 0        | 0        | 0        | 0        | 0         | 0        | 0        | 0        | 0        |
| Offenses Against Femily & Children    | M<br>F | 0          | 0          | 0        | 0        | 0        | 0        | 0         | 1<br>0   | 0        | 2        | 2        |
| Offenses Against Family & Children    | M      | 0          | 0          | 0        | 0        | 0        | 0        | 0         | 3        | 0        | 3<br>1   | 8        |
| Driving Under the Influence           | F      | 0          | 0          | 0<br>5   | 0        | 0        | 0        | 0         | 0        | 0        | 2        | 4        |
| Liquor Laws                           | M<br>F | 0          | 0          | 4        | 7<br>5   | 6<br>9   | 18<br>9  | 36<br>27  | 38<br>21 | 32<br>12 | 26<br>15 | 4<br>1   |
| Drunkeness                            | M<br>F | 0          | 0          | 0        | 0        | 0        | 0        | 0         | 0        | 0        | 0        | 0        |
| Didikeliess                           | M      | 0          | 1          | 2        | 0        | 0        | 1        | 4         | 0        | 0        | 1        | 1        |
| Disorderly Conduct                    | F<br>M | 0          | 0          | 1        | 0        | 0        | 0        | 1<br>0    | 0        | 0        | 0        | 0        |
| Vagrancy                              | F      | 0          | 0          | 0        | 0        | 0        | 0        | 0         | 0        | 0        | 0        | 0        |
| All Other Offenses (except Traffic)   | M<br>F | 1<br>1     | 1<br>4     | 26<br>21 | 34<br>11 | 32<br>19 | 33<br>17 | 127<br>73 | 40<br>15 | 65<br>22 | 60<br>28 | 50<br>29 |
| An Other Orienses (except frame)      | M      | 0          | 0          | 0        | 0        | 0        | 0        | 0         | 0        | 0        | 0        | 0        |
| Suspicion                             | F<br>M | 0          | 0          | 0        | 0        | 0        | 0        | 0         | 0        | 0        | 0        | 0        |
| Curfew and Loitering Law Violations   | F      | 0          | 0          | 0        | 0        | 0        | 0        | 0         | 0        | 0        | 0        | 0        |
| Runaway                               | M<br>F | 0          | 0          | 4<br>0   | 2<br>1   | 0        | 0<br>1   | 6<br>8    | 0        | 0        | 0        | 0        |
|                                       | •      |            |            |          |          |          |          |           |          |          |          |          |
| GRAND TOTAL                           |        | 4          | 23         | 96       | 93       | 105      | 128      | 449       | 177      | 192      | 217      | 149      |

<sup>\*</sup>The criminal statistics within this publication are only those criminal statistics reported to the Uniform Crime Reporting Program by the participating law enforcement agencies.

# **Carson City SO Arrests by Offense and Age**

| 22      | 23   | 24      | 25-29    | 30-34    | 35-39   | 40-44   | 45-49   | 50-54   | 55-59   | 60-64  | over<br>64 | Total >18  | Grand Total |
|---------|------|---------|----------|----------|---------|---------|---------|---------|---------|--------|------------|------------|-------------|
| 0<br>0  | 0    | 0<br>0  | 0        | 0        | 0<br>0  | 0       | 0<br>0  | 0       | 0       | 0      | 0<br>0     | 0<br>0     | 0<br>0      |
| 0       | 0    | 0       | 0        | 0        | 0       | 0       | 0       | 0       | 0       | 0      | 0          | 0          | 0           |
| 0       | 0    | 0       | 0        | 0        | 0       | 0       | 0       | 0       | 0       | 0      | 0          | 1          | 1           |
| 2       | 2    | 1       | 1        | 1        | 1       | 0       | 0       | 0       | 0       | 0      | 0          | 9          | 9           |
| 4       | 0    | 0<br>4  | 30       | 12       | 1<br>12 | 0<br>8  | 0<br>5  | 10      | 1       | 1      | 0          | 2<br>106   | 2<br>113    |
| 7       | 1 13 | 3<br>10 | 4<br>34  | 2<br>26  | 0<br>25 | 1<br>23 | 3<br>12 | 3<br>14 | 0       | 0      | 0          | 23<br>204  | 26<br>222   |
| 1<br>10 | 0    | 3       | 10<br>6  | 10<br>3  | 12<br>0 | 4<br>5  | 5<br>1  | 6<br>1  | 1       | 1      | 1          | 64<br>56   | 68<br>69    |
| 0       | 1    | 1       | 1        | 1        | 0       | 0       | 1       | 0       | 2       | 0      | 0          | 12         | 16          |
| 12<br>7 | 1    | 3       | 14<br>9  | 11<br>6  | 10<br>8 | 4<br>5  | 7<br>7  | 5<br>5  | 3<br>0  | 2<br>0 | 0<br>2     | 112<br>86  | 154<br>114  |
| 0       | 0    | 0       | 0        | 1<br>0   | 0       | 0       | 0       | 0       | 0       | 0      | 0          | 1<br>1     | 1<br>1      |
| 1 0     | 0    | 0       | 1        | 2        | 1       | 1       | 1       | 1       | 0       | 0      | 0          | 10<br>3    | 11<br>3     |
| 0       | 0    | 0       | 0        | 0        | 0       | 1       | 0       | 0       | 0       | 0      | 0          | 1          | 1           |
| 2       | 0    | 0       | 0        | 0        | 0       | 5       | 0<br>4  | 1       | 0       | 0      | 0          | 0<br>41    | 0<br>41     |
| 0       | 0    | 0       | 3<br>1   | 3<br>0   | 1 0     | 1       | 0       | 0       | 1 0     | 0      | 0          | 14<br>4    | 14<br>4     |
| 1 0     | 0    | 0       | 2        | 0<br>5   | 0       | 0       | 0       | 0       | 0       | 0      | 0          | 3<br>23    | 3<br>26     |
| 2       | 0    | 1       | 0        | 0        | 0       | 0       | 0       | 0       | 0       | 0      | 0          | 5          | 7           |
| 0       | 0    | 3<br>0  | 2<br>1   | 3<br>1   | 0       | 0<br>0  | 2<br>0  | 1<br>0  | 0       | 0<br>0 | 0<br>0     | 16<br>3    | 19<br>3     |
| 0       | 1    | 0       | 1<br>0   | 3        | 1<br>0  | 3<br>1  | 1<br>0  | 1<br>0  | 0       | 0      | 0          | 15<br>2    | 20<br>2     |
| 0       | 0    | 0       | 0        | 0        | 0       | 0       | 0       | 0       | 0       | 0      | 0          | 0          | 0           |
| 1       | 1    | 0       | 0        | 5        | 1       | 1       | 1       | 2       | 1       | 1      | 0          | 16         | 17          |
| 4       | 5    | 7       | 0<br>22  | 14       | 9       | 10      | 7       | 0<br>5  | 3       | 3      | 1          | 2<br>128   | 152         |
| 0       | 1 0  | 2       | 5<br>0   | 0        | 5<br>0  | 5<br>0  | 0       | 0       | 0       | 0      | 1 0        | 34<br>0    | 38<br>1     |
| 0 2     | 0    | 0       | 0        | 0        | 0       | 0       | 0       | 0       | 0       | 0      | 0          | 0<br>16    | 0<br>16     |
| 0       | 1    | 0       | 2        | 4        | 2       | 2       | 0       | 0       | 0       | 0      | 0          | 14         | 14          |
| 7       | 4    | 4<br>0  | 32<br>4  | 17<br>7  | 15<br>0 | 8<br>6  | 9<br>6  | 10<br>4 | 11<br>6 | 4<br>1 | 3<br>0     | 138<br>40  | 40          |
| 3       | 3    | 0<br>1  | 5<br>2   | 12<br>1  | 8       | 3<br>2  | 3<br>2  | 0       | 1<br>2  | 0      | 0<br>1     | 138<br>62  | 174<br>89   |
| 0       | 0    | 0       | 0        | 0        | 0       | 0       | 0       | 0       | 0       | 0      | 0          | 0          | 0           |
| 2       | 0    | 0       | 6        | 2        | 1       | 1       | 6       | 3       | 1       | 3      | 0          | 27         | 31          |
| 0       | 0    | 0       | 0        | 0        | 0       | 0       | 0       | 0       | 0       | 0      | 3<br>0     | 7          | 8           |
| 53      | 53   | 0<br>54 | 0<br>212 | 0<br>111 | 0<br>91 | 0<br>70 | 0<br>65 | 0<br>49 | 0<br>21 | 0      | 0          | 0<br>1,010 | 0<br>1,137  |
| 12<br>0 | 20   | 9       | 64<br>0  | 30<br>0  | 30<br>0 | 38<br>0 | 28<br>0 | 17<br>0 | 10<br>0 | 1      | 5<br>0     | 358<br>0   | 431<br>0    |
| 0       | 0    | 0       | 0        | 0        | 0       | 0       | 0       | 0       | 0       | 0      | 0          | 0          | 0           |
| 0       | 0    | 0       | 0        | 0        | 0       | 0       | 0       | 0       | 0       | 0<br>0 | 0          | 0<br>0     | 0           |
| 0       | 0    | 0<br>0  | 0<br>0   | 0<br>0   | 0<br>0  | 0<br>0  | 0<br>0  | 0<br>0  | 0<br>0  | 0<br>0 | 0<br>0     | 0<br>0     | 6<br>8      |
| 136     | 125  | 118     | 482      | 305      | 240     | 215     | 178     | 143     | 74      | 27     | 29         | 2,807      | 3,256       |

#### **Churchill Co SO Arrests By Offense and Age**

| Murder  |                                       |     | 9 &   |        |       |    |    |    | Total <18  |    |    |    |               |
|---|---------------------------------------|-----|-------|--------|-------|----|----|----|------------|----|----|----|---------------|
| Murder  | OFFENSE                               | SEX | Under | 10 -12 | 13-14 | 15 | 16 | 17 | 10tal < 10 | 18 | 19 | 20 | 21            |
| Manslaughter by Negligence F 0 0 0 0 0 0 0 0 0 0 0 0 0 0 0 0 0 0  | Murder                                |     |       |        |       |    |    |    |            |    |    |    | 0             |
| Prorible Rape   | Maraer                                |     |       |        |       |    |    |    |            |    |    |    | 0             |
| Forcible Rape   | Manslaughter by Negligence            |     |       |        |       |    |    |    |            |    |    |    | 0             |
| Robbery F 0 0 0 0 0 0 0 0 0 0 0 0 0 0 0 0 0 0   | Forcible Rane                         |     |       |        |       |    |    |    |            |    |    | -  | 0             |
| Aggravated Assault    M   | 1 Offiliale Prape                     |     |       |        |       |    |    |    |            |    |    |    | 0             |
| Aggravated Assault         F         0         1         0         0         0         1         0         0         0           Other Assaults         F         0         0         2         0         11         3         1         0         0           Burglary         F         0   | Robbery                               |     |       |        |       |    |    |    |            |    |    |    | 0             |
| Other Assaults  | Aggravated Assault                    |     |       |        |       |    |    |    |            |    |    |    | 1             |
| Burglary  | Aggiavatou / toodatt                  |     |       |        |       |    |    |    |            |    |    |    | 3             |
| Burglary  | Other Assaults                        |     |       |        |       |    |    |    |            |    |    |    | 0             |
| Marceny-Theft   | Burglary                              |     |       |        |       |    |    |    |            |    |    |    | 0             |
| Motor Vehicle Theft   | Durgiary                              |     |       |        |       |    |    |    |            |    |    |    | 1             |
| Motor Vehicle Theft         F         0   | LarcenyTheft                          |     |       |        |       |    |    |    |            |    |    |    | 0             |
| Arson F 0 0 0 0 0 0 0 0 0 0 0 0 0 0 0 0 0 0   | Motor Vehicle Theft                   |     |       |        |       |    |    |    |            |    |    |    | 0             |
| Forgery & Counterfeiting  | NIOLOI VEHICIE THEIL                  |     |       |        |       |    |    |    |            |    |    |    | 0             |
| Forgery & Counterfeiting  | Arson                                 |     |       |        |       |    |    |    |            |    |    |    | 0             |
| Fraud F 0 0 0 0 0 0 0 0 0 0 0 0 0 0 0 0 0 0   | Forgon, 9 Countarfaiting              |     |       |        |       |    |    |    |            |    |    |    | 0             |
| Embezzlement F 0 0 0 0 0 0 0 0 0 0 0 0 0 0 0 0 0 0  | rorgery & Counterreiting              |     |       |        |       |    |    |    |            |    |    |    | 0             |
| Embezzlement F 0 0 0 0 0 0 0 0 0 0 0 0 0 0 0 0 0 0  | Fraud                                 |     |       |        |       |    |    |    |            |    |    |    | 0             |
| Stolen Property-Buy, Possess, Receive   | Embozzlomont                          |     |       |        |       |    |    |    |            |    |    | -  | 0             |
| Vandalism         M         0         0         1         3         1         3         8         0         0         0           Weapons-carrying, possession, etc         F         0         1         0 <td>Embezziement</td> <td></td> <td>0</td>                          | Embezziement                          |     |       |        |       |    |    |    |            |    |    |    | 0             |
| Vandalism         F         0         1         0         0         0         1         0         0         0           Weapons-carrying, possession, etc         F         0 <td>Stolen Property-Buy, Possess, Receive</td> <td></td> <td>0</td> | Stolen Property-Buy, Possess, Receive |     |       |        |       |    |    |    |            |    |    |    | 0             |
| Weapons-carrying, possession, etc         M         3         0   | Maradalian                            |     |       |        |       |    |    |    |            |    |    |    | 0             |
| Weapons-carrying, possession, etc         F         0   | vandalism                             |     |       |        |       |    |    |    |            |    |    |    | 0             |
| Prostitution & Commercialized Vice         F         0  | Weapons-carrying, possession, etc     |     |       |        |       |    |    |    |            |    |    |    | 0             |
| M         2         1         1         0         0         0         4         0         0         0           Other Sex Offenses         F         0         0         0         0         1         0         1         0         0         0         0           Drug Abuse Violations         F         0  |                                       |     |       |        |       |    |    |    | _          |    |    | -  | 0             |
| Other Sex Offenses         F         0         0         0         1         0         1         0         0         0           Drug Abuse Violations         F         0  | Prostitution & Commercialized Vice    |     |       |        |       |    |    |    |            |    |    |    | 0             |
| Drug Abuse Violations         F         0   | Other Sex Offenses                    |     |       |        |       |    |    |    |            |    |    |    | 0             |
| M   |                                       |     |       |        |       |    |    |    |            |    |    |    | 0             |
| Gambling         F         0<   | Drug Abuse Violations                 |     |       |        |       |    |    |    |            |    |    |    | 0             |
| Offenses Against Family & Children         F         0  | Gambling                              |     |       |        |       |    |    |    |            |    |    |    | 0             |
| M   |                                       |     |       |        |       |    |    |    |            |    |    |    | 0             |
| Driving Under the Influence         F         0         0         0         0         0         0         0         2         0           M         0         0         0         0         0         2         2         4         8         8         8           Liquor Laws         F         0         0         0         1         5         2         8         3         5         3           M         0   | Offenses Against Family & Children    |     |       |        |       |    |    |    |            |    |    |    | <u>0</u><br>5 |
| Liquor Laws         F         0         0         0         1         5         2         8         3         5         3           Drunkeness         F         0  | Driving Under the Influence           |     |       |        |       |    |    |    |            |    |    |    | 3             |
| M         0   |                                       |     |       | 0      | 0     | 0  |    |    |            |    |    | 8  | 0             |
| Drunkeness         F         0  | Liquor Laws                           |     |       |        |       |    |    |    |            |    |    |    | 0             |
| Disorderly Conduct         F         0  | Drunkeness                            |     |       |        |       |    |    |    |            |    |    |    | 0             |
| M         0   |                                       |     | 0     | 0      | 0     | 0  | 0  | 0  | 0          | 0  | 0  | 0  | 0             |
| Vagrancy         F         0<   | Disorderly Conduct                    |     |       |        |       |    |    |    |            |    |    |    | 0             |
| M 4 10 12 5 12 12 55 1 8 9  | Vagrancy                              |     |       |        |       |    |    |    |            |    |    |    | 0             |
|   |                                       | М   | 4     | 10     | 12    | 5  | 12 | 12 | 55         | 1  | 8  |    | 11            |
|   | All Other Offenses (except Traffic)   |     |       |        |       |    |    |    | 27         |    |    |    | 3             |
| M 0 0 0 0 0 0 0 0 0 0 0 0 0 0 0 0 0 0 0   | Suspicion                             |     |       |        |       |    |    |    |            |    |    |    | 0             |
| M 0 0 0 0 0 0 0 0 0 0   |                                       |     |       |        |       |    |    |    |            |    |    |    | 0             |
| Curfew and Loitering Law Violations F 0 0 0 0 0 0 0 0 0 0   | Curfew and Loitering Law Violations   |     |       |        |       |    |    |    |            |    |    |    | 0             |
| M 0 0 0 1 2 3 6 0 0 0 Runaway F 0 1 1 5 3 1 11 0 0 0  | Runaway                               |     |       |        |       |    |    |    |            |    |    |    | 0<br>0        |
| GRAND TOTAL 13 22 29 24 48 38 174 22 33 29  | •                                     |     | 13    | 22     | 29    | 24 | 48 | 38 | 174        | 22 | 33 | 29 | 28            |

<sup>\*</sup>The criminal statistics within this publication are only those criminal statistics reported to the Uniform Crime Reporting Program by the participating law enforcement agencies.

# **Churchill Co SO Arrests By Offense and Age**

| 22      | 23     | 24     | 25-29   | 30-34   | 35-39   | 40-44   | 45-49   | 50-54   | 55-59  | 60-64 | over<br>64 | Total >18 | Grand Total |
|---------|--------|--------|---------|---------|---------|---------|---------|---------|--------|-------|------------|-----------|-------------|
| 0       | 0      | 0      | 0       | 0       | 0       | 0       | 0       | 0       | 1      | 0     | 0          | 1         | 1           |
| 0       | 0      | 0      | 0       | 0       | 0       | 0       | 0       | 0       | 0      | 0     | 0          | 0         | 0           |
| 0       | 0      | 0      | 0       | 0       | 0       | 0       | 0       | 0       | 0      | 0     | 0          | 0         | 0           |
| 0       | 0      | 0      | 1       | 1       | 0       | 0       | 0       | 0       | 0      | 0     | 0          | 2         | 4           |
| 0       | 0      | 0      | 0 0     | 0 0     | 0       | 0       | 0       | 0       | 0      | 0     | 0          | 0         | 0           |
| 1       | 0      | 0      | 2       | 0       | 0       | 0       | 2       | 0       | 0      | 0     | 1          | 9         | 11          |
| 1       | 0      | 0      | 2       | 3       | 3       | 2       | 1       | 0       | 2      | 0     | 2          | 27        | 5<br>37     |
| 0 2     | 0      | 0      | 1 2     | 0       | 0       | 2       | 0       | 0       | 0      | 0     | 0          | 6<br>13   | 9 18        |
| 0       | 0      | 0      | 0       | 0       | 0       | 0       | 1       | 0       | 0      | 0     | 0          | 1         | 1           |
| 0       | 0      | 0<br>0 | 0       | 1<br>0  | 0<br>0  | 0       | 0<br>0  | 0       | 0      | 0     | 0          | 3         | 12<br>2     |
| 0       | 0      | 0      | 1<br>0  | 0       | 0       | 1<br>0  | 1<br>1  | 0       | 0      | 0     | 0          | 3<br>1    | 3           |
| 0       | 0      | 0      | 0       | 0       | 0       | 0       | 0       | 0       | 0      | 0     | 0          | 0         | 0           |
| 0       | 0      | 0      | 0       | 0       | 0       | 0       | 0       | 0       | 0      | 0     | 0          | 0         | 0           |
| 0       | 0      | 0      | 0       | 0       | 0       | 0       | 1 2     | 0       | 0      | 0     | 0          | 1<br>5    | <u> </u>    |
| 0       | 0      | 0      | 0       | 1       | 3       | 0       | 0       | 1       | 0      | 0     | 2          | 7         | 7           |
| 0       | 0      | 0      | 0       | 0       | 0<br>0  | 0<br>0  | 0<br>0  | 0       | 2      | 0     | 0          | 2         | 2           |
| 0       | 0      | 0      | 0       | 0       | 1<br>0  | 0<br>1  | 0       | 1<br>0  | 0      | 0     | 0          | 2         | 2           |
| 0       | 0      | 0      | 1       | 0       | 0       | 0       | 0       | 0       | 0      | 0     | 0          | 1         | 9           |
| 0       | 0      | 0      | 0       | 2       | 0       | 0       | 0       | 0       | 0      | 0     | 0          | 3         | 6           |
| 0       | 0      | 0      | 0       | 0       | 0       | 0       | 1 0     | 0       | 0      | 0     | 0          | 1 0       | 1 0         |
| 0       | 0      | 0      | 0       | 0       | 0       | 0       | 0       | 0       | 0      | 0     | 0          | 0         | 0           |
| 0       | 0      | 0      | 1       | 0       | 1       | 0       | 0       | 1 0     | 1 0    | 0     | 0          | 4         | 8           |
| 2 0     | 0      | 0      | 7<br>2  | 4       | 0       | 1 0     | 0<br>1  | 0       | 0      | 0     | 0          | 15<br>7   | 22<br>7     |
| 0       | 0      | 0      | 0       | 0       | 0       | 0       | 0       | 0       | 0      | 0     | 0          | 0         | 0           |
| 0       | 0      | 0      | 0       | 0       | 0       | 0       | 0       | 0       | 0      | 0     | 0          | 0         | 0           |
| 0       | 0      | 0      | 0       | 7       | 0<br>5  | 0       | 0       | 0<br>5  | 0      | 0     | 3          | 0<br>75   | 0<br>76     |
| 1       | 6<br>0 | 0      | 1       | 1       | 1       | 8       | 7<br>2  | 1       | 4<br>0 | 0     | 0          | 15        | 15          |
| 0       | 0      | 0      | 0       | 0       | 0       | 0       | 0<br>1  | 0       | 0      | 0     | 0          | 24<br>12  | 28<br>20    |
| 0       | 0      | 1 0    | 1 0     | 1       | 1       | 2       | 3       | 0       | 0      | 0     | 0          | 9         | 9           |
| 0       | 0      | 0      | 2       | 0       | 0       | 0       | 0       | 0       | 0      | 0     | 0          | 2         | 2           |
| 0       | 0      | 0      | 0       | 0       | 0       | 0       | 0       | 0       | 1 0    | 0     | 0          | 0         | 0           |
| 0<br>13 | 0<br>7 | 3      | 0<br>22 | 0<br>41 | 0<br>17 | 0<br>24 | 0<br>24 | 0<br>14 | 0      | 0     | 3          | 0<br>203  | 0<br>258    |
| 3       | 3      | 0      | 14      | 17      | 8       | 7       | 11      | 3       | 1      | 0     | 1          | 72        | 99          |
| 0       | 0      | 0      | 0       | 0       | 0       | 0       | 0       | 0       | 0      | 0     | 0          | 0         | 0           |
| 0       | 0      | 0      | 0       | 0       | 0       | 0       | 0       | 0       | 0      | 0     | 0          | 0         | 0           |
| 0       | 0      | 0      | 0       | 0       | 0       | 0       | 0       | 0       | 0      | 0     | 0          | 0         | 6           |
| 0       | 0      | 0      | 0       | 0       | 0       | 0       | 0       | 0       | 0      | 0     | 0          | 0         | 11          |
| 27      | 17     | 8      | 72      | 84      | 43      | 52      | 62      | 26      | 17     | 4     | 12         | 536       | 710         |

#### Clark Co Schools PD Arrests By Offense and Age

| OFFENSE                               | SEX    | 9 &<br>Under | 10 -12   | 13-14     | 15        | 16        | 17        | Total <18  | 18      | 19      | 20      | 21     |
|---------------------------------------|--------|--------------|----------|-----------|-----------|-----------|-----------|------------|---------|---------|---------|--------|
| Murder                                | M<br>F | 0            | 0        | 0         | 0         | 0         | 0         | 0          | 0       | 0       | 0       | 0      |
|                                       | М      | 0            | 0        | 0         | 0         | 0         | 0         | 0          | 0       | 0       | 0       | 0      |
| Manslaughter by Negligence            | F<br>M | 0            | 0        | 0         | 0         | 0         | 0         | 0          | 0       | 0       | 0       | 0      |
| Forcible Rape                         | F      | 0            | 0        | 0         | 0         | 0         | 0         | 0          | 0       | 0       | 0       | 0      |
| Robbery                               | M<br>F | 0            | 1        | 4<br>1    | 5<br>0    | 8         | 4         | 22<br>1    | 3       | 0       | 0       | 0      |
|                                       | М      | 2            | 3        | 8         | 4         | 4         | 2         | 23         | 0       | 0       | 0       | 0      |
| Aggravated Assault                    | F<br>M | 0            | 52       | 104       | 0<br>45   | 3<br>39   | 0<br>42   | 286        | 0       | 2       | 0       | 0      |
| Other Assaults                        | F<br>M | 0            | 23<br>14 | 73        | 34<br>9   | 19<br>10  | 11        | 160<br>54  | 3<br>5  | 3       | 1 0     | 1      |
| Burglary                              | F      | 1<br>0       | 3        | 18<br>6   | 0         | 2         | 2         | 13         | 0       | 0       | 0       | 3<br>0 |
| LarcenyTheft                          | M<br>F | 1<br>0       | 17<br>5  | 46<br>6   | 19<br>7   | 25<br>8   | 16<br>5   | 124<br>31  | 4       | 1<br>0  | 0       | 0      |
| Larceny men                           | M      | 0            | 0        | 0         | 1         | 1         | 3         | 5          | 0       | 0       | 0       | 0      |
| Motor Vehicle Theft                   | F<br>M | 0            | 0        | 0<br>5    | 0         | 0         | 0         | 0          | 0       | 0       | 0       | 0      |
| Arson                                 | F      | 0            | 1        | 0         | 1<br>1    | 0         | 0         | 2          | 0       | 0       | 0       | 0      |
| Forgon 9 Countarioiting               | М      | 0            | 0        | 1         | 0         | 1         | 0         | 2          | 0       | 0       | 0       | 0      |
| Forgery & Counterfeiting              | F<br>M | 0            | 0        | 0         | 0         | 0         | 0         | 0          | 0       | 0       | 0       | 0      |
| Fraud                                 | F<br>M | 0            | 0        | 0         | 0         | 0         | 0         | 0          | 0       | 0       | 0       | 0      |
| Embezzlement                          | F      | 0            | 0        | 0         | 0         | 0         | 0         | 0          | 0       | 0       | 0       | 0      |
| Ctalan Dranauty Duny Dagage Dagaiya   | M<br>F | 0            | 4        | 5<br>3    | 7         | 9<br>1    | 6<br>0    | 31<br>10   | 0       | 1       | 0       | 0      |
| Stolen Property-Buy, Possess, Receive | M      | 1            | 1<br>26  | 53        | 5<br>41   | 43        | 24        | 188        | 0       | 1       | 0       | 0      |
| Vandalism                             | F      | 0            | 3        | 4         | 5         | 1         | 3         | 16         | 0       | 0       | 0       | 0      |
| Weapons-carrying, possession, etc     | M<br>F | 1<br>0       | 13<br>5  | 42<br>5   | 15<br>2   | 20<br>2   | 18<br>3   | 109<br>17  | 8       | 1<br>0  | 2       | 4      |
|                                       | М      | 0            | 0        | 0         | 0         | 0         | 0         | 0          | 0       | 0       | 0       | 0      |
| Prostitution & Commercialized Vice    | F<br>M | 0            | 0<br>15  | 0<br>10   | 0         | 3         | 0         | 34         | 0       | 0       | 0       | 0      |
| Other Sex Offenses                    | F      | 0            | 0        | 1         | 0         | 0         | 0         | 1          | 0       | 0       | 0       | 0      |
| Drug Abuse Violations                 | M<br>F | 0            | 41<br>8  | 164<br>51 | 130<br>27 | 143<br>23 | 98<br>23  | 576<br>132 | 26<br>6 | 10<br>2 | 2       | 4      |
|                                       | М      | 0            | 0        | 0         | 0         | 0         | 0         | 0          | 0       | 0       | 0       | 0      |
| Gambling                              | F<br>M | 0            | 0        | 0         | 0         | 0         | 3         | 7          | 0       | 0       | 0       | 0      |
| Offenses Against Family & Children    | F      | 0            | 1        | 0         | 0         | 1         | 1         | 3          | 0       | 0       | 0       | 0      |
| Driving Under the Influence           | M<br>F | 0            | 0        | 0         | 0         | 0         | 0         | 0          | 0       | 0       | 0       | 0      |
| -                                     | М      | 0            | 3        | 3         | 3         | 9         | 10        | 28         | 5       | 2       | 1       | 0      |
| Liquor Laws                           | F<br>M | 0            | 1        | 7         | 7         | 4<br>0    | 0         | 23         | 0       | 0       | 0       | 0      |
| Drunkeness                            | F      | 0            | 0        | 0         | 0         | 0         | 0         | 0          | 0       | 0       | 0       | 0      |
| Disorderly Conduct                    | M<br>F | 0            | 23<br>20 | 106<br>92 | 124<br>72 | 108<br>75 | 107<br>33 | 468<br>292 | 16<br>3 | 4       | 0       | 0      |
|                                       | М      | 0            | 0        | 0         | 0         | 0         | 0         | 0          | 0       | 0       | 0       | 0      |
| Vagrancy                              | F<br>M | 0            | 0<br>31  | 0<br>153  | 0<br>142  | 0<br>168  | 0<br>119  | 0<br>614   | 63      | 0<br>27 | 0<br>11 | 3      |
| All Other Offenses (except Traffic)   | F      | 0            | 15       | 44        | 38        | 42        | 17        | 156        | 8       | 0       | 0       | 1      |
| Suspicion                             | M<br>F | 0            | 0        | 0         | 0         | 0         | 0         | 0          | 0       | 0       | 0       | 0      |
|                                       | М      | 0            | 0        | 3         | 3         | 1         | 0         | 7          | 0       | 0       | 0       | 0      |
| Curfew and Loitering Law Violations   | F<br>M | 0            | 0        | 0         | 1         | 0         | 0         | 0          | 0       | 0       | 0       | 0      |
| Runaway                               | F      | 0            | 0        | 0         | 0         | 0         | 0         | 0          | 0       | 0       | 0       | 0      |
| GRAND TOTAL                           |        | 11           | 330      | 1,020     | 751       | 777       | 561       | 3,450      | 165     | 57      | 19      | 16     |

<sup>\*</sup>The criminal statistics within this publication are only those criminal statistics reported to the Uniform Crime Reporting Program by the participating law enforcement agencies.

#### Clark Co Schools PD Arrests By Offense and Age

| 22     | 23     | 24     | 25-29  | 30-34  | 35-39  | 40-44  | 45-49  | 50-54  | 55-59  | 60-64  | over<br>64 | Total >18 | Grand Total   |
|--------|--------|--------|--------|--------|--------|--------|--------|--------|--------|--------|------------|-----------|---------------|
| 0      | 0<br>0 | 0      | 0<br>0     | 0         | 0             |
| 0<br>0 | 0      | 0      | 0      | 0      | 0<br>0 | 0      | 0<br>0 | 0<br>0 | 0      | 0<br>0 | 0          | 0<br>0    | 0<br>0        |
| 0      | 0      | 0      | 0      | 0      | 0      | 0      | 0      | 0      | 0      | 0      | 0          | 0         | 0             |
| 0      | 0      | 0      | 0      | 0      | 0      | 0      | 0      | 0      | 0      | 0      | 0          | 3         | 25<br>1       |
| 0      | 0      | 0      | 0      | 0      | 0      | 0      | 0      | 0      | 0      | 0      | 0          | 0         | 23            |
| 0      | 0      | 0      | 2      | 0      | 1      | 1      | 0      | 0      | 0      | 0      | 0          | 0<br>14   | 300           |
| 0      | 0      | 2      | 0      | 0      | 2      | 0      | 1      | 0      | 0      | 0      | 0          | 20        | 167<br>74     |
| 1      | 0      | 0      | 0      | 0      | 1      | 0      | 0      | 0      | 0      | 0      | 0          | 1<br>9    | 14<br>133     |
| 0      | 0      | 0      | 1      | 0      | 0      | 0      | 0      | 0      | 0      | 0      | 0          | 4<br>0    | 35<br>5       |
| 0      | 0      | 0      | 0      | 0      | 0      | 1      | 0      | 0      | 0      | 0      | 0          | 1         | 1 8           |
| 0      | 0      | 0      | 0      | 0      | 0      | 0      | 0      | 0      | 0      | 0      | 0          | 0         | 2             |
| 0      | 0<br>0 | 0      | 0      | 0      | 0      | 0      | 0      | 0      | 0      | 0<br>0 | 0          | 0         | 1             |
| 0      | 0<br>0 | 0      | 0      | 0      | 0      | 0      | 0<br>0 | 0<br>0 | 0      | 1<br>0 | 0          | 1<br>0    | 1<br>0        |
| 0      | 0      | 0      | 0      | 0      | 0      | 0      | 0      | 0      | 0      | 0      | 0          | 0<br>0    | 0<br>0        |
| 0      | 0      | 0      | 2<br>1 | 0      | 0      | 0      | 0      | 0      | 0      | 0      | 0          | 3<br>1    | 34<br>11      |
| 0      | 0      | 0      | 0      | 0      | 0      | 0      | 0      | 0      | 0      | 0      | 0          | 2<br>0    | 190<br>16     |
| 0      | 2      | 1      | 1      | 1      | 1      | 1      | 0      | 0      | 0      | 0      | 0          | 22        | 131           |
| 0      | 0      | 0      | 0      | 0      | 0      | 0      | 0      | 0      | 0      | 0      | 0          | 0         | 17            |
| 0      | 0      | 0      | 0      | 0      | 0      | 0      | 0      | 0      | 0      | 0      | 0          | 0<br>2    | 0<br>36       |
| 0      | 0      | 0      | 0      | 1 2    | 0      | 0      | 0      | 0      | 0      | 0      | 0          | 1<br>50   | 2<br>626      |
| 1 0    | 1      | 1 0    | 1      | 0      | 0      | 0      | 1      | 0      | 0      | 0      | 0          | 13<br>0   | 145<br>0      |
| 0      | 0      | 0      | 0      | 0      | 0      | 0      | 0      | 0      | 0      | 0      | 0          | 0         | 0             |
| 0      | 0      | 1<br>0 | 0      | 0      | 0<br>1 | 0      | 0      | 0      | 0      | 0      | 0          | 2         | 5             |
| 0      | 0<br>0 | 0      | 0<br>0 | 0      | 0<br>0 | 0      | 0<br>0 | 0<br>0 | 0      | 0<br>0 | 0<br>0     | 0<br>0    | 0<br>0        |
| 0      | 0<br>0 | 0      | 1<br>1 | 1<br>0 | 0      | 0      | 1<br>0 | 0<br>0 | 0      | 0<br>0 | 0          | 11<br>2   | 39<br>25      |
| 0      | 0      | 0      | 0      | 0      | 0      | 0      | 0      | 0      | 0      | 0      | 0          | 0         | 0             |
| 1      | 0      | 1      | 2      | 0      | 0      | 1      | 0      | 0      | 0      | 0      | 0          | 25<br>7   | 493<br>299    |
| 0      | 0      | 0      | 0      | 0      | 0      | 0      | 0      | 0      | 0      | 0      | 0          | 0         | 0             |
| 3      | 2      | 4      | 5      | 3      | 4      | 6      | 3      | 3      | 1      | 0      | 1          | 139       | 753           |
| 0      | 0      | 0      | 3<br>0 | 0      | 3<br>0 | 0      | 0      | 0      | 0      | 0      | 0          | 21<br>0   | 177<br>0      |
| 0      | 0      | 0      | 0      | 0      | 0      | 0      | 0      | 0      | 0      | 0      | 0          | 0         | 0<br>7        |
| 0      | 0      | 0      | 0      | 0      | 0      | 0      | 0      | 0      | 0      | 0      | 0          | 0         | <u>2</u><br>0 |
| 0      | 0      | 0      | 0      | 0      | 0      | 0      | 0      | 0      | 0      | 0      | 0          | 0         | 0             |
| 9      | 6      | 11     | 25     | 11     | 17     | 14     | 8      | 4      | 1      | 2      | 1          | 366       | 3,816         |

#### **Douglas Co SO Arrests By Offense and Age**

| OFFENSE                               | SEX    | 9 &<br>Under | 10 -12 | 13-14   | 15       | 16       | 17      | Total <18     | 18       | 19       | 20       | 21      |
|---------------------------------------|--------|--------------|--------|---------|----------|----------|---------|---------------|----------|----------|----------|---------|
| Murder                                | M<br>F | 0            | 0      | 0       | 0        | 0        | 0       | 0             | 0        | 0        | 0        | 0       |
| Manslaughter by Negligence            | M<br>F | 0            | 0      | 0       | 0        | 0        | 0       | 0             | 0        | 0        | 0        | 0       |
|                                       | М      | 0            | 0      | 0       | 0        | 0        | 0       | 0             | 0        | 0        | 0        | 0       |
| Forcible Rape                         | F<br>M | 0            | 0      | 0       | 0        | 0        | 0       | 0             | 0        | 0        | 0        | 0       |
| Robbery                               | F<br>M | 0            | 0      | 0       | 0        | <u>0</u> | 0       | 0<br>3        | 0        | 0        | 0        | 0       |
| Aggravated Assault                    | F      | 0            | 0      | 0       | 0        | 0        | 0       | 0             | 0        | 1        | 0        | 0       |
| Other Assaults                        | M<br>F | 0            | 1<br>0 | 4<br>2  | 6<br>2   | 3<br>1   | 6<br>3  | 20<br>8       | 6<br>1   | 4<br>2   | 7<br>3   | 10<br>1 |
| Burglary                              | M<br>F | 0            | 0      | 0<br>1  | 2<br>1   | 0        | 0       | 2             | 2<br>4   | 3        | 0        | 3       |
|                                       | М      | 0            | 0      | 3       | 3        | 4        | 3       | 13            | 1        | 3        | 2        | 2       |
| LarcenyTheft                          | F<br>M | 0            | 0      | 3       | 0        | 0        | 8       | 13<br>0       | 5<br>0   | 0        | 3        | 1<br>1  |
| Motor Vehicle Theft                   | F      | 0            | 0      | 0       | 0        | 0        | 0       | 0             | 0        | 0        | 0        | 0       |
| Arson                                 | M<br>F | 0            | 0      | 0<br>1  | 0        | 0<br>0   | 0       | 0<br>1        | 0<br>0   | 0        | 0<br>0   | 0       |
| Forgery & Counterfeiting              | M<br>F | 0            | 0      | 0       | 0        | 0        | 0       | 0<br>0        | 0        | 0        | 0        | 0       |
|                                       | М      | 0            | 0      | 0       | 0        | 0        | 0       | 0             | 1        | 0        | 1        | 1       |
| Fraud                                 | F<br>M | 0            | 0      | 0       | 0        | 0        | 0       | 0             | 0        | 0        | 0        | 0       |
| Embezzlement                          | F<br>M | 0            | 0      | 0       | 0        | 0        | 0       | 0             | 0        | 0        | 0        | 0       |
| Stolen Property-Buy, Possess, Receive | F      | 0            | 0      | 0       | 0        | 0        | 0       | 0             | 2        | 0        | 1        | 1       |
| Vandalism                             | M<br>F | 0            | 0      | 3       | 0        | 1        | 0       | 4<br>0        | 2        | 0        | 1<br>0   | 1       |
|                                       | М      | 0            | 0      | 0       | 0        | 1        | 1       | 2             | 0        | 0        | 0        | 0       |
| Weapons-carrying, possession, etc     | F<br>M | 0            | 0      | 0       | 0        | 0        | 0       | 0             | 0        | 0        | 0        | 1       |
| Prostitution & Commercialized Vice    | F<br>M | 0            | 0      | 0       | 0        | 0        | 0       | 0             | 0        | 0        | 0        | 0       |
| Other Sex Offenses                    | F      | 0            | 0      | 0       | 0        | 0        | 0       | 0             | 0        | 0        | 0        | 0       |
| Drug Abuse Violations                 | M<br>F | 0            | 0      | 5<br>3  | 12<br>1  | 12<br>1  | 12<br>3 | 41<br>8       | 19<br>1  | 17<br>0  | 11<br>2  | 12<br>5 |
| -                                     | М      | 0            | 0      | 0       | 0        | 0        | 0       | 0             | 1        | 1        | 2        | 0       |
| Gambling                              | F<br>M | 0            | 0      | 0       | 0        | 0        | 0       | 0             | 0        | 0        | 0        | 0       |
| Offenses Against Family & Children    | F<br>M | 0            | 0      | 0       | 0        | 0        | 0<br>5  | 0<br>6        | 1 0      | 0        | 0        | 7       |
| Driving Under the Influence           | F      | 0            | 0      | 0       | 0        | 0        | 0       | 0             | 3        | 2        | 2        | 0       |
| Liquor Laws                           | M<br>F | 0            | 0<br>2 | 5<br>18 | 19<br>11 | 32<br>9  | 35<br>9 | 91<br>49      | 39<br>20 | 36<br>16 | 36<br>17 | 4       |
| Drunkeness                            | M<br>F | 0            | 0      | 0       | 0        | 0        | 0       | 0             | 0        | 0        | 0        | 0       |
|                                       | М      | 0            | 1      | 1       | 0        | 0        | 0       | 2             | 0        | 2        | 2        | 5       |
| Disorderly Conduct                    | F<br>M | 0            | 0      | 0       | 1        | 0        | 3       | <u>4</u><br>1 | 1        | 0        | 1        | 0       |
| Vagrancy                              | F      | 0            | 0      | 0       | 0        | 0        | 0       | 0             | 0        | 0        | 0        | 0       |
| All Other Offenses (except Traffic)   | M<br>F | 0<br>1       | 2<br>0 | 7<br>4  | 5<br>5   | 21<br>7  | 9<br>11 | 44<br>28      | 16<br>6  | 18<br>6  | 27<br>9  | 29<br>6 |
| Suspicion                             | M<br>F | 0            | 0<br>0 | 0       | 0        | 0        | 0       | 0             | 0        | 0        | 0        | 0       |
| •                                     | М      | 0            | 0      | 5       | 6        | 9        | 14      | 34            | 0        | 0        | 0        | 0       |
| Curfew and Loitering Law Violations   | F<br>M | 0            | 0      | 2       | 9        | 3<br>1   | 5       | 19<br>1       | 0        | 0        | 0        | 0       |
| Runaway                               | F      | 0            | 0      | 1       | 1        | 0        | 0       | 2             | 0        | 0        | 0        | 0       |
| GRAND TOTAL                           |        | 1            | 6      | 69      | 86       | 110      | 130     | 402           | 134      | 116      | 132      | 95      |

<sup>\*</sup>The criminal statistics within this publication are only those criminal statistics reported to the Uniform Crime Reporting Program by the participating law enforcement agencies.

### **Douglas Co SO Arrests By Offense and Age**

| 22      | 23  | 24      | 25-29    | 30-34   | 35-39   | 40-44   | 45-49   | 50-54   | 55-59   | 60-64  | over<br>64 | Total >18 | Grand Total |
|---------|-----|---------|----------|---------|---------|---------|---------|---------|---------|--------|------------|-----------|-------------|
| 0       | 0   | 0       | 0        | 0       | 0       | 0       | 0       | 0<br>0  | 0<br>0  | 0      | 0          | 0         | 0           |
| 0       | 0   | 0       | 0        | 0       | 0       | 0       | 0       | 0       | 0       | 0      | 0          | 0         | 0           |
| 0       | 0   | 0       | 0        | 0       | 0       | 0       | 0       | 0       | 0       | 0      | 0          | 0         | 0           |
| 0       | 0   | 0       | 2        | 0       | 0       | 0       | 0       | 0       | 0       | 0      | 0          | 3         | 3           |
| 0       | 1   | 0       | 1        | 2       | 3       | 0       | 3       | 0       | 0       | 0      | 2          | 14        | 17          |
| 10      | 9   | 10      | 0<br>32  | 0<br>24 | 18      | 0<br>15 | 0<br>16 | 8       | 0<br>4  | 0<br>4 | 0<br>4     | 2<br>181  | 201         |
| 0       | 3   | 3       | 14<br>3  | 2       | 10<br>4 | 9       | 9       | 3<br>0  | 1<br>0  | 0      | 0          | 76<br>24  | 84<br>26    |
| 5       | 1 2 | 1       | 3<br>6   | 3<br>1  | 0       | 2       | 1       | 0       | 0       | 0      | 0          | 17<br>37  | 20<br>50    |
| 1 0     | 0   | 0       | 8        | 8       | 4       | 2       | 4<br>0  | 4       | 1       | 1      | 1          | 43<br>2   | 56<br>2     |
| 0       | 0   | 0       | 0        | 0       | 1       | 0       | 0       | 0       | 0       | 0      | 0          | 1         | 1           |
| 0       | 0   | 0       | 0        | 0       | 0       | 0       | 0       | 0       | 0       | 0      | 0          | 0         | 1           |
| 0       | 0   | 0       | 0<br>0   | 0       | 0<br>0  | 0       | 0<br>1  | 1<br>0  | 0<br>0  | 0<br>0 | 0          | 1<br>1    | 1<br>1      |
| 1       | 2   | 0       | 1<br>3   | 1<br>1  | 1<br>2  | 1<br>0  | 3<br>2  | 2       | 0<br>2  | 1<br>0 | 1<br>0     | 17<br>10  | 17<br>11    |
| 0       | 0   | 0       | 1<br>1   | 0       | 0       | 1 0     | 0       | 0<br>0  | 0<br>0  | 0<br>1 | 0          | 2<br>4    | 2<br>4      |
| 0       | 0   | 1 0     | 2        | 0       | 0       | 0       | 0       | 1 0     | 0       | 1      | 1 0        | 7<br>4    | 9           |
| 2       | 0   | 0       | 3        | 1       | 1       | 0       | 0       | 0       | 0       | 0      | 0          | 11        | 15          |
| 0       | 0   | 0       | 0        | 1       | 1       | 0       | 0       | 0       | 0<br>1  | 0      | 0          | 2<br>4    | 2<br>6      |
| 0       | 0   | 0<br>1  | 1        | 0       | 0       | 0       | 0       | 1       | 0       | 0      | 0          | 1<br>4    | 1 4         |
| 0       | 0   | 0       | 0        | 0       | 0       | 0       | 0       | 0       | 0       | 0      | 0          | 0         | 0 2         |
| 0<br>15 | 0   | 0<br>12 | 0<br>60  | 0<br>21 | 0       | 0       | 0       | 0       | 0       | 0      | 0          | 0<br>192  | 0<br>233    |
| 5       | 3   | 4       | 11       | 8       | 2       | 1 0     | 7<br>0  | 0       | 0       | 1 0    | 1 0        | 51        | 59          |
| 0       | 0   | 0       | 0        | 0       | 0       | 0       | 0       | 0       | 0       | 0      | 0          | 1         | 1           |
| 0       | 0   | 0       | 2<br>2   | 5<br>3  | 0<br>2  | 2<br>2  | 2<br>1  | 0<br>0  | 0<br>0  | 0      | 0          | 12<br>12  | 12<br>12    |
| 5<br>5  | 9   | 5<br>3  | 23<br>5  | 21<br>7 | 12<br>8 | 11<br>7 | 19<br>9 | 13<br>5 | 10<br>2 | 5<br>4 | 7<br>0     | 154<br>64 | 160<br>64   |
| 1 0     | 0   | 1<br>0  | 0        | 3       | 1       | 0       | 1       | 0<br>1  | 1<br>0  | 1<br>0 | 1          | 125<br>57 | 216<br>106  |
| 0       | 0   | 0       | 0        | 0       | 0       | 0       | 0       | 0       | 0       | 0      | 0          | 0         |             |
| 2       | 4   | 4 2     | 14       | 7       | 4 2     | 3       | 9       | 7       | 2       | 5<br>0 | 0          | 70<br>19  | 72<br>23    |
| 0       | 0   | 0       | 0        | 0       | 0       | 0       | 0       | 0       | 0       | 0      | 0          | 0         | 1           |
| 24      | 26  | 0<br>37 | 0<br>105 | 50      | 0<br>27 | 20      | 32      | 0<br>17 | 8       | 0<br>2 | 4          | 442       | 486         |
| 0       | 11  | 7       | 24<br>0  | 17<br>0 | 10      | 11      | 6       | 2<br>0  | 3<br>0  | 0      | 0          | 124<br>0  |             |
| 0       | 0   | 0       | 0        | 0       | 0       | 0       | 0       | 0       | 0       | 0      | 0          | 0         |             |
| 0       | 0   | 0       | 0        | 0       | 0       | 0       | 0       | 0       | 0       | 0      | 0          | 0         | 19          |
| 0       | 0   | 0       | 0        | 0       | 0       | 0       | 0       | 0       | 0       | 0      | 0          | 0         |             |
| 87      | 89  | 97      | 330      | 194     | 126     | 96      | 136     | 72      | 39      | 28     | 27         | 1,798     | 2,200       |

#### Elko Co SO Arrests By Offense and Age

|  |        | 9 &  |     |        |    |        |        | Total <18 |        |     |        |        |
|--|--------|------|-----|--------|----|--------|--------|-----------|--------|-----|--------|--------|
| OFFENSE                                | SEX    | Ondo |     | 13-14  | 15 | 16     | 17     |           | 18     | 19  | 20     | 21     |
| Murder                                 | M<br>F | 0    | 0   | 0      | 0  | 0      | 0      | 0         | 0      | 0   | 0      | 0      |
| Walder                                 | M      | 0    | 0   | 0      | 0  | 0      | 0      | 0         | 0      | 0   | 0      | 0      |
| Manslaughter by Negligence             | F      | 0    | 0   | 0      | 0  | 0      | 0      | 0         | 0      | 0   | 0      | 0      |
| Forcible Rape                          | M<br>F | 0    | 0   | 0      | 0  | 0      | 0      | 0         | 0      | 0   | 0      | 0      |
| госые каре                             | M      | 0    | 0   | 0      | 0  | 0      | 0      | 0         | 0      | 0   | 0      | 0      |
| Robbery                                | F      | 0    | 0   | 0      | 0  | 0      | 0      | 0         | 0      | 0   | 0      | 0      |
| A                                      | M      | 0    | 0   | 0      | 0  | 0      | 0      | 0         | 0      | 0   | 0      | 1      |
| Aggravated Assault                     | F<br>M | 0    | 0   | 0      | 0  | 0      | 2      | 3         | 0      | 0   | 0      | 0      |
| Other Assaults                         | F      | 0    | 0   | 0      | 0  | 0      | 0      | 0         | 0      | 0   | 0      | 1      |
|  | М      | 0    | 0   | 1      | 1  | 1      | 0      | 3         | 1      | 0   | 0      | 0      |
| Burglary                               | F<br>M | 0    | 0   | 1      | 0  | 0      | 0      | 1         | 0      | 0   | 0      | 0      |
| LarcenyTheft                           | F      | 0    | 0   | 0      | 0  | 1      | 1      | 2         | 0      | 0   | 0      | 1<br>0 |
| zaroony man                            | М      | 0    | 0   | 0      | 0  | 0      | 1      | 1         | 1      | 0   | 0      | 0      |
| Motor Vehicle Theft                    | F      | 0    | 0   | 0      | 0  | 0      | 0      | 0         | 1      | 0   | 0      | 0      |
| Aroon                                  | М      | 0    | 0   | 0      | 0  | 0      | 0      | 0         | 0      | 0   | 0      | 0      |
| Arson                                  | F<br>M | 0    | 0   | 0      | 0  | 0      | 0      | 0         | 0      | 0   | 0      | 0      |
| Forgery & Counterfeiting               | F      | 0    | 0   | 0      | 0  | 0      | 0      | 0         | 0      | 0   | 0      | 0      |
|  | М      | 0    | 0   | 0      | 0  | 0      | 0      | 0         | 0      | 0   | 0      | 0      |
| Fraud                                  | F<br>M | 0    | 0   | 0      | 0  | 0      | 0      | 0         | 0      | 0   | 0      | 0      |
| Embezzlement                           | F      | 0    | 0   | 0      | 0  | 0      | 0      | 0         | 0      | 0   | 0      | 0      |
|  | М      | 0    | 0   | 0      | 1  | 0      | 0      | 1         | 0      | 0   | 0      | 0      |
| Stolen Property-Buy, Possess, Receive  | F      | 0    | 0   | 0      | 0  | 0      | 0      | 0         | 0      | 0   | 0      | 0      |
| Vandalism                              | M<br>F | 0    | 1 0 | 0      | 0  | 0      | 0      | 1 0       | 0      | 0   | 0      | 0      |
| varidalistii                           | M      | 0    | 0   | 0      | 0  | 0      | 0      | 0         | 0      | 0   | 0      | 0      |
| Weapons-carrying, possession, etc      | F      | 0    | 0   | 0      | 0  | 0      | 0      | 0         | 0      | 0   | 0      | 0      |
|  | М      | 0    | 0   | 0      | 0  | 0      | 0      | 0         | 0      | 0   | 0      | 0      |
| Prostitution & Commercialized Vice     | F<br>M | 0    | 0   | 0      | 0  | 0      | 0      | 0         | 0      | 0   | 0      | 0      |
| Other Sex Offenses                     | F      | 0    | 0   | 0      | 0  | 0      | 0      | 0         | 0      | 0   | 0      | 0      |
|  | М      | 0    | 0   | 0      | 0  | 2      | 0      | 2         | 0      | 2   | 2      | 3      |
| Drug Abuse Violations                  | F      | 0    | 0   | 0      | 0  | 0      | 0      | 0         | 0      | 0   | 0      | 0      |
| Gambling                               | M<br>F | 0    | 0   | 0      | 0  | 0      | 0      | 0         | 0      | 0   | 0      | 0      |
| Carribining                            | М      | 0    | 0   | 1      | 0  | 0      | 1      | 2         | 0      | 1   | 0      | 0      |
| Offenses Against Family & Children     | F      | 0    | 1   | 0      | 0  | 0      | 0      | 1         | 0      | 0   | 0      | 0      |
| Delice He level e left e con           | M      | 0    | 0   | 0      | 0  | 1      | 0      | 1         | 2      | 0   | 1      | 0      |
| Driving Under the Influence            | F<br>M | 0    | 0   | 0      | 0  | 2      | 3      | 0         | 3      | 0   | 7      | 0      |
| Liquor Laws                            | F      | 0    | 0   | 0      | 2  | 0      | 0      | 2         | 2      | 0   | 1      | 0      |
|  | M      | 0    | 0   | 0      | 0  | 0      | 1      | 1         | 1      | 2   | 1      | 0      |
| Drunkeness                             | F<br>M | 0    | 0   | 0      | 0  | 2      | 0      | 1 2       | 0      | 0   | 0      | 0      |
| Disorderly Conduct                     | F      | 0    | 1   | 0      | 0  | 0      | 0      | 1         | 0      | 1   | 0      | 0      |
|  | М      | 0    | 0   | 0      | 0  | 0      | 0      | 0         | 0      | 0   | 0      | 0      |
| Vagrancy                               | F      | 0    | 0   | 0      | 0  | 0      | 0      | 0         | 0      | 0   | 0      | 0      |
| All Other Offenses (except Traffic)    | M<br>F | 0    | 0   | 1<br>1 | 2  | 0<br>1 | 4<br>1 | 7<br>4    | 7<br>1 | 1 2 | 5<br>1 | 3      |
| 7 iii Otiloi Otionoco (except Hamo)    | M      | 0    | 0   | 0      | 0  | 0      | 0      | 0         | 0      | 0   | 0      | 0      |
| Suspicion                              | F      | 0    | 0   | 0      | 0  | 0      | 0      | 0         | 0      | 0   | 0      | 0      |
| Ouriform and Latterine Late Walter     | М      | 0    | 0   | 0      | 0  | 0      | 0      | 0         | 0      | 0   | 0      | 0      |
| Curfew and Loitering Law Violations    | F<br>M | 0    | 0   | 0      | 0  | 0      | 0      | 2 2       | 0      | 0   | 0      | 0      |
| Runaway                                | F      | 0    | 0   | 1      | 2  | 0      | 0      | 3         | 0      | 0   | 0      | 0      |
| GRAND TOTAL                            |        | 0    | 4   | 10     | 11 | 10     | 17     | 52        | 20     | 11  | 18     | 11     |
| **Arrest Data for Wells PD is included |        |      |     | -      |    | -      |        |           |        |     | -      |        |

<sup>\*\*</sup>Arrest Data for Wells PD is included.

<sup>\*</sup>The criminal statistics within this publication are only those criminal statistics reported to the Uniform Crime Reporting Program by the participating law enforcement agencies.

### Elko Co SO Arrests By Offense and Age

| 22     | 23 | 24     | 25-29  | 30-34  | 35-39  | 40-44  | 45-49  | 50-54  | 55-59 | 60-64 | over<br>64 | Total >18 | Grand Total |
|--------|----|--------|--------|--------|--------|--------|--------|--------|-------|-------|------------|-----------|-------------|
| 0<br>0 | 0  | 0<br>0 | 0      | 0<br>0 | 0<br>0 | 0<br>0 | 0      | 0      | 0     | 0     | 0<br>0     | 0         | 0           |
| 0      | 0  | 0      | 0      | 0      | 0      | 0      | 0      | 0      | 0     | 0     | 0          | 0         | 0           |
| 0      | 0  | 0      | 0      | 0      | 0      | 0      | 0      | 0      | 0     | 0     | 0          | 0         | 0           |
| 0      | 0  | 0      | 0      | 0      | 0      | 0      | 0      | 0      | 0     | 0     | 0          | 0         | 0           |
| 0<br>1 | 0  | 0      | 0      | 0      | 0      | 0      | 0      | 0      | 0     | 0     | 0          | 0 4       | 0           |
| 0      | 0  | 0      | 0      | 0      | 1      | 0      | 0      | 0      | 0     | 0     | 0          | 1         | 1           |
| 0      | 1  | 0      | 2      | 2      | 3<br>0 | 1      | 0<br>2 | 0      | 0     | 0     | 0          | 12<br>4   | 15<br>4     |
| 0      | 0  | 0      | 0      | 0      | 0      | 0      | 0      | 0      | 0     | 0     | 0          | 1 0       | 4           |
| 0      | 0  | 0      | 0      | 0      | 0      | 0      | 0 2    | 0      | 0     | 0     | 0          | 1 2       | 2 4         |
| 0      | 0  | 0      | 0      | 0      | 0      | 0      | 0      | 0      | 0     | 0     | 1          | 2         | 3           |
| 0      | 0  | 0      | 0      | 0      | 0      | 0      | 0      | 0      | 0     | 0     | 0          | 0         | 0           |
| 0      | 0  | 0      | 0      | 0      | 0      | 0      | 0      | 0      | 0     | 0     | 0          | 0         | 0           |
| 0      | 0  | 0      | 0      | 0      | 0      | 0      | 0      | 0      | 0     | 0     | 0          | 0         | 0           |
| 0      | 0  | 0      | 0      | 0      | 0      | 0      | 0      | 0      | 0     | 0     | 0          | 0         | 0           |
| 0      | 0  | 0      | 0      | 0      | 0<br>1 | 0      | 0      | 0      | 0     | 0     | 0          | 0         | 0           |
| 0      | 0  | 0      | 1 0    | 0      | 0      | 2      | 0      | 0      | 0     | 0     | 0          | 3         | 4           |
| 0      | 0  | 0      | 0      | 0      | 0      | 2      | 0      | 0      | 0     | 0     | 0          | 2         | 3           |
| 0      | 0  | 0      | 1      | 0      | 0      | 1      | 0      | 0      | 0     | 0     | 0          | 2         | 2           |
| 0      | 0  | 0      | 0      | 0      | 0      | 0      | 0      | 0      | 0     | 0     | 0          | 0         | 0           |
| 0      | 0  | 0      | 0      | 0      | 0      | 0      | 0      | 0      | 0     | 0     | 0          | 0         | 0           |
| 0      | 0  | 1      | 0      | 0      | 0      | 0      | 0      | 0      | 0     | 0     | 0          | 0         | 0           |
| 0      | 3  | 3      | 5<br>1 | 7<br>1 | 2      | 4<br>0 | 2      | 1<br>0 | 3     | 0     | 1<br>0     | 38<br>3   | 40          |
| 0      | 0  | 0      | 0      | 0      | 0      | 0      | 0      | 0      | 0     | 0     | 0          | 0         | 0           |
| 0      | 1  | 0      | 6      | 1      | 4      | 2      | 1      | 0      | 1     | 0     | 1          | 18        | 20          |
| 2      | 0  | 7      | 6      | 8      | 0      | 2      | 9      | 3      | 2     | 1     | 0          | 3<br>55   | 56          |
| 0<br>1 | 0  | 0      | 2      | 2      | 4<br>0 | 0      | 1 0    | 3      | 1 0   | 0     | 0          | 13<br>16  | 13<br>24    |
| 0      | 0  | 0      | 0      | 1      | 0      | 0      | 0      | 0      | 0     | 0     | 0          | 4 8       | 6           |
| 0      | 0  | 0      | 0      | 0      | 0      | 0      | 0      | 0      | 0     | 0     | 0          | 0         | 1           |
| 0      | 1  | 2      | 0 2    | 2      | 1 0    | 2      | 2      | 1<br>0 | 0     | 0     | 0          | 11<br>4   | 13<br>5     |
| 0      | 0  | 0      | 0      | 0      | 0      | 0      | 0      | 0      | 0     | 0     | 0          | 0         | 0           |
| 3      | 2  | 1      | 12     | 4      | 7      | 6      | 7      | 4      | 2     | 0     | 5          | 69        | 76          |
| 1      | 0  | 0      | 0      | 0      | 0      | 0      | 0      | 0      | 0     | 0     | 0          | 19<br>0   | 23<br>0     |
| 0      | 0  | 0      | 0      | 0      | 0      | 0      | 0      | 0      | 0     | 0     | 0          | 0         | 0           |
| 0      | 0  | 0      | 0      | 0      | 0      | 0      | 0      | 0      | 0     | 0     | 0          | 0         | 2           |
| 0      | 0  | 0<br>0 | 0      | 0      | 0      | 0<br>0 | 0      | 0      | 0     | 0     | 0          | 0         | 3           |
| 10     | 10 | 17     | 42     | 33     | 35     | 23     | 30     | 15     | 11    | 1     | 13         | 300       | 352         |

#### Elko PD Arrests By Offense and Age

| OFFENSE                               | SEX    | 9 &<br>Under | 10-12  | 13-14   | 15     | 16     | 17     | Total <18 | 18      | 19     | 20      | 21      |
|---------------------------------------|--------|--------------|--------|---------|--------|--------|--------|-----------|---------|--------|---------|---------|
| Murder                                | M<br>F | 0            | 0      | 0<br>0  | 0      | 0      | 0<br>0 | 0         | 0       | 0      | 0       | 0       |
|                                       | М      | 0            | 0      | 0       | 0      | 0      | 0      | 0         | 0       | 0      | 0       | 0       |
| Manslaughter by Negligence            | F<br>M | 0            | 0      | 0       | 0      | 0      | 0      | 0         | 0       | 0      | 0       | 0       |
| Forcible Rape                         | F      | 0            | 0      | 0       | 0      | 0      | 0      | 0         | 0       | 0      | 0       | 0       |
| Bobbon                                | M<br>F | 0            | 0      | 1<br>0  | 0      | 0      | 0      | 1<br>0    | 0       | 0      | 0       | 0       |
| Robbery                               | M      | 0            | 0      | 0       | 0      | 0      | 0      | 0         | 1       | 0      | 0       | 1       |
| Aggravated Assault                    | F      | 0            | 0      | 0       | 0      | 0      | 0      | 0         | 0       | 0      | 0       | 0       |
| Other Assaults                        | M<br>F | 0            | 1 0    | 0       | 0      | 3      | 0<br>1 | 4<br>1    | 1<br>0  | 3      | 0<br>1  | 2       |
|                                       | М      | 0            | 0      | 1       | 3      | 2      | 1      | 7         | 4       | 1      | 4       | 1       |
| Burglary                              | F<br>M | 0            | 0      | 0       | 0      | 0<br>5 | 2      | 18        | 0       | 1      | 0       | 3       |
| LarcenyTheft                          | F      | 0            | 1      | 6       | 5      | 5      | 5      | 22        | 3       | 3      | 3       | 1       |
| Marco Voltable The 6                  | М      | 0            | 0      | 0       | 0      | 1      | 0      | 1         | 0       | 0      | 0       | 0       |
| Motor Vehicle Theft                   | F<br>M | 0            | 0      | 0       | 0      | 0      | 0      | 0         | 0       | 0      | 0       | 0       |
| Arson                                 | F      | 0            | 0      | 0       | 0      | 0      | 0      | 0         | 0       | 0      | 0       | 0       |
| Forgery & Counterfeiting              | M<br>F | 0            | 0      | 0       | 0      | 0      | 0      | 0         | 1 0     | 0      | 0       | 2       |
| 1 orgery & Counterreiting             | M      | 0            | 0      | 0       | 0      | 0      | 0      | 0         | 0       | 0      | 0       | 0       |
| Fraud                                 | F      | 0            | 0      | 1       | 2      | 0      | 0      | 3         | 0       | 0      | 1       | 1       |
| Embezzlement                          | M<br>F | 0            | 0      | 0       | 0      | 0      | 0      | 0         | 0       | 0      | 0       | 0       |
|                                       | М      | 0            | 0      | 0       | 0      | 0      | 0      | 0         | 1       | 0      | 0       | 0       |
| Stolen Property-Buy, Possess, Receive | F<br>M | 0            | 0      | 0       | 0      | 0      | 0      | 3         | 0       | 0      | 0       | 0       |
| Vandalism                             | F      | 0            | 0      | 0       | 0      | 0      | 0      | 0         | 0       | 0      | 0       | 0       |
|                                       | M      | 0            | 0      | 0       | 0      | 0      | 1      | 1         | 0       | 0      | 0       | 0       |
| Weapons-carrying, possession, etc     | F<br>M | 0            | 0      | 0       | 0      | 0      | 0      | 0         | 0       | 0      | 0       | 0       |
| Prostitution & Commercialized Vice    | F      | 0            | 0      | 0       | 0      | 0      | 0      | 0         | 0       | 0      | 0       | 0       |
| Other Sex Offenses                    | M<br>F | 0            | 0      | 0       | 0      | 0      | 0      | 0         | 0       | 1      | 0       | 0       |
| Other dex diferises                   | M      | 0            | 0      | 0       | 2      | 1      | 3      | 6         | 2       | 8      | 1       | 2       |
| Drug Abuse Violations                 | F      | 0            | 0      | 0       | 0      | 1      | 1      | 2         | 1       | 0      | 0       | 0       |
| Gambling                              | M<br>F | 0            | 0      | 0       | 0      | 0      | 0      | 0         | 0       | 0      | 0       | 0       |
|                                       | М      | 0            | 0      | 1       | 0      | 0      | 0      | 1         | 0       | 0      | 0       | 0       |
| Offenses Against Family & Children    | F<br>M | 0            | 0      | 0       | 0      | 3      | 0      | 0         | 3       | 0      | 0       | 10      |
| Driving Under the Influence           | F      | 0            | 0      | 0       | 0      | 0      | 0      | 0         | 0       | 0      | 2       | 4       |
| Liquor Laws                           | M<br>F | 0            | 0      | 2       | 1      | 2      | 13     | 18<br>12  | 27<br>6 | 28     | 27<br>9 | 2       |
| Liquoi Laws                           | M      | 0            | 0      | 3       | 0      | 0      | 5<br>0 | 0         | 0       | 12     | 0       | 0       |
| Drunkeness                            | F      | 0            | 0      | 0       | 0      | 0      | 0      | 0         | 0       | 0      | 0       | 0       |
| Disorderly Conduct                    | M<br>F | 0            | 0      | 0       | 0<br>2 | 1<br>1 | 0      | 1<br>4    | 0       | 0      | 1<br>0  | 3       |
|                                       | М      | 0            | 0      | 0       | 0      | 0      | 0      | 0         | 0       | 0      | 0       | 0       |
| Vagrancy                              | F<br>M | 0            | 0 4    | 0       | 0      | 0<br>5 | 0      | 14        | 7       | 17     | 0<br>13 | 0<br>15 |
| All Other Offenses (except Traffic)   | F      | 0            | 0      | 3       | 2      | 0      | 2      | 7         | 1       | 2      | 2       | 3       |
| Supplicion                            | М      | 0            | 0      | 0       | 0      | 0      | 0      | 0         | 0       | 0      | 0       | 0       |
| Suspicion                             | F<br>M | 0            | 0      | 0<br>5  | 0      | 0<br>5 | 0      | 11        | 0       | 0      | 0       | 0       |
| Curfew and Loitering Law Violations   | F      | 0            | 0      | 0       | 3      | 3      | 0      | 6         | 0       | 0      | 0       | 0       |
| Runaway                               | M<br>F | 0            | 1<br>0 | 15<br>8 | 7<br>5 | 2<br>1 | 2<br>2 | 27<br>16  | 0<br>0  | 0<br>0 | 0       | 0       |
| GRAND TOTAL                           |        | 0            | 13     | 48      | 40     | 44     | 47     | 192       | 59      | 82     | 68      | 51      |

<sup>\*</sup>The criminal statistics within this publication are only those criminal statistics reported to the Uniform Crime Reporting Program by the participating law enforcement agencies.

### **Elko PD Arrests By Offense and Age**

| 22      | 23      | 24      | 25-29   | 30-34   | 35-39   | 40-44   | 45-49   | 50-54   | 55-59   | 60-64  | over<br>64 | Total >18 | Grand Total |
|---------|---------|---------|---------|---------|---------|---------|---------|---------|---------|--------|------------|-----------|-------------|
| 0       | 0       | 0       | 0       | 0       | 0       | 0       | 0       | 0       | 0       | 0      | 0          | 0         | 0           |
| 0       | 0       | 0       | 0       | 0       | 0       | 0       | 0       | 0       | 0       | 0      | 0          | 0         | 0           |
| 0       | 0       | 0       | 0       | 0       | 1       | 0       | 0       | 0       | 0       | 0      | 0          | 1         | 0           |
| 0       | 0       | 0       | 0       | 0       | 0       | 0       | 0       | 0       | 0       | 0      | 0          | 0<br>5    | 0<br>6      |
| 0       | 0       | 0       | 0       | 0       | 0       | 0       | 0       | 0       | 0       | 0      | 0          | 0         | 0           |
| 0       | 1<br>1  | 1<br>1  | 7       | 4<br>0  | 1 0     | 0<br>1  | 1       | 1       | 1       | 0<br>1 | 0          | 19<br>5   | 19<br>5     |
| 2 2     | 4<br>0  | 5<br>2  | 13<br>4 | 11<br>2 | 7<br>2  | 7<br>1  | 7       | 1 2     | 2       | 0      | 0          | 65<br>19  | 69<br>20    |
| 0       | 0       | 0       | 2       | 2       | 1       | 0       | 2       | 1       | 0       | 0      | 0          | 18        | 25          |
| 1       | 0       | 0       | 0 2     | 2       | 0       | 0       | 3       | 1       | 0       | 0      | 0          | 6<br>25   | 43          |
| 1       | 2       | 1       | 4       | 4       | 1       | 0       | 1       | 1       | 0       | 0      | 0          | 25        | 47          |
| 0       | 0       | 0       | 0       | 0       | 0       | 0       | 0       | 0       | 0       | 0<br>0 | 0          | 0         | 1 0         |
| 0       | 0       | 0       | 0       | 0       | 0       | 0       | 0       | 0       | 0       | 0      | 0          | 1 0       | 1<br>0      |
| 0       | 0       | 1       | 3       | 1       | 1       | 0       | 0       | 0       | 0       | 0      | 0          | 9         | 9           |
| 1       | 0       | 0       | 1       | 3       | 1       | 0       | 1       | 0       | 0       | 0      | 0          | 3<br>8    | 3<br>8      |
| 0       | 0       | 0       | 0       | 1 0     | 1 0     | 0       | 0       | 0       | 0       | 0      | 0          | 4<br>0    | 7           |
| 0       | 0       | 0       | 0       | 0       | 0       | 0       | 0       | 0       | 0       | 0      | 0          | 0         | 0           |
| 2       | 0       | 0<br>1  | 0       | 1<br>0  | 1 0     | 2       | 0       | 0       | 0       | 0      | 0          | 7<br>1    | 7<br>1      |
| 2 0     | 1<br>0  | 0       | 1       | 0       | 0       | 2       | 0       | 0       | 0       | 0      | 0          | 8<br>5    | 11<br>5     |
| 0       | 0       | 0       | 1       | 1       | 0       | 0       | 0       | 1       | 1       | 0      | 0          | 4         | 5           |
| 0       | 0       | 0       | 0       | 0       | 0       | 0       | 0       | 0       | 0       | 0      | 0          | 0         | 0           |
| 0       | 0       | 0       | 0       | 0       | 0       | 0       | 0       | 0       | 0       | 0      | 0          | 0 2       | 0 2         |
| 0       | 0       | 0       | 0       | 0       | 0       | 0       | 0       | 0       | 0       | 0      | 0          | 0         | 0           |
| 1       | 1<br>1  | 1<br>1  | 10<br>3 | 4<br>0  | 4       | 1<br>2  | 2       | 1       | 0       | 0      | 0          | 38<br>15  | 44<br>17    |
| 0       | 0       | 0       | 0       | 0       | 0       | 0       | 0       | 0       | 0       | 0      | 0          | 0         | 0           |
| 1       | 0       | 0       | 0       | 1       | 0       | 0       | 0       | 0       | 0       | 0      | 0          | 3         | 0 4         |
| 2       | 0<br>5  | 0       | 0<br>21 | 13      | 13      | 7       | 0<br>6  | 7       | 0       | 0      | 0          | 101       | 5<br>101    |
| 0       | 2       | 0       | 3       | 5       | 3       | 3       | 3       | 0       | 0       | 2      | 0          | 27        | 27          |
| 0       | 0       | 0       | 1       | 0<br>1  | 0       | 0       | 0       | 0       | 0       | 0      | 0          | 85<br>30  | 103<br>42   |
| 0       | 1<br>0  | 0       | 0       | 0       | 1 0     | 2       | 3<br>0  | 0       | 1 0     | 1<br>0 | 0          | 9         | 9           |
| 3       | 1       | 2       | 11      | 2       | 4       | 1       | 4       | 2       | 1       | 0      | 0          | 35        | 36          |
| 0       | 0       | 0       | 0       | 0       | 0       | 0       | 0       | 0       | 0       | 0      | 0          | 8         | 12<br>0     |
| 0<br>18 | 0<br>12 | 0<br>22 | 0<br>53 | 0<br>41 | 0<br>24 | 0<br>27 | 0<br>14 | 0<br>18 | 0<br>10 | 0      | 0          | 0<br>294  | 308         |
| 4       | 5       | 8       | 21      | 13      | 10      | 8       | 16      | 0       | 8       | 2      | 0          | 103       | 110         |
| 0       | 0       | 0       | 0       | 0       | 0       | 0       | 0       | 0       | 0       | 0      | 0          | 0         | 0           |
| 0       | 0       | 0       | 0       | 0       | 0       | 0       | 0       | 0       | 0       | 0      | 0          | 0         | 11          |
| 0       | 0       | 0       | 0       | 0       | 0       | 0       | 0       | 0       | 0       | 0      | 0          | 0         | 6<br>27     |
| 0       | 0       | 0       | 0       | 0       | 0       | 0       | 0       | 0       | 0       | 0      | 0          | 0         | 16          |
| 41      | 41      | 53      | 171     | 117     | 84      | 68      | 73      | 40      | 29      | 12     | 1          | 990       | 1182        |

#### **Esmeralda SO Arrests By Offense and Age**

| OFFENSE                               | SEX    | 9 &<br>Under | 10 -12 | 13-14 | 15     | 16 | 17 | Total <18 | 18 | 19     | 20 | 21 |
|---------------------------------------|--------|--------------|--------|-------|--------|----|----|-----------|----|--------|----|----|
| Murder                                | M<br>F | 0            | 0      | 0     | 0      | 0  | 0  | 0         | 0  | 0      | 0  | 0  |
|                                       | М      | 0            | 0      | 0     | 0      | 0  | 0  | 0         | 0  | 0      | 0  | 0  |
| Manslaughter by Negligence            | F<br>M | 0            | 0      | 0     | 0      | 0  | 0  | 0         | 0  | 0      | 0  | 0  |
| Forcible Rape                         | F<br>M | 0            | 0      | 0     | 0      | 0  | 0  | 0         | 0  | 0      | 0  | 0  |
| Robbery                               | F      | 0            | 0      | 0     | 0      | 0  | 0  | 0         | 0  | 0<br>0 | 0  | 0  |
| Aggravated Assault                    | M<br>F | 0            | 0      | 0     | 0      | 0  | 0  | 0         | 0  | 0      | 0  | 0  |
|                                       | М      | 0            | 0      | 0     | 0      | 0  | 0  | 0         | 0  | 0      | 0  | 0  |
| Other Assaults                        | F<br>M | 0            | 0      | 0     | 0      | 0  | 0  | 0         | 0  | 0      | 0  | 0  |
| Burglary                              | F      | 0            | 0      | 0     | 0      | 0  | 0  | 0         | 0  | 0      | 0  | 0  |
| LarcenyTheft                          | M<br>F | 0            | 0      | 0     | 0      | 0  | 0  | 0         | 0  | 0      | 0  | 0  |
|                                       | М      | 0            | 0      | 0     | 0      | 0  | 0  | 0         | 0  | 0      | 0  | 0  |
| Motor Vehicle Theft                   | F<br>M | 0            | 0      | 0     | 0      | 0  | 0  | 0         | 0  | 0      | 0  | 0  |
| Arson                                 | F      | 0            | 0      | 0     | 0      | 0  | 0  | 0         | 0  | 0      | 0  | 0  |
| Forgery & Counterfeiting              | M<br>F | 0            | 0      | 0     | 0      | 0  | 0  | 0         | 0  | 0      | 0  | 0  |
|                                       | М      | 0            | 0      | 0     | 0      | 0  | 0  | 0         | 0  | 0      | 0  | 0  |
| Fraud                                 | F<br>M | 0            | 0      | 0     | 0      | 0  | 0  | 0         | 0  | 0      | 0  | 0  |
| Embezzlement                          | F      | 0            | 0      | 0     | 0      | 0  | 0  | 0         | 0  | 0      | 0  | 0  |
| Stolen Property-Buy, Possess, Receive | M<br>F | 0            | 0      | 0     | 0<br>0 | 0  | 0  | 0         | 0  | 0<br>0 | 0  | 0  |
| Vandalism                             | M<br>F | 0            | 0      | 0     | 0<br>0 | 0  | 0  | 0         | 0  | 0      | 0  | 0  |
| Validalisiii                          | M      | 0            | 0      | 0     | 0      | 0  | 0  | 0         | 0  | 0      | 0  | 0  |
| Weapons-carrying, possession, etc     | F<br>M | 0            | 0      | 0     | 0      | 0  | 0  | 0         | 0  | 0      | 0  | 0  |
| Prostitution & Commercialized Vice    | F      | 0            | 0      | 0     | 0      | 0  | 0  | 0         | 0  | 0      | 0  | 0  |
| Other Sex Offenses                    | M<br>F | 0            | 0      | 0     | 0      | 0  | 0  | 0         | 0  | 0      | 0  | 0  |
|                                       | М      | 0            | 0      | 0     | 0      | 0  | 0  | 0         | 0  | 0      | 0  | 0  |
| Drug Abuse Violations                 | F<br>M | 0            | 0      | 0     | 0      | 0  | 0  | 0         | 0  | 0      | 0  | 0  |
| Gambling                              | F      | 0            | 0      | 0     | 0      | 0  | 0  | 0         | 0  | 0      | 0  | 0  |
| Offenses Against Family & Children    | M<br>F | 0            | 0      | 0     | 0      | 0  | 0  | 0         | 0  | 0      | 0  | 0  |
|                                       | М      | 0            | 0      | 0     | 0      | 0  | 0  | 0         | 0  | 0      | 0  | 1  |
| Driving Under the Influence           | F<br>M | 0            | 0      | 0     | 0      | 0  | 0  | 0         | 0  | 0      | 0  | 0  |
| Liquor Laws                           | F<br>M | 0            | 0      | 0     | 0      | 0  | 0  | 0         | 0  | 0      | 0  | 0  |
| Drunkeness                            | F      | 0            | 0      | 0     | 0      | 0  | 0  | 0         | 0  | 0      | 0  | 0  |
| Disorderly Conduct                    | M<br>F | 0            | 0      | 0     | 0      | 0  | 0  | 0         | 0  | 0      | 0  | 0  |
| Disorderly Corrudot                   | М      | 0            | 0      | 0     | 0      | 0  | 0  | 0         | 0  | 0      | 0  | 0  |
| Vagrancy                              | F<br>M | 0            | 0      | 0     | 0      | 0  | 0  | 0         | 0  | 0      | 0  | 0  |
| All Other Offenses (except Traffic)   | F      | 0            | 0      | 0     | 0      | 0  | 0  | 0         | 0  | 0      | 0  | 1  |
| Suspicion                             | M<br>F | 0            | 0      | 0     | 0      | 0  | 0  | 0         | 0  | 0      | 0  | 0  |
|                                       | М      | 0            | 0      | 0     | 0      | 0  | 0  | 0         | 0  | 0      | 0  | 0  |
| Curfew and Loitering Law Violations   | F<br>M | 0            | 0      | 0     | 0      | 0  | 0  | 0         | 0  | 0      | 0  | 0  |
| Runaway                               | F      | 0            | 0      | 0     | 0      | 0  | 0  | 0         | 0  | 0      | 0  | 0  |
| GRAND TOTAL                           |        | 0            | 0      | 0     | 0      | 0  | 0  | 0         | 0  | 0      | 1  | 3  |

<sup>\*</sup>The criminal statistics within this publication are only those criminal statistics reported to the Uniform Crime Reporting Program by the participating law enforcement agencies.

### **Esmeralda SO Arrests By Offense and Age**

| 22 | 23 | 24 | 25-29 | 30-34 | 35-39  | 40-44  | 45-49  | 50-54  | 55-59  | 60-64 | over<br>64 | Total >18 | Grand Total |
|----|----|----|-------|-------|--------|--------|--------|--------|--------|-------|------------|-----------|-------------|
| 0  | 0  | 0  | 0     | 0     | 0      | 0      | 0      | 0      | 0      | 0     | 0          | 0         | 0           |
| 0  | 0  | 0  | 0     | 0     | 0      | 0      | 0      | 0      | 0      | 0     | 0          | 0         | 0           |
| 0  | 0  | 0  | 0     | 0     | 0      | 0      | 0      | 0      | 0      | 0     | 0          | 0         | 0           |
| 0  | 0  | 0  | 0     | 0     | 0      | 0      | 0      | 0      | 0      | 0     | 0          | 0         | 0           |
| 0  | 0  | 0  | 0     | 0     | 0      | 0      | 0      | 0      | 0      | 0     | 0          | 0         | 0           |
| 0  | 0  | 0  | 0     | 0     | 0      | 0      | 0      | 0      | 0      | 0     | 0          | 0         | 0           |
| 0  | 0  | 0  | 1 0   | 0     | 1      | 0      | 0      | 1<br>1 | 0      | 0     | 0          | 3<br>1    | 3<br>1      |
| 0  | 0  | 0  | 0     | 0     | 0      | 0      | 0      | 0      | 0      | 0     | 0          | 0         | 0           |
| 0  | 0  | 0  | 0     | 0     | 0      | 0      | 0      | 0      | 0      | 0     | 0          | 0         | 0           |
| 0  | 0  | 0  | 0     | 0     | 0      | 0      | 0      | 0      | 0      | 0     | 0          | 0         | 0           |
| 0  | 0  | 0  | 0     | 0     | 0      | 0      | 0      | 0      | 0      | 0     | 0          | 0         | 0           |
| 0  | 0  | 0  | 0     | 0     | 1      | 0      | 0      | 0      | 0      | 0     | 0          | 1<br>0    | 1 0         |
| 0  | 0  | 0  | 0     | 0     | 0      | 0      | 0      | 0      | 0      | 0     | 0          | 0         | 0           |
| 0  | 0  | 0  | 0     | 0     | 0      | 0      | 0      | 0      | 0      | 0     | 0          | 0         | 0           |
| 0  | 0  | 0  | 0     | 0     | 0      | 0      | 0      | 0      | 0      | 0     | 0          | 0         | 0           |
| 0  | 0  | 0  | 0     | 0     | 0      | 0      | 0      | 0      | 0      | 0     | 0          | 0 2       | 0           |
| 0  | 0  | 0  | 0     | 0     | 0      | 0      | 1<br>0 | 1<br>0 | 0      | 0     | 0          | 0         | 2 0         |
| 0  | 0  | 0  | 0     | 1     | 0      | 0      | 0      | 0      | 0      | 0     | 0          | 1<br>0    | 1<br>0      |
| 0  | 0  | 0  | 0     | 0     | 0      | 0      | 0      | 0      | 0      | 0     | 0          | 0         | 0           |
| 0  | 0  | 0  | 0     | 0     | 0      | 0      | 0      | 0      | 0      | 0     | 0          | 0         | 0           |
| 0  | 0  | 0  | 0     | 0     | 0      | 0      | 0      | 0      | 0      | 0     | 0          | 0         | 0           |
| 0  | 0  | 0  | 0     | 0     | 0      | 0      | 0      | 0      | 0      | 0     | 0          | 0         | 0           |
| 0  | 0  | 0  | 2     | 0     | 0      | 1<br>0 | 1<br>1 | 0      | 1<br>0 | 0     | 0          | 5<br>1    | 5<br>1      |
| 0  | 0  | 0  | 0     | 0     | 0      | 0      | 0      | 0      | 0      | 0     | 0          | 0         | 0           |
| 0  | 0  | 0  | 0     | 0     | 0      | 0      | 0      | 0      | 0      | 0     | 0          | 0         | 0           |
| 0  | 0  | 0  | 0     | 0     | 0      | 0      | 0      | 0      | 0      | 0     | 0          | 9         | 0<br>9      |
| 0  | 0  | 0  | 0     | 0     | 0      | 0      | 0      | 1      | 0      | 0     | 0          | 1         | 1           |
| 0  | 0  | 0  | 0     | 0     | 0      | 0      | 0      | 0      | 0      | 0     | 0          | 0         | 0           |
| 0  | 0  | 0  | 0     | 0     | 0      | 0      | 0      | 0      | 0      | 0     | 0          | 0         | 0<br>0      |
| 0  | 0  | 0  | 0     | 0     | 0      | 0      | 0      | 0      | 0      | 0     | 0          | 0         | 0           |
| 0  | 0  | 0  | 0     | 0     | 0      | 0      | 0      | 0      | 0      | 0     | 0          | 0         | 0           |
| 0  | 0  | 0  | 0     | 0     | 0      | 0      | 0      | 0      | 0      | 0     | 0          | 0         | 0           |
| 1  | 0  | 0  | 0     | 0     | 1<br>0 | 0      | 0      | 0      | 0      | 0     | 0          | 4<br>2    | 4 2         |
| 0  | 0  | 0  | 0     | 0     | 0      | 0      | 0      | 0      | 0      | 0     | 0          | 0         | 0           |
| 0  | 0  | 0  | 0     | 0     | 0      | 0      | 0      | 0      | 0      | 0     | 0          | 0         | 0           |
| 0  | 0  | 0  | 0     | 0     | 0      | 0      | 0      | 0      | 0      | 0     | 0          | 0         | 0           |
| 0  | 0  | 0  | 0     | 0     | 0      | 0      | 0      | 0      | 0      | 0     | 0          | 0         | 0           |
| 2  | 0  | 1  | 4     | 3     | 4      | 2      | 5      | 4      | 2      | 0     | 0          | 31        | 31          |

### **Eureka Co SO Arrests By Offense and Age**

| OFFENSE                               | SEY    | 9 &        | 10 -12 | 12-14  | 15  | 16     | 17     | Total <18 | 18     | 19     | 20     | 21     |
|---------------------------------------|--------|------------|--------|--------|-----|--------|--------|-----------|--------|--------|--------|--------|
| OFFERSE                               | M      | Under<br>0 | 0      | 0      | 0   | 0      | 0      | 0         | 0      | 0      | 0      | 0      |
| Murder                                | F<br>M | 0          | 0      | 0      | 0   | 0      | 0      | 0         | 0      | 0      | 0      | 0      |
| Manslaughter by Negligence            | F      | 0          | 0      | 0      | 0   | 0      | 0      | 0         | 0      | 0      | 0      | 0      |
| Foreible Rope                         | M<br>F | 0          | 0      | 0      | 0   | 0      | 0      | 0         | 0      | 0      | 0      | 0      |
| Forcible Rape                         | M      | 0          | 0      | 0      | 0   | 0      | 0      | 0         | 0      | 0      | 0      | 0      |
| Robbery                               | F      | 0          | 0      | 0      | 0   | 0      | 0      | 0         | 0      | 0      | 0      | 0      |
| Aggravated Assault                    | M<br>F | 0          | 0      | 0      | 0   | 0      | 0      | 0         | 0      | 0      | 0      | 0      |
| Other Associate                       | М      | 0          | 0      | 0      | 0   | 0      | 0      | 0         | 0      | 0      | 0      | 0      |
| Other Assaults                        | F<br>M | 0          | 0      | 0      | 0   | 0      | 0      | 0         | 0      | 0      | 0      | 0      |
| Burglary                              | F      | 0          | 0      | 0      | 0   | 0      | 0      | 0         | 0      | 0      | 0      | 0      |
| LarcenyTheft                          | M<br>F | 0          | 0      | 0<br>1 | 0   | 0      | 1<br>0 | 1<br>2    | 0      | 0      | 0      | 0      |
| ,                                     | М      | 0          | 0      | 0      | 0   | 0      | 0      | 0         | 0      | 0      | 0      | 0      |
| Motor Vehicle Theft                   | F<br>M | 0          | 0      | 0      | 0   | 0      | 0      | 0         | 0      | 0      | 0      | 0      |
| Arson                                 | F      | 0          | 0      | 0      | 0   | 0      | 0      | 0         | 0      | 0      | 0      | 0      |
| Forgery & Counterfeiting              | M<br>F | 0          | 0      | 0      | 0   | 0      | 0      | 0         | 0      | 0      | 0      | 0      |
| r organy & counterrolling             | M      | 0          | 0      | 0      | 0   | 0      | 0      | 0         | 0      | 0      | 0      | 0      |
| Fraud                                 | F<br>M | 0          | 0      | 0      | 0   | 0      | 0      | 0         | 0      | 0      | 0      | 0      |
| Embezzlement                          | F      | 0          | 0      | 0      | 0   | 0      | 0      | 0         | 0      | 0      | 0      | 0      |
| Stolen Property-Buy, Possess, Receive | M<br>F | 0          | 0      | 0      | 0   | 0      | 0      | 0         | 0      | 0      | 0      | 0      |
| Cloler Froperty-Buy, Fossess, Necelve | M      | 0          | 0      | 0      | 0   | 0      | 0      | 0         | 0      | 0      | 0      | 0      |
| Vandalism                             | F<br>M | 0          | 0      | 0      | 0   | 0      | 0      | 0         | 0      | 0      | 0      | 0      |
| Weapons-carrying, possession, etc     | F      | 0          | 0      | 0      | 0   | 0      | 0      | 0         | 0      | 0      | 0      | 0      |
| Dragtitution 9 Commorpialized Vice    | М      | 0          | 0      | 0      | 0   | 0      | 0      | 0         | 0      | 0      | 0      | 0      |
| Prostitution & Commercialized Vice    | F<br>M | 0          | 0      | 0      | 0   | 0      | 0      | 0         | 0      | 0      | 0      | 0      |
| Other Sex Offenses                    | F      | 0          | 0      | 0      | 0   | 0      | 0      | 0         | 0      | 0      | 0      | 0      |
| Drug Abuse Violations                 | M<br>F | 0          | 0      | 0      | 1 0 | 1<br>0 | 1<br>0 | 3         | 0      | 0      | 0      | 0      |
|                                       | М      | 0          | 0      | 0      | 0   | 0      | 0      | 0         | 0      | 0      | 0      | 0      |
| Gambling                              | F<br>M | 0          | 0      | 0      | 0   | 0      | 0      | 0         | 0      | 0      | 0      | 0      |
| Offenses Against Family & Children    | F      | 0          | 0      | 0      | 0   | 0      | 0      | 0         | 0      | 0      | 0      | 0      |
| Driving Under the Influence           | M<br>F | 0          | 0      | 0      | 0   | 0      | 0      | 0         | 0      | 0<br>1 | 0      | 1<br>0 |
|                                       | М      | 0          | 0      | 0      | 0   | 0      | 0      | 0         | 0      | 0      | 1      | 0      |
| Liquor Laws                           | F<br>M | 0          | 0      | 0      | 0   | 0      | 0      | 0         | 0      | 0      | 0      | 0      |
| Drunkeness                            | F      | 0          | 0      | 0      | 0   | 0      | 0      | 0         | 0      | 0      | 0      | 0      |
| Disorderly Conduct                    | M<br>F | 0          | 0      | 0      | 0   | 0      | 0      | 0         | 0      | 0      | 0      | 0      |
|                                       | М      | 0          | 0      | 0      | 0   | 0      | 0      | 0         | 0      | 0      | 0      | 0      |
| Vagrancy                              | F<br>M | 0          | 0      | 0      | 0   | 0      | 0      | 0         | 0      | 0      | 0      | 0      |
| All Other Offenses (except Traffic)   | F      | 0          | 0      | 0      | 0   | 0      | 0      | 0         | 0      | 0      | 1      | 0      |
| Suspicion                             | M<br>F | 0          | 0      | 0      | 0   | 0      | 0 0    | 0         | 0      | 0      | 0      | 0      |
| ΟυοριοιΟΙΙ                            | M      | 0          | 0      | 0      | 0   | 0      | 0      | 0         | 0      | 0      | 0      | 0      |
| Curfew and Loitering Law Violations   | F      | 0          | 0      | 0      | 0   | 0      | 0      | 0         | 0      | 0      | 0      | 0      |
| Runaway                               | M<br>F | 0          | 0      | 0<br>0 | 0   | 0      | 0<br>0 | 0<br>0    | 0<br>0 | 0<br>0 | 0<br>0 | 0<br>0 |
| GRAND TOTAL                           |        | 1          | 1      | 1      | 1   | 1      | 2      | 7         | 0      | 2      | 2      | 1      |

<sup>\*</sup>The criminal statistics within this publication are only those criminal statistics reported to the Uniform Crime Reporting Program by the participating law enforcement agencies.

### **Eureka Co SO Arrests By Offense and Age**

| 0 0 0 1 0 0 0 0 0 0 0 0   | 22 | 23 | 24 | 25-29 | 30-34 | 35-39 | 40-44 | 45-49 | 50-54 | 55-59 | 60-64 | over<br>64 | Total >18 | Grand Total |
|---|----|----|----|-------|-------|-------|-------|-------|-------|-------|-------|------------|-----------|-------------|
| 0         0 |    |    |    |       |       |       |       |       |       |       |       |            | 0         | 0<br>0      |
| 0         0 |    |    | 0  |       |       | 0     | 0     | 0     |       | 0     |       |            | 0         | 0           |
| O   |    |    |    |       |       |       |       |       |       |       |       |            | 0         | 0           |
| O   |    |    |    |       |       |       |       |       |       |       |       |            | 0         | 0           |
| 0         0 |    |    |    |       |       |       |       |       |       |       |       |            | 0<br>5    | 0<br>5      |
| 0         0 | 0  | 0  | 0  | 0     | 0     | 0     | 0     | 0     | 0     | 0     | 0     | 0          | 0         | 0           |
| 0         0 |    |    |    |       |       |       |       |       |       |       |       |            | 2         | 2           |
| O   |    |    |    |       |       |       |       |       |       |       |       |            | 0         | 0           |
| 0         0 | 0  | 0  | 0  | 0     | 0     | 0     | 0     | 0     | 0     | 0     | 0     | 0          | 0         | 1           |
| 0         0 |    |    |    |       |       |       |       |       |       |       |       |            | 0         | 0           |
| 0         0 |    |    |    |       |       |       |       |       |       |       |       |            | 0         | 0           |
| 0         0 | 0  | 0  | 0  | 0     | 0     | 0     | 0     | 0     | 0     | 0     | 0     | 0          | 0         | 0           |
| 0         0 |    |    |    |       |       |       |       |       |       |       |       |            | 0         | 0           |
| 0         0 |    |    |    |       |       |       |       |       |       |       |       |            | 0         | 0           |
| 0         0 | 0  | 0  | 0  | 0     | 0     | 0     | 0     | 0     | 0     | 0     | 0     | 0          | 0         | 0           |
| 0         0 |    |    |    |       |       |       |       |       |       |       |       | 0          | 0         | 0           |
| 0         0 |    |    |    |       |       |       |       |       |       |       |       |            | 0         | 0           |
| 0         0 | 0  | 0  | 0  | 0     | 0     | 0     | 0     | 0     | 0     | 0     | 0     | 0          | 0         | 0           |
| 0         0 |    |    |    |       |       |       |       |       |       |       |       |            | 0         | 0           |
| 0         0 |    |    |    |       |       |       |       |       |       |       |       |            | 0         | 0           |
| 0         0         2         0         1         3         0 | 0  |    |    |       |       |       |       |       |       |       |       |            | 0         | 0           |
| 0         0 |    | 0  | 2  | 0     |       | 3     |       |       | 0     |       | 0     | 0          | 6         | 9           |
| 0         0 |    |    |    |       |       |       |       |       |       |       |       |            | 0         | 0           |
| 0         0         0         0         1         0 |    |    |    |       |       |       |       |       |       |       |       |            | 0 2       | 0 2         |
| 0         0         0         0         0         2         0 | 0  | 0  | 0  | 0     | 0     | 1     | 0     | 0     | 0     | 0     | 0     | 0          | 1         | 1           |
| 0         0 |    |    |    |       |       |       |       |       |       |       |       |            | 6<br>3    | 6<br>3      |
| 0         0 |    |    |    | 0     |       |       |       |       |       |       |       | 0          | 1 0       | 1<br>0      |
| 0         0 | 0  | 0  | 0  | 0     | 0     | 0     | 0     | 0     | 0     | 0     | 0     | 0          | 0         | 0           |
| 0         0 | 0  | 0  | 0  | 0     | 0     | 0     |       |       | 0     | 0     |       | 0          | 0         | 0           |
| 0         0 |    |    |    |       |       |       |       |       |       |       |       |            | 0         | 0           |
| 0 0 0 1 0 0 0 0 0 0 0 0   | 0  | 0  | 0  | 0     | 0     | 0     | 0     | 0     | 0     | 0     | 0     | 0          | 0         | 0           |
|   | 0  | 0  | 0  | 1     | 0     | 0     | 0     | 0     | 0     | 0     | 0     | 0          | 6<br>2    | 6 2         |
|   |    |    |    |       |       |       |       |       |       |       |       |            | 0         | 0           |
| 0 0 0 0 0 0 0 0 0 0 0   | 0  | 0  | 0  | 0     | 0     | 0     | 0     | 0     | 0     | 0     | 0     | 0          | 0         | 0           |
| 0 0 0 0 0 0 0 0 0 0 0   | 0  | 0  | 0  | 0     | 0     | 0     | 0     | 0     | 0     | 0     | 0     | 0          | 0         | 0           |
|   |    |    |    |       |       |       |       |       |       |       |       |            | 35        | 42          |

#### Fallon PD Arrests By Offense and Age

| OFFENSE                               | SEX    | 9 &<br>Under | 10 -12 | 13-14  | 15     | 16     | 17     | Total <18 | 18     | 19     | 20     | 21     |
|---------------------------------------|--------|--------------|--------|--------|--------|--------|--------|-----------|--------|--------|--------|--------|
| Murder                                | M<br>F | 0            | 0      | 0      | 0      | 0      | 0      | 0         | 0      | 0      | 0      | 0      |
|                                       | М      | 0            | 0      | 0      | 0      | 0      | 0      | 0         | 0      | 0      | 0      | 0      |
| Manslaughter by Negligence            | F<br>M | 0            | 0      | 0      | 0      | 0      | 0      | 0         | 0      | 0      | 0      | 0      |
| Forcible Rape                         | F      | 0            | 0      | 0      | 0      | 0      | 0      | 0         | 0      | 0      | 0      | 0      |
| Pohhon/                               | M<br>F | 0            | 0      | 0      | 0      | 0      | 0      | 0         | 0      | 0      | 0      | 0      |
| Robbery                               | M      | 0            | 0      | 1      | 0      | 0      | 0      | 1         | 0      | 1      | 0      | 1      |
| Aggravated Assault                    | F      | 0            | 0      | 0      | 0      | 0      | 0      | 0         | 0      | 1      | 0      | 0      |
| Other Assaults                        | M<br>F | 0            | 0      | 4      | 7<br>2 | 5<br>1 | 5<br>0 | 21<br>7   | 4<br>0 | 2      | 2      | 2      |
|                                       | М      | 0            | 0      | 0      | 0      | 0      | 0      | 0         | 1      | 1      | 0      | 0      |
| Burglary                              | F<br>M | 0            | 0      | 0      | 0      | 0      | 0      | 1 4       | 0      | 0      | 0      | 0      |
| LarcenyTheft                          | F      | 0            | 0      | 0      | 0      | 0      | 3      | 3         | 0      | 0      | 0      | 1      |
| Marco Voltalo The 6                   | М      | 0            | 0      | 0      | 1      | 0      | 0      | 1         | 0      | 0      | 0      | 0      |
| Motor Vehicle Theft                   | F<br>M | 0            | 0      | 0      | 0      | 0      | 0      | 0         | 0      | 0      | 0      | 0      |
| Arson                                 | F      | 0            | 0      | 0      | 0      | 0      | 0      | 0         | 0      | 0      | 0      | 0      |
| Forgery & Counterfeiting              | M<br>F | 0            | 0      | 0      | 0      | 0      | 0      | 0         | 0      | 0      | 0      | 0      |
| rorgery & counterrening               | M      | 0            | 0      | 0      | 0      | 0      | 0      | 0         | 0      | 0      | 0      | 0      |
| Fraud                                 | F      | 0            | 0      | 0      | 0      | 0      | 0      | 0         | 0      | 0      | 0      | 0      |
| Embezzlement                          | M<br>F | 0            | 0      | 0      | 0      | 0      | 0      | 0         | 0      | 0      | 0      | 0      |
|                                       | М      | 0            | 0      | 0      | 0      | 0      | 0      | 0         | 0      | 0      | 0      | 0      |
| Stolen Property-Buy, Possess, Receive | F<br>M | 0            | 0      | 0      | 0      | 2      | 0      | 3         | 0      | 0      | 0      | 0      |
| Vandalism                             | F      | 0            | 0      | 0      | 0      | 0      | 1      | 1         | 0      | 0      | 0      | 0      |
|                                       | М      | 0            | 0      | 0      | 0      | 0      | 0      | 0         | 0      | 0      | 0      | 0      |
| Weapons-carrying, possession, etc     | F<br>M | 0            | 0      | 0      | 0      | 0      | 0      | 0         | 0      | 0      | 0      | 0      |
| Prostitution & Commercialized Vice    | F      | 0            | 0      | 0      | 0      | 0      | 0      | 0         | 0      | 0      | 0      | 0      |
| Other Sex Offenses                    | M<br>F | 0            | 0      | 0      | 0      | 0      | 0      | 0         | 0      | 0      | 0      | 0      |
| Other dex diferises                   | М      | 0            | 0      | 4      | 0      | 1      | 4      | 9         | 3      | 1      | 1      | 2      |
| Drug Abuse Violations                 | F      | 0            | 0      | 3      | 2      | 1      | 2      | 8         | 1      | 0      | 0      | 1      |
| Gambling                              | M<br>F | 0            | 0      | 0      | 0      | 0      | 0      | 0         | 0      | 0      | 0      | 0      |
|                                       | М      | 0            | 0      | 0      | 0      | 0      | 0      | 0         | 0      | 0      | 0      | 0      |
| Offenses Against Family & Children    | F<br>M | 0            | 0      | 0      | 0      | 0      | 0      | 0         | 0      | 0      | 0      | 2      |
| Driving Under the Influence           | F      | 0            | 0      | 0      | 0      | 0      | 0      | 0         | 0      | 0      | 0      | 1      |
| Liquor Laws                           | M<br>F | 0            | 0      | 0      | 0      | 0      | 4      | 4 3       | 7      | 7      | 8      | 0      |
|                                       | M      | 0            | 0      | 0      | 0      | 0      | 0      | 0         | 0      | 0      | 3      | 0      |
| Drunkeness                            | F      | 0            | 0      | 0      | 0      | 0      | 0      | 0         | 0      | 0      | 0      | 0      |
| Disorderly Conduct                    | M<br>F | 0            | 0      | 0      | 0      | 0      | 0      | 0<br>1    | 0      | 1      | 0      | 4<br>0 |
|                                       | М      | 0            | 0      | 0      | 0      | 0      | 0      | 0         | 0      | 0      | 0      | 0      |
| Vagrancy                              | F<br>M | 0            | 0      | 0 2    | 0      | 0      | 0      | 3         | 0      | 0      | 0      | 0      |
| All Other Offenses (except Traffic)   | F      | 0            | 0      | 1      | 0      | 0      | 0      | 1         | 0      | 1      | 0      | 2      |
| Suspicion                             | М      | 0            | 0      | 0      | 0      | 0      | 0      | 0         | 0      | 0      | 0      | 0      |
| Suspicion                             | F<br>M | 0            | 0      | 0      | 0      | 0      | 0      | 1         | 0      | 0      | 0      | 0      |
| Curfew and Loitering Law Violations   | F      | 0            | 0      | 0      | 0      | 0      | 0      | 0         | 0      | 0      | 0      | 0      |
| Runaway                               | M<br>F | 0            | 3<br>0 | 2<br>5 | 0<br>4 | 1<br>2 | 1<br>1 | 7<br>12   | 0<br>0 | 0<br>0 | 0<br>0 | 0<br>0 |
| GRAND TOTAL                           |        | 0            | 5      | 28     | 20     | 13     | 25     | 91        | 19     | 20     | 18     | 19     |

<sup>\*</sup>The criminal statistics within this publication are only those criminal statistics reported to the Uniform Crime Reporting Program by the participating law enforcement agencies.

### Fallon PD Arrests By Offense and Age

| 22     | 23     | 24     | 25-29  | 30-34  | 35-39 | 40-44  | 45-49  | 50-54 | 55-59 | 60-64 | over<br>64 | Total >18 | Grand Total |
|--------|--------|--------|--------|--------|-------|--------|--------|-------|-------|-------|------------|-----------|-------------|
| 0<br>0 | 0      | 0      | 0      | 0<br>0 | 0     | 0<br>0 | 0      | 0     | 0     | 0     | 0<br>0     | 0         | 0           |
| 0      | 0      | 0      | 0      | 0      | 0     | 0      | 0      | 0     | 0     | 0     | 0          | 0         | 0<br>0      |
| 0      | 0      | 0      | 0      | 0      | 0     | 0      | 0      | 0     | 0     | 0     | 0          | 0         | 0           |
| 0      | 0      | 0      | 0      | 0      | 0     | 0      | 0      | 0     | 0     | 0     | 1          | 1         | 1           |
| 2      | 0      | 0      | 7      | 0      | 0     | 0      | 0      | 0     | 0     | 0     | 0          | 0<br>14   | 0<br>15     |
| 0      | 0      | 0      | 1      | 0      | 0     | 0      | 0      | 0     | 0     | 0     | 0          | 2         | 2           |
| 0      | 3<br>0 | 0      | 2<br>1 | 2<br>0 | 2     | 3<br>0 | 4<br>0 | 0     | 0     | 0     | 0<br>1     | 26<br>4   | 47<br>11    |
| 0      | 0      | 1<br>1 | 2      | 2      | 0     | 1<br>0 | 0<br>1 | 0     | 0     | 0     | 0          | 8 4       | 8<br>5      |
| 1      | 1      | 2      | 0      | 2      | 1     | 0      | 2      | 1     | 0     | 0     | 0          | 12<br>8   | 16<br>11    |
| 0      | 0      | 0      | 0      | 0      | 0     | 0      | 0      | 0     | 0     | 0     | 0          | 0         | 1           |
| 0      | 0      | 0      | 0      | 0      | 0     | 0      | 0      | 0     | 0     | 0     | 0          | 0         | 0           |
| 0      | 0      | 0      | 0      | 0      | 0     | 0      | 0      | 0     | 0     | 0     | 0          | 0         | 0           |
| 0      | 0      | 0      | 0      | 0      | 0     | 0      | 1      | 0     | 0     | 0     | 0          | 1         | 1           |
| 0      | 0      | 0      | 0      | 1<br>1 | 0     | 0      | 0      | 0     | 0     | 0     | 0          | 1 4       | 1<br>4      |
| 0      | 1      | 0      | 0      | 0      | 0     | 0      | 0      | 0     | 0     | 0     | 0          | 1         | 1           |
| 0      | 0      | 0      | 0      | 0      | 0     | 0      | 0      | 0     | 0     | 0     | 0          | 0         | 0           |
| 0      | 0      | 0      | 0      | 1      | 0     | 0      | 0      | 0     | 0     | 0     | 0          | 2         | 5           |
| 0      | 0      | 0      | 0      | 1 0    | 0     | 1 0    | 0      | 0     | 0     | 0     | 0          | 2         | 3 2         |
| 0      | 0      | 0      | 0      | 0      | 0     | 0      | 0      | 0     | 0     | 0     | 0          | 0         | 0           |
| 0      | 0      | 0      | 0      | 0      | 0     | 0      | 0      | 0     | 0     | 0     | 0          | 0         | 0           |
| 0      | 0      | 0      | 0      | 1 0    | 0     | 1<br>0 | 0      | 0     | 0     | 0     | 0          | 2         | 2           |
| 2      | 0      | 1      | 3      | 2      | 4     | 3      | 1      | 1     | 0     | 0     | 0          | 24        | 33          |
| 0      | 0      | 0      | 0      | 0      | 0     | 0      | 0      | 0     | 0     | 0     | 0          | 6         | 14<br>0     |
| 0      | 0      | 0      | 0      | 0      | 0     | 0      | 0      | 0     | 0     | 0     | 0          | 0         | 0           |
| 0      | 0      | 0      | 0      | 0      | 0     | 0      | 1      | 0     | 0     | 0     | 0          | 1         | 1           |
| 3<br>0 | 1<br>0 | 5<br>2 | 3<br>2 | 6<br>3 | 2     | 2      | 6<br>2 | 0     | 2     | 3     | 0          | 37<br>16  | 37<br>16    |
| 0      | 0      | 0      | 0      | 0      | 0     | 0      | 0      | 0     | 0     | 0     | 0          | 22<br>9   | 26<br>12    |
| 0      | 0      | 0      | 0      | 0      | 0     | 0      | 0      | 0     | 0     | 0     | 0          | 0         | 0           |
| 0      | 0      | 1      | 3      | 3      | 3     | 3      | 4      | 0     | 0     | 0     | 0          | 22        | 22          |
| 0      | 0      | 0      | 0      | 0      | 0     | 0      | 0      | 0     | 0     | 0     | 0          | 0         | 5           |
| 0      | 0      | 0      | 0      | 0      | 0     | 0      | 0      | 0 2   | 0     | 0     | 0          | 0<br>19   | 0<br>22     |
| 0      | 0      | 0      | 1      | 2      | 0     | 2      | 2      | 0     | 1     | 1     | 0          | 12        | 13          |
| 0      | 0      | 0      | 0      | 0      | 0     | 0<br>0 | 0      | 0     | 0     | 0     | 0          | 0         | 0           |
| 0      | 0      | 0      | 0      | 0      | 0     | 0      | 0      | 0     | 0     | 0     | 0          | 0         | 1<br>0      |
| 0      | 0      | 0      | 0      | 0      | 0     | 0      | 0      | 0     | 0     | 0     | 0          | 0         | 7<br>12     |
| 10     | 7      | 16     | 41     | 31     | 21    | 23     | 26     | 6     | 6     | 4     | 3          | 270       | 361         |

#### **Henderson PD Arrests By Offense and Age**

| OFFENSE                               | SEX    | 9 &<br>Under | 10 -12 | 13-14    | 15       | 16       | 17       | Total <18  | 18      | 19      | 20      | 21       |
|---------------------------------------|--------|--------------|--------|----------|----------|----------|----------|------------|---------|---------|---------|----------|
| Murder                                | M<br>F | 0            | 0      | 0        | 0        | 0        | 1        | 1<br>0     | 1<br>0  | 1<br>0  | 0       | 0        |
|                                       | М      | 0            | 0      | 0        | 0        | 0        | 0        | 0          | 0       | 1       | 0       | 0        |
| Manslaughter by Negligence            | F      | 0            | 0      | 0        | 0        | 0        | 0        | 0          | 0       | 0       | 0       | 0        |
| Forcible Rape                         | M<br>F | 0            | 0      | 2        | 1<br>0   | 0        | 0        | 3<br>0     | 0       | 0       | 0       | 0        |
| · O.O.D.O. Mapo                       | M      | 0            | 0      | 0        | 3        | 4        | 3        | 10         | 6       | 2       | 1       | 3        |
| Robbery                               | F      | 0            | 0      | 0        | 2        | 0        | 0        | 2          | 1       | 1       | 0       | 0        |
| Aggravated Assault                    | M<br>F | 2            | 2      | 5<br>0   | 1<br>0   | 5<br>0   | 2        | 17<br>1    | 3       | 4       | 7<br>0  | 0        |
| - 199                                 | М      | 1            | 12     | 34       | 31       | 30       | 22       | 130        | 34      | 34      | 38      | 36       |
| Other Assaults                        | F      | 0            | 11     | 19       | 15       | 20       | 14       | 79         | 13      | 16      | 18      | 12       |
| Burglary                              | M<br>F | 0            | 1      | 3        | 7<br>2   | 3        | 3<br>1   | 17<br>8    | 15<br>0 | 5<br>0  | 8       | 4<br>5   |
| gy                                    | М      | 0            | 5      | 39       | 33       | 33       | 39       | 149        | 35      | 26      | 20      | 25       |
| LarcenyTheft                          | F      | 1            | 14     | 51       | 42       | 39       | 38       | 185        | 40      | 26      | 24      | 20       |
| Motor Vehicle Theft                   | M<br>F | 0            | 0      | 0        | 1<br>0   | 0        | 0        | 1<br>1     | 0       | 1       | 1<br>0  | 0        |
| Wilder Vollidie Their                 | M      | 0            | 2      | 0        | 0        | 0        | 0        | 2          | 0       | 0       | 0       | 0        |
| Arson                                 | F      | 0            | 0      | 0        | 0        | 0        | 0        | 0          | 0       | 0       | 0       | 0        |
| Forgery & Counterfeiting              | M<br>F | 0            | 0      | 0        | 0        | 0        | 0        | 0          | 2       | 0       | 2       | 0        |
| 1 orgery & counterrening              | M      | 0            | 0      | 0        | 0        | 0        | 0        | 0          | 1       | 1       | 1       | 0        |
| Fraud                                 | F      | 0            | 0      | 0        | 0        | 0        | 1        | 1          | 0       | 0       | 0       | 1        |
| Embozzlomont                          | M<br>F | 0            | 0      | 0        | 0        | 0        | 0        | 0          | 1<br>1  | 1       | 0       | 0        |
| Embezzlement                          | M      | 0            | 0      | 1        | 1        | 2        | 0        | 8          | 2       | 3       | 1       | 1        |
| Stolen Property-Buy, Possess, Receive | F      | 0            | 0      | 4        | 1        | 1        | 1        | 7          | 3       | 2       | 0       | 2        |
| Mary InParis                          | M      | 0            | 2      | 11       | 6        | 6        | 6        | 31         | 5       | 4       | 8       | 3        |
| Vandalism                             | F<br>M | 0            | 0      | 0<br>5   | 0        | 1 2      | 0        | 11         | 2<br>11 | 3       | 7       | 6        |
| Weapons-carrying, possession, etc     | F      | 0            | 0      | 0        | 0        | 0        | 0        | 0          | 1       | 0       | 0       | 0        |
|                                       | M      | 0            | 0      | 0        | 0        | 0        | 0        | 0          | 0       | 0       | 0       | 0        |
| Prostitution & Commercialized Vice    | F<br>M | 0            | 0      | 0        | 0        | 0        | 0        | 0<br>10    | 0       | 0       | 0       | 0<br>2   |
| Other Sex Offenses                    | F      | 0            | 0      | 0        | 0        | 0        | 0        | 0          | 1       | 0       | 0       | 0        |
|                                       | М      | 0            | 0      | 10       | 11       | 21       | 29       | 71         | 48      | 37      | 43      | 34       |
| Drug Abuse Violations                 | F      | 0            | 0      | 1        | 3        | 6        | 6        | 16         | 11      | 7       | 14      | 14       |
| Gambling                              | M<br>F | 0            | 0      | 0        | 0        | 0        | 0        | 0<br>1     | 0       | 0       | 0       | 0        |
|                                       | М      | 0            | 0      | 0        | 0        | 1        | 2        | 3          | 44      | 34      | 18      | 16       |
| Offenses Against Family & Children    | F      | 0            | 0      | 0        | 0        | 0        | 1        | 1          | 8       | 3       | 6       | 2        |
| Driving Under the Influence           | M<br>F | 0            | 0      | 0        | 0        | 0        | 3<br>1   | 3<br>2     | 9<br>5  | 12<br>2 | 26<br>7 | 23<br>13 |
| 2g chider the illimaterior            | M      | 0            | 1      | 2        | 7        | 20       | 27       | 57         | 26      | 20      | 13      | 0        |
| Liquor Laws                           | F      | 0            | 0      | 4        | 5        | 9        | 17       | 35         | 6       | 4       | 2       | 0        |
| Drunkeness                            | M<br>F | 0 0          | 0      | 0        | 0        | 1<br>0   | 0        | 1<br>0     | 1       | 0       | 2       | 1<br>0   |
| 2.4                                   | M      | 0            | 0      | 3        | 5        | 10       | 11       | 29         | 9       | 16      | 3       | 6        |
| Disorderly Conduct                    | F      | 0            | 0      | 5        | 6        | 3        | 5        | 19         | 2       | 1       | 1       | 7        |
| Vagrancy                              | M<br>F | 0            | 0      | 0        | 0        | 1        | 0        | 1<br>0     | 0       | 0       | 0       | 0        |
| . ag. a. o,                           | M      | 1            | 3      | 15       | 17       | 23       | 27       | 86         | 58      | 136     | 143     | 148      |
| All Other Offenses (except Traffic)   | F      | 0            | 0      | 2        | 5        | 14       | 14       | 35         | 32      | 30      | 38      | 44       |
| Suspicion                             | M<br>F | 0            | 0      | 0        | 0        | 0        | 0        | 0          | 0       | 0       | 0       | 0        |
| очарногогі                            | M      | 0            | 2      | 17       | 15       | 27       | 26       | 87         | 0       | 0       | 0       | 0        |
| Curfew and Loitering Law Violations   | F      | 0            | 0      | 8        | 11       | 14       | 16       | 49         | 0       | 0       | 0       | 0        |
| Runaway                               | M<br>F | 0<br>1       | 9<br>5 | 40<br>47 | 28<br>53 | 50<br>53 | 30<br>35 | 157<br>194 | 0<br>0  | 0<br>0  | 0<br>0  | 0<br>0   |
| GRAND TOTAL                           |        | 7            | 71     | 332      | 315      | 405      | 392      | 1,522      | 443     | 437     | 457     | 434      |

<sup>\*</sup>The criminal statistics within this publication are only those criminal statistics reported to the Uniform Crime Reporting Program by the participating law enforcement agencies.

### **Henderson PD Arrests By Offense and Age**

| 22      | 23       | 24       | 25-29     | 30-34    | 35-39    | 40-44    | 45-49    | 50-54    | 55-59    | 60-64   | over<br>64 | Total >18   | Grand Total |
|---------|----------|----------|-----------|----------|----------|----------|----------|----------|----------|---------|------------|-------------|-------------|
| 0       | 0        | 1<br>0   | 1<br>0    | 2<br>0   | 0        | 1<br>0   | 0<br>0   | 0        | 0        | 0       | 0          | 7<br>0      | 8<br>0      |
| 0       | 0        | 0        | 0         | 0        | 0        | 0        | 0        | 0        | 0        | 0       | 0          | 1 0         | 1 0         |
| 0       | 0        | 0        | 1         | 0        | 0        | 2        | 3        | 2        | 0        | 0       | 1          | 9           | 12          |
| 2       | 1        | 2        | 8         | 8        | 5        | 5        | 0<br>1   | 3        | 2        | 0       | 1          | 50          | 60          |
| 7       | 3        | 0<br>6   | 2<br>27   | 2<br>19  | 0<br>10  | 0<br>11  | 8        | 0<br>6   | 0<br>8   | 0<br>2  | 2          | 7<br>127    | 9<br>144    |
| 31      | 1<br>38  | 3<br>46  | 5<br>178  | 2<br>129 | 6<br>107 | 5<br>107 | 1<br>106 | 2<br>67  | 0<br>24  | 0<br>15 | 23         | 27<br>1,013 | 28<br>1,143 |
| 18      | 22<br>9  | 17<br>4  | 70<br>46  | 48<br>17 | 51<br>15 | 48<br>5  | 37<br>2  | 33<br>2  | 7        | 6<br>1  | 5<br>1     | 421<br>143  | 500<br>160  |
| 1 17    | 0        | 1        | 12<br>65  | 14       | 4        | 30       | 4        | 5<br>16  | 1        | 0       | 0          | 51<br>409   | 59<br>558   |
| 17      | 19       | 18       | 70        | 60       | 44       | 37       | 11       | 28       | 16       | 7       | 5          | 442         | 627         |
| 0       | 0        | 0<br>1   | 6<br>0    | 3<br>0   | 1<br>0   | 3<br>0   | 0<br>0   | 0        | 0        | 0<br>0  | 0          | 1           | 18<br>2     |
| 0       | 0        | 0<br>0   | 3<br>0    | 1<br>0   | 0<br>0   | 0        | 0        | 0        | 0        | 0       | 0          | 4           | 6<br>0      |
| 0       | 2        | 2<br>0   | 9<br>7    | 4<br>5   | 4        | 3<br>3   | 1<br>1   | 1<br>0   | 0        | 0       | 0          | 30<br>22    | 30<br>22    |
| 0       | 3 2      | 3        | 7         | 7        | 1 4      | 4 2      | 0        | 1 2      | 0        | 0       | 0          |             | 29<br>22    |
| 1       | 0        | 1        | 2         | 1        | 1        | 3        | 0        | 1        | 1        | 0       | 0          | 13          | 13          |
| 2       | 5        | 0<br>5   | 2<br>15   | 0<br>15  | 9        | 3        | 5        | 6        | 2        | 0       | 0          | 73          | 12<br>81    |
| 2       | 1        | 3        | 5<br>9    | 5<br>6   | 1        | 0        | 1 2      | 0<br>5   | 0        | 0       | 0          | 24<br>54    | 31<br>85    |
| 1 11    | 2<br>5   | 1<br>11  | 1<br>27   | 1<br>20  | 1<br>15  | 1<br>12  | 0<br>13  | 0<br>5   | 0        | 0<br>5  | 3          | 11<br>160   | 12<br>171   |
| 1 0     | 1 0      | 0        | 3         | 2        | 1        | 3        | 0        | 1        | 0        | 0       | 0          | 13<br>1     | 13<br>1     |
| 0       | 0        | 0        | 0         | 0        | 0        | 0        | 0        | 1        | 0        | 0       | 0          | 1<br>71     | 1 81        |
| 0       | 0        | 0        | 0         | 0        | 0        | 0        | 1        | 0        | 0        | 0       | 0          | 2           | 2           |
| 35<br>7 | 39<br>5  | 36<br>4  | 141<br>34 | 70<br>21 | 53<br>10 | 46<br>14 | 23<br>11 | 19<br>8  | 5<br>3   | 3<br>0  | 2<br>1     | 634<br>164  | 705<br>180  |
| 0       | 0        | 0        | 0         | 0        | 0        | 0        | 0        | 0        | 0        | 0       | 0          | 0           | 0<br>1      |
| 9       | 5<br>1   | 1<br>0   | 14<br>9   | 6<br>12  | 9        | 10<br>8  | 4<br>0   | 0<br>2   | 1<br>0   | 0       | 0          | 171<br>62   | 174<br>63   |
| 40      | 22       | 26<br>7  | 119<br>48 | 94<br>46 | 88<br>41 | 90<br>36 | 65<br>31 | 64<br>21 | 30<br>18 | 24<br>6 | 18         | 750<br>304  | 753<br>306  |
| 1       | 2        | 1        | 3         | 5        | 3        | 6        | 1        | 0        | 1        | 1       | 0          | 83          | 140         |
| 2       | 3        | 2        | 7         | 7        | 11       | 9        | 10       | 7        | 4        | 1       | 0          |             | 65<br>68    |
| 13      | 7        | 0<br>5   | 1<br>42   | 30       | 0<br>26  | 1<br>18  | 1<br>35  | 0<br>22  | 0<br>14  | 0<br>4  | 4          | 6<br>254    | 6<br>283    |
| 6       | 1        | 2<br>0   | 10<br>2   | 11<br>0  | 8        | 7        | 3        | 7        | 3        | 1 0     | 0          |             | 89<br>8     |
| 138     | 0<br>129 | 0<br>117 | 1<br>510  | 1<br>412 | 0<br>324 | 0<br>315 | 0<br>261 | 1<br>169 | 0<br>74  | 0<br>32 | 0<br>17    | 2,983       | 3,069       |
| 39      | 36       | 47       | 198       | 124      | 131      | 106      | 82       | 48       | 23       | 7       | 3          | 988         | 1,023       |
| 0       | 0        | 0        | 0         | 0        | 0        | 0        | 0        | 0        | 0        | 0       | 0          | 0           | 0           |
| 0       | 0        | 0        | 0         | 0        | 0        | 0        | 0<br>0   | 0        | 0        | 0       | 0          | 0           | 49          |
| 0       | 0        | 0<br>0   | 0<br>0    | 0<br>0   | 0<br>0   | 0<br>0   | 0<br>0   | 0<br>0   | 0<br>0   | 0<br>0  | 0          | 0           | 157<br>194  |
| 428     | 393      | 386      | 1,746     | 1,289    | 1,044    | 970      | 769      | 562      | 260      | 123     | 101        | 9,842       | 11,364      |

#### **Humboldt Co SO Arrests By Offense and Age**

| OFFENSE                               | CEV    | 9 &<br>Under | 10 12 | 12.14  | 15 | 16     | <b>—</b><br>17 | Total <18 | 18     | 19     | 20     | 21     |
|---------------------------------------|--------|--------------|-------|--------|----|--------|----------------|-----------|--------|--------|--------|--------|
| OTTENSE                               | M      | Under<br>0   | 0     | 0      | 0  | 0      | 0              | 0         | 0      | 0      | 0      | 0      |
| Murder                                | F<br>M | 0            | 0     | 0      | 0  | 0      | 0              | 0         | 0      | 0      | 0      | 0      |
| Manslaughter by Negligence            | F      | 0            | 0     | 0      | 0  | 0      | 0              | 0         | 0      | 0      | 0      | 0      |
| E. Williams                           | M      | 0            | 0     | 0      | 0  | 0      | 0              | 0         | 0      | 0      | 0      | 0      |
| Forcible Rape                         | F<br>M | 0            | 0     | 0      | 0  | 0      | 0              | 0         | 0      | 0      | 0      | 0      |
| Robbery                               | F      | 0            | 0     | 0      | 0  | 0      | 0              | 0         | 0      | 0      | 0      | 0      |
| Aggravated Assault                    | M<br>F | 0            | 0     | 0      | 0  | 0      | 0              | 0         | 0      | 0      | 0      | 0      |
|                                       | M      | 0            | 0     | 0      | 0  | 1      | 0              | 1         | 1      | 1      | 0      | 0      |
| Other Assaults                        | F<br>M | 0            | 0     | 0      | 0  | 1      | 0              | 0 2       | 1 2    | 0      | 0      | 0      |
| Burglary                              | F      | 0            | 0     | 0      | 0  | 0      | 0              | 0         | 0      | 0      | 0      | 0      |
| Laurence That                         | М      | 0            | 0     | 0      | 0  | 0      | 0              | 0         | 0      | 0      | 0      | 0      |
| LarcenyTheft                          | F<br>M | 0            | 0     | 0      | 0  | 0      | 0              | 0         | 0      | 0      | 0      | 0      |
| Motor Vehicle Theft                   | F      | 0            | 0     | 0      | 0  | 0      | 0              | 0         | 0      | 0      | 0      | 0      |
| Arson                                 | M<br>F | 0            | 0     | 0      | 0  | 0      | 0              | 0         | 0      | 0      | 0      | 0      |
| 7.1.00.1                              | M      | 0            | 0     | 0      | 0  | 0      | 0              | 0         | 0      | 0      | 0      | 0      |
| Forgery & Counterfeiting              | F<br>M | 0            | 0     | 0      | 0  | 0      | 0              | 0         | 0      | 0      | 0      | 0      |
| Fraud                                 | F      | 0            | 0     | 0      | 0  | 0      | 0              | 0         | 0      | 0      | 0      | 0      |
| Entre de la constant                  | M      | 0            | 0     | 0      | 0  | 0      | 0              | 0         | 0      | 0      | 0      | 0      |
| Embezzlement                          | F<br>M | 0            | 0     | 0      | 0  | 0      | 0              | 0 2       | 0      | 0      | 0      | 0      |
| Stolen Property-Buy, Possess, Receive | F      | 0            | 0     | 0      | 0  | 0      | 0              | 0         | 0      | 0      | 0      | 0      |
| Vandalism                             | M<br>F | 0            | 0     | 0      | 0  | 0      | 0              | 0         | 0      | 0      | 0      | 0      |
| varidation                            | M      | 0            | 0     | 0      | 0  | 0      | 0              | 0         | 0      | 0      | 0      | 0      |
| Weapons-carrying, possession, etc     | F<br>M | 0            | 0     | 0      | 0  | 0      | 0              | 0         | 0      | 0      | 0      | 0      |
| Prostitution & Commercialized Vice    | F      | 0            | 0     | 0      | 0  | 0      | 0              | 0         | 0      | 0      | 0      | 0      |
|                                       | М      | 0            | 0     | 0      | 0  | 0      | 0              | 0         | 0      | 0      | 0      | 0      |
| Other Sex Offenses                    | F<br>M | 0            | 0     | 0      | 0  | 0      | 0              | 0         | 0      | 0      | 0      | 0      |
| Drug Abuse Violations                 | F      | 0            | 0     | 0      | 0  | 1      | 1              | 2         | 1      | 2      | 0      | 1      |
| Gambling                              | M<br>F | 0            | 0     | 0      | 0  | 0      | 0              | 0         | 0      | 0      | 0      | 0      |
| Cambing                               | M      | 0            | 0     | 0      | 0  | 1      | 3              | 4         | 0      | 0      | 0      | 0      |
| Offenses Against Family & Children    | F      | 0            | 0     | 0      | 1  | 1      | 0              | 2         | 0      | 0      | 0      | 0      |
| Driving Under the Influence           | M<br>F | 0            | 0     | 0      | 0  | 1<br>0 | 1<br>0         | 2         | 2<br>1 | 5<br>0 | 4      | 5<br>0 |
| Lieuer Louis                          | М      | 0            | 0     | 0      | 0  | 1      | 1              | 2         | 4      | 1      | 1      | 0      |
| Liquor Laws                           | F<br>M | 0            | 0     | 0      | 0  | 0      | 0              | 0         | 0      | 0      | 0      | 0      |
| Drunkeness                            | F      | 0            | 0     | 0      | 0  | 0      | 0              | 0         | 0      | 0      | 0      | 0      |
| Disorderly Conduct                    | M<br>F | 0            | 0     | 0      | 0  | 0      | 0              | 0         | 0      | 0      | 0      | 0      |
|                                       | М      | 0            | 0     | 0      | 0  | 0      | 0              | 0         | 0      | 0      | 0      | 0      |
| Vagrancy                              | F<br>M | 0            | 0     | 0      | 0  | 1      | 0              | 0 2       | 0      | 0      | 0      | 0      |
| All Other Offenses (except Traffic)   | F      | 0            | 0     | 0      | 0  | 0      | 0              | 0         | 0      | 0      | 0      | 1      |
| Supplicion                            | М      | 0            | 0     | 0      | 0  | 0      | 0              | 0         | 0      | 0      | 0      | 0      |
| Suspicion                             | F<br>M | 0            | 0     | 0      | 0  | 0      | 0              | 0         | 0      | 0      | 0      | 0      |
| Curfew and Loitering Law Violations   | F      | 0            | 0     | 0      | 0  | 0      | 0              | 0         | 0      | 0      | 0      | 0      |
| Runaway                               | M<br>F | 0            | 0     | 0<br>1 | 0  | 1<br>1 | 0<br>1         | 1<br>6    | 0      | 0<br>0 | 0<br>0 | 0<br>0 |
| GRAND TOTAL                           |        | 0            | 0     | 2      | 5  | 13     | 8              | 28        | 15     | 11     | 7      | 10     |

<sup>\*</sup>The criminal statistics within this publication are only those criminal statistics reported to the Uniform Crime Reporting Program by the participating law enforcement agencies.

#### **Humboldt Co SO Arrests By Offense and Age**

| 22     | 23     | 24     | 25-29  | 30-34  | 35-39  | 40-44  | 45-49  | 50-54 | 55-59  | 60-64 | over<br>64 | Total >18 | Grand Total |
|--------|--------|--------|--------|--------|--------|--------|--------|-------|--------|-------|------------|-----------|-------------|
| 0      | 0<br>0 | 0      | 0      | 0      | 0<br>0 | 0      | 0      | 1 0   | 0      | 0     | 0          | 1         | 1 0         |
| 0      | 0      | 0      | 0      | 0      | 0      | 0      | 0      | 0     | 0      | 0     | 0          | 0         | 0           |
| 0      | 0      | 0      | 0      | 0      | 0      | 0      | 0      | 0     | 0      | 0     | 0          | 0         | 0           |
| 0      | 0      | 0      | 0      | 0      | 0      | 0      | 0      | 0     | 0      | 0     | 0          | 0         | 0           |
| 0      | 0      | 0      | 0      | 0      | 0      | 0      | 0      | 0     | 0      | 0     | 0          | 0         | 0           |
| 0      | 0      | 0      | 0      | 0      | 1<br>0 | 0      | 0      | 1 0   | 1      | 0     | 0          | 3         | 3           |
| 1      | 1<br>0 | 2      | 2      | 5<br>1 | 2      | 3      | 4<br>0 | 0     | 0      | 1 0   | 0 0        | 23<br>7   | 24<br>7     |
| 0      | 0      | 0      | 0      | 0      | 0      | 0      | 1      | 1     | 0      | 0     | 0          | 4         | 6           |
| 0      | 0      | 0      | 0      | 0      | 0      | 1 0    | 0      | 0     | 0      | 0     | 0          | 1 2       | 1 2         |
| 0      | 0      | 0      | 0      | 0      | 0      | 0      | 0      | 0     | 0      | 0     | 0          | 1         | 1           |
| 0      | 0      | 0      | 0      | 0      | 0      | 0      | 0      | 0     | 0      | 0     | 0          | 0         | 0           |
| 0      | 0      | 0      | 0      | 0      | 0      | 0      | 0      | 0     | 0      | 0     | 0          | 0         | 0           |
| 0      | 0      | 0      | 0      | 0      | 0      | 0      | 0      | 0     | 0      | 0     | 0          | 0         | 0           |
| 0      | 0      | 0      | 0      | 0      | 0      | 0      | 0      | 0     | 0      | 0     | 0          | 0         | 0           |
| 0      | 0<br>0 | 0      | 0      | 0      | 0<br>0 | 0      | 0      | 0     | 0      | 0     | 0          | 0         | 0           |
| 0      | 0      | 0      | 0      | 0      | 0      | 0      | 0      | 0     | 0      | 0     | 0          | 0         | 0           |
| 0      | 0      | 0      | 0      | 1      | 0      | 0      | 0      | 0     | 0      | 0     | 0          | 2         | 4           |
| 0      | 0      | 0      | 0      | 0      | 0      | 0      | 0      | 0     | 0      | 0     | 0          | 0         | 0           |
| 0      | 0      | 0      | 0      | 0      | 0      | 0      | 0      | 0     | 0      | 0     | 0          | 0         | 0           |
| 0      | 0      | 0      | 0      | 0      | 0      | 0      | 0      | 0     | 0      | 0     | 0          | 0         | 0           |
| 0      | 0      | 0      | 0      | 0      | 0      | 0      | 0      | 0     | 0      | 0     | 0          | 0         | 0           |
| 0      | 0      | 0      | 0      | 0      | 0      | 0      | 0      | 0     | 0      | 0     | 0          | 0         | 0           |
| 0      | 0      | 0      | 0      | 0      | 0      | 0      | 0      | 0     | 0      | 0     | 0          | 0         | 0           |
| 4 0    | 1<br>1 | 2<br>1 | 3<br>2 | 2<br>4 | 4<br>1 | 2<br>0 | 1<br>1 | 0     | 0      | 0     | 0          | 24<br>14  | 25<br>16    |
| 0      | 0<br>0 | 0      | 0      | 0      | 0      | 0      | 0      | 0     | 0      | 0     | 0          | 0         | 0<br>0      |
| 0      | 0      | 0      | 0      | 0      | 0      | 0      | 0      | 0     | 0      | 0     | 0          | 0         | 4           |
| 0      | 0      | 0      | 0      | 3      | 3      | 0      | 7      | 3     | 0      | 0     | 0          | 0<br>44   | 2<br>46     |
| 0      | 0      | 1      | 4      | 1      | 0      | 0      | 2      | 1     | 0      | 0     | 0          | 10        | 10          |
| 2      | 0      | 0      | 1<br>0 | 0      | 0      | 0      | 0      | 1 0   | 1<br>0 | 0     | 0          | 11<br>0   | 13<br>1     |
| 0      | 0      | 0      | 0      | 0      | 0      | 0      | 0      | 0     | 0      | 0     | 0          | 0         | 0           |
| 1      | 0      | 0      | 0      | 1      | 0      | 0      | 2      | 0     | 0      | 0     | 0          | 0         | 0<br>4      |
| 0      | 0      | 0      | 0      | 0      | 0      | 0      | 0      | 0     | 0      | 0     | 0          | 0         | 0           |
| 0      | 0      | 0      | 0      | 0      | 0      | 0      | 0      | 0     | 0      | 0     | 0          | 0         | 0           |
| 0      | 3<br>2 | 0<br>2 | 3      | 0      | 4<br>0 | 1<br>0 | 3<br>0 | 0     | 0      | 0     | 0          | 16<br>10  | 18<br>10    |
| 0      | 0      | 0      | 0      | 0      | 0      | 0      | 0      | 0     | 0      | 0     | 0          | 0         | 0           |
| 0      | 0      | 0      | 0      | 0      | 0      | 0      | 0      | 0     | 0      | 0     | 0          | 0         | 0           |
| 0      | 0      | 0      | 0      | 0      | 0      | 0      | 0      | 0     | 0      | 0     | 0          | 0         | 0           |
| 0<br>0 | 0<br>0 | 0<br>0 | 0<br>0 | 0<br>0 | 0<br>0 | 0      | 0      | 0     | 0<br>0 | 0     | 0<br>0     | 0         | 1<br>6      |
| 10     | 9      | 9      | 25     | 20     | 17     | 9      | 22     | 8     | 4      | 1     | 1          | 178       | 206         |

#### **Lander Co SO Arrests By Offense and Age**

| OFFENSE   | SEX    | 9 &<br>Under | 10 -12 | 13-14 | 15     | 16 | 17  | Total <18 | 18 | 19 | 20 | 21 |
|---|--------|--------------|--------|-------|--------|----|-----|-----------|----|----|----|----|
|   | М      | 0            | 0      | 0     | 0      | 0  | 0   | 0         | 0  | 0  | 0  | 0  |
| Murder  | F<br>M | 0            | 0      | 0     | 0      | 0  | 0   | 0         | 0  | 0  | 0  | 0  |
| Manslaughter by Negligence  | F      | 0            | 0      | 0     | 0      | 0  | 0   | 0         | 0  | 0  | 0  | 0  |
| Forcible Rape   | M<br>F | 0            | 0      | 0     | 0      | 0  | 0   | 0         | 0  | 0  | 0  | 0  |
| Totoble Rape  | М      | 0            | 0      | 0     | 0      | 0  | 0   | 0         | 0  | 0  | 0  | 0  |
| Robbery   | F<br>M | 0            | 0      | 0     | 0      | 0  | 0   | 0         | 0  | 0  | 0  | 0  |
| Aggravated Assault  | F      | 0            | 0      | 0     | 0      | 0  | 0   | 0         | 0  | 0  | 0  | 0  |
|   | М      | 0            | 0      | 0     | 1      | 0  | 1   | 2         | 3  | 0  | 0  | 0  |
| Other Assaults  | F<br>M | 0            | 0      | 0     | 0      | 0  | 3   | 3 4       | 0  | 0  | 0  | 0  |
| Burglary  | F      | 0            | 0      | 0     | 0      | 0  | 0   | 0         | 0  | 1  | 0  | 0  |
| LarcenyTheft  | M<br>F | 0            | 0      | 0     | 1<br>0 | 1  | 0   | 2         | 0  | 0  | 0  | 0  |
| Lareetty Their  | M      | 0            | 0      | 0     | 1      | 0  | 0   | 1         | 0  | 0  | 0  | 0  |
| Motor Vehicle Theft   | F      | 0            | 0      | 0     | 0      | 0  | 0   | 0         | 0  | 0  | 0  | 0  |
| Arson   | M<br>F | 0            | 0      | 0     | 0      | 0  | 0   | 0         | 0  | 0  | 0  | 0  |
|   | М      | 0            | 0      | 0     | 0      | 0  | 0   | 0         | 0  | 0  | 0  | 0  |
| Forgery & Counterfeiting  | F<br>M | 0            | 0      | 0     | 0      | 0  | 0   | 0         | 0  | 0  | 0  | 0  |
| Fraud   | F      | 0            | 0      | 0     | 0      | 0  | 0   | 0         | 0  | 0  | 0  | 0  |
| End a language  | M      | 0            | 0      | 0     | 0      | 0  | 0   | 0         | 0  | 0  | 0  | 0  |
| Embezzlement  | F<br>M | 0            | 0      | 0     | 0      | 0  | 0   | 0         | 0  | 0  | 0  | 0  |
| Stolen Property-Buy, Possess, Receive   | F      | 0            | 0      | 0     | 0      | 0  | 0   | 0         | 0  | 0  | 0  | 0  |
| Vandalism   | M<br>F | 0            | 0      | 0     | 1<br>0 | 0  | 0   | 1<br>0    | 0  | 1  | 0  | 0  |
| variualism  | M      | 0            | 0      | 0     | 0      | 0  | 0   | 0         | 0  | 0  | 0  | 0  |
| Weapons-carrying, possession, etc   | F      | 0            | 0      | 0     | 0      | 0  | 0   | 0         | 0  | 0  | 0  | 0  |
| Prostitution & Commercialized Vice  | M<br>F | 0            | 0      | 0     | 0      | 0  | 0   | 0         | 0  | 0  | 0  | 0  |
| 1 Toolitation a commercialized vice   | M      | 0            | 0      | 0     | 0      | 0  | 0   | 0         | 1  | 0  | 0  | 0  |
| Other Sex Offenses  | F      | 0            | 0      | 0     | 0      | 0  | 0   | 0         | 0  | 0  | 0  | 0  |
| Drug Abuse Violations   | M<br>F | 0            | 0      | 0     | 0      | 0  | 0   | 0         | 0  | 0  | 0  | 0  |
|   | М      | 0            | 0      | 0     | 0      | 0  | 0   | 0         | 0  | 0  | 0  | 0  |
| Gambling  | F<br>M | 0            | 0      | 0     | 0      | 0  | 0   | 0         | 0  | 0  | 0  | 0  |
| Offenses Against Family & Children  | F      | 0            | 0      | 0     | 1      | 0  | 1   | 2         | 0  | 0  | 0  | 0  |
| Driving a Lindon the Juffice.   | M      | 0            | 0      | 0     | 0      | 0  | 0   | 0         | 0  | 1  | 3  | 1  |
| Driving Under the Influence   | F<br>M | 0            | 0      | 0     | 0      | 0  | 2   | 3         | 0  | 2  | 0  | 0  |
| Liquor Laws   | F      | 0            | 0      | 0     | 0      | 0  | 0   | 0         | 2  | 0  | 0  | 0  |
| Drunkeness  | M<br>F | 0            | 0      | 0     | 0      | 0  | 0   | 0         | 0  | 0  | 0  | 0  |
|   | М      | 0            | 0      | 0     | 0      | 0  | 0   | 0         | 0  | 0  | 0  | 0  |
| Disorderly Conduct  | F      | 0            | 0      | 0     | 0      | 0  | 0   | 0         | 0  | 0  | 0  | 0  |
| Vagrancy  | M<br>F | 0            | 0      | 0     | 0      | 0  | 0 0 | 0         | 0  | 0  | 0  | 0  |
| All Oil - | М      | 0            | 0      | 0     | 0      | 1  | 1   | 2         | 4  | 1  | 4  | 5  |
| All Other Offenses (except Traffic)   | F<br>M | 0            | 0      | 0     | 0      | 0  | 0   | 0         | 0  | 0  | 0  | 0  |
| Suspicion   | F      | 0            | 0      | 0     | 0      | 0  | 0   | 0         | 0  | 0  | 0  | 0  |
| Curfew and Loitering Law Violations   | M      | 0            | 0      | 0     | 0      | 0  | 0   | 0         | 0  | 0  | 0  | 0  |
| Currew and Loitening Law Violations   | F<br>M | 0            | 0      | 0     | 0      | 0  | 0   | 0         | 0  | 0  | 0  | 0  |
| Runaway   | F      | 0            | 0      | 0     | 0      | 0  | 0   | 0         | 0  | 0  | 0  | 0  |
| GRAND TOTAL   |        | 1            | 0      | 0     | 7      | 3  | 9   | 20        | 15 | 9  | 11 | 10 |

<sup>\*</sup>The criminal statistics within this publication are only those criminal statistics reported to the Uniform Crime Reporting Program by the participating law enforcement agencies.

### **Lander Co SO Arrests By Offense and Age**

| 22 | 23 | 24     | 25-29   | 30-34  | 35-39  | 40-44  | 45-49  | 50-54 | 55-59 | 60-64 | over<br>64 | Total >18 | Grand Total |
|----|----|--------|---------|--------|--------|--------|--------|-------|-------|-------|------------|-----------|-------------|
| 0  | 0  | 0      | 0       | 0      | 0      | 0<br>0 | 0      | 0     | 0     | 0     | 0          | 0         | 0           |
| 0  | 0  | 0      | 0       | 0      | 0      | 0      | 0      | 0     | 0     | 0     | 0          | 0         | 0           |
| 0  | 0  | 0      | 0       | 0      | 0      | 0      | 0      | 0     | 0     | 0     | 0          | 0         | 0           |
| 0  | 0  | 0      | 0       | 0      | 0      | 0      | 0      | 0     | 0     | 0     | 0          | 0         | 0           |
| 0  | 0  | 0      | 0       | 0      | 0      | 0      | 0      | 0     | 0     | 0     | 0          | 0         | 0           |
| 0  | 0  | 0      | 2<br>0  | 0      | 0      | 1      | 0      | 0     | 0     | 0     | 1<br>0     | 8<br>1    | 8<br>1      |
| 0  | 0  | 0      | 8       | 5<br>1 | 0 2    | 4<br>0 | 0      | 0     | 1 0   | 0     | 0          | 21<br>7   | 23<br>10    |
| 0  | 1  | 1      | 1       | 4      | 0      | 2      | 1      | 0     | 0     | 0     | 0          | 14        | 18          |
| 0  | 0  | 0      | 3       | 0      | 0      | 0      | 0      | 0     | 0     | 0     | 0          | 3         | 3<br>5      |
| 0  | 0  | 0      | 0       | 0      | 0      | 0      | 0      | 0     | 0     | 0     | 0          | 0 2       | 0<br>3      |
| 0  | 0  | 0      | 0       | 0      | 0      | 0      | 0      | 0     | 0     | 0     | 0          | 0         | 0           |
| 0  | 0  | 0      | 0       | 0      | 0      | 0      | 0      | 0     | 0     | 0     | 0          | 0         | 0           |
| 0  | 0  | 0      | 0       | 0      | 0      | 0      | 0      | 0     | 0     | 0     | 0          | 0         | 0           |
| 0  | 0  | 0      | 0       | 0      | 0      | 0      | 0      | 0     | 0     | 0     | 0          | 0         | 0           |
| 0  | 0  | 0      | 0       | 0      | 0      | 0      | 0      | 0     | 0     | 0     | 0          | 0         | 0           |
| 0  | 0  | 0      | 0       | 0      | 0      | 0      | 0      | 0     | 0     | 0     | 0          | 0         | 0           |
| 0  | 0  | 1<br>0 | 0<br>0  | 0      | 0      | 0      | 1<br>0 | 0     | 0     | 0     | 1<br>0     | 3<br>0    | 3<br>0      |
| 0  | 0  | 0      | 0       | 0      | 0      | 0      | 0      | 0     | 0     | 0     | 0          | 1 0       | 2           |
| 0  | 0  | 0      | 1       | 0      | 0      | 0      | 0      | 0     | 0     | 0     | 0          | 1         | 1           |
| 0  | 0  | 0      | 0       | 0      | 0      | 0      | 0      | 0     | 0     | 0     | 0          | 0         | 0           |
| 0  | 0  | 0      | 0       | 0      | 0      | 0      | 0      | 0     | 0     | 0     | 0          | 0         | 0           |
| 0  | 0  | 0      | 0       | 0      | 0      | 0      | 0      | 0     | 0     | 0     | 0          | 0         | 0           |
| 0  | 0  | 0      | 0       | 0      | 0      | 0      | 0      | 0     | 0     | 0     | 0          | 0         | 0           |
| 0  | 0  | 0      | 0       | 0      | 0      | 0      | 0      | 0     | 0     | 0     | 0          | 0         | 0           |
| 0  | 0  | 2      | 2       | 0      | 0      | 1      | 0      | 1     | 0     | 0     | 0          | 7         | 7           |
| 0  | 0  | 0      | 0       | 0<br>5 | 0      | 0<br>5 | 3      | 0     | 0     | 3     | 0          | 34        | 34          |
| 0  | 0  | 0      | 1       | 0      | 1      | 1      | 1      | 0     | 0     | 0     | 0          | 4         | 4           |
| 0  | 0  | 0      | 0       | 0      | 0      | 0      | 0      | 0     | 0     | 0     | 0          | 2         | 2           |
| 0  | 0  | 0      | 0       | 0      | 0      | 0      | 0      | 0     | 0     | 0     | 0          | 0         | 0           |
| 0  | 0  | 0      | 2       | 0      | 0      | 0      | 0      | 0     | 0     | 0     | 0          | 2         | 2           |
| 0  | 0  | 0      | 0       | 0      | 0      | 0      | 0      | 0     | 0     | 0     | 0          | 0         | 0           |
| 3  | 0  | 3      | 0<br>11 | 9      | 0      | 0      | 0      | 0     | 0 2   | 0     | 0          | 0<br>54   | 0<br>56     |
| 2  | 3  | 1      | 3       | 3      | 0      | 3      | 1      | 1     | 0     | 0     | 0          | 23        | 23          |
| 0  | 0  | 0      | 0<br>0  | 0<br>0 | 0<br>0 | 0<br>0 | 0<br>0 | 0     | 0     | 0     | 0          | 0         | 0           |
| 0  | 0  | 0      | 0       | 0      | 0      | 0      | 0      | 0     | 0     | 0     | 0          | 0         | 0           |
| 0  | 0  | 0      | 0       | 0      | 0      | 0      | 0      | 0     | 0     | 0 0   | 0          | 0         | 0           |
| 8  | 7  | 9      | 44      | 28     | 10     | 19     | 8      | 6     | 4     | 4     | 4          | 196       | 216         |

#### Las Vegas Metro PD Arrests By Offense and Age

| OFFENSE                               | SEX    | 9 &<br>Under | 10 -12   | 13-14      | 15         | 16         | 17         | Total <18  | 18         | 19         | 20         | 21         |
|---------------------------------------|--------|--------------|----------|------------|------------|------------|------------|------------|------------|------------|------------|------------|
| Murder                                | M<br>F | 0            | 0        | 1          | 0          | 0          | 1          | 2          | 2<br>1     | 6<br>0     | 2          | 1<br>0     |
| Muldel                                | M      | 0            | 0        | 0          | 0          | 0          | 1          | 1          | 1          | 0          | 0          | 1          |
| Manslaughter by Negligence            | F      | 0            | 0        | 0          | 0          | 0          | 0          | 0          | 0          | 0          | 0          | 0          |
| Forcible Rape                         | M<br>F | 0            | 0        | 6<br>0     | 1          | 1          | 2          | 10<br>0    | 4          | 3          | 7<br>0     | 3          |
| ·                                     | М      | 0            | 8        | 22         | 31         | 65         | 66         | 192        | 82         | 83         | 60         | 44         |
| Robbery                               | F<br>M | 5            | 3<br>27  | 9<br>57    | 13<br>38   | 12<br>48   | 10<br>50   | 47<br>225  | 11<br>54   | 14<br>62   | 20<br>64   | 14<br>94   |
| Aggravated Assault                    | F      | 0            | 2        | 17         | 17         | 21         | 22         | 79         | 21         | 22         | 24         | 36         |
| Other Assaults                        | M<br>F | 5<br>2       | 56<br>32 | 132<br>121 | 112<br>104 | 152<br>102 | 145<br>106 | 602<br>467 | 165<br>109 | 205<br>122 | 223<br>98  | 262<br>174 |
| Other Assaults                        | M      | 1            | 13       | 37         | 43         | 37         | 41         | 172        | 53         | 47         | 50         | 38         |
| Burglary                              | F      | 0            | 3        | 6          | 2          | 2          | 4          | 17         | 5          | 10         | 4          | 5          |
| LarcenyTheft                          | M<br>F | 4            | 55<br>53 | 192<br>176 | 196<br>196 | 203<br>223 | 222<br>203 | 872<br>854 | 227<br>226 | 190<br>169 | 174<br>158 | 140<br>140 |
| Editiony Thore                        | M      | 0            | 2        | 5          | 10         | 10         | 11         | 38         | 28         | 19         | 19         | 28         |
| Motor Vehicle Theft                   | F      | 0            | 0        | 2          | 2          | 2          | 3          | 9          | 5          | 0          | 4          | 3          |
| Arson                                 | M<br>F | 0            | 0        | 0          | 0          | 0          | 0          | 0          | 1<br>0     | 0          | 3          | 0          |
|                                       | М      | 0            | 0        | 0          | 0          | 1          | 2          | 3          | 5          | 11         | 4          | 19         |
| Forgery & Counterfeiting              | F<br>M | 0            | 0        | 0          | 0          | 5          | 0          | 0<br>14    | 5<br>7     | 6<br>17    | 6<br>14    | 10<br>19   |
| Fraud                                 | F      | 0            | 0        | 1          | 0          | 2          | 1          | 4          | 4          | 9          | 8          | 12         |
| Entre transf                          | М      | 0            | 0        | 0          | 0          | 1          | 0          | 1          | 2          | 12         | 8          | 7          |
| Embezzlement                          | F<br>M | 0            | 0        | 0          | 0<br>15    | 23         | 0<br>17    | 0<br>64    | 2<br>28    | 32         | 5<br>22    | 9<br>17    |
| Stolen Property-Buy, Possess, Receive | F      | 0            | 0        | 1          | 3          | 3          | 5          | 12         | 7          | 7          | 5          | 12         |
| Vandaliam                             | М      | 5            | 39       | 165        | 114        | 156        | 138        | 617        | 89         | 63         | 53         | 40         |
| Vandalism                             | F<br>M | 0            | 3        | 10<br>12   | 7<br>15    | 17         | 8<br>28    | 32<br>72   | 10<br>32   | 13<br>39   | 6<br>44    | 3<br>41    |
| Weapons-carrying, possession, etc     | F      | 0            | 0        | 0          | 1          | 1          | 0          | 2          | 1          | 5          | 2          | 10         |
| Prostitution & Commercialized Vice    | M<br>F | 0            | 0        | 0          | 0          | 0<br>13    | 1<br>22    | 1<br>44    | 11<br>161  | 13<br>199  | 18<br>236  | 18<br>214  |
| Frostitution & Commercialized vice    | M      | 2            | 4        | 13         | 10         | 10         | 10         | 49         | 14         | 12         | 14         | 28         |
| Other Sex Offenses                    | F      | 0            | 0        | 2          | 1          | 0          | 2          | 5          | 3          | 7          | 2          | 4          |
| Drug Abuse Violations                 | M<br>F | 0            | 4        | 85<br>15   | 103<br>21  | 154<br>23  | 223<br>31  | 569<br>90  | 394<br>71  | 451<br>65  | 441<br>76  | 424<br>92  |
| 2. dg / 15 do 3 1.0 dd 10. 10         | М      | 0            | 0        | 0          | 0          | 0          | 0          | 0          | 0          | 1          | 0          | 0          |
| Gambling                              | F<br>M | 0            | 0        | 0          | 0          | 0          | 0          | 0          | 1 2        | 0          | 0          | 0          |
| Offenses Against Family & Children    | F      | 0            | 0        | 1          | 0          | 0          | 0          | 1          | 4          | 2          | 4<br>5     | 6<br>7     |
|                                       | М      | 0            | 0        | 2          | 1          | 6          | 22         | 31         | 95         | 114        | 165        | 203        |
| Driving Under the Influence           | F<br>M | 0            | 5        | 0<br>53    | 0<br>89    | 167        | 8<br>247   | 12<br>561  | 26<br>302  | 42<br>305  | 50<br>230  | 84<br>58   |
| Liquor Laws                           | F      | 0            | 3        |            | 38         | 66         | 82         | 211        | 93         | 90         | 79         | 16         |
| Drunkonoss                            | M<br>F | 0            | 0        | 0          | 0          | 0          | 0          | 0          | 0          | 0          | 0          | 0          |
| Drunkeness                            | M      | 0            | 0        | 0          | 0          | 0          | 0          | 0<br>12    | 0<br>18    | 0<br>11    | 0<br>13    | 0<br>47    |
| Disorderly Conduct                    | F      | 0            | 0        | 3          | 2          | 2          | 3          | 10         | 3          | 4          | 3          | 3          |
| Vagrancy                              | M<br>F | 0            | 0        | 4<br>0     | 7<br>3     | 6<br>2     | 5<br>5     | 22<br>10   | 28<br>87   | 29<br>93   | 21<br>105  | 5<br>1     |
| vagianty                              | M      | 2            | 23       | 187        | 187        | 306        | 357        | 1,062      | 566        | 671        | 660        | 636        |
| All Other Offenses (except Traffic)   | F      | 0            | 7        | 57         | 75         | 92         | 107        | 338        | 225        | 360        | 448        | 492        |
| Suspicion                             | M<br>F | 0            | 0        | 0          | 0          | 0          | 0          | 0          | 0          | 0          | 0          | 0          |
|                                       | М      | 1            | 11       | 132        | 205        | 298        | 378        | 1,025      | 0          | 0          | 0          | 0          |
| Curfew and Loitering Law Violations   | F      | 0            | 17       | 93         | 95         | 148        | 115        | 468        | 0          | 0          | 0          | 0          |
| Runaway                               | M<br>F | 0<br>0       | 0<br>0   |            | 0<br>0     | 0          |
| GRAND TOTAL                           |        | 30           | 371      | 1,653      | 1,771      | 2,392      | 2,712      | 8,929      | 3,291      | 3,644      | 3,657      | 3,520      |

<sup>\*</sup>The criminal statistics within this publication are only those criminal statistics reported to the Uniform Crime Reporting Program by the participating law enforcement agencies.

# **Las Vegas Metro PD Arrests By Offense and Age**

| 22        | 23        | 24        | 25-29       | 30-34       | 35-39       | 40-44       | 45-49       | 50-54       | 55-59     | 60-64    | over<br>64 | Total >18      | Grand Total    |
|-----------|-----------|-----------|-------------|-------------|-------------|-------------|-------------|-------------|-----------|----------|------------|----------------|----------------|
| 3         | 5<br>1    | 0         | 20<br>3     | 13<br>1     | 7<br>1      | 1<br>1      | 5<br>2      | 5<br>0      | 3<br>0    | 1<br>0   | 0          | 74<br>10       | 76<br>10       |
| 1         | 0         | 1         | 1           | 2           | 1           | 0           | 1           | 0           | 0         | 0        | 1          | 10             | 11             |
| 2         | 6         | 0<br>5    | 1<br>16     | 1<br>12     | 0<br>14     | 9           | 4           | 3           | 0         | 0        | 1          | 90             | 100            |
| 39        | 0<br>51   | 0<br>38   | 0<br>157    | 0<br>111    | 0<br>62     | 0<br>62     | 0<br>39     | 0<br>27     | 0<br>11   | 0<br>5   | 0          | 0<br>871       | 0<br>1,063     |
| 14        | 12        | 14        | 33          | 20          | 7           | 6           | 5           | 5           | 2         | 0        | 1          | 178            | 225            |
| 76<br>38  | 74<br>46  | 69<br>29  | 333<br>177  | 316<br>119  | 241<br>108  | 221<br>109  | 209<br>79   | 137<br>51   | 69<br>25  | 25<br>6  | 29<br>9    | 2,073<br>899   | 2,298<br>978   |
| 291       | 291       | 261       | 1,336       | 1,079       | 816         | 743         | 610         | 407         | 174       | 93       | 97         | 7,053          | 7,655          |
| 156<br>26 | 152<br>24 | 150<br>26 | 554<br>92   | 361<br>84   | 310<br>42   | 243<br>54   | 208<br>45   | 155<br>17   | 62<br>7   | 22<br>1  | 24<br>0    | 2,900<br>606   | 3,367<br>778   |
| 131       | 5<br>133  | 2<br>118  | 27<br>540   | 13<br>441   | 15<br>366   | 11<br>439   | 10<br>404   | 231         | 1<br>134  | 0<br>67  | 0<br>46    | 120<br>3,781   | 137<br>4,653   |
| 147       | 122       | 119       | 441         | 287         | 273         | 227         | 211         | 135         | 64        | 34       | 31         | 2,784          | 3,638          |
| 13<br>4   | 13<br>4   | 6<br>6    | 63<br>16    | 41<br>11    | 24<br>9     | 21<br>5     | 16<br>4     | 6<br>0      | 3<br>1    | 1<br>0   | 0          | 301<br>72      | 339<br>81      |
| 0         | 0         | 1         | 3           | 3           | 2           | 2           | 0           | 0           | 0         | 0        | 0          | 15             | 15             |
| 26        | 1 14      | 0<br>19   | 1<br>97     | 2<br>92     | 0<br>60     | 0<br>68     | 38          | 0<br>19     | 0<br>14   | 3        | 1          | 4<br>490       | 493            |
| 11<br>23  | 13<br>22  | 14<br>15  | 62<br>95    | 46<br>99    | 36<br>66    | 34<br>80    | 20<br>60    | 9<br>46     | 3<br>22   | 1 8      | 7          | 277<br>600     | 277<br>614     |
| 13        | 14        | 19        | 71          | 36          | 35          | 24          | 26          | 14          | 8         | 4        | 3          | 300            | 304            |
| 9         | 7         | 8<br>6    | 21<br>19    | 23<br>18    | 20<br>13    | 10<br>14    | 12<br>8     | 6<br>6      | 6<br>3    | 4<br>1   | 0          | 155<br>120     | 156<br>120     |
| 32        | 24        | 23        | 129         | 109         | 65          | 56          | 34          | 16          | 9         | 1        | 1          | 598            | 662            |
| 31        | 13<br>37  | 8<br>36   | 30<br>130   | 34<br>75    | 15<br>59    | 12<br>58    | 7<br>63     | 1<br>17     | 14        | 0        | 0          | 161<br>777     | 173<br>1,394   |
| 1<br>39   | 4<br>37   | 6<br>32   | 15<br>177   | 11<br>128   | 17<br>87    | 12<br>70    | 6<br>46     | 4<br>28     | 1<br>18   | 2        | 2          | 113<br>830     | 145<br>902     |
| 4         | 5         | 5         | 24          | 120         | 4           | 12          | 2           | 1           | 1         | 2        | 0          | 90             | 92             |
| 24<br>223 | 10<br>202 | 23<br>182 | 90<br>551   | 105<br>304  | 89<br>234   | 62<br>212   | 47<br>143   | 32<br>88    | 22<br>27  | 15<br>9  | 18<br>1    | 597<br>2,986   | 598<br>3,030   |
| 29        | 27        | 18        | 110         | 92          | 91          | 108         | 113         | 106         | 70        | 40       | 18         | 890            | 939            |
| 403       | 419       | 3<br>352  | 15<br>1,619 | 13<br>1,168 | 6<br>796    | 14<br>754   | 10<br>521   | 6<br>321    | 130       | 0<br>53  | 0<br>16    | 95<br>8,262    | 100<br>8,831   |
| 90        | 87        | 90        | 363         | 251         | 184         | 156         | 114         | 58          | 23        | 2        | 3          | 1,725          | 1,815          |
| 0         | 0         | 0         | 0           | 0           | 0           | 2<br>1      | 1<br>0      | 1<br>0      | 0         | 0<br>0   | 0          | 5<br>2         | 5<br>2         |
| 2         | 4         | 7<br>9    | 27<br>42    | 20<br>26    | 18<br>23    | 11<br>12    | 9<br>6      | 7<br>2      | 6<br>3    | 0<br>2   | 0<br>1     | 124<br>152     | 124<br>153     |
| 218       | 236       | 242       | 1,249       | 1,001       | 781         | 636         | 551         | 382         | 237       | 126      | 95         | 6,331          | 6,362          |
| 51<br>51  | 89<br>50  | 85<br>53  | 354<br>205  | 275<br>213  | 228<br>263  | 191<br>324  | 195<br>397  | 102<br>394  | 56<br>187 | 31<br>97 | 24<br>56   | 1,913<br>3,185 | 1,925<br>3,746 |
| 11        | 11        | 11<br>0   | 49<br>0     | 40<br>0     | 39<br>0     | 61<br>0     | 65<br>0     | 57<br>0     | 20<br>0   | 5<br>0   | 5<br>0     | 652<br>0       | 863<br>0       |
| 0         | 0         | 0         | 0           | 0           | 0           | 0           | 0           | 0           | 0         | 0        | 0          | 0              | 0              |
| 36<br>4   | 40<br>8   | 32<br>7   | 104<br>20   | 76<br>11    | 68<br>16    | 53<br>13    | 60<br>8     | 43<br>5     | 26<br>3   | 3        | 7<br>0     | 637<br>108     | 649<br>118     |
| 8         | 12        | 10        | 98          | 70          | 74          | 156         | 180         | 157         | 130       | 35       | 20         | 1,033          | 1,055          |
| 608       | 8<br>683  | 9<br>646  | 21<br>3,326 | 16<br>2,839 | 12<br>2,445 | 18<br>2,609 | 18<br>2,645 | 29<br>1,850 | 5<br>969  | 2<br>462 | 1<br>157   | 432<br>21,772  | 22,834         |
| 573<br>0  | 538<br>0  | 585<br>0  | 1,742<br>0  | 961<br>0    | 702<br>0    | 697<br>0    | 548<br>0    | 338<br>0    | 99<br>0   | 27<br>0  | 38<br>0    | 8,373<br>0     | 8,711<br>0     |
| 0         | 0         | 0         | 0           | 0           | 0           | 0           | 0           | 0           | 0         | 0        | 0          | 0              | 0              |
| 0         | 0         | 0         | 0           | 0           | 0           | 0           | 0           | 0           | 0         | 0        | 0          | 0              | 1,025<br>468   |
| 0         | 0         | 0         | 0           | 0           | 0           | 0           | 0           | 0           | 0         | 0        | 0          | 0              | 0              |
| 3,531     | 3,564     | 3,400     | 14,669      | 11,081      | 8,844       | 8,694       | 7,806       | 5,328       | 2,672     | 1,207    | 722        | 85,630         | 94,559         |

### Lincoln Co SO Arrests by Offense and Age

| OFFENSE                               | CEV    | 9 &        | 10 10 | 12.14 | 15 | 16 | 17 | Total <18 | 18 | 19       | 20  | 24     |
|---------------------------------------|--------|------------|-------|-------|----|----|----|-----------|----|----------|-----|--------|
| OTTENSE                               | M      | Under<br>0 | 0     | 0     | 0  | 0  | 0  | 0         | 0  | 0        | 20  | 21     |
| Murder                                | F      | 0          | 0     | 0     | 0  | 0  | 0  | 0         | 0  | 0        | 0   | 0      |
| Manslaughter by Negligence            | M<br>F | 0          | 0     | 0     | 0  | 0  | 0  | 0         | 0  | 0        | 0   | 0      |
|                                       | М      | 0          | 0     | 0     | 0  | 0  | 0  | 0         | 0  | 0        | 0   | 1      |
| Forcible Rape                         | F<br>M | 0          | 0     | 0     | 0  | 0  | 0  | 0         | 0  | 0        | 0   | 0      |
| Robbery                               | F      | 0          | 0     | 0     | 0  | 0  | 0  | 0         | 0  | 0        | 0   | 0      |
| A                                     | M      | 0          | 0     | 0     | 0  | 0  | 0  | 0         | 0  | 0        | 0   | 0      |
| Aggravated Assault                    | F<br>M | 0          | 0     | 0     | 0  | 0  | 0  | 0         | 0  | <u>0</u> | 0   | 0      |
| Other Assaults                        | F      | 0          | 0     | 0     | 0  | 0  | 0  | 0         | 0  | 0        | 0   | 0      |
| Burglary                              | M<br>F | 0          | 0     | 0     | 0  | 0  | 0  | 0         | 2  | 0        | 1 0 | 0      |
| Dargiary                              | M      | 0          | 0     | 0     | 0  | 0  | 0  | 0         | 0  | 0        | 0   | 0      |
| LarcenyTheft                          | F      | 0          | 0     | 0     | 0  | 0  | 0  | 0         | 0  | 0        | 0   | 0      |
| Motor Vehicle Theft                   | M<br>F | 0          | 0     | 0     | 0  | 0  | 0  | 0         | 0  | 0        | 0   | 0      |
|                                       | М      | 0          | 0     | 0     | 0  | 0  | 0  | 0         | 0  | 0        | 0   | 0      |
| Arson                                 | F<br>M | 0          | 0     | 0     | 0  | 0  | 0  | 0         | 0  | 0        | 0   | 0      |
| Forgery & Counterfeiting              | F      | 0          | 0     | 0     | 0  | 0  | 0  | 0         | 0  | 0        | 0   | 0      |
|                                       | М      | 0          | 0     | 0     | 0  | 0  | 0  | 0         | 0  | 0        | 0   | 0      |
| Fraud                                 | F<br>M | 0          | 0     | 0     | 0  | 0  | 0  | 0         | 0  | 0        | 0   | 0      |
| Embezzlement                          | F      | 0          | 0     | 0     | 0  | 0  | 0  | 0         | 0  | 0        | 0   | 0      |
| Otalan Danasata Roma Bassasa Bassina  | M      | 0          | 0     | 0     | 0  | 0  | 0  | 0         | 0  | 0        | 0   | 1      |
| Stolen Property-Buy, Possess, Receive | F<br>M | 0          | 0     | 0     | 0  | 0  | 0  | 0         | 0  | 0        | 0   | 0      |
| Vandalism                             | F      | 0          | 0     | 0     | 0  | 0  | 0  | 0         | 0  | 0        | 0   | 0      |
| Wannana annian annian ata             | M      | 0          | 0     | 0     | 0  | 0  | 0  | 0         | 1  | 0        | 0   | 0      |
| Weapons-carrying, possession, etc.    | F<br>M | 0          | 0     | 0     | 0  | 0  | 0  | 0         | 0  | 0        | 0   | 0      |
| Prostitution & Commercialized Vice    | F      | 0          | 0     | 0     | 0  | 0  | 0  | 0         | 0  | 0        | 0   | 0      |
| Other Sex Offenses                    | M<br>F | 0          | 0     | 0     | 0  | 0  | 0  | 0         | 0  | 0        | 0   | 0      |
| Other Sex Orienses                    | М      | 0          | 0     | 0     | 1  | 0  | 0  | 1         | 1  | 0        | 0   | 1      |
| Drug Abuse Violations                 | F      | 0          | 0     | 0     | 0  | 0  | 0  | 0         | 0  | 0        | 0   | 0      |
| Gambling                              | M<br>F | 0          | 0     | 0     | 0  | 0  | 0  | 0<br>0    | 0  | 0        | 0   | 0      |
|                                       | M      | 0          | 0     | 0     | 0  | 0  | 0  | 0         | 0  | 0        | 0   | 0      |
| Offenses Against Family & Children    | F      | 0          | 0     | 0     | 0  | 0  | 0  | 0         | 0  | 0        | 0   | 0      |
| Driving Under the Influence           | M<br>F | 0          | 0     | 0     | 0  | 0  | 0  | 0         | 0  | 0        | 0   | 0<br>1 |
|                                       | М      | 0          | 0     | 0     | 0  | 0  | 0  | 0         | 0  | 0        | 0   | 0      |
| Liquor Laws                           | F<br>M | 0          | 0     | 0     | 0  | 0  | 0  | 0         | 0  | 0        | 0   | 0      |
| Drunkeness                            | F      | 0          | 0     | 0     | 0  | 0  | 0  | 0         | 0  | 0        | 0   | 0      |
| Disconded Conduct                     | M      | 0          | 0     | 0     | 0  | 0  | 0  | 0         | 0  | 0        | 0   | 0      |
| Disorderly Conduct                    | F<br>M | 0          | 0     | 0     | 0  | 0  | 0  | 0         | 0  | 0        | 0   | 0      |
| Vagrancy                              | F      | 0          | 0     | 0     | 0  | 0  | 0  | 0         | 0  | 0        | 0   | 0      |
| All Other Offenses (except Traffic)   | M<br>F | 0          | 0     | 0     | 0  | 0  | 0  | 0<br>0    | 0  | 1<br>0   | 0   | 1      |
| All Other Orienses (except Hallic)    | M      | 0          | 0     | 0     | 0  | 0  | 0  | 0         | 0  | 0        | 0   | 0      |
| Suspicion                             | F      | 0          | 0     | 0     | 0  | 0  | 0  | 0         | 0  | 0        | 0   | 0      |
| Curfew and Loitering Law Violations   | M<br>F | 0          | 0     | 0     | 0  | 0  | 0  | 0<br>0    | 0  | 0        | 0   | 0      |
|                                       | M      | 0          | 0     | 0     | 0  | 0  | 0  | 0         | 0  | 0        | 0   | 0      |
| Runaway                               | F      | 0          | 0     | 0     | 0  | 0  | 0  | 0         | 0  | 0        | 0   | 0      |
| GRAND TOTAL                           |        | 0          | 0     | 0     | 1  | 0  | 0  | 1         | 5  | 2        | 1   | 5      |

<sup>\*</sup>The criminal statistics within this publication are only those criminal statistics reported to the Uniform Crime Reporting Program by the participating law enforcement agencies.

# **Lincoln Co SO Arrests by Offense and Age**

| 22  | 23 | 24     | 25-29  | 30-34  | 35-39  | 40-44  | 45-49  | 50-54 | 55-59  | 60-64  | over<br>64 | Total >18 | Grand Total |
|-----|----|--------|--------|--------|--------|--------|--------|-------|--------|--------|------------|-----------|-------------|
| 0   | 0  | 0      | 0      | 0      | 0      | 0      | 0      | 0     | 0      | 0      | 0          | 0         | 0           |
| 0   | 0  | 0      | 0      | 0      | 0      | 0      | 0      | 0     | 0      | 0      | 0          | 0         | 0           |
| 0   | 0  | 0      | 0      | 0      | 0      | 0      | 0      | 0     | 0      | 0      | 0          | 1         | 1           |
| 0   | 0  | 0      | 0      | 0      | 0      | 0      | 0      | 0     | 0      | 0      | 0          | 0         | 0           |
| 0   | 0  | 0      | 0      | 0      | 0      | 0      | 0      | 0     | 0      | 0      | 0          | 0         | 0           |
| 0   | 0  | 1<br>0 | 1 0    | 0      | 0<br>0 | 0<br>0 | 0      | 0     | 0      | 0      | 0          | 2<br>0    | 2 0         |
| 0   | 2  | 4<br>1 | 4 2    | 1<br>0 | 2<br>1 | 2<br>1 | 2      | 0     | 0      | 1<br>0 | 0          | 20<br>5   | 20<br>5     |
| 0   | 0  | 0      | 0      | 0      | 0      | 0      | 0      | 0     | 0      | 0      | 0          | 3         | 3           |
| 0   | 0  | 0      | 0      | 0      | 0      | 1      | 0      | 0     | 0      | 0      | 0          | 3<br>1    | 1           |
| 0   | 0  | 0      | 0      | 0      | 0      | 0      | 0      | 0     | 0      | 1 0    | 0          | 1 0       | 0           |
| 0   | 0  | 0      | 0      | 1      | 0      | 0      | 0      | 0     | 0      | 0      | 0          | 1         | 1           |
| 0   | 0  | 0      | 0      | 0      | 0      | 0      | 0      | 0     | 0      | 0      | 0          | 0         | 0           |
| 0   | 0  | 0      | 0      | 0      | 0      | 0      | 0 0    | 0 0   | 0      | 0      | 0          | 0         | 0           |
| 0   | 0  | 0      | 0      | 0      | 0      | 0      | 1      | 0     | 0      | 0      | 1          | 2         | 2           |
| 0   | 0  | 0      | 0      | 0      | 0      | 0      | 0      | 0     | 0      | 0      | 0          | 0         | 0           |
| 0   | 1  | 0      | 0      | 0      | 0      | 0      | 0      | 0     | 0      | 0      | 0          | 1         | 1           |
| 0   | 0  | 0      | 0      | 0      | 0      | 0      | 0      | 0     | 0      | 0      | 0          | 0         | 0           |
| 0   | 0  | 0      | 0      | 0      | 0      | 0      | 0      | 0     | 0      | 0      | 0          | 0         | 0           |
| 0   | 0  | 0      | 0      | 1      | 0      | 1      | 0      | 0     | 0      | 0      | 2          | 5         | 5<br>0      |
| 0   | 0  | 0      | 0      | 0      | 0      | 0      | 0      | 0     | 0      | 0      | 0          | 0         | 0           |
| 0   | 0  | 0      | 0      | 0      | 0      | 0      | 0      | 0     | 0      | 0      | 0          | 0         | 0           |
| 0   | 0  | 0      | 0      | 0      | 0      | 0      | 0      | 0     | 0      | 0      | 0          | 0         | 0           |
| 0   | 0  | 2      | 4<br>0 | 1<br>1 | 1<br>1 | 2<br>1 | 3<br>1 | 0     | 1<br>0 | 2<br>0 | 0          | 20<br>4   | 21<br>4     |
| 0   | 0  | 0      | 0      | 0      | 0      | 0      | 0      | 0     | 0      | 0      | 0          | 0         | 0           |
| 0   | 0  | 0      | 0      | 0      | 1      | 0      | 0      | 0     | 0      | 0      | 0          | 1         | 1           |
| 1   | 0  | 0      | 2      | 3      | 3      | 3      | 0<br>4 | 2     | 0      | 0      | 3          | 0<br>25   | 0<br>25     |
| 1 0 | 1  | 0      | 0      | 1 0    | 0      | 2      | 2      | 1 0   | 0      | 1      | 0          | 10        | 10          |
| 0   | 0  | 0      | 0      | 0      | 0      | 0      | 0      | 0     | 0      | 0      | 0          | 0         | 0           |
| 0   | 0  | 0      | 0      | 0      | 0<br>0 | 0<br>0 | 0      | 0     | 0      | 0      | 0<br>0     | 0         | 0<br>0      |
| 1   | 0  | 0      | 1<br>0 | 1<br>0 | 0      | 0      | 1<br>0 | 0     | 0      | 0      | 0          | 4<br>0    | 4<br>0      |
| 0   | 0  | 0      | 0      | 0      | 0      | 0      | 0      | 0     | 0      | 0      | 0          | 0         | 0           |
| 0   | 0  | 0      | 0      | 0      | 0      | 1      | 0      | 0     | 0      | 0      | 0          | 0<br>5    | 5           |
| 0   | 0  | 0      | 0      | 0      | 0      | 0      | 0      | 0     | 0      | 0      | 0          | 0         | 0           |
| 0   | 0  | 0      | 0      | 0      | 0      | 0      | 0      | 0     | 0      | 0      | 0          | 0         | 0           |
| 0   | 0  | 0      | 0      | 0      | 0      | 0      | 0      | 0     | 0      | 0      | 0          | 0         | 0           |
| 0   | 0  | 0      | 0      | 0      | 0      | 0      | 0      | 0     | 0      | 0      | 0          | 0         | 0           |
| 5   | 6  | 8      | 15     | 10     | 11     | 15     | 16     | 3     | 3      | 6      | 6          | 117       | 118         |

### **Lovelock PD Arrests By Offense and Age**

| OFFENSE                               | SEX    | 9 &<br>Under | 10 -12 | 13-14 | 15     | 16     | 17 | Total <18 | 18 | 19 | 20 | 21     |
|---------------------------------------|--------|--------------|--------|-------|--------|--------|----|-----------|----|----|----|--------|
| Murder                                | M<br>F | 0            | 0      | 0     | 0      | 0      | 0  | 0         | 0  | 0  | 0  | 0      |
|                                       | М      | 0            | 0      | 0     | 0      | 0      | 0  | 0         | 0  | 0  | 0  | 0      |
| Manslaughter by Negligence            | F<br>M | 0            | 0      | 0     | 0      | 0      | 0  | 0         | 0  | 0  | 0  | 0      |
| Forcible Rape                         | F      | 0            | 0      | 0     | 0      | 0      | 0  | 0         | 0  | 0  | 0  | 0      |
| Robbery                               | M<br>F | 0            | 0      | 0     | 0      | 0      | 0  | 0         | 0  | 0  | 0  | 0      |
| Robbery                               | M      | 0            | 0      | 0     | 0      | 0      | 0  | 0         | 0  | 0  | 0  | 0      |
| Aggravated Assault                    | F      | 0            | 0      | 0     | 0      | 0      | 0  | 0         | 0  | 0  | 0  | 0      |
| Other Assaults                        | M<br>F | 0            | 0      | 0     | 0      | 0      | 0  | 0         | 0  | 0  | 0  | 0      |
|                                       | М      | 0            | 0      | 0     | 1      | 0      | 0  | 1         | 0  | 1  | 1  | 1      |
| Burglary                              | F<br>M | 0            | 0      | 0     | 0      | 0      | 0  | 0 2       | 0  | 0  | 0  | 0      |
| LarcenyTheft                          | F      | 0            | 0      | 0     | 0      | 0      | 0  | 0         | 0  | 0  | 0  | 0      |
| Makes Makisla That                    | M      | 0            | 0      | 0     | 0      | 0      | 0  | 0         | 0  | 0  | 1  | 0      |
| Motor Vehicle Theft                   | F<br>M | 0            | 0      | 0     | 0      | 0      | 0  | 0         | 0  | 0  | 0  | 0      |
| Arson                                 | F      | 0            | 0      | 0     | 0      | 0      | 0  | 0         | 0  | 0  | 0  | 0      |
| Forgery & Counterfeiting              | M<br>F | 0            | 0      | 0     | 0      | 0      | 0  | 0         | 0  | 0  | 0  | 0      |
| rorgery & Counterreiting              | M      | 0            | 0      | 0     | 0      | 0      | 0  | 0         | 0  | 0  | 0  | 0      |
| Fraud                                 | F      | 0            | 0      | 0     | 0      | 0      | 0  | 0         | 0  | 0  | 0  | 0      |
| Embezzlement                          | M<br>F | 0            | 0      | 0     | 0      | 0      | 0  | 0         | 0  | 0  | 0  | 0      |
|                                       | М      | 0            | 0      | 0     | 0      | 0      | 0  | 0         | 0  | 0  | 0  | 0      |
| Stolen Property-Buy, Possess, Receive | F<br>M | 0            | 0      | 0     | 0      | 0      | 0  | 0         | 0  | 0  | 0  | 0      |
| Vandalism                             | F      | 0            | 0      | 0     | 0      | 0      | 0  | 0         | 0  | 0  | 0  | 0      |
|                                       | M      | 0            | 0      | 0     | 0      | 0      | 0  | 0         | 0  | 0  | 0  | 0      |
| Weapons-carrying, possession, etc     | F<br>M | 0            | 0      | 0     | 0      | 0      | 0  | 0         | 0  | 0  | 0  | 0      |
| Prostitution & Commercialized Vice    | F      | 0            | 0      | 0     | 0      | 0      | 0  | 0         | 0  | 0  | 0  | 0      |
| Other Sex Offenses                    | M<br>F | 0            | 0      | 0     | 0      | 0      | 0  | 0         | 0  | 0  | 0  | 0      |
| Other Sex Offerises                   | M      | 0            | 0      | 0     | 0      | 0      | 0  | 0         | 0  | 0  | 0  | 0      |
| Drug Abuse Violations                 | F      | 0            | 0      | 0     | 0      | 0      | 0  | 0         | 0  | 0  | 0  | 0      |
| Gambling                              | M<br>F | 0            | 0      | 0     | 0      | 0      | 0  | 0         | 0  | 0  | 0  | 0      |
|                                       | М      | 0            | 0      | 0     | 0      | 0      | 0  | 0         | 0  | 0  | 0  | 0      |
| Offenses Against Family & Children    | F<br>M | 0            | 0      | 0     | 0      | 0      | 0  | 0         | 0  | 0  | 0  | 0      |
| Driving Under the Influence           | F      | 0            | 0      | 0     | 0      | 0      | 0  | 0         | 0  | 0  | 0  | 0      |
| Linualous                             | М      | 0            | 1      | 0     | 1      | 0      | 0  | 2         | 0  | 0  | 0  | 0      |
| Liquor Laws                           | F<br>M | 0            | 1 0    | 0     | 0      | 3<br>0 | 0  | 9         | 0  | 0  | 0  | 0      |
| Drunkeness                            | F      | 0            | 0      | 0     | 0      | 0      | 0  | 0         | 0  | 0  | 0  | 0      |
| Disorderly Conduct                    | M<br>F | 0            | 0      | 0     | 0      | 0      | 0  | 0         | 0  | 0  | 0  | 0      |
| Districtly College                    | M      | 0            | 0      | 0     | 0      | 0      | 0  | 0         | 0  | 0  | 0  | 0      |
| Vagrancy                              | F      | 0            | 0      | 0     | 0      | 0      | 0  | 0         | 0  | 0  | 0  | 0      |
| All Other Offenses (except Traffic)   | M<br>F | 0            | 0      | 0     | 1<br>0 | 0      | 0  | 1<br>0    | 0  | 0  | 0  | 1<br>0 |
|                                       | М      | 0            | 0      | 0     | 0      | 0      | 0  | 0         | 0  | 0  | 0  | 0      |
| Suspicion                             | F<br>M | 0            | 0      | 0     | 0      | 0      | 0  | 0         | 0  | 0  | 0  | 0      |
| Curfew and Loitering Law Violations   | M<br>F | 0            | 0      | 0     | 0      | 0      | 0  | 0         | 0  | 0  | 0  | 0      |
| Runaway                               | M<br>F | 0            | 0      | 0     | 0      | 0      | 0  | 0         | 0  | 0  | 0  | 0      |
|                                       | •      | 0            |        |       | 4      | 4      |    |           |    |    | 2  |        |
| GRAND TOTAL                           |        | U            | 2      | 4     | 4      | 4      | 1  | 15        | 2  | 1  | 2  | 2      |

<sup>\*</sup>The criminal statistics within this publication are only those criminal statistics reported to the Uniform Crime Reporting Program by the participating law enforcement agencies.

# **Lovelock PD Arrests By Offense and Age**

| 22     | 23     | 24     | 25-29  | 30-34  | 35-39  | 40-44 | 45-49  | 50-54  | 55-59 | 60-64 | over<br>64 | Total >18 | Grand Total |
|--------|--------|--------|--------|--------|--------|-------|--------|--------|-------|-------|------------|-----------|-------------|
| 0      | 0      | 0      | 0      | 0      | 0      | 0     | 0      | 0      | 0     | 0     | 0          | 0         | 0           |
| 0      | 0      | 0      | 0      | 0      | 0      | 0     | 0      | 0      | 0     | 0     | 0          | 0         | 0           |
| 0      | 0      | 0      | 0      | 0      | 0      | 0     | 0      | 0      | 0     | 0     | 0          | 0         | 0           |
| 0      | 0      | 0      | 0      | 0      | 0      | 0     | 0      | 0      | 0     | 0     | 0          | 0         | 0           |
| 0      | 0      | 0      | 0      | 0      | 0      | 0     | 0      | 0      | 0     | 0     | 0          | 0         | 0           |
| 0      | 0      | 0      | 1<br>0 | 0      | 0      | 0     | 0      | 0      | 0     | 1 0   | 0          | 2 0       | 2<br>0      |
| 0      | 0      | 1      | 1<br>0 | 1      | 0      | 0     | 1      | 0      | 1 0   | 0     | 0          | 5<br>3    | 5<br>3      |
| 0      | 0      | 1      | 1      | 0      | 0      | 0     | 0      | 0      | 0     | 0     | 0          | 5         | 6           |
| 0      | 0      | 0      | 0      | 0      | 0      | 0     | 0      | 0      | 0     | 0     | 0          | 0         | 3           |
| 0      | 0      | 0      | 0      | 0      | 0      | 0     | 0      | 0      | 0     | 0     | 0          | 0         | 0           |
| 0      | 0      | 0      | 0      | 0      | 0      | 0     | 0      | 0      | 0     | 0     | 0          | 1 0       | 1<br>0      |
| 0      | 0      | 0      | 0      | 0      | 0      | 0     | 0      | 0      | 0     | 0     | 0          | 0         | 0           |
| 0      | 0      | 0      | 0      | 0      | 0      | 0     | 0      | 0      | 0     | 0     | 0          | 0         | 0           |
| 0      | 0      | 0      | 0      | 0      | 0      | 0     | 0      | 0      | 0     | 0     | 0          | 0         | 0           |
| 0      | 0      | 0      | 0      | 0      | 0      | 0     | 0      | 0      | 0     | 0     | 0          | 0         | 0           |
| 0      | 0<br>0 | 0      | 0      | 0      | 0      | 0     | 0      | 0      | 0     | 0     | 0          | 0         | 0<br>0      |
| 0      | 0      | 0      | 0      | 0      | 0      | 0     | 0      | 0      | 0     | 0     | 0          | 0         | 0<br>0      |
| 0      | 0      | 0      | 0      | 0      | 0      | 0     | 0      | 0      | 0     | 0     | 0          | 0         | 0           |
| 0      | 0      | 0      | 0      | 0      | 0      | 0     | 0      | 0      | 0     | 0     | 0          | 0         | 0           |
| 0      | 0      | 0      | 0      | 0      | 0      | 0     | 0      | 0      | 0     | 0     | 0          | 0         | 0           |
| 0      | 0      | 0      | 0      | 0      | 0<br>0 | 0     | 0      | 0      | 0     | 0     | 0          | 0         | 0           |
| 0      | 0      | 0      | 0      | 0      | 0      | 0     | 0      | 0      | 0     | 0     | 0          | 0         | 0           |
| 0      | 0      | 0      | 0      | 0      | 0      | 0     | 0      | 0      | 0     | 0     | 0          | 0         | 0           |
| 0      | 0      | 0      | 0      | 0      | 0      | 0     | 0      | 0      | 0     | 0     | 0          | 0         | 0           |
| 0      | 0      | 0      | 0      | 0      | 0      | 0     | 0      | 0      | 0     | 0     | 0          | 0         | 0           |
| 1      | 0      | 0      | 0      | 0      | 0      | 0     | 0      | 0      | 0     | 0     | 0          | 1         | 1           |
| 0      | 0      | 0      | 0      | 0      | 0      | 0     | 0      | 0      | 0     | 0     | 0          | 0         | 0<br>1      |
| 0      | 0      | 0      | 0      | 0      | 0      | 0     | 0      | 0      | 0     | 0     | 0          | 0         | 2           |
| 0      | 0      | 0      | 0      | 0      | 0      | 0     | 0      | 0      | 0     | 0     | 0          | 0         | 9           |
| 0      | 0      | 0      | 0      | 0      | 0      | 0     | 0      | 0      | 0     | 0     | 0          | 0 2       | 0 2         |
| 0      | 0      | 0      | 1      | 0      | 0      | 1     | 0      | 0      | 0     | 0     | 0          | 2         | 2           |
| 0      | 0      | 0      | 0      | 0      | 0<br>0 | 0     | 0      | 0      | 0     | 0     | 0          | 0         | 0           |
| 1 0    | 0      | 0      | 1<br>0 | 1      | 0      | 1 0   | 0      | 0      | 0     | 0     | 0          | 5<br>1    | 6<br>1      |
| 0      | 0      | 0      | 0      | 0      | 0      | 0     | 0      | 0      | 0     | 0     | 0          | 0         | 0           |
| 0      | 0      | 0      | 0      | 0      | 0      | 0     | 0      | 0      | 0     | 0     | 0          | 0         | 0           |
| 0      | 0      | 0      | 0      | 0      | 0      | 0     | 0      | 0      | 0     | 0     | 0          | 0         | 0           |
| 0<br>0 | 0<br>0 | 0<br>0 | 0<br>0 | 0<br>0 | 0<br>0 | 0     | 0<br>0 | 0<br>0 | 0     | 0     | 0<br>0     | 0         | 0           |
| 2      | 0      | 2      | 7      | 3      | 3      | 2     | 1      | 1      | 1     | 1     | 0          | 30        | 45          |

#### Lyon Co SO Arrests By Offense and Age

| OFFENSE                               | SEX    | 9 &<br>Under | 10 -12 | 13-14 | 15     | 16     | 17     | Total <18 | 18     | 19      | 20      | 21      |
|---------------------------------------|--------|--------------|--------|-------|--------|--------|--------|-----------|--------|---------|---------|---------|
| Murder                                | M<br>F | 0            | 0      | 0     | 0      | 0      | 0      | 0         | 0      | 0       | 0       | 0       |
|                                       | М      | 0            | 0      | 0     | 0      | 0      | 0      | 0         | 0      | 0       | 0       | 0       |
| Manslaughter by Negligence            | F<br>M | 0            | 0      | 0     | 0      | 0      | 0      | 0         | 0      | 0       | 0       | 0       |
| Forcible Rape                         | F      | 0            | 0      | 0     | 0      | 0      | 0      | 0         | 0      | 0       | 0       | 0       |
| Robbery                               | M<br>F | 0            | 0      | 0     | 0      | 0      | 0      | 0<br>0    | 0<br>0 | 1<br>1  | 1       | 1<br>0  |
| Aggravated Assault                    | M<br>F | 0            | 0      | 0     | 0      | 0      | 0      | 0         | 0      | 0       | 0       | 0       |
|                                       | М      | 0            | 0      | 0     | 0      | 0      | 0      | 0         | 0      | 0       | 1       | 0       |
| Other Assaults                        | F<br>M | 0            | 0      | 0     | 0      | 0      | 0      | 0         | 0      | 1       | 0       | 2       |
| Burglary                              | F<br>M | 0            | 0      | 0     | 0      | 0      | 0      | 0         | 0      | 0       | 0       | 0       |
| LarcenyTheft                          | F      | 0            | 0      | 0     | 0      | 0      | 0      | 0         | 0      | 0       | 0       | 0       |
| Motor Vehicle Theft                   | M<br>F | 0            | 0      | 0     | 0      | 0      | 0      | 0         | 0      | 0       | 0       | 0       |
|                                       | M      | 0            | 0      | 0     | 0      | 0      | 0      | 0         | 0      | 0       | 0       | 0       |
| Arson                                 | F<br>M | 0            | 0      | 0     | 0      | 0      | 0      | 0         | 0      | 0       | 0       | 0       |
| Forgery & Counterfeiting              | F      | 0            | 0      | 0     | 0      | 0      | 0      | 0         | 0      | 0       | 0       | 0       |
| Fraud                                 | M<br>F | 0            | 0      | 0     | 0      | 0      | 0      | 0         | 0<br>0 | 0       | 0       | 0       |
| Embezzlement                          | M<br>F | 0            | 0      | 0     | 0      | 0<br>0 | 0      | 0         | 0      | 0       | 0       | 0       |
| LIIIDEZZIEIIIEIII                     | M      | 0            | 0      | 0     | 0      | 0      | 0      | 0         | 0      | 1       | 0       | 0       |
| Stolen Property-Buy, Possess, Receive | F<br>M | 0            | 0      | 0     | 0      | 0      | 0      | 0         | 0      | 0       | 0       | 0       |
| Vandalism                             | F      | 0            | 0      | 0     | 0      | 0      | 0      | 0         | 0      | 0       | 0       | 0       |
| Weapons-carrying, possession, etc     | M<br>F | 0            | 0      | 0     | 0      | 0<br>0 | 0      | 0         | 2<br>0 | 2       | 3       | 0       |
| weapons-carrying, possession, etc     | M      | 0            | 0      | 0     | 0      | 0      | 0      | 0         | 0      | 0       | 0       | 0       |
| Prostitution & Commercialized Vice    | F<br>M | 0            | 0      | 0     | 0      | 0      | 0      | 0         | 0      | 0       | 0       | 0       |
| Other Sex Offenses                    | F      | 0            | 0      | 0     | 0      | 0      | 0      | 0         | 0      | 0       | 0       | 0       |
| Drug Abuse Violations                 | M<br>F | 0            | 0<br>0 | 0     | 0<br>0 | 0      | 0      | 0         | 3<br>1 | 4<br>1  | 1<br>1  | 2       |
|                                       | М      | 0            | 0      | 0     | 0      | 0      | 0      | 0         | 0      | 0       | 0       | 0       |
| Gambling                              | F<br>M | 0            | 0      | 0     | 0      | 0      | 0      | 0         | 0      | 0       | 0       | 3       |
| Offenses Against Family & Children    | F      | 0            | 0      | 0     | 0      | 0      | 0      | 0         | 0      | 3       | 2       | 0       |
| Driving Under the Influence           | M<br>F | 0<br>0       | 0      | 0     | 0<br>0 | 0<br>0 | 0<br>0 | 0         | 5<br>0 | 5<br>1  | 7<br>2  | 8       |
| Liquor Laws                           | M<br>F | 0            | 0      | 0     | 0<br>0 | 0<br>0 | 0      | 0         | 0<br>0 | 2<br>0  | 1<br>0  | 0       |
|                                       | М      | 0            | 0      | 0     | 0      | 0      | 0      | 0         | 1      | 0       | 0       | 0       |
| Drunkeness                            | F<br>M | 0            | 0      | 0     | 0      | 0      | 0      | 0         | 0      | 0       | 0       | 0       |
| Disorderly Conduct                    | F      | 0            | 0      | 0     | 0      | 0      | 0      | 0         | 0      | 0       | 0       | 0       |
| Vagrancy                              | M<br>F | 0            | 0      | 0     | 0<br>0 | 0<br>0 | 0<br>0 | 0<br>0    | 0<br>0 | 0       | 0<br>0  | 0       |
| All Other Offenses (except Traffic)   | M<br>F | 0            | 0      | 0     | 0      | 0      | 0      | 0         | 6<br>1 | 13<br>2 | 22<br>2 | 17<br>4 |
| , , ,                                 | М      | 0            | 0      | 0     | 0      | 0      | 0      | 0         | 0      | 0       | 0       | 0       |
| Suspicion                             | F<br>M | 0            | 0      | 0     | 0      | 0      | 0      | 0         | 0      | 0       | 0       | 0       |
| Curfew and Loitering Law Violations   | F      | 0            | 0      | 0     | 0      | 0      | 0      | 0         | 0      | 0       | 0       | 0       |
| Runaway                               | M<br>F | 0            | 0<br>0 | 0     | 0<br>0 | 0<br>0 | 0<br>0 | 0<br>0    | 0<br>0 | 0<br>0  | 0<br>0  | 0       |
| •                                     |        | 0            | 0      | 0     | 0      | 0      | 0      | 0         | 26     | 37      | 46      | 39      |

<sup>\*</sup>The criminal statistics within this publication are only those criminal statistics reported to the Uniform Crime Reporting Program by the participating law enforcement agencies.

### **Lyon Co SO Arrests By Offense and Age**

| 22          | 23      | 24       | 25-29    | 30-34         | 35-39    | 40-44       | 45-49    | 50-54       | 55-59       | 60-64       | over<br>64 | Total >18  | Grand Total |
|-------------|---------|----------|----------|---------------|----------|-------------|----------|-------------|-------------|-------------|------------|------------|-------------|
| 1<br>0      | 1<br>0  | 0        | 0        | 0             | 0        | 0<br>0      | 0<br>0   | 0           | 0           | 0           | 0          | 2          | 2           |
| 0           | 0       | 0        | 0        | 0             | 0        | 0           | 0        | 0           | 0           | 0           | 0          | 0          | 0           |
| 0           | 0       | 0        | 0        | 0             | 0        | 0           | 0        | 0           | 0           | 0           | 0          | 0          | 0           |
| 0           | 0       | 0        | 0        | 0             | 0        | 0           | 0        | 0           | 0           | 0           | 0          | 3          | 3           |
| 0           | 0       | 0        | 0        | 2             | 0        | 0           | 0        | 0<br>5      | 0           | 0           | 0          | 8          | 8           |
| 0           | 0       | <u>0</u> | 0        | 0             | 0        | 1 0         | 0        | 0           | <u>0</u>    | 0           | 0          | 1<br>13    | 1<br>13     |
| 1 2         | 1 0     | 0        | 1 4      | 1 2           | 1        | 2<br>5      | 0        | 0           | 1           | 0           | 0          | 8<br>24    | 8<br>24     |
| 1 2         | 1       | 0        | 5<br>2   | 0             | 4        | 0           | 0        | 2           | 0           | 0           | 0          | 13<br>7    | 13<br>7     |
| 0           | 0       | 0        | 1        | 0             | 0        | 0           | 0        | 0           | 0           | 0           | 0          | 1          | 1           |
| 1           | 0<br>0  | 0        | 0        | 2<br>0        | 0        | 0<br>0      | 0<br>0   | 0<br>0      | 0<br>0      | 0           | 0          | 3<br>1     | 3<br>1      |
| 0           | 0       | 0        | 0        | 0             | 0        | 0           | 0        | 0           | 0           | 0           | 0          | 0          | 0           |
| 0           | 0       | 0        | 0        | 0             | 0        | 0           | 0        | 0           | 0           | 0           | 0          | 0          | 0           |
| 0           | 1       | 0        | 0        | 0             | 0        | 0           | 0        | 0           | 0           | 0           | 0          | 1          | 1           |
| 0           | 0       | 0        | 1        | 0             | 0        | 0           | 0        | 0           | 0           | 0           | 0          | 1          | 1           |
| 0           | 0       | 1        | 1        | 1             | 0        | 0           | 0        | 0           | 1           | 0           | 0          | 5          | 5           |
| 0           | 0       | 0        | 0        | 0             | 0        | 0           | 0        | 0           | 0           | 0           | 0          | 1          | 1           |
| 0           | 0       | 0        | 0        | 0             | 0        | 1           | 0        | 0           | 0           | 0           | 0          | 1          | 1 15        |
| 0           | 0       | 0        | 0        | 0             | 0        | 0           | 1        | 0           | 0           | 0           | 0          | 1          | 1           |
| 0           | 0<br>0  | 0        | 0        | 0             | 0        | 0<br>0      | 0<br>0   | 0           | 0           | 0           | 0          | 0          | 0           |
| 0           | 0       | 0        | 0        | 0             | 0        | 0           | 0        | 0           | 0           | 0           | 0          | 2          | 2           |
| 6<br>0      | 5<br>0  | 2        | 12<br>5  | 3 2           | 4<br>6   | 1<br>4      | 6<br>1   | 1           | 3           | 1           | 0          | 54<br>27   | 54<br>27    |
| 0           | 0       | 0        | 0        | 0             | 0        | 0           | 0        | 0           | 0           | 0           | 0          | 0          | 0           |
| 5           | 0<br>2  | 6        | 0<br>15  | 12            | 0<br>12  | 0<br>16     | 0<br>11  | 7           | 3           | 0           | 6          | 104        | 104         |
| 8           | 0       | 6        | 19       | 5<br>18       | 9<br>12  | 9<br>14     | 6<br>21  | 3<br>15     | 14          | 0           | 9          | 48<br>173  | 48<br>173   |
| 2           | 1 0     | 0        | 5<br>0   | <u>4</u><br>1 | 6        | 10<br>0     | 9        | 10<br>1     | 3           | 2           | 0          | 56<br>6    | 56<br>6     |
| 0           | 0       | 0        | 0        | 0             | 0        | 0           | 0        | 0           | 0           | 0           | 0          | 0          | 0           |
| 0           | 0       | 0        | 0        | 0             | 0        | 0           | 0        | 0           | 0           | 0           | 0          | 0          | 0           |
| 0           | 0       | 0        | 0        | 0             | 0        | 0<br>0      | 0<br>0   | 0           | 0           | 0           | 0          | 0          |             |
| 0<br>0      | 0       | 0        | 0        | 0             | 0<br>0   | 0           | 0        | 0           | 0           | 0           | 0          |            | 0           |
| 26<br>4     | 14<br>5 | 12<br>1  | 66<br>14 | 58<br>18      | 27<br>15 | 33<br>15    | 25<br>17 | 26<br>5     | 20<br>5     | 5<br>1      | 3          | 373<br>109 | 373<br>109  |
| 0           | 0       | 0        | 0        | 0             | 0        | 0           | 0        | 0           | 0           | 0           | 0          | 0          | 0           |
| 0           | 0       | 0        | 0        | 0             | 0        | 0           | 0        | 0           | 0           | 0           | 0          | 0          | 0           |
| 0<br>0<br>0 | 0 0     | 0 0      | 0 0      | 0 0           | 0 0      | 0<br>0<br>0 | 0 0      | 0<br>0<br>0 | 0<br>0<br>0 | 0<br>0<br>0 | 0 0        | 0 0        | 0 0         |
| 62          | 36      | 34       | 162      | 133           | 103      | 111         | 100      | 83          | 55          | 19          | 20         | 1,066      | 1,066       |

### **Mesquite PD Arrests By Offense and Age**

| OFFENSE                               | SEX    | 9 &<br>Under | 10 -12 | 13-14  | 15     | 16 | 17 | Total <18 | 18     | 19     | 20  | 21     |
|---------------------------------------|--------|--------------|--------|--------|--------|----|----|-----------|--------|--------|-----|--------|
| Murder                                | M<br>F | 0            | 0      | 0      | 0      | 1  |    | 1<br>0    | 1 0    | 0      | 0   | 0      |
|                                       | М      | 0            | 0      | 0      | 0      | 0  |    | 0         | 0      | 0      | 0   | 0      |
| Manslaughter by Negligence            | F<br>M | 0            | 0      | 0      | 0      | 0  |    | 0         | 0      | 0      | 0   | 0      |
| Forcible Rape                         | F      | 0            | 0      | 0      | 0      | 0  |    | 0         | 0      | 0      | 0   | 0      |
| Robbery                               | M<br>F | 0            | 0      | 0      | 0      | 0  |    | 0<br>0    | 0      | 0      | 0   | 0      |
| robbery                               | M      | 0            | 0      | 0      | 0      | 0  |    | 0         | 1      | 0      | 0   | 0      |
| Aggravated Assault                    | F<br>M | 0            | 0      | 0      | 0      | 3  |    | 0<br>4    | 0      | 0      | 0   | 0      |
| Other Assaults                        | F      | 0            | 0      | 0      | 0      | 1  | 0  | 1         | 2      | 1      | 1   | 2      |
| Durantam                              | М      | 0            | 0      | 0      | 0      | 0  |    | 1         | 0      | 0      | 2   | 0      |
| Burglary                              | F<br>M | 0            | 0      | 0<br>5 | 0 4    | 0  |    | 0<br>16   | 0      | 0      | 0   | 2      |
| LarcenyTheft                          | F      | 0            | 4      | 4      | 5      | 7  | 0  | 20        | 1      | 2      | 0   | 0      |
| Motor Vehicle Theft                   | M<br>F | 0            | 0      | 0      | 0      | 0  | 0  | 0<br>1    | 0      | 0      | 1 0 | 0      |
|                                       | М      | 0            | 0      | 2      | 0      | 0  | 0  | 2         | 0      | 0      | 0   | 0      |
| Arson                                 | F<br>M | 0            | 0      | 0      | 0      | 0  |    | 0         | 0      | 0      | 0   | 0      |
| Forgery & Counterfeiting              | F      | 0            | 0      | 0      | 0      | 0  |    | 0         | 0      | 0      | 0   | 0      |
| Fraud                                 | M<br>F | 0            | 0      | 0      | 0      | 0  |    | 0<br>0    | 2      | 0      | 1 0 | 1<br>0 |
| riauu                                 | M      | 0            | 0      | 0      | 0      | 0  |    | 0         | 0      | 0      | 0   | 0      |
| Embezzlement                          | F      | 0            | 0      | 0      | 0      | 0  |    | 0<br>5    | 0      | 0      | 0   | 0      |
| Stolen Property-Buy, Possess, Receive | M<br>F | 0            | 0      | 1      | 2      | 0  |    | 0         | 1      | 0      | 1 0 | 0      |
|                                       | M      | 0            | 2      | 3      | 2      | 2  |    | 12        | 3      | 0      | 1   | 2      |
| Vandalism                             | F<br>M | 0            | 0      | 0      | 0      | 0  |    | 3<br>1    | 3      | 0      | 0   | 0      |
| Weapons-carrying, possession, etc     | F      | 0            | 0      | 0      | 0      | 0  |    | 0         | 0      | 0      | 0   | 0      |
| Prostitution & Commercialized Vice    | M<br>F | 0            | 0      | 0      | 0      | 0  |    | 0<br>0    | 0      | 0      | 0   | 0      |
|                                       | М      | 0            | 0      | 0      | 0      | 0  |    | 0         | 0      | 0      | 0   | 0      |
| Other Sex Offenses                    | F<br>M | 0            | 0      | 0      | 0      | 0  |    | 0<br>11   | 0      | 0      | 7   | 0 2    |
| Drug Abuse Violations                 | F      | 0            | 0      | 0      | 0      | 0  |    | 1         | 1      | 0      | 1   | 2      |
| Combling                              | M<br>F | 0            | 0      | 0      | 0      | 0  | -  | 0<br>0    | 2      | 4      | 3   | 0      |
| Gambling                              | M      | 0            | 0      | 0      | 0      | 0  |    | 0         | 0      | 0      | 0   | 0      |
| Offenses Against Family & Children    | F      | 0            | 0      | 0      | 0      | 0  |    | 0         | 0      | 0      | 0   | 0      |
| Driving Under the Influence           | M<br>F | 0            | 0      | 0      | 1<br>0 | 0  |    | 1<br>0    | 1      | 2<br>1 | 0   | 1      |
|                                       | M      | 0            | 0      | 0      | 2      | 3  |    | 8         | 15     | 9      | 6   | 0      |
| Liquor Laws                           | F<br>M | 0            | 0      | 0      | 0      | 7  |    | 11<br>1   | 0      | 5      | 0   | 1 0    |
| Drunkeness                            | F      | 0            | 1      | 3      | 0      | 2  |    | 6         | 0      | 0      | 0   | 0      |
| Disorderly Conduct                    | M<br>F | 0            | 0      | 0      | 0      | 0  |    | 0<br>1    | 3<br>1 | 0      | 2   | 4      |
| -                                     | М      | 0            | 0      | 0      | 0      | 0  | 0  | 0         | 0      | 0      | 0   | 0      |
| Vagrancy                              | F<br>M | 0            | 0      | 0      | 0      | 0  |    | 0<br>10   | 0      | 0      | 0   | 0      |
| All Other Offenses (except Traffic)   | F      | 0            | 0      | 0      | 3      | 0  | 0  | 3         | 1      | 0      | 0   | 0      |
| Suspicion                             | M<br>F | 0            | 0      | 0      | 0      | 0  |    | 0<br>0    | 0      | 0      | 0   | 0      |
|                                       | M      | 1            | 1      | 5      | 1      | 8  |    | 19        | 0      | 0      | 0   | 0      |
| Curfew and Loitering Law Violations   | F      | 0            | 0      | 1      | 0      | 0  |    | 5         | 0      | 0      | 0   | 0      |
| Runaway                               | M<br>F | 0            | 0      | 0<br>0 | 0<br>0 | 0  |    | 0<br>0    | 0      | 0      | 0   | 0      |
| GRAND TOTAL                           |        | 1            | 11     | 33     | 25     | 42 | 32 | 144       | 51     | 27     | 37  | 24     |

<sup>\*</sup>The criminal statistics within this publication are only those criminal statistics reported to the Uniform Crime Reporting Program by the participating law enforcement agencies.

# **Mesquite PD Arrests By Offense and Age**

| 22     | 23     | 24     | 25-29   | 30-34   | 35-39  | 40-44  | 45-49   | 50-54  | 55-59  | 60-64  | over<br>64 | Total >18 | Grand Total |
|--------|--------|--------|---------|---------|--------|--------|---------|--------|--------|--------|------------|-----------|-------------|
| 0      | 0      | 0      | 0       | 0       | 0      | 0      | 0       | 0      | 0      | 0      | 0          | 1<br>0    | 2           |
| 0      | 0      | 0      | 0       | 0       | 0      | 0      | 0       | 0      | 0      | 0      | 0          | 0         | 0           |
| 0      | 0      | 0      | 0       | 0       | 0      | 0      | 0       | 0      | 0      | 0      | 0          | 1         | 1           |
| 2      | 0      | 0      | 0       | 0       | 0      | 0      | 0       | 0      | 0      | 0      | 0          | 0         | 0<br>2      |
| 0      | 0      | 0      | 0       | 0       | 0      | 0      | 0       | 0      | 0      | 0      | 0          | 0<br>7    | 0           |
| 0      | 0      | 0      | 0       | 0       | 0      | 0      | 0       | 0      | 0      | 0      | 0          | 0         | 0           |
| 1<br>0 | 3      | 6<br>4 | 14<br>4 | 7<br>3  | 6<br>7 | 7<br>5 | 10<br>3 | 8<br>2 | 1<br>1 | 2      | 3<br>1     | 78<br>41  | 82<br>42    |
| 0      | 0      | 0      | 4 2     | 3       | 1      | 0      | 0       | 0      | 0      | 0      | 0          | 10<br>4   | 11          |
| 0      | 0      | 0      | 6       | 5       | 4      | 1      | 4       | 0      | 2      | 0      | 0          | 28        | 44          |
| 0      | 1      | 0      | 3<br>0  | 4<br>0  | 2<br>0 | 2      | 3       | 1 0    | 0      | 0      | 0          | 22<br>1   | 42<br>1     |
| 0      | 0      | 0      | 0       | 0       | 0      | 0      | 0       | 0      | 0      | 0      | 0          | 0         | 1 2         |
| 0      | 0      | 0      | 0       | 0       | 0      | 0      | 0       | 0      | 0      | 0      | 0          | 0         | 0           |
| 0      | 0      | 0      | 0<br>1  | 0       | 0<br>0 | 0<br>0 | 0       | 0      | 0      | 0<br>0 | 0          | 0<br>1    | 0<br>1      |
| 0      | 0      | 0      | 1<br>1  | 1<br>0  | 0      | 0      | 1       | 1<br>1 | 0      | 0      | 0          | 8         | 8           |
| 0      | 0      | 0      | 0       | 0       | 0      | 0      | 0       | 0      | 0      | 0      | 0          | 0         | 0           |
| 0      | 0      | 0      | 0       | 0       | 0      | 0      | 1       | 0      | 0      | 0      | 0          | 3         | 1<br>8      |
| 0      | 0      | 0      | 0       | 0       | 0      | 0      | 0       | 0      | 0      | 0      | 0          | 0<br>13   | 0<br>25     |
| 0      | 0      | 0      | 0       | 0       | 0      | 0      | 1       | 0      | 0      | 0      | 0          | 4         | 7           |
| 0      | 0<br>0 | 0      | 0       | 0       | 2<br>0 | 1<br>0 | 1<br>0  | 1<br>0 | 0      | 0<br>0 | 2          | 11<br>0   | 12<br>0     |
| 0      | 0      | 0      | 0       | 0       | 0      | 0      | 0       | 0      | 0      | 0      | 0          | 0         | 0           |
| 0      | 0      | 0      | 0       | 0       | 1      | 1      | 0       | 0      | 0      | 0      | 0          | 2         | 2           |
| 3      | 1      | 3      | 9       | 0<br>4  | 3      | 3      | 0       | 0      | 0      | 0      | 0          | 0<br>44   | 0<br>55     |
| 1 0    | 2      | 0      | 6       | 3       | 0      | 2      | 1       | 0      | 0      | 0      | 0          | 19<br>10  | 20<br>10    |
| 0      | 0      | 0      | 0       | 0       | 0      | 0      | 0       | 0      | 0      | 0      | 0          | 4         | 4           |
| 0      | 0      | 0      | 0       | 0       | 0<br>1 | 0<br>0 | 0       | 0      | 0      | 0<br>0 | 0          | 0<br>1    | 0<br>1      |
| 2      | 4<br>0 | 5<br>0 | 12<br>2 | 8<br>3  | 2<br>4 | 5<br>2 | 7<br>3  | 8<br>1 | 3      | 4<br>1 | 3          | 67<br>18  | 68<br>18    |
| 0      | 0      | 0      | 0       | 0       | 0      | 0      | 0       | 0      | 0      | 0      | 0          | 30        | 38          |
| 0      | 0      | 0      | 0       | 0       | 0      | 0      | 0       | 0      | 0      | 0      | 0          |           | 23          |
| 0      | 0      | 0      | 0       | 0       | 0<br>6 | 0      | 0<br>6  | 0      | 0      | 0      | 0          |           | 6<br>44     |
| 0      | 0      | 1 0    | 2       | 1       | 2      | 2      | 2       | 1      | 1 0    | 0      | 0          | 14<br>0   | 15<br>0     |
| 0      | 0      | 0      | 0       | 0       | 0      | 0      | 0       | 0      | 0      | 0      | 0          | 0         | 0           |
| 2      | 2      | 0      | 11<br>4 | 10<br>0 | 5<br>1 | 5<br>1 | 11<br>4 | 3<br>2 | 3      | 1<br>1 | 0          | 56<br>14  | 66<br>17    |
| 0      | 0      | 0      | 0       | 0       | 0      | 0      | 0       | 0      | 0      | 0      | 0          | 0         | 0           |
| 0      | 0      | 0      | 0       | 0       | 0      | 0      | 0       | 0      | 0      | 0      | 0          | 0         | 19          |
| 0      | 0      | 0      | 0       | 0       | 0      | 0      | 0       | 0      | 0      | 0      | 0          | 0         | 5<br>0      |
| 0      | 0      | 0      | 0       | 0       | 0      | 0      | 0       | 0      | 0      | 0      | 0          |           | 0           |
| 12     | 18     | 22     | 92      | 60      | 53     | 40     | 67      | 38     | 13     | 12     | 9          | 575       | 719         |

### Mineral Co SO Arrests By Offense and Age

| Murder  | OFFENSE                               | SEX | 9 &<br>Under | 10 -12 | 13-14 | 15 | <b>— 7 —</b><br>16 | 17 | Total <18 | 18 | 19 | 20 | 21 |
|---|---------------------------------------|-----|--------------|--------|-------|----|--------------------|----|-----------|----|----|----|----|
| Manslaughter by Negligence  | Murder                                | М   | 0            | 0      | 0     |    |                    |    |           |    |    |    | 0  |
| Forcible Rape   |                                       | М   | 0            | 0      | 0     | 0  | 0                  | 0  | 0         | 0  | 0  | 0  | 0  |
| Robbery F O O O O O O O O O O O O O O O O O O   | Mansiaughter by Negligence            |     |              |        |       |    |                    |    |           |    |    |    |    |
| Robbery F O O O O O O O O O O O O O O O O O O   | Forcible Rape                         |     |              |        |       |    |                    |    |           |    |    |    |    |
| Aggravated Assault  | Robbery                               | F   | 0            | 0      | 0     | 0  | 0                  | 0  | 0         | 0  | 0  | 0  | 0  |
| Other Assaults  | Aggravated Assault                    |     |              |        |       |    |                    |    |           |    |    |    |    |
| Burglary    M   | Other Assaulte                        |     |              |        |       |    |                    |    |           |    |    |    |    |
| LarcenyTheft  | Other Assaults                        |     |              |        |       |    |                    |    |           |    |    |    |    |
| Larceny-Theft   | Burglary                              |     |              |        |       |    |                    |    |           |    |    |    |    |
| Motor Vehicle Theft   | LarcenyTheft                          | F   | 0            | 0      | 0     | 0  | 0                  | 0  | 0         | 0  | 0  | 0  | 0  |
| Arson F   | Motor Vehicle Theft                   |     |              |        |       |    |                    |    |           |    |    |    |    |
| Forgery & Counterfeiting  | Aroon                                 |     |              |        |       |    |                    |    |           |    |    |    |    |
| Fraud F 0 0 0 0 0 0 0 0 0 0 0 0 0 0 0 0 0 0   | Alson                                 |     |              |        |       |    |                    |    |           |    |    |    |    |
| Fraud  F  O  O  O  O  O  O  O  O  O  O  O  O  | Forgery & Counterfeiting              |     |              |        |       |    |                    |    |           |    |    |    |    |
| Embezzlement F 0 0 0 0 0 0 0 0 0 0 0 0 0 0 0 0 0 0  | Fraud                                 | F   | 0            | 0      | 0     | 0  | 0                  | 0  | 0         | 0  | 0  | 0  | 0  |
| Stolen Property-Buy, Possess, Receive   F   0   0   0   0   1   0   1   0   0   0   | Embezzlement                          |     |              |        |       |    |                    |    | -         |    |    |    |    |
| Vandalism   | Ctolon Dronorty Duy, Donoson Donoiya  |     |              |        |       |    |                    |    |           |    |    |    |    |
| Weapons-carrying, possession, etc         F         0         0         1         0         0         1         1         0   | Stolen Property-Buy, Possess, Receive |     |              |        |       |    |                    |    |           |    |    |    |    |
| Weapons-carrying, possession, etc         F         0   | Vandalism                             |     |              |        |       |    |                    |    |           |    |    |    |    |
| Prostitution & Commercialized Vice         F         0  | Weapons-carrying, possession, etc     | F   | 0            | 0      | 0     | 0  | 0                  | 0  | 0         | 0  | 0  | 0  | 0  |
| Other Sex Offenses         F         0        | Prostitution & Commercialized Vice    |     |              |        |       |    |                    |    |           |    |    |    |    |
| Drug Abuse Violations   |                                       |     |              |        |       |    |                    |    |           |    |    |    |    |
| M   | Other Sex Offenses                    |     |              |        |       |    |                    |    |           |    |    |    |    |
| Gambling F 0 0 0 0 0 0 0 0 0 0 0 0 0 0 0 0 0 0  | Drug Abuse Violations                 |     |              |        |       |    |                    |    |           |    |    |    |    |
| Offenses Against Family & Children         F         0  | Gambling                              | F   | 0            | 0      | 0     | 0  | 0                  | 0  | 0         | 0  | 0  | 0  | 0  |
| M   | Offenses Against Family & Children    |     |              |        |       |    |                    |    |           |    |    |    |    |
| M   |                                       | М   | 0            | 0      | 0     | 0  | 0                  | 1  | 1         | 0  | 3  | 1  | 0  |
| M   | Driving Under the Influence           |     |              |        |       |    |                    |    |           |    |    |    |    |
| Drunkeness         F         0         0         1         0         2         0         3         0         0         0         0           Disorderly Conduct         F         0<      | Liquor Laws                           |     |              |        |       |    |                    |    |           |    |    |    | 0  |
| Disorderly Conduct  | Drunkeness                            | F   | 0            | 0      | 1     | 0  | 2                  | 0  | 3         | 0  | 0  | 0  | 0  |
| Vagrancy         F         0<       | Disorderly Conduct                    |     |              |        |       |    |                    |    |           |    |    |    | 0  |
| M 0 0 0 1 1 1 0 2 4 0 4 2 All Other Offenses (except Traffic) F 0 0 1 2 1 0 4 0 1 1 2  M 0 0 0 0 0 0 0 0 0 0 0 0 0 0 0  Suspicion F 0 0 0 0 0 0 0 0 0 0 0 0 0 0 0  M 0 0 0 0  |                                       | М   | 0            | 0      | 0     | 0  | 0                  | 0  | 0         | 0  | 0  | 0  | 0  |
| M 0 0 0 0 0 0 0 0 0 0 0 0 0 0 0 0 0 0 0   | vagrancy                              |     |              |        |       |    |                    |    |           |    |    |    | 2  |
| Suspicion         F         0       | All Other Offenses (except Traffic)   |     |              |        |       |    |                    |    |           |    |    |    | 2  |
| Curfew and Loitering Law Violations         F         0 | Suspicion                             | F   | 0            | 0      | 0     | 0  | 0                  | 0  | 0         | 0  | 0  | 0  | 0  |
| M 0 0 0 1 0 0 1 0 0 0 0   | Curfew and Loitering Law Violations   |     |              |        |       |    |                    |    |           |    |    |    | 0  |
|   |                                       | М   | 0            | 0      | 0     | 1  | 0                  | 0  | 1         | 0  | 0  | 0  | 0  |
| GRAND TOTAL 0 0 12 12 13 3 40 17 12 11 8  |                                       | •   |              |        |       |    |                    |    |           |    |    |    | 8  |

<sup>\*</sup>The criminal statistics within this publication are only those criminal statistics reported to the Uniform Crime Reporting Program by the participating law enforcement agencies.

### **Mineral Co SO Arrests By Offense and Age**

| 22 | 23     | 24     | 25-29   | 30-34  | 35-39  | 40-44    | 45-49         | 50-54  | 55-59 | 60-64 | over<br>64 | Total >18 | Grand Total |
|----|--------|--------|---------|--------|--------|----------|---------------|--------|-------|-------|------------|-----------|-------------|
| 0  | 0<br>0 | 0      | 0       | 0      | 0      | 0<br>0   | 0<br>0        | 0      | 0     | 0     | 0<br>0     | 0         | 0           |
| 0  | 0      | 0      | 0       | 0 0    | 0      | 0        | 0             | 0      | 0     | 0     | 0          | 0         | 0           |
| 0  | 0      | 0      | 0       | 0      | 0      | 0        | 0             | 0      | 0     | 0     | 0          | 0         | 0           |
| 0  | 0      | 0      | 0       | 0      | 0      | 0        | 0             | 0      | 0     | 0     | 0          | 0         | 0           |
| 0  | 0      | 0      | 0       | 0      | 0      | 0        | 0             | 0      | 0     | 0     | 0          | 0         | 0           |
| 0  | 0      | 1<br>0 | 2       | 3<br>0 | 2<br>1 | 0<br>1   | 0<br>1        | 2      | 1 0   | 2     | 1<br>0     | 15<br>5   | 17<br>5     |
| 1  | 0      | 0      | 1       | 4      | 0      | 1        | 1             | 1<br>0 | 1 0   | 0     | 0          | 10<br>4   | 12<br>5     |
| 0  | 1      | 0      | 0       | 0      | 0      | 0        | 0             | 0      | 0     | 0     | 0          | 5         | 7           |
| 0  | 0      | 0      | 1       | 0      | 0      | <u>0</u> | 0             | 0      | 0     | 0     | 0          | 3         | <u>3</u>    |
| 0  | 0      | 0      | 0       | 1      | 1      | 0        | 0             | 0      | 0     | 0     | 0          | 2         | 2           |
| 0  | 0      | 0      | 0       | 0      | 0      | 0        | 0             | 0      | 0     | 0     | 0          | 0         | 0           |
| 0  | 0      | 0      | 0       | 0      | 0      | 0        | 0             | 0      | 0     | 0     | 0          | 0         | 0           |
| 0  | 0      | 0      | 0       | 0      | 0      | 0        | 0             | 0      | 0     | 0     | 0          | 0         | 0           |
| 0  | 0      | 0      | 0       | 0      | 0      | 0        | 0             | 0      | 0     | 0     | 0          | 0         | 0           |
| 0  | 0      | 0      | 0       | 0      | 0      | 0        | 0             | 0      | 0     | 0     | 0          | 0         | 0           |
| 0  | 0      | 0      | 0       | 0      | 0      | 0        | 0             | 0      | 0     | 0     | 0          | 0<br>1    | 0           |
| 0  | 0      | 1      | 0       | 0      | 1      | 0        | 0             | 0      | 0     | 0     | 0          | 2         | 4           |
| 0  | 0      | 0      | 0       | 0      | 0      | 0        | 0             | 0      | 0     | 0     | 0          | 0         | 0           |
| 0  | 0      | 0      | 0       | 0      | 0      | 0        | 0             | 0      | 0     | 0     | 0          | 0         | 0           |
| 0  | 0      | 0      | 0       | 0      | 0      | 1        | 0             | 0      | 2     | 0     | 0          | 4         | 5<br>0      |
| 0  | 0      | 0      | 0       | 0      | 0      | 0        | 0             | 0      | 0     | 0     | 0          | 0         | 0           |
| 0  | 0      | 0      | 0       | 0      | 0      | 1        | 0             | 0      | 0     | 0     | 0          | 4         | 4           |
| 0  | 0 2    | 0      | 0       | 7      | 0      | 0        | <u>0</u><br>5 | 0      | 0     | 0     | 0          | 0<br>40   | 0<br>49     |
| 1  | 0      | 1      | 4       | 5      | 1      | 1        | 1             | 0      | 0     | 0     | 0          | 18        | 21          |
| 0  | 0      | 0      | 0       | 0      | 0      | 0        | 0             | 0      | 0     | 0     | 0          | 0         | 0           |
| 0  | 0      | 1      | 2       | 1      | 0      | 1        | 0             | 0      | 0     | 0     | 1          | 6         | 6           |
| 1  | 0      | 0      | 1 2     | 2      | 6      | 2        | 2             | 0      | 0 2   | 0     | 1          | 25        | 26          |
| 0  | 0      | 0      | 0       | 1      | 0      | 2        | 0             | 0      | 1     | 1     | 0          | 5         | 5           |
| 0  | 0      | 0      | 0       | 0      | 1<br>0 | 0<br>0   | 0<br>0        | 0      | 1 0   | 0     | 0<br>0     | 5<br>1    | 7           |
| 0  | 0      | 0      | 0       | 0      | 0      | 0        | 0             | 0      | 0     | 0     | 0          | 1         | 3           |
| 1  | 0      | 0      | 4       | 1      | 1      | 4        | 6             | 1      | 0     | 0     | 0          | 18        | 18          |
| 0  | 0      | 0      | 0       | 0      | 0      | 0        | 0             | 1 0    | 0     | 0     | 0          | 0         | 0           |
| 0  | 0      | 0      | 0       | 0      | 0      | 0        | 0             | 0      | 0     | 0     | 0          | 0         | 0           |
| 3  | 4<br>1 | 5<br>0 | 12<br>4 | 9      | 6<br>4 | 4        | 7<br>1        | 5<br>1 | 2     | 1 0   | 1<br>1     | 69<br>23  | 71<br>27    |
| 0  | 0      | 0      | 0       | 0      | 0      | 0        | 0             | 0      | 0     | 0     | 0          | 0         | 0           |
| 0  | 0      | 0      | 0       | 0      | 0      | 0        | 0             | 0      | 0     | 0     | 0          | 0         | 0           |
| 0  | 0      | 0      | 0       | 0      | 0      | 0        | 0             | 0      | 0     | 0     | 0          | 0         | 0           |
| 0  | 0      | 0      | 0       | 0      | 0      | 0        | 0<br>0        | 0<br>0 | 0     | 0     | 0<br>0     | 0<br>0    | 1           |
| 10 | 9      | 13     | 44      | 42     | 28     | 23       | 25            | 15     | 11    | 5     | 6          | 279       | 319         |

#### North Las Vegas PD Arrests By Offense and Age

| OFFENSE                               | SEX    | 9 &<br>Under | 10 -12  | 13-14    | 15       | 16      | 17      | Total <18 | 18       | 19            | 20      | 21      |
|---------------------------------------|--------|--------------|---------|----------|----------|---------|---------|-----------|----------|---------------|---------|---------|
| Murder                                | M<br>F | 0            | 0       | 0        | 0        | 0       |         | 0         | 1        | 1<br>0        | 0       | 1       |
|                                       | М      | 0            | 0       | 0        | 0        | 0       | 0       | 0         | 0        | 0             | 0       | 0       |
| Manslaughter by Negligence            | F<br>M | 0            | 0       | 0        | 0        | 0       | 0       | 0         | 0        | 0             | 0       | 0       |
| Forcible Rape                         | F      | 0            | 0       | 0        | 0        | 0       | 0       | 0         | 0        | 0             | 0       | 0       |
| Robbery                               | M<br>F | 0            | 2       | 8        | 7<br>2   | 11<br>3 | 11<br>1 | 39<br>8   | 10<br>0  | 10<br>1       | 2       | 7<br>1  |
|                                       | М      | 1            | 6       | 20       | 11       | 8       | 14      | 60        | 30       | 16            | 12      | 14      |
| Aggravated Assault                    | F<br>M | 0 2          | 2       | 11<br>18 | 12<br>12 | 8<br>11 | 9       | 42<br>60  | 13<br>21 | 11<br>14      | 5<br>19 | 6<br>31 |
| Other Assaults                        | F      | 1            | 6       | 11       | 11       | 22      | 19      | 70        | 16       | 6             | 9       | 11      |
| Burglary                              | M<br>F | 0            | 5<br>0  | 15<br>3  | 11<br>0  | 11<br>3 | 16<br>4 | 58<br>10  | 12<br>2  | 9             | 3       | 4       |
| Burgiary                              | M      | 1            | 19      | 35       | 20       | 14      | 31      | 120       | 16       | 19            | 11      | 10      |
| LarcenyTheft                          | F<br>M | 0            | 2       | 13<br>0  | 13<br>0  | 25<br>3 | 25<br>3 | 80<br>6   | 19<br>1  | 8             | 13      | 7       |
| Motor Vehicle Theft                   | F      | 0            | 0       | 1        | 2        | 2       | 0       | 5         | 1        | 0             | 0       | 0       |
| Aroon                                 | M<br>F | 0            | 2       | 2        | 1        | 0       | 0       | 5<br>0    | 1        | 1             | 0       | 0       |
| Arson                                 | M      | 0            | 0       | 0        | 0        | 0       | 0       | 0         | 0        | 0             | 0       | 0<br>1  |
| Forgery & Counterfeiting              | F      | 0            | 0       | 0        | 0        | 0       | 0       | 0         | 1        | 2             | 0       | 3       |
| Fraud                                 | M<br>F | 0            | 0       | 0        | 0        | 0       | 0       | 0<br>1    | 1        | 1             | 0       | 0       |
|                                       | М      | 0            | 0       | 0        | 0        | 0       | 1       | 1         | 0        | 1             | 2       | 1       |
| Embezzlement                          | F<br>M | 0            | 0       | 0        | 0        | 6       | 1 8     | 1<br>21   | 0<br>13  | <u>0</u><br>5 | 7       | 0       |
| Stolen Property-Buy, Possess, Receive | F      | 0            | 0       | 0        | 1        | 0       | 0       | 1         | 1        | 1             | 0       | 0       |
| Vandalism                             | M<br>F | 0            | 31<br>4 | 19<br>1  | 12<br>2  | 8<br>1  | 7       | 77<br>8   | 8        | 3<br>2        | 5<br>1  | 3       |
| vandalism                             | M      | 0            | 1       | 5        | 5        | 5       | 9       | 25        | 4        | 9             | 3       | 3       |
| Weapons-carrying, possession, etc     | F<br>M | 0            | 1       | 0        | 0        | 0       | 0       | 1<br>0    | 1 0      | 0             | 1 0     | 0       |
| Prostitution & Commercialized Vice    | F      | 0            | 0       | 0        | 0        | 0       | 0       | 0         | 0        | 0             | 0       | 0       |
| 011 0 011                             | M      | 0            | 2       | 3        | 1        | 0       | 1       | 7         | 0        | 1             | 2       | 1       |
| Other Sex Offenses                    | F<br>M | 0            | 0       | 0        | 0<br>12  | 33      | 63      | 0<br>112  | 0<br>61  | 0<br>68       | 0<br>68 | 72      |
| Drug Abuse Violations                 | F      | 0            | 2       | 0        | 3        | 3       | 4       | 12        | 14       | 9             | 17      | 19      |
| Gambling                              | M<br>F | 0            | 0       | 0        | 0        | 0       | 0       | 0<br>0    | 0        | 0<br>2        | 0<br>2  | 0<br>2  |
| -                                     | М      | 0            | 0       | 0        | 0        | 0       | 0       | 0         | 7        | 6             | 4       | 2       |
| Offenses Against Family & Children    | F<br>M | 0            | 0       | 0        | 0        | 0       | 0       | 0         | 3<br>6   | 12            | 7       | 1<br>20 |
| Driving Under the Influence           | F      | 0            | 0       | 0        | 0        | 0       | 0       | 0         | 0        | 1             | 1       | 4       |
| Liquor Laws                           | M<br>F | 0            | 0       | 1<br>0   | 5<br>0   | 13<br>3 | 19<br>3 | 38<br>6   | 9        | 6<br>1        | 12<br>0 | 3<br>2  |
|                                       | M      | 0            | 0       | 0        | 0        | 0       |         | 0         | 0        | 0             | 0       | 0       |
| Drunkeness                            | F<br>M | 0            | 0       | 0        | 0        | 3       |         | 9         | 0        | 1<br>6        | 1 4     | 3       |
| Disorderly Conduct                    | F      | 0            | 0       | 0        | 0        | 2       | 0       | 2         | 1        | 0             | 0       | 1       |
| Vagranav                              | М      | 0            | 0       | 0        | 0        | 0       | 0       | 0         | 1        | 1             | 0       | 2       |
| Vagrancy                              | F<br>M | 0 2          | 0<br>6  | 0<br>26  | 0<br>38  | 38      | 0<br>50 | 160       | 1<br>55  | 0<br>54       | 0<br>46 | 0<br>37 |
| All Other Offenses (except Traffic)   | F      | 0            | 3       | 8        | 18       | 7       | 7       | 43        | 8        | 7             | 7       | 13      |
| Suspicion                             | M<br>F | 0            | 0       | 0        | 0        | 0       |         | 0<br>0    | 0        | 0             | 0       | 0       |
| ·                                     | М      | 0            | 0       | 8        | 11       | 32      | 49      | 100       | 0        | 0             | 0       | 0       |
| Curfew and Loitering Law Violations   | F<br>M | 0            | 2       | 6        | 7        | 21<br>0 | 17<br>0 | 53<br>0   | 0        | 0             | 0       | 0       |
| Runaway                               | F      | 0            | 0       | 0        | 0        | 0       |         | 0         | 0        | 0             | 0       | 0       |
| GRAND TOTAL                           |        | 9            | 102     | 224      | 222      | 296     | 393     | 1,246     | 341      | 299           | 265     | 295     |

<sup>\*</sup>The criminal statistics within this publication are only those criminal statistics reported to the Uniform Crime Reporting Program by the participating law enforcement agencies.

# North Las Vegas PD Arrests By Offense and Age

| 22       | 23       | 24       | 25-29     | 30-34     | 35-39     | 40-44     | 45-49     | 50-54     | 55-59   | 60-64   | over<br>64 | Total >18    | Grand Total  |
|----------|----------|----------|-----------|-----------|-----------|-----------|-----------|-----------|---------|---------|------------|--------------|--------------|
| 1        | 0        | 1<br>0   | 3         | 0         | 0         | 2<br>0    | 0         | 0         | 0       | 0       | 0          | 10<br>0      | 10<br>0      |
| 0        | 0        | 0        | 0         | 0         | 0         | 0         | 0         | 0         | 0       | 0       | 0          | 0            | 0            |
| 0        | 0        | 0        | 1         | 0         | 1         | 4         | 3         | 0         | 0       | 0       | 0          | 10           | 12           |
| 5        | 6        | 0<br>4   | 9         | 0<br>16   | 0<br>5    | 0<br>6    | 0<br>8    | 3         | 0       | 0       | 0          | 91           | 130          |
| 14       | 0<br>10  | 0<br>14  | 2<br>65   | 2<br>58   | 0<br>60   | 0<br>46   | 1<br>27   | 2<br>28   | 0<br>7  | 0<br>5  | 3          | 11<br>409    | 19<br>469    |
| 4<br>16  | 6<br>19  | 10<br>23 | 24<br>83  | 31<br>79  | 23<br>77  | 13<br>64  | 23<br>47  | 8<br>30   | 4<br>11 | 2       | 1 8        | 184<br>548   | 226<br>608   |
| 4        | 5        | 6        | 35        | 21        | 11        | 15        | 12        | 2         | 4       | 1       | 2          | 160          | 230          |
| 1        | 5<br>0   | 6<br>0   | 6<br>6    | 10<br>3   | 10<br>4   | 11<br>1   | 12<br>2   | 4<br>1    | 2<br>0  | 0<br>0  | 0          | 98<br>23     | 156<br>33    |
| 6<br>8   | 13<br>15 | 4<br>18  | 30<br>37  | 24<br>17  | 23<br>34  | 42<br>21  | 35<br>13  | 26<br>10  | 11<br>5 | 6<br>2  | 1<br>2     | 277<br>229   | 397<br>309   |
| 3        | 1        | 3        | 5<br>1    | 4<br>1    | 1<br>0    | 1         | 1         | 1<br>0    | 0       | 0       | 0          | 24<br>5      | 30<br>10     |
| 0        | 0        | 0        | 0         | 1         | 1         | 0         | 0         | 0         | 0       | 0       | 0          | 4            | 9            |
| 1        | 2        | 2        | 1<br>19   | 7         | 0         | 0         | 7         | 0         | 2       | 1       | 0          | 57           | 1<br>57      |
| 2        | 1        | 1        | 7<br>10   | 7<br>7    | 3         | 1 2       | 5<br>6    | 3         | 1 2     | 2       | 0          | 37<br>37     | 37<br>37     |
| 0 2      | 2        | 1        | 2         | 3         | 3         | 3<br>6    | 1         | 2         | 0       | 1       | 0          | 20<br>20     | 21<br>21     |
| 0        | 1        | 0        | 0         | 2         | 4         | 1         | 0         | 1         | 1       | 0       | 0          | 11           | 12           |
| 6        | 4        | 4<br>0   | 13<br>0   | 11<br>1   | 3<br>3    | 5<br>2    | 1<br>0    | 1<br>0    | 1<br>0  | 0       | 0          | 78<br>8      | 99<br>9      |
| 3        | 1        | 4<br>0   | 15<br>1   | 6<br>1    | 9<br>1    | 3<br>1    | 4<br>1    | 2<br>0    | 2<br>0  | 0       | 0          | 68<br>10     | 145<br>18    |
| 4        | 2        | 6        | 17        | 11        | 6         | 13        | 6         | 3         | 1       | 0       | 1          | 89           | 114          |
| 0        | 0        | 0        | 1         | 0         | 0         | 0         | 0         | 0         | 0       | 0       | 0          | 7<br>1       | 1            |
| 2        | 0        | 0        | 1<br>5    | 0         | 0<br>6    | 0<br>6    | 0         | 1 3       | 1       | 0       | 1          | 3<br>36      | 3<br>43      |
| 0<br>41  | 0<br>34  | 0<br>40  | 0<br>174  | 0<br>135  | 1<br>96   | 0<br>79   | 2<br>60   | 0<br>32   | 0<br>14 | 0<br>7  | 0          | 3<br>982     | 3<br>1,094   |
| 6        | 8        | 9        | 39        | 27        | 21        | 22        | 13        | 8         | 0       | 3       | 0          | 215          | 227          |
| 0        | 0        | 0<br>0   | 0         | 0         | 0<br>0    | 0<br>0    | 0<br>1    | 0         | 0<br>0  | 0<br>0  | 0          | 0<br>7       | 0<br>7       |
| 1 2      | 0        | 0        | 1<br>6    | 3<br>4    | 1<br>6    | 2<br>2    | 1         | 1<br>0    | 0       | 0       | 0          | 29<br>28     | 29<br>28     |
| 19<br>4  | 22<br>10 | 16<br>4  | 103<br>18 | 84<br>18  | 79<br>21  | 54<br>6   | 30<br>19  | 33<br>6   | 16<br>3 | 6<br>2  | 3          | 510<br>117   | 513<br>117   |
| 2        | 2        | 4        | 19        | 28        | 25        | 45        | 68        | 47        | 34      | 16      | 4          | 324          | 362          |
| 0        | 1        | 0        | 0         | 1         | 7         | 5         | 5         | 5<br>1    | 0       | 1       | 0          | 36<br>7      | 7            |
| 1        | 0        | 3        | 6         | 6         | 3         | 0         | 0<br>4    | 0<br>4    | 0       | 0       | 0          | 3<br>43      | 3<br>52      |
| 2        | 0        | 0        | 3<br>6    | 2         | 2         | 1         | 6         | 0         | 0       | 0       | 0          | 18<br>24     | 20<br>24     |
| 0        | 0        | 0        | 1         | 1         | 2         | 2         | 2         | 3         | 1       | 0       | 0          | 13           | 13           |
| 45<br>10 | 48<br>8  | 47<br>17 | 218<br>54 | 181<br>36 | 168<br>41 | 182<br>30 | 199<br>39 | 136<br>19 | 71<br>8 | 21<br>2 | 17<br>0    | 1,525<br>299 | 1,685<br>342 |
| 0        | 0        | 0<br>0   | 0         | 0         | 0         | 0<br>0    | 0         | 0         | 0       | 0<br>0  | 0          | 0            | 0            |
| 0        | 0        | 0        | 0         | 0         | 0         | 0         | 0         | 0         | 0       | 0       | 0          | 0            | 100<br>53    |
| 0        | 0        | 0        | 0         | 0         | 0         | 0         | 0         | 0         | 0       | 0       | 0          | 0            | 0            |
| 222      | 232      | 252      | 1,054     | 861       | 775       | 710       | 670       | 432       | 210     | 86      | 45         | 6,749        | 7,995        |

### Nye Co SO Arrests By Offense and Age

| OFFENSE                               | SEX    | 9 &<br>Under | 10 -12  | 13-14    | 15      | 16      | 17     | Total <18 | 18      | 19      | 20      | 21       |
|---------------------------------------|--------|--------------|---------|----------|---------|---------|--------|-----------|---------|---------|---------|----------|
| Murder                                | M<br>F | 0            | 0       | 0        | 0       | 0       | 0      | 0         | 0       | 0       | 0       | 0        |
| Manslaughter by Negligence            | M<br>F | 0            | 0       | 0        | 0       | 0       | 0      | 0         | 0       | 0       | 0       | 0        |
| Mansiaughter by Negligence            | M      | 0            | 0       | 0        | 3       | 1       | 0      | 4         | 0       | 1       | 0       | 0        |
| Forcible Rape                         | F<br>M | 0            | 0       | 0        | 0       | 0       | 0      | 0<br>1    | 0       | 0       | 0       | 0        |
| Robbery                               | F      | 0            | 0       | 0        | 0       | 0       | 0      | 0         | 1       | 0       | 0       | 0        |
| Aggravated Assault                    | M<br>F | 0            | 6<br>0  | 3<br>2   | 6<br>1  | 3<br>0  | 6<br>0 | 24<br>3   | 3       | 8<br>1  | 4 2     | 6<br>2   |
| Other Assaults                        | M<br>F | 0            | 16<br>5 | 11<br>10 | 13<br>1 | 18<br>4 | 6<br>5 | 64<br>25  | 2       | 8<br>5  | 8<br>5  | 10<br>4  |
|                                       | М      | 0            | 1       | 2        | 7       | 3       | 0      | 13        | 3       | 0       | 7       | 3        |
| Burglary                              | F<br>M | 0            | 0       | 0        | 2       | 0       | 0<br>5 | 0<br>19   | 0       | 6       | 0<br>6  | 1<br>7   |
| LarcenyTheft                          | F      | 0            | 0       | 4        | 2       | 4       | 3      | 15<br>4   | 1       | 6       | 3       | 1        |
| Motor Vehicle Theft                   | M<br>F | 0            | 0       | 1<br>0   | 1<br>2  | 2<br>0  | 0      | 2         | 1<br>0  | 0<br>1  | 0<br>0  | 0        |
| Arson                                 | M<br>F | 0            | 0       | 2<br>0   | 2       | 0       | 0      | 4<br>1    | 0       | 0       | 0       | 0        |
|                                       | М      | 0            | 0       | 0        | 0       | 0       | 0      | 0         | 0       | 1       | 1       | 0        |
| Forgery & Counterfeiting              | F<br>M | 0            | 0       | 0        | 0       | 0       | 0      | 0<br>1    | 0       | 0       | 0       | 0        |
| Fraud                                 | F<br>M | 0            | 0       | 0        | 0       | 0       | 0      | 1 0       | 0       | 0       | 0       | 0        |
| Embezzlement                          | F      | 0            | 0       | 0        | 0       | 0       | 0      | 0         | 0       | 0       | 1       | 0        |
| Stolen Property-Buy, Possess, Receive | M<br>F | 0            | 0       | 0        | 0       | 0       | 0      | 0<br>0    | 1       | 2       | 1<br>0  | 0        |
|                                       | М      | 0            | 4       | 4        | 5       | 3       | 1      | 17        | 2       | 1       | 2       | 0        |
| Vandalism                             | F<br>M | 0            | 0       | 1        | 0       | 0       | 0      | 3         | 0       | 0       | 0<br>4  | 0        |
| Weapons-carrying, possession, etc     | F<br>M | 0            | 0       | 0        | 0       | 0       | 0      | 1<br>0    | 0       | 0       | 0       | 0        |
| Prostitution & Commercialized Vice    | F      | 0            | 0       | 0        | 0       | 0       | 0      | 0         | 0       | 0       | 0       | 0        |
| Other Sex Offenses                    | M<br>F | 0            | 2       | 3        | 1       | 2       | 3      | 11<br>0   | 4<br>0  | 0       | 3       | 1<br>0   |
|                                       | М      | 0            | 0       | 2        | 7       | 5       | 10     | 24        | 6       | 5       | 14      | 14       |
| Drug Abuse Violations                 | F<br>M | 0            | 0       | 1 0      | 0       | 0       | 0      | 8<br>0    | 0       | 0       | 0       | 0        |
| Gambling                              | F<br>M | 0            | 0       | 0        | 0       | 0       | 0      | 0         | 0       | 0       | 0       | 0        |
| Offenses Against Family & Children    | F      | 0            | 0       | 1        | 0       | 0       | 0      | 1         | 0       | 1       | 0       | 0        |
| Driving Under the Influence           | M<br>F | 0            | 0       | 0        | 0       | 0       | 1 0    | 1<br>0    | 4<br>0  | 2       | 3       | 4        |
|                                       | М      | 0            | 0       | 4        | 1       | 2       | 6      | 13        | 2       | 1       | 5       | 1        |
| Liquor Laws                           | F<br>M | 0            | 0       | 0        | 0       | 0       | 0      | 5<br>0    | 0       | 0       | 0       | 0        |
| Drunkeness                            | F<br>M | 0            | 0       | 0        | 0       | 0       | 0      | 3         | 0       | 0       | 0       | 0        |
| Disorderly Conduct                    | F      | 0            | 0       | 0        | 0       | 0       | 0      | 0         | 0       | 0       | 0       | 0        |
| Vagrancy                              | M<br>F | 0            | 0       | 0<br>0   | 0       | 0       | 0      | 0<br>0    | 0       | 0       | 0<br>0  | 1<br>0   |
| All Other Offenses (except Traffic)   | M<br>F | 0<br>1       | 4<br>0  | 6<br>2   | 4<br>6  | 1<br>10 | 5<br>5 | 20<br>24  | 13<br>4 | 19<br>7 | 24<br>8 | 22<br>17 |
| · · ·                                 | М      | 0            | 0       | 1        | 1       | 0       | 0      | 2         | 0       | 0       | 0       | 0        |
| Suspicion                             | F<br>M | 0            | 0       | 0        | 0       | 1       | 0      | 0<br>5    | 0       | 0       | 0       | 0        |
| Curfew and Loitering Law Violations   | F<br>M | 0            | 0       | 0<br>2   | 2       | 3<br>7  | 0<br>5 | 5<br>19   | 0       | 0       | 0       | 0        |
| Runaway                               | F      | 0            | 1       | 6        | 2       | 6       |        | 23        | 0       | 0       | 0       | 0        |
| GRAND TOTAL                           |        | 1            | 50      | 76       | 82      | 83      | 77     | 369       | 55      | 87      | 105     | 102      |

<sup>\*</sup>The criminal statistics within this publication are only those criminal statistics reported to the Uniform Crime Reporting Program by the participating law enforcement agencies.

# Nye Co SO Arrests By Offense and Age

| 22     | 23      | 24      | 25-29    | 30-34   | 35-39   | 40-44   | 45-49   | 50-54   | 55-59   | 60-64   | over<br>64 | Total >18 | Grand Total |
|--------|---------|---------|----------|---------|---------|---------|---------|---------|---------|---------|------------|-----------|-------------|
| 0      | 0       | 0       | 1 0      | 0       | 0       | 0       | 0       | 0       | 1<br>0  | 0       | 0          | 2<br>0    | 2<br>0      |
| 0      | 0       | 0       | 0        | 0       | 0       | 0       | 0       | 0       | 0       | 0       | 0          | 0         | 0           |
| 0      | 0       | 0       | 4        | 0       | 0       | 2       | 0       | 1       | 0       | 0       | 0          | 8         | 12          |
| 1      | 2       | 0       | 7        | 0<br>4  | 0       | 3       | 0       | 1       | 2       | 0       | 0          | 0<br>32   | 0<br>33     |
| 1<br>5 | 7       | 3       | 4<br>27  | 0<br>23 | 0<br>11 | 2<br>15 | 0<br>15 | 0<br>12 | 7       | 0       | 7          | 9<br>161  | 9<br>185    |
| 0      | 3       | 1 11    | 13<br>43 | 2 34    | 4<br>24 | 4<br>31 | 5<br>22 | 5<br>38 | 0<br>13 | 0       | 1 9        | 43<br>263 | 46<br>327   |
| 4      | 7       | 2       | 18       | 19      | 15      | 17      | 13      | 13      | 6       | 4       | 4          | 139       | 164         |
| 3      | 0       | 2       | 10<br>6  | 14<br>1 | 7<br>0  | 7<br>4  | 7<br>0  | 4       | 0       | 0       | 0          | 67<br>13  | 80<br>13    |
| 1      | 4 2     | 6<br>1  | 18<br>9  | 10<br>8 | 10<br>6 | 9       | 5<br>4  | 2<br>6  | 4       | 2<br>1  | 0          | 90<br>59  | 109<br>74   |
| 1      | 1       | 0       | 6        | 4       | 6       | 2       | 2       | 0       | 0       | 0       | 0          | 23        | 27          |
| 0      | 0       | 0       | 0        | 0       | 0       | 2       | 0       | 0       | 1       | 0       | 0          | 8<br>6    | 10<br>10    |
| 0      | 0       | 0       | 0 4      | 0       | 1<br>5  | 0       | 0       | 0       | 0       | 0       | 0          | 1<br>15   | 2<br>15     |
| 0      | 1       | 1       | 2        | 1       | 1       | 0       | 0       | 1       | 0       | 0       | 0          | 9         | 9           |
| 1      | 1 2     | 2<br>0  | 13<br>4  | 11<br>1 | 7<br>5  | 4<br>2  | 5<br>4  | 4<br>0  | 2<br>1  | 0<br>0  | 2<br>0     | 53<br>21  | 54<br>22    |
| 0      | 0       | 1<br>0  | 0        | 1<br>0  | 0       | 0       | 2<br>1  | 2       | 0<br>2  | 0       | 0          | 6<br>7    | 6<br>7      |
| 1      | 0       | 1 0     | 2        | 2       | 3 2     | 7 2     | 0       | 1       | 0       | 0       | 1 0        | 22<br>8   | 22<br>8     |
| 0      | 1       | 0       | 4        | 3       | 3       | 3       | 1       | 4       | 0       | 0       | 0          | 24        | 41          |
| 0      | 0       | 0       | 1 2      | 0<br>4  | 3       | 0       | 1 2     | 0       | 1       | 0       | 0          | 4<br>21   | 7<br>24     |
| 0      | 0       | 0       | 0        | 0       | 1 0     | 1<br>0  | 0       | 0       | 0       | 1       | 0          | 4<br>0    | 5<br>0      |
| 0      | 0       | 0       | 0        | 0       | 0       | 0       | 0       | 0       | 0       | 0       | 0          | 0         | 0           |
| 0      | 1       | 0       | 2        | 7<br>1  | 2<br>0  | 7<br>3  | 1<br>0  | 2<br>0  | 1<br>0  | 1<br>0  | 4<br>1     | 36<br>5   | 47<br>5     |
| 11     | 5<br>3  | 5<br>0  | 33<br>10 | 18<br>2 | 15<br>5 | 14<br>7 | 13<br>5 | 14<br>2 | 3       | 2<br>0  | 2<br>1     | 174<br>44 | 198<br>52   |
| 0      | 0       | 0       | 0        | 0       | 0       | 0       | 0       | 0       | 0       | 0       | 0          | 0         | 0           |
| 0      | 2       | 0       | 2        | 3       | 3       | 0       | 2       | 0       | 1       | 0       | 0          | 0<br>13   | 0<br>13     |
| 6      | 0       | 0<br>11 | 5<br>27  | 6<br>24 | 6<br>13 | 3<br>26 | 2<br>30 | 0<br>17 | 17      | 1 8     | 11         | 25<br>209 | 26<br>210   |
| 0      | 5       | 0       | 4        | 11      | 8       | 12      | 16      | 8       | 7       | 2       | 5          | 80<br>34  | 80<br>47    |
| 2      | 0       | 0       | 1        | 1       | 2       | 2       | 2       | 1       | 0       | 1       | 0          | 14        | 19          |
| 0      | 0       | 0       | 0        | 0       | 0       | 0       | 0       | 0       | 0       | 0<br>0  | 0          | 0<br>0    | 0<br>0      |
| 0      | 1       | 0       | 0        | 0       | 0       | 0       | 0       | 0       | 0       | 0       | 0          | 1<br>1    | 4<br>1      |
| 0      | 0       | 0       | 0        | 0       | 0       | 0       | 0       | 0       | 0       | 0       | 0          | 1         | 1           |
| 15     | 0<br>25 | 20      | 0<br>107 | 0<br>72 | 0<br>65 | 61      | 95      | 0<br>57 | 32      | 0<br>21 | 0<br>24    | 0<br>672  | 0<br>692    |
| 0      | 6       | 0       | 49<br>0  | 28<br>0 | 24<br>0 | 35<br>0 | 41<br>0 | 26<br>0 | 15<br>0 | 5<br>0  | 6          | 275<br>0  | 299<br>2    |
| 0      | 0       | 0       | 0        | 0       | 0       | 0       | 0       | 0       | 0       | 0       | 0          | 0         | 0           |
| 0      | 0       | 0       | 0        | 0       | 0       | 0       | 0       | 0       | 0       | 0       | 0          | 0         | 5<br>5      |
| 0      | 0       | 0<br>0  | 0        | 0       | 0<br>0  | 0       | 0<br>0  | 0<br>0  | 0       | 0<br>0  | 0          | 0<br>0    | 19<br>23    |
| 63     | 94      | 72      | 443      | 322     | 261     | 299     | 306     | 227     | 121     | 63      | 82         | 2,702     | 3,071       |

### Pershing Co SO Arrests By Offense and Age

| OFFENSE                                | SEX    | 9 &<br>Under | 10 -12 | 13-14 | 15 | 16 | 17 | Total <18 | 18 | 19 | 20 | 21 |
|--|--------|--------------|--------|-------|----|----|----|-----------|----|----|----|----|
| Murder                                 | M<br>F | 0            | 0      | 0     | 0  | 0  | 0  | 0         | 0  | 0  | 0  | 0  |
| Wilde                                  | M      | 0            | 0      | 0     | 0  | 0  | 0  | 0         | 0  | 0  | 0  | 0  |
| Manslaughter by Negligence             | F      | 0            | 0      | 0     | 0  | 0  | 0  | 0         | 0  | 0  | 0  | 0  |
| Forcible Rape                          | M<br>F | 0            | 0      | 0     | 0  | 0  | 0  | 0         | 0  | 0  | 0  | 0  |
|  | М      | 0            | 0      | 0     | 0  | 0  | 0  | 0         | 0  | 0  | 0  | 0  |
| Robbery                                | F<br>M | 0            | 0      | 0     | 0  | 0  | 0  | 0         | 0  | 0  | 0  | 0  |
| Aggravated Assault                     | F      | 0            | 0      | 0     | 0  | 0  | 0  | 0         | 0  | 0  | 0  | 0  |
|  | M      | 0            | 0      | 0     | 0  | 0  | 0  | 0         | 0  | 0  | 0  | 0  |
| Other Assaults                         | F<br>M | 0            | 0      | 0     | 0  | 0  | 0  | 0         | 0  | 0  | 0  | 0  |
| Burglary                               | F      | 0            | 0      | 0     | 0  | 0  | 0  | 0         | 0  | 0  | 0  | 0  |
| Large That                             | М      | 0            | 0      | 0     | 0  | 0  | 0  | 0         | 0  | 0  | 0  | 0  |
| LarcenyTheft                           | F<br>M | 0            | 0      | 0     | 0  | 0  | 0  | 0         | 0  | 0  | 0  | 0  |
| Motor Vehicle Theft                    | F      | 0            | 0      | 0     | 0  | 0  | 0  | 0         | 0  | 0  | 0  | 0  |
| Araaa                                  | М      | 0            | 0      | 0     | 0  | 0  | 0  | 0         | 0  | 0  | 0  | 0  |
| Arson                                  | F<br>M | 0            | 0      | 0     | 0  | 0  | 0  | 0         | 0  | 0  | 0  | 0  |
| Forgery & Counterfeiting               | F      | 0            | 0      | 0     | 0  | 0  | 0  | 0         | 0  | 0  | 0  | 0  |
| Fraud                                  | M<br>F | 0            | 0      | 0     | 0  | 0  | 0  | 0         | 0  | 0  | 0  | 0  |
| Fraud                                  | M      | 0            | 0      | 0     | 0  | 0  | 0  | 0         | 0  | 0  | 0  | 0  |
| Embezzlement                           | F      | 0            | 0      | 0     | 0  | 0  | 0  | 0         | 0  | 0  | 0  | 0  |
| Stolen Property-Buy, Possess, Receive  | M<br>F | 0            | 0      | 0     | 0  | 0  | 0  | 0         | 0  | 0  | 0  | 0  |
| Stolett Floperty-Buy, Fossess, Necelve | M      | 0            | 0      | 0     | 0  | 0  | 0  | 0         | 0  | 0  | 0  | 0  |
| Vandalism                              | F      | 0            | 0      | 0     | 0  | 0  | 0  | 0         | 0  | 0  | 0  | 0  |
| Weapons-carrying, possession, etc      | M<br>F | 0            | 0      | 0     | 0  | 0  | 0  | 0         | 0  | 0  | 0  | 0  |
| weapons-carrying, possession, etc      | M      | 0            | 0      | 0     | 0  | 0  | 0  | 0         | 0  | 0  | 0  | 0  |
| Prostitution & Commercialized Vice     | F      | 0            | 0      | 0     | 0  | 0  | 0  | 0         | 0  | 0  | 0  | 0  |
| Other Sex Offenses                     | M<br>F | 0            | 0      | 0     | 0  | 0  | 0  | 0         | 0  | 0  | 0  | 0  |
| Other Sex Orienses                     | M      | 0            | 0      | 0     | 0  | 0  | 0  | 0         | 0  | 0  | 0  | 0  |
| Drug Abuse Violations                  | F      | 0            | 0      | 0     | 0  | 0  | 0  | 0         | 0  | 0  | 0  | 0  |
| Gambling                               | M<br>F | 0            | 0      | 0     | 0  | 0  | 0  | 0         | 0  | 0  | 0  | 0  |
| Carrising                              | M      | 0            | 0      | 0     | 0  | 0  | 0  | 0         | 0  | 0  | 0  | 0  |
| Offenses Against Family & Children     | F      | 0            | 0      | 0     | 0  | 0  | 0  | 0         | 0  | 0  | 0  | 0  |
| Driving Under the Influence            | M<br>F | 0            | 0      | 0     | 0  | 0  | 0  | 0         | 0  | 0  | 0  | 0  |
|  | M      | 0            | 0      | 0     | 0  | 0  | 0  | 0         | 0  | 0  | 0  | 0  |
| Liquor Laws                            | F<br>M | 0            | 0      | 0     | 0  | 0  | 0  | 0         | 0  | 0  | 0  | 0  |
| Drunkeness                             | F      | 0            | 0      | 0     | 0  | 0  | 0  | 0         | 0  | 0  | 0  | 0  |
|  | М      | 0            | 0      | 0     | 0  | 0  | 0  | 0         | 0  | 0  | 0  | 0  |
| Disorderly Conduct                     | F<br>M | 0            | 0      | 0     | 0  | 0  | 0  | 0         | 0  | 0  | 0  | 0  |
| Vagrancy                               | F      | 0            | 0      | 0     | 0  | 0  | 0  | 0         | 0  | 0  | 0  | 0  |
|  | М      | 0            | 0      | 0     | 0  | 0  | 0  | 0         | 0  | 0  | 0  | 0  |
| All Other Offenses (except Traffic)    | F<br>M | 0            | 0      | 0     | 0  | 0  | 0  | 0         | 0  | 0  | 0  | 0  |
| Suspicion                              | F      | 0            | 0      | 0     | 0  | 0  | 0  | 0         | 0  | 0  | 0  | 0  |
| ·                                      | М      | 0            | 0      | 0     | 0  | 0  | 0  | 0         | 0  | 0  | 0  | 0  |
| Curfew and Loitering Law Violations    | F<br>M | 0            | 0      | 0     | 0  | 0  | 0  | 0         | 0  | 0  | 0  | 0  |
| Runaway                                | F      | 0            | 0      | 0     | 0  | 0  | 0  | 0         | 0  | 0  | 0  | 0  |
| GRAND TOTAL                            |        | 0            | 0      | 0     | 0  | 0  | 0  | 0         | 0  | 0  | 0  | 0  |

<sup>\*</sup>The criminal statistics within this publication are only those criminal statistics reported to the Uniform Crime Reporting Program by the participating law enforcement agencies.

# **Pershing Co SO Arrests By Offense and Age**

| 22 | 23     | 24 | 25-29 | 30-34 | 35-39 | 40-44 | 45-49 | 50-54 | 55-59 | 60-64 | over<br>64 | Total >18 | Grand Total |
|----|--------|----|-------|-------|-------|-------|-------|-------|-------|-------|------------|-----------|-------------|
| 0  | 0      | 0  | 0     | 0     | 0     | 0     | 0     | 0     | 0     | 0     | 0          | 0         | 0           |
| 0  | 0      | 0  | 0     | 0     | 0     | 0     | 0     | 0     | 0     | 0     | 0          | 0         | 0           |
| 0  | 0      | 0  | 0     | 0     | 0     | 0     | 0     | 0     | 0     | 0     | 0          | 0         | 0           |
| 0  | 0      | 0  | 0     | 0     | 0     | 0     | 0     | 0     | 0     | 0     | 0          | 0         | 0           |
| 0  | 0      | 0  | 0     | 0     | 0     | 0     | 0     | 0     | 0     | 0     | 0          | 0         | 0           |
| 0  | 0      | 0  | 0     | 0     | 0     | 0     | 0     | 0     | 0     | 0     | 0          | 0         | 0           |
| 0  | 0      | 0  | 0     | 0     | 0     | 0     | 0     | 0     | 0     | 0     | 0          | 0         | 0           |
| 0  | 0      | 0  | 0     | 0     | 0     | 0     | 0     | 0     | 0     | 0     | 0          | 0         | 0           |
| 0  | 0      | 0  | 1 0   | 0     | 0     | 0     | 0     | 0     | 0     | 0     | 0          | 1 0       | 1 0         |
| 0  | 0      | 0  | 0     | 0     | 0     | 0     | 0     | 0     | 0     | 0     | 0          | 0         | 0           |
| 0  | 0      | 0  | 0     | 0     | 0     | 0     | 0     | 0     | 0     | 0     | 0          | 0         | 0           |
| 0  | 0      | 0  | 0     | 0     | 0     | 0     | 0     | 0     | 0     | 0     | 0          | 0         | 0           |
| 0  | 0      | 0  | 0     | 0     | 0     | 0     | 0     | 0     | 0     | 0     | 0          | 0         | 0           |
| 0  | 0<br>0 | 0  | 0     | 0     | 0     | 0     | 0     | 0     | 0     | 0     | 0          | 0         | 0           |
| 0  | 0      | 0  | 0     | 0     | 0     | 0     | 0     | 0     | 0     | 0     | 0          | 0         | 0           |
| 0  | 0      | 0  | 0     | 0     | 0     | 0     | 0     | 0     | 0     | 0     | 0          | 0         | 0           |
| 0  | 0      | 0  | 0     | 0     | 0     | 0     | 0     | 0     | 0     | 0     | 0          | 0         | 0           |
| 0  | 0      | 0  | 0     | 0     | 0     | 0     | 0     | 0     | 0     | 0     | 0          | 0         | 0           |
| 0  | 0      | 0  | 0     | 0     | 0     | 0     | 0     | 0     | 0     | 0     | 0          | 0         | 0           |
| 0  | 0      | 0  | 0     | 0     | 0     | 0     | 0     | 0     | 0     | 0     | 0          | 0         | 0           |
| 0  | 0      | 0  | 0     | 0     | 0     | 0     | 0     | 0     | 0     | 0     | 0          | 0         | 0           |
| 0  | 0      | 0  | 0     | 0     | 0     | 0     | 0     | 0     | 0     | 0     | 0          | 0         | 0           |
| 0  | 0      | 0  | 0     | 0     | 0     | 0     | 0     | 0     | 0     | 0     | 0          | 0         | 0           |
| 0  | 0      | 0  | 0     | 0     | 0     | 0     | 0     | 0     | 0     | 0     | 0          | 0         | 0           |
| 0  | 0      | 0  | 0     | 0     | 0     | 0     | 0     | 0     | 0     | 0     | 0          | 0         | 0           |
| 0  | 0      | 0  | 0     | 0     | 0     | 0     | 0     | 0     | 0     | 0     | 0          | 0         | 0           |
| 0  | 0      | 0  | 0     | 0     | 0     | 0     | 0     | 0     | 0     | 0     | 0          | 0         | 0           |
| 0  | 0      | 0  | 0     | 0     | 0     | 0     | 0     | 0     | 0     | 0     | 0          | 0         | 0           |
| 0  | 0      | 0  | 0     | 0     | 0     | 0     | 0     | 0     | 0     | 0     | 0          | 0         | 0           |
| 0  | 0      | 0  | 0     | 0     | 0     | 0     | 0     | 0     | 0     | 0     | 0          | 0         | 0           |
| 0  | 0      | 0  | 0     | 0     | 0     | 0     | 0     | 0     | 0     | 0     | 0          | 0         | 0           |
| 0  | 0      | 0  | 0     | 0     | 0     | 0     | 0     | 0     | 0     | 0     | 0          | 0         | 0           |
| 0  | 0      | 0  | 0     | 0     | 0     | 0     | 0     | 0     | 0     | 0     | 0          | 0         | 0           |
| 0  | 0      | 0  | 0     | 0     | 0     | 0     | 0     | 0     | 0     | 0     | 0          | 0         | 0           |
| 0  | 0      | 0  | 0     | 0     | 0     | 0     | 0     | 0     | 0     | 0     | 0          | 0         | 0           |
| 0  | 0      | 0  | 1     | 0     | 0     | 0     | 1     | 0     | 0     | 0     | 0          | 2         | 2           |

### Reno PD Arrests By Offenses and Age

| OFFENSE                               | SEX    | 9 &<br>Under | 10 -12  | 13-14    | 15       | 16       | 17       | Total <18  | 18        | 19        | 20        | 21        |
|---------------------------------------|--------|--------------|---------|----------|----------|----------|----------|------------|-----------|-----------|-----------|-----------|
| Murder                                | M<br>F | 0            | 0       | 0        | 0        | 0        | 0        | 0<br>0     | 0         | 0         | 0         | 0<br>0    |
| Manslaughter by Negligence            | M<br>F | 0            | 0       | 0        | 0        | 0        | 0        | 0          | 0         | 0         | 0         | 0         |
|                                       | М      | 0            | 0       | 0        | 0        | 0        | 0        | 0          | 0         | 0         | 0         | 0         |
| Forcible Rape                         | F<br>M | 0            | 0       | 0        | 1        | 1        | 1        | 3          | 6         | 6         | 0<br>10   | 7         |
| Robbery                               | F<br>M | 0            | 0       | 0<br>4   | 1 4      | 5<br>9   | 1 11     | 7<br>32    | 0         | 0<br>13   | 1<br>11   | 1<br>10   |
| Aggravated Assault                    | F      | 0            | 1       | 3        | 3        | 0        | 6        | 13         | 3         | 2         | 0         | 2         |
| Other Assaults                        | M<br>F | 1<br>0       | 12<br>8 | 31<br>26 | 20<br>21 | 31<br>12 | 25<br>18 | 120<br>85  | 19<br>7   | 12<br>8   | 22<br>13  | 40<br>18  |
| Burglary                              | M<br>F | 0            | 0<br>2  | 19<br>7  | 20<br>6  | 23<br>5  | 17<br>9  | 79<br>29   | 11        | 20<br>9   | 8<br>6    | 12<br>5   |
|                                       | M<br>F | 0            | 7<br>20 | 48       | 42<br>84 | 49<br>78 | 41       | 187        | 36<br>57  | 39        | 43        | 23        |
| LarcenyTheft                          | М      | 0            | 0       | 61<br>1  | 1        | 2        | 63       | 307<br>6   | 1         | 33<br>1   | 40<br>1   | 16<br>0   |
| Motor Vehicle Theft                   | F<br>M | 0            | 0       | 0        | 0        | 0        | 0        | 7          | 0         | 0         | 0         | 0         |
| Arson                                 | F      | 0            | 0       | 0        | 0        | 0        | 0        | 0          | 0         | 0         | 0         | 1         |
| Forgery & Counterfeiting              | M<br>F | 0            | 0<br>0  | 0<br>0   | 0        | 0        | 0        | 0<br>0     | 0         | 0         | 0<br>0    | 0         |
| Fraud                                 | M<br>F | 0            | 0       | 2        | 0        | 0        | 3<br>1   | 5<br>2     | 2         | 0         | 1         | 3<br>5    |
| Embezzlement                          | M<br>F | 0            | 0       | 0        | 0        | 0        | 1        | 1          | 0         | 1         | 1         | 1         |
|                                       | M      | 0            | 2       | 0<br>5   | 8        | 0<br>4   | 9        | 0<br>28    | 4         | 10        | 1<br>5    | 10        |
| Stolen Property-Buy, Possess, Receive | F<br>M | 0            | 7       | 2<br>36  | 0<br>25  | 0<br>22  | 0<br>16  | 2<br>106   | 23        | 13        | 1<br>12   | 7         |
| Vandalism                             | F<br>M | 0            | 0       | 2        | 0        | 3        | 2        | 7          | 0         | 0         | 0         | 2         |
| Weapons-carrying, possession, etc     | F      | 0            | 0       | 1<br>0   | 0        | 0        | 0        | 0          | 0         | 1         | 3<br>0    | 3<br>0    |
| Prostitution & Commercialized Vice    | M<br>F | 0            | 0       | 0<br>2   | 0        | 0        | 0        | 0<br>7     | 0         | 1<br>6    | 2<br>12   | 0         |
| Other Sex Offenses                    | M<br>F | 0            | 3<br>1  | 5<br>0   | 2        | 0        | 2        | 12<br>2    | 5<br>0    | 4         | 1         | 3         |
|                                       | М      | 0            | 0       | 14       | 6        | 18       | 16       | 54         | 31        | 37        | 33        | 31        |
| Drug Abuse Violations                 | F<br>M | 0            | 0       | 2        | 0        | 3        | 3        | 12<br>0    | 3         | 9         | 11        | 9         |
| Gambling                              | F<br>M | 0            | 0       | 0        | 0        | 0        | 0        | 0          | 0         | 0<br>11   | 0         | 0<br>10   |
| Offenses Against Family & Children    | F      | 0            | 0       | 0        | 0        | 0        | 0        | 0          | 2         | 1         | 4         | 2         |
| Driving Under the Influence           | M<br>F | 0            | 0       | 0        | 0        | 3<br>2   | 1        | 4<br>5     | 6         | 10<br>7   | 10<br>5   | 37<br>19  |
| Liquor Laws                           | M<br>F | 0            | 0       | 22<br>14 | 36<br>24 | 57<br>39 | 90<br>36 | 205<br>113 | 125<br>23 | 119<br>41 | 108<br>20 | 21<br>1   |
| ·                                     | М      | 0            | 0       | 0        | 0        | 0        | 0        | 0          | 0         | 0         | 0         | 0         |
| Drunkeness                            | F<br>M | 0            | 0       | 0        | 0        | 0        | 2        | 0<br>2     | 1         | 1         | 0         | 5         |
| Disorderly Conduct                    | F<br>M | 0            | 0       | 0        | 0        | 0        | 0        | 0          | 0         | 0         | 0         | 0         |
| Vagrancy                              | F      | 0            | 0       | 0        | 0        | 0        | 0        | 0          | 0         | 0         | 0         | 0         |
| All Other Offenses (except Traffic)   | M<br>F | 0            | 1<br>0  | 41<br>6  | 27<br>10 | 40<br>16 | 43<br>12 | 152<br>44  | 74<br>20  | 103<br>36 | 127<br>42 | 179<br>44 |
| Suspicion                             | M<br>F | 0            | 0       | 0        | 0        | 0        | 0        | 0          | 0         | 0         | 0         | 0         |
| ·                                     | М      | 2            | 12      | 43       | 19       | 25       | 25       | 126        | 0         | 0         | 0         | 0         |
| Curfew and Loitering Law Violations   | F<br>M | 0            | 6<br>1  | 36<br>16 | 30<br>5  | 22<br>19 | 19<br>9  | 113<br>50  | 0         | 0         | 0         | 0         |
| Runaway                               | F      | 0            | 1       | 13       | 27       | 15       | 12       | 68         | 0         | 0         | 0         | 0         |
| GRAND TOTAL                           |        | 6            | 88      | 465      | 431      | 510      | 508      | 2,008      | 501       | 559       | 566       | 544       |

<sup>\*</sup>The criminal statistics within this publication are only those criminal statistics reported to the Uniform Crime Reporting Program by the participating law enforcement agencies.

# **Reno PD Arrests By Offenses and Age**

|          |          |          |           |          |          |          | <i></i>  |          |          |         | over    |            |             |
|----------|----------|----------|-----------|----------|----------|----------|----------|----------|----------|---------|---------|------------|-------------|
| 22       | 23       | 24       | 25-29     | 30-34    | 35-39    | 40-44    | 45-49    | 50-54    | 55-59    | 60-64   | 64      | Total >18  | Grand Total |
| 0        | 0        | 0<br>0   | 1<br>1    | 2<br>0   | 3        | 0        | 0        | 1<br>0   | 0        | 0       | 0       | 7<br>1     | 1           |
| 0        | 0        | 0<br>0   | 0         | 0        | 0        | 0        | 0<br>0   | 0        | 0        | 0<br>0  | 0       | 0          | 0           |
| 0        | 2        | 0        | 0         | 1        | 5        | 0        | 1        | 0        | 0        | 0       | 0       | 9          | 9           |
| 5        | 0        | 0        | 0<br>19   | 0<br>14  | 0<br>10  | 0        | 0<br>9   | 0        | 0        | 0       | 0       | 0<br>108   | 0<br>111    |
| 1        | 0        | 0        | 2         | 1        | 1        | 0        | 2        | 0        | 1        | 0       | 0       | 10         | 17          |
| 4        | 8        | 10<br>3  | 41<br>5   | 34<br>5  | 21<br>6  | 27<br>4  | 28<br>4  | 20<br>4  | 9        | 9       | 0       | 253<br>44  | 285<br>57   |
| 38       | 41       | 34       | 131       | 99       | 85       | 94       | 83       | 38       | 30       | 12      | 9       | 787        | 907         |
| 19<br>7  | 15<br>11 | 16<br>20 | 60<br>66  | 37<br>33 | 23<br>26 | 37<br>27 | 34<br>28 | 15<br>21 | 16<br>3  | 3       | 0       | 324<br>296 | 409<br>375  |
| 2        | 8        | 8        | 20        | 38       | 18       | 13       | 12       | 7        | 1        | 0       | 2       | 152        | 181         |
| 26<br>18 | 17<br>14 | 28<br>16 | 75<br>66  | 75<br>42 | 48<br>30 | 55<br>27 | 49<br>19 | 43<br>20 | 17<br>13 | 8       | 4<br>4  | 586<br>418 | 773<br>725  |
| 0        | 1        | 0        | 5         | 2        | 1        | 2        | 0        | 0        | 1        | 0       | 0       | 15         | 21          |
| 0        | 1        | 0        | 0         | 1        | 1        | 0        | 0        | 2        | 0        | 0       | 0       | 12         | 2<br>19     |
| 0        | 0        | 0        | 0         | 0        | 1 0      | 0        | 0        | 0        | 1        | 0       | 0       | 3<br>1     | <u>3</u>    |
| 0        | 0        | 0        | 0         | 0        | 0        | 0        | 0        | 0        | 0        | 0       | 0       | 0          | 0           |
| 1 2      | 4 5      | 3<br>4   | 18<br>5   | 32<br>9  | 11<br>7  | 22<br>13 | 15<br>12 | 10<br>10 | 5<br>3   | 2       | 4<br>0  | 133<br>76  | 138<br>78   |
| 1        | 2        | 0        | 4         | 2        | 3        | 1        | 1        | 0        | 2        | 0       | 0       | 19         | 20          |
| 7        | 7        | 1        | 3<br>27   | 3<br>46  | 23       | 5<br>15  | 3<br>14  | 0<br>5   | 0        | 1       | 1 2     | 24<br>180  | 24<br>208   |
| 0        | 6        | 2        | 8         | 4        | 0        | 5        | 1        | 1        | 0        | 0       | 0       | 38         | 40          |
| 3        | 8        | 7<br>0   | 27<br>4   | 16<br>1  | 4        | 7<br>2   | 8        | 2<br>1   | 1<br>0   | 3       | 1       | 142<br>15  | 248<br>22   |
| 2        | 1        | 0        | 13        | 6        | 2        | 5        | 2        | 3        | 3        | 1       | 0       | 52         | 63          |
| 0        | 0        | 0        | 0         | 0        | 0        | 0        | 0        | 0        | 1        | 0       | 0       | 4<br>6     | 4<br>6      |
| 4        | 4        | 4        | 12        | 12       | 5        | 6        | 5        | 1        | 0        | 0       | 1       | 88         | 95          |
| 2        | 2        | 2<br>0   | 6<br>0    | 8        | 4        | 5<br>1   | 4        | 2<br>0   | 3        | 4<br>0  | 0       | 55<br>3    | 67<br>5     |
| 28       | 25       | 39       | 109       | 84       | 64       | 60       | 44       | 34       | 8<br>1   | 4       | 0       | 631<br>142 | 685<br>154  |
| 5<br>0   | 9        | 6<br>0   | 30<br>0   | 15<br>0  | 6        | 17<br>0  | 13<br>0  | 0        | 0        | 0       | 0       | 0          | 0           |
| 5        | 0<br>5   | 0        | 0<br>14   | 0<br>14  | 9        | 0        | 0<br>10  | 0        | 0        | 0       | 0       | 0<br>115   | 0<br>117    |
| 2        | 5        | 2        | 23        | 17       | 15       | 13       | 2        | 1        | 0        | 1       | 0       | 90         | 90          |
| 35<br>21 | 38<br>12 | 35<br>15 | 145<br>49 | 89<br>25 | 46<br>23 | 62<br>21 | 57<br>19 | 48<br>14 | 25<br>12 | 19<br>7 | 21<br>2 | 683<br>254 | 687<br>259  |
| 11       | 21       | 8        | 47        | 36       | 28       | 84       | 116      | 79       | 39       | 22      | 23      | 887        | 1,092       |
| 0        | 0        | 0        | 5<br>0    | 5<br>0   | 5        | 5<br>0   | 9        | 1 0      | 5<br>0   | 1 0     | 0       | 123<br>0   | 236<br>0    |
| 0        | 0        | 0        | 0         | 0        | 0        | 0        | 0        | 0        | 0        | 0       | 0       | 0          | 0           |
| 8        | 7        | 2<br>0   | 9<br>1    | 7<br>1   | 7        | 15<br>0  | 16<br>1  | 5<br>0   | 4<br>1   | 4<br>0  | 4<br>0  | 95<br>6    | 97<br>6     |
| 0        | 0        | 0        | 0         | 0        | 0        | 0        | 0        | 0        | 0        | 0       | 0       | 0          | 0           |
| 156      | 154      | 137      | 603       | 492      | 327      | 406      | 446      | 262      | 134      | 92      | 56      | 3,748      | 3,900       |
| 42       | 46<br>0  | 56<br>0  | 186<br>0  | 129<br>0 | 101      | 104<br>0 | 103<br>0 | 53<br>0  | 21<br>0  | 14<br>0 | 7       | 1,004<br>0 | 1,048<br>0  |
| 0        | 0        | 0        | 0         | 0        | 0        | 0        | 0        | 0        | 0        | 0       | 0       | 0          | 0           |
| 0        | 0        | 0<br>0   | 0         | 0        | 0        | 0        | 0<br>0   | 0        | 0        | 0<br>0  | 0       | 0          | 126<br>113  |
| 0        | 0        | 0        | 0         | 0        | 0        | 0        | 0        | 0        | 0        | 0       | 0       | 0          | 50          |
| 0        | 0        | 0        | 0         | 0        | 0        | 0        | 0        | 0        | 0        | 0       | 0       |            | 68          |
| 459      | 487      | 464      | 1,843     | 1,439    | 974      | 1,176    | 1,177    | 718      | 371      | 219     | 144     | 11,641     | 13,649      |

### **Sparks PD Arrests By Offenses and Ages**

| OFFENSE                               | SEX    | 9 &<br>Under | 10 -12 | 13-14   | 15      | 16       | 17      | Total <18 | 18      | 19      | 20      | 21       |
|---------------------------------------|--------|--------------|--------|---------|---------|----------|---------|-----------|---------|---------|---------|----------|
| Murder                                | M<br>F | 0            | 0      | 0       | 0       | 1<br>0   | 0       | 1<br>0    | 0       | 0       | 0       | 0        |
|                                       | М      | 0            | 0      | 0       | 0       | 0        | 0       | 0         | 0       | 0       | 0       | 0        |
| Manslaughter by Negligence            | F<br>M | 0            | 0      | 0       | 0       | 0        | 0       | 0<br>1    | 0       | 0       | 0       | 0        |
| Forcible Rape                         | F<br>M | 0            | 0      | 0       | 0       | 0        | 0       | 0         | 0<br>5  | 3       | 0       | 0        |
| Robbery                               | F      | 0            | 0      | 0       | 0       | 0        | 1       | 1         | 0       | 0       | 1       | 0        |
| Aggravated Assault                    | M<br>F | 0            | 1      | 4       | 2       | 4<br>1   | 1       | 12<br>4   | 2       | 4<br>1  | 5<br>0  | 2        |
|                                       | М      | 1            | 6      | 21      | 15      | 8        | 12      | 63        | 8       | 13      | 9       | 12       |
| Other Assaults                        | F<br>M | 0            | 10     | 13<br>5 | 16<br>7 | 13<br>11 | 6<br>5  | 58<br>30  | 2<br>8  | 13      | 7       | 14<br>9  |
| Burglary                              | F<br>M | 0            | 1<br>9 | 3<br>44 | 4<br>39 | 3<br>48  | 1<br>44 | 12<br>184 | 1<br>50 | 5<br>24 | 0<br>16 | 9        |
| LarcenyTheft                          | F      | 0            | 7      | 18      | 15      | 9        | 20      | 69        | 14      | 10      | 7       | 5        |
| Motor Vehicle Theft                   | M<br>F | 0            | 0      | 2       | 0       | 3        | 1       | 6<br>0    | 1<br>0  | 1       | 0       | 4        |
|                                       | М      | 0            | 0      | 0       | 0       | 0        | 0       | 0         | 0       | 0       | 0       | 0        |
| Arson                                 | F<br>M | 0            | 0      | 0       | 0       | 0        | 0       | 0         | 0       | 1       | 0       | 0        |
| Forgery & Counterfeiting              | F<br>M | 0            | 0      | 0       | 0       | 0        | 0       | 0         | 0       | 0       | 0       | 0        |
| Fraud                                 | F      | 0            | 1      | 1       | 0       | 0        | 1<br>0  | 2         | 0       | 0       | 0<br>1  | 0        |
| Embezzlement                          | M<br>F | 0            | 0      | 1<br>0  | 0       | 0        | 0       | 1<br>0    | 0       | 1<br>2  | 2<br>1  | 1        |
|                                       | М      | 0            | 3      | 6       | 3       | 2        | 0       | 14        | 2       | 3       | 1       | 0        |
| Stolen Property-Buy, Possess, Receive | F<br>M | 0            | 9      | 0<br>20 | 0<br>11 | 1<br>5   | 0<br>12 | 3<br>59   | 7       | 1 4     | 2       | 3        |
| Vandalism                             | F      | 1            | 2      | 3       | 0       | 0        | 1       | 7         | 2       | 0       | 1       | 0        |
| Weapons-carrying, possession, etc     | M<br>F | 0            | 0      | 2<br>0  | 0       | 0<br>0   | 1<br>0  | 3<br>0    | 3       | 4<br>0  | 2<br>0  | 2<br>1   |
| Prostitution & Commercialized Vice    | M<br>F | 0            | 0      | 0       | 0       | 0        | 0       | 0<br>0    | 0       | 0       | 0<br>1  | 0        |
|                                       | М      | 0            | 1      | 4       | 0       | 0        | 0       | 5         | 2       | 3       | 2       | 1        |
| Other Sex Offenses                    | F<br>M | 0            | 0      | 0<br>13 | 0<br>11 | 17       | 0<br>20 | 0<br>65   | 0<br>24 | 23      | 0<br>29 | 0<br>28  |
| Drug Abuse Violations                 | F      | 0            | 0      | 5       | 3       | 8        | 3       | 19        | 6       | 7       | 1       | 5        |
| Gambling                              | M<br>F | 0            | 0      | 0       | 0       | 0        | 0       | 0<br>0    | 0<br>1  | 0       | 0       | 0        |
| Offenses Against Family & Children    | M<br>F | 0            | 0      | 0       | 0       | 0        | 1 0     | 1         | 12<br>0 | 8       | 8       | 13<br>0  |
|                                       | М      | 0            | 1      | 0       | 1       | 0        | 4       | 6         | 16      | 8       | 9       | 10       |
| Driving Under the Influence           | F<br>M | 0            | 0      | 9       | 0<br>16 | 0<br>37  | 0<br>53 | 0<br>116  | 5<br>53 | 3<br>43 | 4<br>31 | <u>6</u> |
| Liquor Laws                           | F      | 0            | 1      | 8       | 14      | 18       | 24      | 65        | 19      | 20      | 6       | 2        |
| Drunkeness                            | M<br>F | 0            | 0      | 0<br>0  | 0       | 0        | 0       | 0<br>0    | 0       | 0       | 0       | 0        |
| Disorderly Conduct                    | M<br>F | 0            | 0      | 0<br>2  | 0       | 3        | 0 0     | 3<br>4    | 0       | 0       | 1<br>2  | 1 0      |
| ,                                     | М      | 0            | 0      | 0       | 0       | 0        | 0       | 0         | 1       | 0       | 0       | 2        |
| Vagrancy                              | F<br>M | 0            | 9      | 0<br>29 | 0<br>12 | 10       | 0<br>16 | 0<br>76   | 0       | 12      | 0       | 19       |
| All Other Offenses (except Traffic)   | F      | 0            | 6      | 22      | 6       | 14       | 4       | 52        | 3       | 5       | 3       | 3        |
| Suspicion                             | M<br>F | 0            | 0      | 0<br>0  | 0       | 0        | 0       | 0<br>0    | 0<br>0  | 0       | 0       | 0        |
| Curfew and Loitering Law Violations   | M<br>F | 0            | 1      | 7       | 14      | 12       | 11      | 45<br>22  | 0       | 0       | 0       | 0        |
| -                                     | М      | 0            | 2      | 11      | 12      | 12       | 5       | 42        | 0       | 0       | 0       | 0        |
| Runaway                               | F      | 0            | 3      | 8       | 12      | 11       | 4       | 38        | 0       | 0       | 0       | 0        |
| GRAND TOTAL                           |        | 4            | 84     | 265     | 219     | 258      | 262     | 1,092     | 259     | 231     | 165     | 157      |

<sup>\*</sup>The criminal statistics within this publication are only those criminal statistics reported to the Uniform Crime Reporting Program by the participating law enforcement agencies.

# **Sparks PD Arrests By Offenses and Ages**

| 22      | 23      | 24      | 25-29    | 30-34    | 35-39   | 40-44    | 45-49   | 50-54    | 55-59   | 60-64   | over<br>64 | Total >18  | Grand Total |
|---------|---------|---------|----------|----------|---------|----------|---------|----------|---------|---------|------------|------------|-------------|
| 0       | 0       | 2       | 0        | 0        | 0       | 0        | 0<br>1  | 0        | 0       | 0       | 0          | 2<br>1     | 3<br>1      |
| 0       | 0       | 0       | 0        | 0        | 0       | 0        | 0       | 0        | 0       | 0       | 0          | 0          | 0           |
| 0       | 0       | 1       | 2        | 1        | 2       | 0        | 0       | 1        | 1       | 0       | 0          | 10         | 11          |
| 2       | 0       | 2       | 1        | 7        | 0       | 3        | 0       | 0        | 0       | 0       | 0          | 0<br>24    | 0<br>26     |
| 3       | 0       | 0       | 1<br>17  | 0<br>15  | 9       | 0        | 0<br>5  | 0        | 0       | 0       | 0          | 2<br>86    | 3<br>98     |
| 0<br>18 | 1       | 0<br>17 | 3<br>62  | 3<br>60  | 4<br>53 | 3<br>31  | 0<br>29 | 1<br>23  | 0<br>14 | 1       | 7          | 17<br>371  | 21<br>434   |
| 4       | 7       | 7       | 16       | 17       | 6       | 18       | 11      | 5        | 2       | 1       | 0          | 116        | 174         |
| 5<br>3  | 12<br>1 | 1<br>3  | 22<br>17 | 25<br>14 | 9<br>7  | 10<br>6  | 6<br>5  | 4<br>0   | 3<br>1  | 1<br>0  | 0          | 135<br>65  | 165<br>77   |
| 10      | 8       | 9       | 21<br>21 | 22<br>10 | 20<br>4 | 11<br>15 | 12<br>4 | 9<br>2   | 3<br>5  | 0<br>3  | 0          | 224<br>118 | 408<br>187  |
| 2       | 1       | 0       | 1        | 1        | 2       | 1        | 0       | 0        | 0       | 0       | 0          | 14<br>2    | 20<br>2     |
| 0       | 0       | 0       | 0        | 0        | 0       | 0        | 0       | 0        | 0       | 0       | 0          | 0          | 0           |
| 0       | 2       | 0       | 0        | 0        | 0       | 2        | 1<br>0  | 0        | 0       | 0       | 0          | 2<br>8     | 2<br>8      |
| 0       | 0       | 0       | 2<br>6   | 1 6      | 7       | 1 4      | 0       | 0<br>5   | 0       | 0       | 0          | 6<br>39    | 6<br>40     |
| 0       | 0       | 0       | 3        | 0        | 3       | 0        | 3       | 3        | 0       | 1       | 0          | 14<br>12   | 16<br>13    |
| 0       | 0       | 0       | 1        | 4        | 0       | 1        | 1       | 2        | 0       | 2       | 0          | 14         | 14<br>53    |
| 0       | 2       | 0       | 2        | 2        | 2       | 0        | 1       | 0        | 0       | 0       | 0          | 12         | 15          |
| 3       | 2       | 3<br>0  | 11<br>4  | 4        | 3<br>0  | 2        | 5<br>2  | 1<br>0   | 2<br>1  | 1<br>0  | 1          | 54<br>16   | 113<br>23   |
| 1       | 1       | 1       | 6<br>0   | 4        | 3<br>1  | 0        | 2<br>0  | 3<br>0   | 0       | 0<br>0  | 0          | 32<br>5    | 35<br>5     |
| 0       | 0       | 0       | 0        | 0        | 0       | 0        | 0       | 0        | 0       | 0       | 0          | 0 2        | 0           |
| 1       | 0       | 1       | 3        | 2        | 0       | 2        | 2       | 1        | 0       | 0       | 1          | 21         | 26          |
| 18      | 0<br>21 | 0<br>10 | 0<br>74  | 55       | 0<br>31 | 1<br>24  | 0<br>32 | 0<br>15  | 3       | 9       | 0          | 1<br>396   | 1<br>461    |
| 7 0     | 8       | 0       | 17<br>0  | 20<br>0  | 16<br>0 | 17<br>1  | 7       | 6        | 2       | 0       | 0          | 123<br>1   | 142<br>1    |
| 0       | 0       | 0       | 0        | 0        | 0       | 0        | 0       | 0        | 0       | 0       | 0          | 1          | 1           |
| 9       | 3       | 7<br>0  | 12<br>12 | 11<br>6  | 6<br>6  | 1<br>5   | 5<br>2  | 1<br>1   | 1<br>0  | 0<br>0  | 0          | 97<br>42   | 98<br>42    |
| 13<br>5 | 9       | 12<br>5 | 38<br>18 | 37<br>13 | 27<br>6 | 39<br>9  | 16<br>9 | 14<br>11 | 11<br>3 | 2<br>1  | 8<br>2     | 269<br>106 | 275<br>106  |
| 2       | 2       | 1       | 8        | 6<br>0   | 2<br>1  | 18<br>2  | 7<br>3  | 4<br>0   | 7<br>0  | 0<br>0  | 0          | 185<br>55  | 301<br>120  |
| 0       | 0       | 0       | 0        | 0        | 0       | 0        | 0       | 0        | 0       | 0       | 0          | 0          |             |
| 2       | 0       | 1       | 3        | 9        | 6       | 0        | 4       | 1        | 1       | 0       | 0          | 29         | 32          |
| 1       | 0       | 1       | 0<br>4   | 1 2      | 3       | 1        | 2       | 10       | 3<br>1  | 3       | 0          | 12<br>31   | 16<br>31    |
| 9       | 0       | 0       | 0<br>42  | 0<br>28  | 0<br>25 | 1<br>40  | 0<br>27 | 0<br>31  | 0<br>13 | 0<br>12 | 9          | 1<br>299   | 1<br>375    |
| 5       | 1 0     | 4       | 8        | 10       | 7       | 11       | 4       | 6        | 2       | 1       | 0          | 73<br>0    | 125         |
| 0       | 0       | 0       | 0        | 0        | 0       | 0        | 0       | 0        | 0       | 0       | 0          | 0          | 0           |
| 0       | 0       | 0       | 0<br>0   | 0        | 0       | 0        | 0<br>0  | 0<br>0   | 0       | 0<br>0  | 0          | 0          | 22          |
| 0       | 0       | 0<br>0  | 0<br>0   | 0<br>0   | 0<br>0  | 0<br>0   | 0<br>0  | 0<br>0   | 0<br>0  | 0<br>0  | 0<br>0     | 0<br>0     |             |
| 129     | 126     | 113     | 465      | 414      | 284     | 294      | 222     | 164      | 82      | 47      | 32         | 3,184      | 4,276       |

### Storey Co SO Arrests By Offense and Age

| OFFENSE                               | SEX    | 9 &<br>Under | 10 -12 | 13-14 | 15 | 16 | 17  | Total <18 | 18  | 19 | 20 | 21 |
|---------------------------------------|--------|--------------|--------|-------|----|----|-----|-----------|-----|----|----|----|
| Murder                                | M<br>F | 0            | 0      | 0     | 0  | 0  | 0   | 0         | 0   | 0  | 0  | 0  |
|                                       | M      | 0            | 0      | 0     | 0  | 0  | 0   | 0         | 0   | 0  | 0  | 0  |
| Manslaughter by Negligence            | F<br>M | 0            | 0      | 0     | 0  | 0  | 0   | 0         | 0   | 0  | 0  | 0  |
| Forcible Rape                         | F      | 0            | 0      | 0     | 0  | 0  | 0   | 0         | 0   | 0  | 0  | 0  |
| B.H.                                  | M      | 0            | 0      | 0     | 0  | 0  | 0   | 0         | 0   | 0  | 0  | 0  |
| Robbery                               | F<br>M | 0            | 0      | 0     | 0  | 0  | 0   | 0         | 0   | 0  | 0  | 0  |
| Aggravated Assault                    | F      | 0            | 0      | 0     | 0  | 0  | 0   | 0         | 0   | 0  | 0  | 0  |
| Other Assaults                        | M<br>F | 0            | 0      | 0     | 0  | 0  | 0   | 0         | 0   | 1  | 0  | 0  |
|                                       | М      | 0            | 0      | 0     | 1  | 0  | 0   | 1         | 0   | 0  | 0  | 0  |
| Burglary                              | F<br>M | 0            | 0      | 0     | 0  | 0  | 0   | 0         | 0   | 0  | 0  | 0  |
| LarcenyTheft                          | F      | 0            | 0      | 0     | 0  | 0  | 0   | 0         | 0   | 0  | 0  | 0  |
| Motor Vahiola That                    | M<br>F | 0            | 0      | 0     | 0  | 0  | 0   | 0         | 0   | 0  | 0  | 0  |
| Motor Vehicle Theft                   | M      | 0            | 0      | 0     | 0  | 0  | 0   | 0         | 0   | 0  | 0  | 0  |
| Arson                                 | F      | 0            | 0      | 0     | 0  | 0  | 0   | 0         | 0   | 0  | 0  | 0  |
| Forgery & Counterfeiting              | M<br>F | 0            | 0      | 0     | 0  | 0  | 0   | 0         | 0   | 0  | 0  | 0  |
| engery a counterming                  | М      | 0            | 0      | 0     | 0  | 0  | 0   | 0         | 0   | 0  | 0  | 0  |
| Fraud                                 | F<br>M | 0            | 0      | 0     | 0  | 0  | 0   | 0         | 0   | 0  | 0  | 0  |
| Embezzlement                          | F      | 0            | 0      | 0     | 0  | 0  | 0   | 0         | 0   | 0  | 0  | 0  |
| Stolen Branerty Bury Bossess Bossiya  | M<br>F | 0            | 0      | 0     | 0  | 0  | 0   | 0         | 0   | 0  | 0  | 0  |
| Stolen Property-Buy, Possess, Receive | M      | 0            | 0      | 0     | 0  | 0  | 0   | 0         | 0   | 0  | 0  | 0  |
| Vandalism                             | F      | 0            | 0      | 0     | 0  | 0  | 0   | 0         | 0   | 0  | 0  | 0  |
| Weapons-carrying, possession, etc     | M<br>F | 0            | 0      | 0     | 0  | 0  | 0   | 0         | 0   | 0  | 0  | 0  |
|                                       | М      | 0            | 0      | 0     | 0  | 0  | 0   | 0         | 0   | 0  | 0  | 0  |
| Prostitution & Commercialized Vice    | F<br>M | 0            | 0      | 0     | 0  | 0  | 0   | 0         | 0   | 0  | 0  | 0  |
| Other Sex Offenses                    | F      | 0            | 0      | 0     | 0  | 0  | 0   | 0         | 0   | 0  | 0  | 0  |
| Davis Abore Misletina                 | М      | 0            | 0      | 0     | 0  | 0  | 1   | 1         | 6   | 2  | 3  | 1  |
| Drug Abuse Violations                 | F<br>M | 0            | 0      | 0     | 0  | 0  | 0   | 0         | 1 0 | 0  | 0  | 0  |
| Gambling                              | F      | 0            | 0      | 0     | 0  | 0  | 0   | 0         | 0   | 0  | 0  | 0  |
| Offenses Against Family & Children    | M<br>F | 0            | 0      | 0     | 0  | 0  | 0   | 0         | 0   | 0  | 0  | 0  |
|                                       | М      | 0            | 0      | 0     | 0  | 0  | 0   | 0         | 1   | 0  | 0  | 0  |
| Driving Under the Influence           | F<br>M | 0            | 0      | 0     | 0  | 0  | 0 2 | 0 2       | 0   | 0  | 0  | 0  |
| Liquor Laws                           | F      | 0            | 0      | 0     | 0  | 0  | 0   | 0         | 0   | 0  | 0  | 0  |
| Drunkeness                            | M<br>F | 0            | 0      | 0     | 0  | 0  | 0   | 0         | 0   | 0  | 0  | 0  |
| Diulkelless                           | M      | 0            | 0      | 0     | 0  | 0  | 0   | 0         | 0   | 0  | 0  | 0  |
| Disorderly Conduct                    | F      | 0            | 0      | 0     | 0  | 0  | 0   | 0         | 0   | 0  | 0  | 0  |
| Vagrancy                              | M<br>F | 0            | 0      | 0     | 0  | 0  | 0   | 0         | 0   | 0  | 0  | 0  |
|                                       | М      | 1            | 0      | 2     | 0  | 0  | 0   | 3         | 0   | 1  | 2  | 1  |
| All Other Offenses (except Traffic)   | F<br>M | 0            | 0      | 0     | 0  | 0  | 0   | 0         | 0   | 0  | 0  | 0  |
| Suspicion                             | F      | 0            | 0      | 0     | 0  | 0  | 0   | 0         | 0   | 0  | 0  | 0  |
| Curfour and Laitaring Law Vialatia    | М      | 0            | 0      | 0     | 0  | 0  | 0   | 0         | 0   | 0  | 0  | 0  |
| Curfew and Loitering Law Violations   | F<br>M | 0            | 0      | 0     | 0  | 0  | 0   | 0         | 0   | 0  | 0  | 0  |
| Runaway                               | F      | 0            | 0      | 0     | 0  | 0  | 0   | 0         | 0   | 0  | 0  | 0  |
| GRAND TOTAL                           |        | 1            | 0      | 2     | 1  | 0  | 3   | 7         | 8   | 4  | 6  | 4  |

<sup>\*</sup>The criminal statistics within this publication are only those criminal statistics reported to the Uniform Crime Reporting Program by the participating law enforcement agencies.

# **Storey Co SO Arrests By Offense and Age**

| 22     | 23     | 24     | 25-29  | 30-34  | 35-39  | 40-44  | 45-49  | 50-54  | 55-59 | 60-64  | over<br>64 | Total >18 | Grand Total |
|--------|--------|--------|--------|--------|--------|--------|--------|--------|-------|--------|------------|-----------|-------------|
| 0      | 0      | 0      | 0      | 0      | 0<br>0 | 0      | 0      | 0      | 0     | 0      | 0          | 0         | 0           |
| 0      | 0      | 0      | 0      | 0      | 0      | 0      | 0      | 0      | 0     | 0      | 0          | 0         | 0           |
| 0      | 0      | 0      | 0      | 0      | 0      | 0      | 0      | 0      | 0     | 0      | 0          | 0         | 0           |
| 0      | 0      | 0      | 0      | 0      | 0      | 0      | 0      | 0      | 0     | 0      | 0          | 0         | 0           |
| 0      | 0      | 0      | 0      | 0      | 0      | 0      | 0      | 0      | 0     | 0      | 0          | 0         | 0           |
| 0      | 0      | 0      | 0      | 0      | 0      | 0      | 0      | 0      | 0     | 0      | 0          | 0         | 0           |
| 0      | 0<br>0 | 1<br>0 | 1<br>1 | 0<br>1 | 0<br>0 | 2<br>0 | 3<br>1 | 2      | 0     | 0      | 0          | 10<br>3   | 10<br>3     |
| 0      | 1<br>0 | 0      | 0      | 1      | 1<br>0 | 0      | 0      | 1<br>0 | 0     | 0      | 0          | 4<br>1    | 5<br>1      |
| 0      | 0      | 0      | 0      | 0      | 0      | 0      | 0      | 0      | 0     | 0      | 0          | 0         | 0           |
| 0      | 0      | 0      | 0      | 0      | 0      | 0      | 0      | 0      | 1     | 0      | 0          | 1         | 0<br>1      |
| 0      | 0      | 0      | 0      | 0      | 0      | 0      | 0      | 0      | 0     | 0      | 0          | 0         | 0           |
| 0      | 0      | 0      | 0      | 0      | 0      | 0      | 0      | 0      | 0     | 0      | 0          | 0         | 0           |
| 0      | 0<br>0 | 0<br>0 | 0      | 0      | 0<br>0 | 0      | 0      | 0      | 0     | 0      | 0          | 0         | 0           |
| 0      | 0      | 0      | 0      | 0      | 0      | 0      | 0      | 0      | 0     | 0      | 0          | 0         | 0           |
| 0      | 0      | 0      | 0      | 0      | 0      | 0      | 0      | 0      | 0     | 0      | 0          | 0         | 0           |
| 0      | 0      | 0      | 0      | 0      | 0      | 0      | 0      | 0      | 0     | 0      | 0          | 0         | 0           |
| 0      | 0      | 0      | 0      | 0      | 0      | 0      | 0      | 0      | 0     | 0      | 0          | 1 0       | 0           |
| 0      | 0      | 0      | 0      | 0      | 0      | 0      | 0      | 0      | 0     | 0      | 0          | 0         | 0           |
| 0      | 0<br>0 | 0      | 1 0    | 0      | 0      | 0      | 0      | 0      | 0     | 0      | 0          | 1<br>0    | 1 0         |
| 0      | 0      | 0      | 0      | 0      | 0      | 0      | 0      | 0      | 0     | 0      | 0          | 0         | 0           |
| 0      | 0      | 0      | 0      | 0      | 0      | 0      | 0      | 0      | 0     | 0      | 0          | 0         | 0           |
| 1      | 0      | 1      | 0 4    | 1      | 1      | 2      | 1      | 2      | 0     | 1      | 0          | 27        | 28          |
| 0      | 0      | 0      | 0      | 0      | 0      | 0      | 1 0    | 0      | 0     | 0      | 0          | 9         | 9           |
| 0      | 0      | 0      | 0      | 0      | 0      | 0      | 0      | 0      | 0     | 0      | 0          | 0         | 0           |
| 0      | 0<br>0 | 0      | 0      | 2<br>0 | 0<br>0 | 0<br>0 | 0      | 0      | 0     | 0      | 0          | 2         | 2 0         |
| 1      | 1<br>0 | 2      | 5<br>0 | 2      | 1<br>1 | 2      | 1<br>1 | 1<br>2 | 4     | 0      | 1 0        | 22<br>4   | 22<br>4     |
| 0      | 0      | 0      | 0      | 0      | 0      | 0      | 0      | 0      | 0     | 0      | 0          | 0         | 2           |
| 0      | 0      | 0      | 0      | 0      | 0      | 0      | 0      | 0      | 0     | 0      | 0          | 0         | 0           |
| 0      | 0      | 0      | 0      | 0      | 0      | 0      | 0      | 0      | 0     | 0      | 0          | 1         | 1           |
| 0      | 0      | 0      | 0      | 0      | 0      | 0      | 0      | 0      | 0     | 0      | 0          | 0         | 0           |
| 0      | 0      | 0      | 0      | 0      | 0      | 0      | 0      | 0      | 0     | 0      | 0          | 0         | 0           |
| 1<br>0 | 1<br>0 | 1<br>0 | 5<br>0 | 1<br>1 | 1<br>0 | 3      | 1 0    | 3<br>1 | 0     | 0<br>1 | 2          | 23<br>4   | 26<br>4     |
| 0      | 0      | 0      | 0      | 0      | 0      | 0      | 0      | 0      | 0     | 0      | 0          | 0         | 0           |
| 0      | 0      | 0      | 0      | 0      | 0      | 0      | 0      | 0      | 0     | 0      | 0          | 0         | 0           |
| 0      | 0      | 0      | 0      | 0      | 0      | 0      | 0      | 0      | 0     | 0      | 0          | 0         | 0           |
| 0      | 0      | 0      | 0      | 0      | 0      | 0      | 0      | 0      | 0     | 0      | 0          | 0         | 0           |
| 4      | 4      | 7      | 19     | 10     | 7      | 9      | 9      | 12     | 5     | 2      | 4          | 114       | 121         |

### **Taxicab PD Arrests By Offenses and Age**

|  |        | 9 &   |   |   |    |    |    | Total :10 |    |    |    |    |
|--|--------|-------|---|---|----|----|----|-----------|----|----|----|----|
| OFFENSE                                  |        | Under |   |   | 15 | 16 | 17 | Total <18 | 18 | 19 | 20 | 21 |
| Murder                                   | M<br>F | 0     | 0 | 0 | 0  | 0  | 0  | 0         | 0  | 0  | 0  | 0  |
| Maraor                                   | M      | 0     | 0 | 0 | 0  | 0  | 0  | 0         | 0  | 0  | 0  | 0  |
| Manslaughter by Negligence               | F      | 0     | 0 | 0 | 0  | 0  | 0  | 0         | 0  | 0  | 0  | 0  |
| Forcible Rape                            | M<br>F | 0     | 0 | 0 | 0  | 0  | 0  | 0         | 0  | 0  | 0  | 0  |
| 1 diolole Hapo                           | M      | 0     | 0 | 0 | 0  | 0  | 0  | 0         | 0  | 0  | 0  | 0  |
| Robbery                                  | F      | 0     | 0 | 0 | 0  | 0  | 0  | 0         | 0  | 0  | 0  | 0  |
| Aggravated Assault                       | M<br>F | 0     | 0 | 0 | 0  | 0  | 0  | 0         | 0  | 0  | 0  | 0  |
|  | М      | 0     | 0 | 0 | 0  | 0  | 0  | 0         | 0  | 0  | 0  | 0  |
| Other Assaults                           | F      | 0     | 0 | 0 | 0  | 0  | 0  | 0         | 0  | 0  | 0  | 0  |
| Burglary                                 | M<br>F | 0     | 0 | 0 | 0  | 0  | 0  | 0         | 0  | 0  | 0  | 0  |
|  | М      | 0     | 0 | 0 | 0  | 0  | 0  | 0         | 0  | 0  | 0  | 0  |
| LarcenyTheft                             | F<br>M | 0     | 0 | 0 | 0  | 0  | 0  | 0         | 0  | 0  | 0  | 0  |
| Motor Vehicle Theft                      | F      | 0     | 0 | 0 | 0  | 0  | 0  | 0         | 0  | 0  | 0  | 0  |
|  | М      | 0     | 0 | 0 | 0  | 0  | 0  | 0         | 0  | 0  | 0  | 0  |
| Arson                                    | F<br>M | 0     | 0 | 0 | 0  | 0  | 0  | 0         | 0  | 0  | 0  | 0  |
| Forgery & Counterfeiting                 | F      | 0     | 0 | 0 | 0  | 0  | 0  | 0         | 0  | 0  | 0  | 0  |
|  | М      | 0     | 0 | 0 | 0  | 0  | 0  | 0         | 0  | 1  | 1  | 0  |
| Fraud                                    | F<br>M | 0     | 0 | 0 | 0  | 0  | 0  | 0         | 0  | 0  | 0  | 0  |
| Embezzlement                             | F      | 0     | 0 | 0 | 0  | 0  | 0  | 0         | 0  | 0  | 0  | 0  |
| Chalan Danasta Dana Danasia              | M      | 0     | 0 | 0 | 0  | 0  | 0  | 0         | 0  | 0  | 0  | 0  |
| Stolen Property-Buy, Possess, Receive    | F<br>M | 0     | 0 | 0 | 0  | 0  | 0  | 0         | 0  | 0  | 0  | 0  |
| Vandalism                                | F      | 0     | 0 | 0 | 0  | 0  | 0  | 0         | 0  | 0  | 0  | 0  |
|  | M      | 0     | 0 | 0 | 0  | 0  | 0  | 0         | 0  | 0  | 0  | 0  |
| Weapons-carrying, possession, etc        | F<br>M | 0     | 0 | 0 | 0  | 0  | 0  | 0         | 0  | 0  | 0  | 0  |
| Prostitution & Commercialized Vice       | F      | 0     | 0 | 0 | 0  | 0  | 0  | 0         | 0  | 0  | 0  | 0  |
| Other Sex Offenses                       | M<br>F | 0     | 0 | 0 | 0  | 0  | 0  | 0         | 0  | 0  | 0  | 0  |
| Other Sex Offenses                       | M      | 0     | 0 | 0 | 0  | 0  | 0  | 0         | 0  | 0  | 0  | 0  |
| Drug Abuse Violations                    | F      | 0     | 0 | 0 | 0  | 0  | 0  | 0         | 0  | 0  | 0  | 0  |
| Gambling                                 | M<br>F | 0     | 0 | 0 | 0  | 0  | 0  | 0         | 0  | 0  | 0  | 0  |
| Carribing                                | M      | 0     | 0 | 0 | 0  | 0  | 0  | 0         | 0  | 0  | 0  | 0  |
| Offenses Against Family & Children       | F      | 0     | 0 | 0 | 0  | 0  | 0  | 0         | 0  | 0  | 0  | 0  |
| Driving Under the Influence              | M<br>F | 0     | 0 | 0 | 0  | 0  | 0  | 0         | 0  | 0  | 0  | 0  |
|  | М      | 0     | 0 | 0 | 0  | 0  | 0  | 0         | 0  | 0  | 0  | 0  |
| Liquor Laws                              | F<br>M | 0     | 0 | 0 | 0  | 0  | 0  | 0         | 0  | 0  | 0  | 0  |
| Drunkeness                               | F      | 0     | 0 | 0 | 0  | 0  | 0  | 0         | 0  | 0  | 0  | 0  |
|  | М      | 0     | 0 | 0 | 0  | 0  | 0  | 0         | 0  | 0  | 0  | 0  |
| Disorderly Conduct                       | F<br>M | 0     | 0 | 0 | 0  | 0  | 0  | 0         | 0  | 0  | 0  | 0  |
| Vagrancy                                 | F      | 0     | 0 | 0 | 0  | 0  | 0  | 0         | 0  | 0  | 0  | 0  |
|  | М      | 0     | 0 | 0 | 0  | 0  | 0  | 0         | 0  | 0  | 0  | 1  |
| All Other Offenses (except Traffic)      | F<br>M | 0     | 0 | 0 | 0  | 0  | 0  | 0         | 0  | 0  | 0  | 0  |
| Suspicion                                | F      | 0     | 0 | 0 | 0  | 0  | 0  | 0         | 0  | 0  | 0  | 0  |
| 0 (1 ) 1   1   1   1   1   1   1   1   1 | М      | 0     | 0 | 0 | 0  | 0  | 0  | 0         | 0  | 0  | 0  | 0  |
| Curfew and Loitering Law Violations      | F<br>M | 0     | 0 | 0 | 0  | 0  | 0  | 0         | 0  | 0  | 0  | 0  |
| Runaway                                  | F      | 0     | 0 | 0 | 0  | 0  | 0  | 0         | 0  | 0  | 0  | 0  |
| GRAND TOTAL                              |        | 0     | 0 | 0 | 0  | 0  | 0  | 0         | 0  | 1  | 1  | 1  |

<sup>\*</sup>The criminal statistics within this publication are only those criminal statistics reported to the Uniform Crime Reporting Program by the participating law enforcement agencies.

# **Taxicab PD Arrests By Offenses and Age**

| 22 | 23     | 24     | 25-29  | 30-34  | 35-39  | 40-44  | 45-49  | 50-54  | 55-59  | 60-64  | over<br>64 | Total >18 | Grand Total |
|----|--------|--------|--------|--------|--------|--------|--------|--------|--------|--------|------------|-----------|-------------|
| 0  | 0      | 0      | 0      | 0      | 0      | 0      | 0      | 0      | 0      | 0      | 0          | 0         | 0           |
| 0  | 0      | 0      | 0      | 0      | 0      | 0      | 0      | 0      | 0      | 0      | 0          | 0         | 0           |
| 0  | 0      | 0      | 0      | 0      | 0      | 0      | 0      | 0      | 0      | 0      | 0          | 0         | 0           |
| 0  | 0      | 0      | 0      | 0      | 0      | 0      | 0      | 0      | 0      | 0      | 0          | 0         | 0           |
| 0  | 0      | 0      | 0      | 0      | 0      | 0      | 0      | 0      | 0      | 0      | 0          | 0         | 0           |
| 1  | 0      | 0      | 0      | 0      | 0      | 0      | 1      | 1      | 0      | 0      | 0          | 3         | 3           |
| 0  | 0      | 0      | 0      | 0      | 1      | 0      | 0      | 0      | 0      | 0      | 0          | 1         | 1           |
| 0  | 1<br>0 | 0      | 2      | 3<br>1 | 2      | 5<br>0 | 1      | 2      | 2      | 0      | 0          | 18<br>1   | 18<br>1     |
| 0  | 0      | 0      | 1      | 1      | 0      | 0      | 0      | 0      | 0      | 0      | 0          | 2         | 2           |
| 0  | 0      | 0      | 0      | 0      | 0      | 0      | 0      | 0      | 0      | 0      | 0          | 0 4       | 0 4         |
| 0  | 0      | 0      | 0      | 0      | 0      | 0      | 0      | 0      | 0      | 0      | 0          | 0         | 0           |
| 0  | 0      | 0      | 0      | 0      | 0      | 0      | 0      | 0      | 0      | 0      | 0          | 0         | 0           |
| 0  | 0      | 0      | 0      | 0      | 0      | 0      | 0      | 0      | 0      | 0      | 0          | 0         | 0           |
| 0  | 0      | 0      | 0      | 0      | 0      | 0      | 0      | 0      | 0      | 0      | 0          | 0         | 0           |
| 0  | 0      | 0      | 0      | 0      | 0      | 0      | 0      | 0      | 0      | 0      | 0          | 0         | 0           |
| 1  | 0      | 0      | 3      | 6      | 2      | 3      | 2      | 0      | 1      | 0      | 0          | 20        | 20          |
| 0  | 0      | 0      | 0      | 0      | 0      | 0      | 0      | 0      | 0      | 0      | 0          | 0         | 0           |
| 0  | 0      | 0      | 0      | 0      | 0      | 0      | 0      | 0      | 0      | 0      | 0          | 0         | 0           |
| 0  | 0      | 0      | 0      | 0      | 0      | 0      | 0      | 0      | 0      | 0      | 0          | 0         | 0           |
| 0  | 0      | 0      | 0      | 0      | 0      | 0      | 1      | 0      | 0      | 0      | 0          | 1         | 1           |
| 0  | 0      | 0      | 0      | 0      | 0      | 0      | 0      | 0      | 0      | 0      | 0          | 0         | 0           |
| 0  | 0      | 0      | 0      | 0      | 0      | 0      | 0      | 0      | 0      | 0      | 0          | 0         | 0           |
| 0  | 0      | 0      | 0      | 0      | 0      | 0      | 0      | 0      | 0      | 0      | 0          | 0         | 0           |
| 0  | 0      | 0      | 1      | 2      | 0      | 0      | 0      | 0      | 0      | 0      | 0          | 3         | 3           |
| 0  | 0      | 0      | 0      | 0      | 0      | 0      | 0      | 0      | 0      | 0      | 0          | 0         | 0           |
| 0  | 0      | 0      | 1 0    | 4 0    | 0      | 1      | 0      | 0      | 0      | 1<br>0 | 0          | 7<br>0    | 7<br>0      |
| 0  | 0      | 0      | 0      | 0      | 0      | 0      | 0      | 0      | 0      | 0      | 0          | 0         | 0           |
| 0  | 0      | 0      | 0      | 0      | 0      | 0      | 0      | 0      | 0      | 0      | 0          | 0         | 0           |
| 0  | 0      | 0      | 0      | 0      | 0      | 0      | 0      | 0      | 0      | 0      | 0          | 0         | 0           |
| 0  | 0      | 0      | 1 0    | 0      | 0      | 0      | 1      | 0      | 0      | 0      | 0          | 2         | 2<br>0      |
| 0  | 0      | 0      | 0      | 0      | 0      | 0      | 0      | 0      | 0      | 0      | 0          | 0         | 0           |
| 0  | 0      | 0      | 0      | 0      | 0      | 0      | 0      | 0      | 0      | 0      | 0          | 0         | 0           |
| 0  | 0      | 0      | 0      | 0      | 0      | 0      | 0      | 0      | 0      | 0      | 0          | 0         | 0           |
| 0  | 0      | 0      | 0      | 0      | 0      | 1<br>0 | 0      | 0      | 0      | 0      | 0          | 1 0       | 1<br>0      |
| 0  | 0      | 0      | 0      | 1      | 0      | 0      | 0      | 0      | 0      | 0      | 0          | 1         | 1           |
| 0  | 0      | 0      | 0      | 0      | 0      | 0      | 0      | 0      | 0      | 0      | 0          | 0         | 0           |
| 0  | 0<br>0 | 0      | 0      | 1 0    | 2      | 2      | 2      | 0      | 2      | 0      | 0          | 10<br>0   | 10<br>0     |
| 0  | 0      | 0      | 0      | 0      | 0      | 1      | 0      | 0      | 0      | 0      | 0          | 1         | 1           |
| 0  | 0      | 0      | 0      | 0      | 0      | 0      | 0      | 0      | 0      | 0      | 0          | 0         | 0           |
| 0  | 0      | 0      | 0      | 0      | 0      | 0      | 0      | 0      | 0      | 0      | 0          | 0         | 0           |
| 0  | 0<br>0 | 0          | 0         | 0           |
| 2  | 1      | 1      | 11     | 20     | 7      | 13     | 8      | 4      | 6      | 1      | 0          | 77        | 77          |

### **TMCC PD Arrests By Offenses and Age**

| OFFENSE                               | SEX    | 9 &<br>Under | 10 -12 | 13-14 | 15 | 16 | 17 | Total <18 | 18 | 19  | 20 | 21 |
|---------------------------------------|--------|--------------|--------|-------|----|----|----|-----------|----|-----|----|----|
| Murder                                | M<br>F | 0            | 0      | 0     | 0  | 0  | 0  | 0         | 0  | 0   | 0  | 0  |
|                                       | М      | 0            | 0      | 0     | 0  | 0  | 0  | 0         | 0  | 0   | 0  | 0  |
| Manslaughter by Negligence            | F<br>M | 0            | 0      | 0     | 0  | 0  | 0  | 0         | 0  | 0   | 0  | 0  |
| Forcible Rape                         | F      | 0            | 0      | 0     | 0  | 0  | 0  | 0         | 0  | 0   | 0  | 0  |
| Robbery                               | M<br>F | 0            | 0      | 0     | 0  | 0  | 0  | 0         | 0  | 0   | 0  | 0  |
| Robbery                               | M      | 0            | 0      | 0     | 0  | 0  | 0  | 0         | 0  | 0   | 0  | 0  |
| Aggravated Assault                    | F<br>M | 0            | 0      | 0     | 0  | 0  | 0  | 0         | 0  | 0   | 0  | 0  |
| Other Assaults                        | F      | 0            | 0      | 0     | 0  | 0  | 0  | 0         | 0  | 0   | 0  | 0  |
| Durantam                              | М      | 0            | 0      | 0     | 0  | 0  | 0  | 0         | 0  | 0   | 0  | 0  |
| Burglary                              | F<br>M | 0            | 0      | 0     | 0  | 0  | 0  | 0         | 0  | 0   | 0  | 0  |
| LarcenyTheft                          | F      | 0            | 0      | 0     | 0  | 0  | 0  | 0         | 0  | 0   | 0  | 0  |
| Motor Vehicle Theft                   | M<br>F | 0            | 0      | 0     | 0  | 0  | 0  | 0         | 0  | 0   | 0  | 0  |
|                                       | М      | 0            | 0      | 0     | 0  | 0  | 0  | 0         | 0  | 0   | 0  | 0  |
| Arson                                 | F<br>M | 0            | 0      | 0     | 0  | 0  | 0  | 0         | 0  | 0   | 0  | 0  |
| Forgery & Counterfeiting              | F      | 0            | 0      | 0     | 0  | 0  | 0  | 0         | 0  | 0   | 0  | 0  |
| Facility                              | М      | 0            | 0      | 0     | 0  | 0  | 0  | 0         | 0  | 0   | 0  | 0  |
| Fraud                                 | F<br>M | 0            | 0      | 0     | 0  | 0  | 0  | 0         | 0  | 0   | 0  | 0  |
| Embezzlement                          | F      | 0            | 0      | 0     | 0  | 0  | 0  | 0         | 0  | 0   | 0  | 0  |
| Stolen Property-Buy, Possess, Receive | M<br>F | 0            | 0      | 0     | 0  | 0  | 0  | 0         | 0  | 1   | 0  | 0  |
|                                       | М      | 0            | 0      | 0     | 0  | 0  | 0  | 0         | 0  | 0   | 0  | 0  |
| Vandalism                             | F<br>M | 0            | 0      | 0     | 0  | 0  | 0  | 0         | 0  | 0   | 0  | 0  |
| Weapons-carrying, possession, etc     | F      | 0            | 0      | 0     | 0  | 0  | 0  | 0         | 0  | 0   | 0  | 0  |
| Droctitution & Commoraidized Vice     | М      | 0            | 0      | 0     | 0  | 0  | 0  | 0         | 0  | 0   | 0  | 0  |
| Prostitution & Commercialized Vice    | F<br>M | 0            | 0      | 0     | 0  | 0  | 0  | 0         | 0  | 0   | 0  | 0  |
| Other Sex Offenses                    | F      | 0            | 0      | 0     | 0  | 0  | 0  | 0         | 0  | 0   | 0  | 0  |
| Drug Abuse Violations                 | M<br>F | 0            | 0      | 0     | 0  | 0  | 0  | 0         | 2  | 0   | 0  | 0  |
|                                       | М      | 0            | 0      | 0     | 0  | 0  | 0  | 0         | 0  | 0   | 0  | 0  |
| Gambling                              | F<br>M | 0            | 0      | 0     | 0  | 0  | 0  | 0         | 0  | 0   | 0  | 0  |
| Offenses Against Family & Children    | F      | 0            | 0      | 0     | 0  | 0  | 0  | 0         | 0  | 0   | 0  | 0  |
| Driving Under the Influence           | M<br>F | 0            | 0      | 0     | 0  | 0  | 0  | 0         | 0  | 0   | 0  | 0  |
| Driving Orider the inhiderice         | M      | 0            | 0      | 0     | 0  | 0  | 0  | 0         | 0  | 0   | 0  | 0  |
| Liquor Laws                           | F<br>M | 0            | 0      | 0     | 0  | 0  | 0  | 0         | 0  | 1 0 | 0  | 0  |
| Drunkeness                            | F      | 0            | 0      | 0     | 0  | 0  | 0  | 0         | 0  | 0   | 0  | 0  |
| 5: 6                                  | M      | 0            | 0      | 0     | 0  | 0  | 0  | 0         | 0  | 0   | 0  | 0  |
| Disorderly Conduct                    | F<br>M | 0            | 0      | 0     | 0  | 0  | 0  | 0         | 0  | 0   | 0  | 0  |
| Vagrancy                              | F      | 0            | 0      | 0     | 0  | 0  | 0  | 0         | 0  | 0   | 0  | 0  |
| All Other Offenses (except Traffic)   | M<br>F | 0            | 0      | 0     | 0  | 0  | 0  | 0         | 0  | 0   | 0  | 0  |
|                                       | М      | 0            | 0      | 0     | 0  | 0  | 0  | 0         | 0  | 0   | 0  | 0  |
| Suspicion                             | F      | 0            | 0      | 0     | 0  | 0  | 0  | 0         | 0  | 0   | 0  | 0  |
| Curfew and Loitering Law Violations   | M<br>F | 0            | 0      | 0     | 0  | 0  | 0  | 0         | 0  | 0   | 0  | 0  |
| Runaway                               | M<br>F | 0            | 0      | 0     | 0  | 0  | 0  | 0         | 0  | 0   | 0  | 0  |
| GRAND TOTAL                           | 1      | 0            | 0      | 0     | 0  | 0  | 0  | 0         | 2  | 2   | 0  | 0  |

<sup>\*</sup>The criminal statistics within this publication are only those criminal statistics reported to the Uniform Crime Reporting Program by the participating law enforcement agencies.

# **TMCC PD Arrests By Offenses and Age**

| 22 | 23 | 24 | 25-29 | 30-34 | 35-39 | 40-44 | 45-49 | 50-54 | 55-59 | 60-64 | over<br>64 | Total >18 | Grand Total |
|----|----|----|-------|-------|-------|-------|-------|-------|-------|-------|------------|-----------|-------------|
| 0  | 0  | 0  | 0     | 0     | 0     | 0     | 0     | 0     | 0     | 0     | 0          | 0         | 0           |
| 0  | 0  | 0  | 0     | 0     | 0     | 0     | 0     | 0     | 0     | 0     | 0          | 0         | 0           |
| 0  | 0  | 0  | 0     | 0     | 0     | 0     | 0     | 0     | 0     | 0     | 0          | 0         | 0           |
| 0  | 0  | 0  | 0     | 0     | 0     | 0     | 0     | 0     | 0     | 0     | 0          | 0         | 0           |
| 0  | 0  | 0  | 0     | 0     | 0     | 0     | 0     | 0     | 0     | 0     | 0          | 0         | 0           |
| 0  | 0  | 0  | 0     | 0     | 0     | 0     | 0     | 0     | 0     | 0     | 0          | 0         | 0           |
| 0  | 0  | 0  | 0     | 0     | 0     | 0     | 0     | 0     | 0     | 0     | 0          | 0         | 0           |
| 0  | 0  | 0  | 0     | 0     | 0     | 0     | 0     | 0     | 0     | 0     | 0          | 0         | 0           |
| 0  | 0  | 0  | 0     | 0     | 0     | 0     | 0     | 0     | 0     | 0     | 0          | 0         | 0           |
| 0  | 0  | 0  | 0     | 0     | 0     | 0     | 0     | 0     | 0     | 0     | 0          | 0         | 0           |
| 0  | 0  | 0  | 0     | 0     | 0     | 0     | 0     | 0     | 0     | 0     | 0          | 0         | 0           |
| 0  | 0  | 0  | 0     | 0     | 0     | 0     | 0     | 0     | 0     | 0     | 0          | 0         | 0           |
| 0  | 0  | 0  | 0     | 0 0   | 0     | 0 0   | 0     | 0 0   | 0     | 0     | 0          | 0         | 0           |
| 0  | 0  | 0  | 1     | 0     | 0     | 0     | 0     | 0     | 0     | 0     | 0          | 1         | 1           |
| 0  | 0  | 0  | 0     | 0     | 0     | 0     | 0     | 0     | 0     | 0     | 0          | 0         | 0           |
| 0  | 0  | 0  | 0     | 0     | 0     | 0     | 0     | 0     | 0     | 0     | 0          | 0         | 0           |
| 0  | 0  | 0  | 0     | 0     | 0     | 0     | 0     | 0     | 0     | 0     | 0          | 0         | 1 0         |
| 0  | 0  | 0  | 0     | 0     | 0     | 0     | 0     | 0     | 0     | 0     | 0          | 0         | 0           |
| 0  | 0  | 0  | 0     | 0     | 0     | 0     | 0     | 0     | 0     | 0     | 0          | 0         | 0           |
| 0  | 0  | 0  | 0     | 0     | 0     | 0     | 0     | 0     | 0     | 0     | 0          | 0         | 0           |
| 0  | 0  | 0  | 0     | 0     | 0     | 0     | 0     | 0     | 0     | 0     | 0          | 0         | 0           |
| 0  | 0  | 0  | 0     | 0     | 0     | 0     | 0     | 0     | 0     | 0     | 0          | 0         | 0           |
| 0  | 0  | 0  | 0     | 0     | 0     | 0     | 0     | 0     | 0     | 0     | 0          | 2         | 2           |
| 0  | 0  | 0  | 0     | 0     | 0     | 0     | 0     | 0     | 0     | 0     | 0          | 0         | 0           |
| 0  | 0  | 0  | 0     | 0     | 0     | 0     | 0     | 0     | 0     | 0     | 0          | 0         | 0           |
| 0  | 0  | 0  | 0     | 0     | 0     | 0     | 0     | 0     | 0     | 0     | 0          | 0         | 0           |
| 0  | 0  | 0  | 0     | 0     | 0     | 0     | 0     | 0     | 0     | 0     | 0          | 0         | 0           |
| 0  | 0  | 0  | 0     | 0     | 0     | 0     | 0     | 0     | 0     | 0     | 0          | 0         | 0           |
| 0  | 0  | 0  | 0     | 0     | 0     | 0     | 0     | 0     | 0     | 0     | 0          | 0         | 0           |
| 0  | 0  | 0  | 0     | 0     | 0     | 0     | 0     | 0     | 0     | 0     | 0          | 0         | 0           |
| 0  | 0  | 0  | 0     | 0     | 0     | 0     | 0     | 0     | 0     | 0     | 0          | 0         | 0           |
| 0  | 0  | 0  | 0     | 0     | 0     | 0     | 0     | 0     | 0     | 0     | 0          | 0         | 0           |
| 0  | 0  | 0  | 0     | 0     | 0     | 0     | 0     | 0     | 0     | 0     | 0          | 0         | 0           |
| 0  | 0  | 0  | 0     | 0     | 0     | 0     | 0     | 0     | 0     | 0     | 0          | 0         | 0           |
| 0  | 0  | 0  | 0     | 0     | 0     | 0     | 0     | 0     | 0     | 0     | 0          | 0         | 0           |
| 0  | 0  | 0  | 0     | 0     | 0     | 0     | 0     | 0     | 0     | 0     | 0          | 0         | 0           |
| 0  | 0  | 0  | 0     | 0     | 0     | 0     | 0     | 0     | 0     | 0     | 0          | 0         | 0           |
| 0  | 0  | 0  | 1     | 0     | 0     | 0     | 0     | 0     | 0     | 0     | 0          | 5         | 5           |

### **UNLV PD Arrests By Offenses and Age**

|                                       |        | 9 &   |   |        |    |    |     | Total :40 |         |          |        |        |
|---------------------------------------|--------|-------|---|--------|----|----|-----|-----------|---------|----------|--------|--------|
| OFFENSE                               |        | Under |   |        | 15 | 16 | 17  | Total <18 | 18      | 19       | 20     | 21     |
| Murder                                | M<br>F | 0     | 0 | 0      | 0  | 0  | 0   | 0<br>0    | 0       | 0        | 0      | 0      |
|                                       | М      | 0     | 0 | 0      | 0  | 0  | 0   | 0         | 0       | 0        | 0      | 0      |
| Manslaughter by Negligence            | F<br>M | 0     | 0 | 0      | 0  | 0  | 0   | 0         | 0       | 0        | 0      | 0      |
| Forcible Rape                         | F      | 0     | 0 | 0      | 0  | 0  | 0   | 0         | 0       | 0        | 0      | 0      |
| Dahhami                               | М      | 0     | 0 | 0      | 0  | 0  | 0   | 0         | 0       | 0        | 0      | 0      |
| Robbery                               | F<br>M | 0     | 0 | 0      | 0  | 0  | 0   | 0         | 0       | 0        | 0      | 0      |
| Aggravated Assault                    | F      | 0     | 0 | 0      | 0  | 0  | 0   | 0         | 0       | 0        | 0      | 0      |
| Other Assaults                        | M<br>F | 0     | 0 | 0      | 0  | 0  | 0   | 0<br>0    | 1<br>2  | 3<br>1   | 3      | 0      |
| Othor Accounts                        | M      | 0     | 0 | 0      | 0  | 0  | 0   | 0         | 0       | 0        | 0      | 0      |
| Burglary                              | F      | 0     | 0 | 0      | 0  | 0  | 0   | 0         | 0       | 0        | 0      | 0      |
| LarcenyTheft                          | M<br>F | 0     | 0 | 1<br>0 | 0  | 0  | 0   | 1<br>0    | 1 0     | 0<br>1   | 1<br>0 | 1<br>0 |
|                                       | М      | 0     | 0 | 0      | 0  | 0  | 0   | 0         | 0       | 0        | 0      | 0      |
| Motor Vehicle Theft                   | F<br>M | 0     | 0 | 0      | 0  | 0  | 0   | 0         | 0       | 0        | 0      | 0      |
| Arson                                 | F      | 0     | 0 | 0      | 0  | 0  | 0   | 0         | 0       | 0        | 0      | 0      |
| 5                                     | M      | 0     | 0 | 0      | 0  | 0  | 0   | 0         | 0       | 0        | 0      | 0      |
| Forgery & Counterfeiting              | F<br>M | 0     | 0 | 0      | 0  | 0  | 0   | 0         | 0       | 0        | 0      | 0      |
| Fraud                                 | F      | 0     | 0 | 0      | 0  | 0  | 0   | 0         | 0       | 0        | 0      | 0      |
| Embezzlement                          | M<br>F | 0     | 0 | 0      | 0  | 0  | 0   | 0<br>0    | 0       | 0        | 0      | 0      |
| Embezziement                          | М      | 0     | 0 | 0      | 0  | 0  | 0   | 0         | 1       | 0        | 0      | 1      |
| Stolen Property-Buy, Possess, Receive | F      | 0     | 0 | 0      | 0  | 0  | 0   | 0         | 0       | 0        | 0      | 0      |
| Vandalism                             | M<br>F | 0     | 0 | 0      | 1  | 0  | 0   | 1<br>0    | 0       | 0        | 1<br>0 | 0      |
|                                       | М      | 0     | 0 | 0      | 0  | 1  | 0   | 1         | 0       | 0        | 1      | 0      |
| Weapons-carrying, possession, etc     | F<br>M | 0     | 0 | 0      | 0  | 0  | 0   | 0         | 0       | 0        | 0      | 0      |
| Prostitution & Commercialized Vice    | F      | 0     | 0 | 0      | 0  | 0  | 0   | 0         | 0       | 0        | 0      | 0      |
| Oth C Off                             | M      | 0     | 0 | 0      | 0  | 0  | 0   | 0         | 1       | 0        | 0      | 1      |
| Other Sex Offenses                    | F<br>M | 0     | 0 | 0      | 1  | 0  | 0 2 | 3         | 0<br>11 | <u>0</u> | 0 2    | 0      |
| Drug Abuse Violations                 | F      | 0     | 0 | 0      | 0  | 0  | 0   | 0         | 4       | 1        | 0      | 0      |
| Gambling                              | M<br>F | 0     | 0 | 0      | 0  | 0  | 0   | 0<br>0    | 0       | 0        | 0      | 0      |
| Carribing                             | М      | 0     | 0 | 0      | 0  | 0  | 0   | 0         | 0       | 0        | 0      | 0      |
| Offenses Against Family & Children    | F      | 0     | 0 | 0      | 0  | 0  | 0   | 0         | 0       | 0        | 0      | 0      |
| Driving Under the Influence           | M<br>F | 0     | 0 | 0      | 0  | 0  | 0   | 0<br>0    | 0       | 0        | 0      | 1<br>0 |
|                                       | М      | 0     | 0 | 0      | 0  | 0  | 3   | 3         | 11      | 6        | 6      | 1      |
| Liquor Laws                           | F<br>M | 0     | 0 | 0      | 0  | 0  | 0   | 1 0       | 11<br>0 | 0        | 1      | 0      |
| Drunkeness                            | F      | 0     | 0 | 0      | 0  | 0  | 0   | 0         | 0       | 0        | 0      | 0      |
| Disorderly Conduct                    | M<br>F | 0     | 0 | 0      | 0  | 0  | 0   | 0<br>0    | 0       | 0        | 0      | 0      |
| Disorderly Conduct                    | M      | 0     | 0 | 0      | 0  | 0  | 0   | 0         | 0       | 0        | 0      | 0      |
| Vagrancy                              | F      | 0     | 0 | 0      | 0  | 0  | 0   | 0         | 0       | 0        | 0      | 0      |
| All Other Offenses (except Traffic)   | M<br>F | 0     | 0 | 0      | 0  | 0  | 0   | 0<br>0    | 2       | 1<br>1   | 0<br>1 | 0      |
|                                       | М      | 0     | 0 | 0      | 0  | 0  | 0   | 0         | 0       | 0        | 0      | 0      |
| Suspicion                             | F      | 0     | 0 | 0      | 0  | 0  | 0   | 0         | 0       | 0        | 0      | 0      |
| Curfew and Loitering Law Violations   | M<br>F | 0     | 0 | 0      | 0  | 0  | 0   | 0<br>0    | 0       | 0        | 0      | 0      |
| <u> </u>                              | М      | 0     | 0 | 0      | 0  | 0  | 0   | 0         | 0       | 0        | 0      | 0      |
| Runaway                               | F      | 0     | 0 | 0      | 0  | 0  | 0   | 0         | 0       | 0        | 0      | 0      |
| GRAND TOTAL                           |        | 0     | 0 | 1      | 2  | 1  | 6   | 10        | 46      | 21       | 17     | 5      |

<sup>\*</sup>The criminal statistics within this publication are only those criminal statistics reported to the Uniform Crime Reporting Program by the participating law enforcement agencies.

# **UNLV PD Arrests By Offenses and Age**

| 22  | 23 | 24 | 25-29 | 30-34 | 35-39  | 40-44  | 45-49 | 50-54 | 55-59  | 60-64 | over<br>64 | Total >18 | Grand Total |
|-----|----|----|-------|-------|--------|--------|-------|-------|--------|-------|------------|-----------|-------------|
| 0   | 0  | 0  | 0     | 0     | 0      | 0 0    | 0     | 0     | 0 0    | 0     | 0          | 0         | 0           |
| 0   | 0  | 0  | 0     | 0     | 0      | 0      | 0     | 0     | 0      | 0     | 0          | 0         | 0           |
| 0   | 0  | 0  | 0     | 0     | 0      | 0      | 0     | 0     | 0      | 0     | 0          | 0         | 0           |
| 0   | 0  | 0  | 0     | 0     | 0      | 0      | 0     | 0     | 0      | 0     | 0          | 0         | 0           |
| 0   | 0  | 0  | 0     | 0     | 0      | 0      | 0     | 0     | 0      | 0     | 0          | 0         | 0           |
| 0   | 0  | 1  | 0     | 0     | 1      | 0      | 0     | 0     | 0      | 0     | 0          | 2         | 2           |
| 1   | 0  | 0  | 0 4   | 0     | 0<br>8 | 0      | 0     | 0     | 0      | 0     | 0          | 0<br>25   | 0<br>25     |
| 0   | 0  | 0  | 1     | 0     | 0      | 2      | 0     | 1     | 0      | 0     | 0          | 7         | 7           |
| 0   | 0  | 1  | 0     | 0     | 0      | 1      | 0     | 0     | 1<br>0 | 0     | 0          | 3         | 3           |
| 0   | 1  | 0  | 1     | 1     | 1      | 1      | 0     | 0     | 1      | 1     | 0          | 10        | 11          |
| 0   | 0  | 0  | 1     | 0     | 0      | 0      | 0     | 0     | 0      | 0     | 0          | 2         | 2           |
| 0   | 0  | 0  | 0     | 0     | 0      | 0      | 0     | 0     | 0      | 0     | 0          | 0         | 0           |
| 0   | 0  | 0  | 0     | 0     | 0      | 0      | 0     | 0     | 0      | 0     | 0          | 0         | 0           |
| 0   | 0  | 0  | 0     | 0     | 0      | 0      | 0     | 0     | 0      | 0     | 0          | 0         | 0           |
| 0   | 0  | 0  | 0     | 0     | 1      | 0      | 0     | 0     | 0      | 0     | 0          | 3         | 3           |
| 0   | 0  | 0  | 0     | 0     | 0      | 0      | 0     | 0     | 0      | 0     | 0          | 0         | 0           |
| 0   | 0  | 0  | 0     | 0     | 0      | 0      | 0     | 0     | 0      | 1 0   | 0          | 1<br>0    | 1 0         |
| 0   | 2  | 0  | 0     | 0     | 0      | 2      | 0     | 0     | 0      | 0     | 0          | 6         | 6           |
| 0   | 0  | 0  | 0     | 0     | 0      | 0      | 0     | 0     | 0      | 0     | 0          | 4         | 5           |
| 0   | 0  | 0  | 0     | 0     | 0      | 0      | 0     | 0     | 0      | 0     | 0          | 0         | 0           |
| 0   | 0  | 0  | 0     | 0     | 0      | 0      | 0     | 0     | 0      | 0     | 0          | 1<br>0    | 2           |
| 0   | 0  | 0  | 0     | 0     | 0      | 0      | 0     | 0     | 0      | 0     | 0          | 0         | 0           |
| 0   | 0  | 0  | 0     | 0     | 1      | 0      | 1     | 0     | 0      | 0     | 0          | 5         | 5           |
| 0 2 | 0  | 0  | 0     | 0     | 0      | 0      | 0     | 0     | 0      | 0     | 0          | 0<br>23   | 0<br>26     |
| 0   | 0  | 0  | 0     | 0     | 0      | 0      | 1     | 0     | 0      | 0     | 0          | 6         | 6           |
| 0   | 0  | 0  | 0     | 0     | 0      | 0      | 0     | 0     | 0      | 0     | 0          | 0         | 0           |
| 0   | 0  | 0  | 0     | 0     | 0      | 0      | 0     | 0     | 0      | 0     | 0          | 0         | 0           |
| 0   | 0  | 0  | 0     | 0     | 0      | 0      | 0     | 0     | 0      | 0     | 0          | 3         | 3           |
| 0   | 0  | 1  | 0     | 0     | 0      | 0      | 1     | 0     | 0      | 0     | 0          | 2         | 2           |
| 0   | 0  | 0  | 0     | 0     | 0      | 1<br>0 | 1 0   | 0     | 0      | 0     | 0          | 26<br>14  | 29<br>15    |
| 0   | 0  | 0  | 0     | 0     | 0      | 0      | 0     | 0     | 0      | 0     | 0          | 0         | 0           |
| 0   | 0  | 0  | 0     | 0     | 0      | 0      | 0     | 0     | 0      | 0     | 0          | 0         | 0           |
| 0   | 0  | 0  | 0     | 0     | 0      | 0      | 0     | 0     | 0      | 0     | 0          | 0         | 0           |
| 0   | 0  | 0  | 0     | 0     | 0      | 0      | 0     | 0     | 0      | 0     | 0          | 0         | 0           |
| 1   | 0  | 0  | 1     | 0     | 4      | 1      | 1     | 0     | 0      | 0     | 0          | 11        | 11          |
| 0   | 0  | 0  | 0     | 0     | 0      | 0      | 0     | 0     | 0      | 0     | 0          | 6         | 6           |
| 0   | 0  | 0  | 0     | 0     | 0      | 0      | 0     | 0     | 0      | 0     | 0          | 0         | 0           |
| 0   | 0  | 0  | 0     | 0     | 0      | 0      | 0     | 0     | 0      | 0     | 0          | 0         | 0           |
| 0   | 0  | 0  | 0     | 0     | 0      | 0      | 0     | 0     | 0      | 0     | 0          | 0         | 0           |
| 0   | 0  | 0  | 0     | 0     | 0      | 0      | 0     | 0     | 0      | 0     | 0          | 0         | 0           |
| 5   | 7  | 4  | 10    | 4     | 19     | 10     | 8     | 2     | 2      | 3     | 0          | 163       | 173         |

### **UNR PD Arrests By Offenses and Age**

| OFFENSE                               | SEX    | 9 &<br>Under | 10 -12 | 13-14 | 15 | 16 | 17  | Total <18 | 18  | 19      | 20      | 21  |
|---------------------------------------|--------|--------------|--------|-------|----|----|-----|-----------|-----|---------|---------|-----|
| Murder                                | M<br>F | 0            | 0      | 0     | 0  | 0  | 0   | 0         | 0   | 0       | 0       | 0   |
| Muluei                                | M      | 0            | 0      | 0     | 0  | 0  | 0   | 0         | 0   | 0       | 0       | 0   |
| Manslaughter by Negligence            | F<br>M | 0            | 0      | 0     | 0  | 0  | 0   | 0         | 0   | 0       | 0       | 0   |
| Forcible Rape                         | F      | 0            | 0      | 0     | 0  | 0  | 0   | 0         | 0   | 0       | 0       | 0   |
| Dalahama                              | М      | 0            | 0      | 0     | 0  | 0  | 0   | 0         | 0   | 0       | 0       | 0   |
| Robbery                               | F<br>M | 0            | 0      | 0     | 0  | 0  | 0   | 0         | 0   | 0       | 3       | 0   |
| Aggravated Assault                    | F      | 0            | 0      | 0     | 0  | 0  | 0   | 0         | 0   | 0       | 0       | 0   |
| Other Assaults                        | M<br>F | 0            | 0      | 0     | 0  | 0  | 0   | 0         | 0 2 | 0       | 0       | 1 0 |
|                                       | М      | 0            | 0      | 0     | 0  | 0  | 0   | 0         | 0   | 0       | 1       | 0   |
| Burglary                              | F<br>M | 0            | 0      | 0     | 0  | 0  | 0   | 0         | 0   | 0       | 0       | 0   |
| LarcenyTheft                          | F      | 0            | 0      | 0     | 0  | 0  | 1   | 1         | 0   | 0       | 0       | 0   |
| Motor Vohiolo Thoff                   | М      | 0            | 0      | 0     | 0  | 0  | 0   | 0         | 0   | 0       | 0       | 0   |
| Motor Vehicle Theft                   | F<br>M | 0            | 0      | 0     | 0  | 0  | 0   | 0         | 0   | 0       | 0       | 0   |
| Arson                                 | F      | 0            | 0      | 0     | 0  | 0  | 0   | 0         | 0   | 0       | 0       | 0   |
| Forgery & Counterfeiting              | M<br>F | 0            | 0      | 0     | 0  | 0  | 0   | 0         | 0   | 0       | 0       | 0   |
| . orgory at counterioning             | М      | 0            | 0      | 0     | 0  | 0  | 0   | 0         | 0   | 0       | 0       | 0   |
| Fraud                                 | F<br>M | 0            | 0      | 0     | 0  | 0  | 0   | 0         | 0   | 0       | 0       | 0   |
| Embezzlement                          | F      | 0            | 0      | 0     | 0  | 0  | 0   | 0         | 0   | 0       | 0       | 0   |
| Stolen Droporty Puly Dossess Bossiya  | M<br>F | 0            | 0      | 0     | 0  | 0  | 0   | 0         | 0   | 0       | 0       | 0   |
| Stolen Property-Buy, Possess, Receive | M      | 0            | 0      | 0     | 0  | 0  | 0   | 0         | 3   | 0       | 0       | 0   |
| Vandalism                             | F      | 0            | 0      | 0     | 0  | 0  | 0   | 0         | 0   | 0       | 0       | 0   |
| Weapons-carrying, possession, etc     | M<br>F | 0            | 0      | 0     | 0  | 0  | 0   | 0         | 0   | 0       | 0       | 0   |
|                                       | M      | 0            | 0      | 0     | 0  | 0  | 0   | 0         | 0   | 0       | 0       | 0   |
| Prostitution & Commercialized Vice    | F<br>M | 0            | 0      | 0     | 0  | 0  | 0   | 0         | 0   | 0       | 0       | 0   |
| Other Sex Offenses                    | F      | 0            | 0      | 0     | 0  | 0  | 0   | 0         | 0   | 0       | 0       | 0   |
| Davis Abore Misletine                 | М      | 0            | 0      | 0     | 0  | 0  | 1   | 1         | 8   | 5       | 1       | 0   |
| Drug Abuse Violations                 | F<br>M | 0            | 0      | 0     | 0  | 0  | 0   | 0         | 0   | 0       | 0       | 0   |
| Gambling                              | F      | 0            | 0      | 0     | 0  | 0  | 0   | 0         | 0   | 0       | 0       | 0   |
| Offenses Against Family & Children    | M<br>F | 0            | 0      | 0     | 0  | 0  | 0   | 0         | 0   | 0       | 0       | 0   |
| onenees rigamet ranny a crimaten      | M      | 0            | 0      | 0     | 0  | 0  | 0   | 0         | 3   | 1       | 1       | 2   |
| Driving Under the Influence           | F<br>M | 0            | 0      | 0     | 0  | 0  | 0 2 | 0 4       | 70  | 0<br>57 | 0<br>42 | 0   |
| Liquor Laws                           | F      | 0            | 0      | 0     | 0  | 0  | 1   | 1         | 28  | 26      | 18      | 0   |
| Drunkeness                            | M<br>F | 0            | 0      | 0     | 0  | 0  | 0   | 0         | 0   | 0       | 0       | 1   |
| Drunkeness                            | M      | 0            | 0      | 0     | 0  | 0  | 0   | 0         | 0   | 0       | 0       | 0   |
| Disorderly Conduct                    | F      | 0            | 0      | 0     | 0  | 0  | 0   | 0         | 0   | 0       | 0       | 0   |
| Vagrancy                              | M<br>F | 0            | 0      | 0     | 0  | 0  | 0   | 0         | 0   | 0       | 0       | 0   |
|                                       | М      | 0            | 0      | 0     | 0  | 0  | 0   | 0         | 5   | 5       | 1       | 3   |
| All Other Offenses (except Traffic)   | F<br>M | 0            | 0      | 0     | 0  | 0  | 0   | 0         | 1 0 | 0       | 1       | 0   |
| Suspicion                             | F      | 0            | 0      | 0     | 0  | 0  | 0   | 0         | 0   | 0       | 0       | 0   |
| Curfour and Laitaring Law Vialatia    | М      | 0            | 0      | 0     | 0  | 0  | 0   | 0         | 0   | 0       | 0       | 0   |
| Curfew and Loitering Law Violations   | F<br>M | 0            | 0      | 0     | 0  | 0  | 0   | 0         | 0   | 0       | 0       | 0   |
| Runaway                               | F      | 0            | 0      | 0     | 0  | 0  | 0   | 0         | 0   | 0       | 0       | 0   |
| GRAND TOTAL                           |        | 0            | 0      | 0     | 2  | 0  | 6   | 8         | 124 | 98      | 69      | 10  |

<sup>\*</sup>The criminal statistics within this publication are only those criminal statistics reported to the Uniform Crime Reporting Program by the participating law enforcement agencies.

# **UNR PD Arrests By Offenses and Age**

| 22  | 23     | 24     | 25-29  | 30-34  | 35-39  | 40-44  | 45-49  | 50-54  | 55-59 | 60-64 | over<br>64 | Total >18 | Grand Total |
|-----|--------|--------|--------|--------|--------|--------|--------|--------|-------|-------|------------|-----------|-------------|
| 0   | 0      | 0      | 0      | 0      | 0      | 0<br>0 | 0      | 0      | 0     | 0     | 0          | 0         | 0           |
| 0   | 0      | 0      | 0      | 0      | 0      | 0      | 0      | 0      | 0     | 0     | 0          | 0         | 0           |
| 0   | 0      | 0      | 0      | 0      | 0      | 0      | 0      | 0      | 0     | 0     | 0          | 0         | 0           |
| 0   | 0      | 0      | 0      | 0      | 0      | 0      | 0      | 0      | 0     | 0     | 0          | 0         | 0           |
| 0   | 0      | 0      | 0      | 0      | 0      | 0      | 0      | 0      | 0     | 0     | 0          | 0         | 0           |
| 0   | 0      | 0      | 0<br>1 | 0      | 1      | 1<br>0 | 1<br>0 | 0      | 0     | 0     | 0          | 8         | 8<br>1      |
| 0   | 0      | 0      | 0      | 0      | 0      | 0      | 0      | 0      | 0     | 0     | 0          | 1 2       | 1<br>2      |
| 0   | 0      | 0      | 1      | 0      | 0      | 0      | 0      | 0      | 0     | 0     | 0          | 2         | 2           |
| 0   | 0      | 0      | 0      | 1      | 0      | 1      | 0      | 0      | 0     | 0     | 0          | 0<br>12   | 1 12        |
| 0   | 0      | 0      | 0      | 0      | 0      | 0      | 0      | 0      | 0     | 0     | 0          | 2         | 3           |
| 0   | 0      | 0      | 0      | 0      | 0      | 0      | 0      | 0      | 0     | 0     | 0          | 0         | 0           |
| 0   | 0      | 0      | 0      | 0      | 0      | 0      | 0      | 0      | 0     | 0     | 0          | 0         | 0           |
| 0   | 0      | 0      | 0      | 0      | 0      | 0      | 0      | 0      | 0     | 0     | 0          | 0         | 0           |
| 0   | 0      | 0      | 0      | 0      | 0      | 0      | 0      | 0      | 0     | 0     | 0          | 0         | 0           |
| 0   | 0      | 0      | 1 0    | 0      | 0      | 0      | 0      | 0      | 0     | 0     | 0          | 1 0       | 1<br>0      |
| 0   | 0      | 0      | 0      | 0      | 0      | 0      | 0      | 0      | 0     | 0     | 0          | 0         | 0           |
| 0   | 0      | 0      | 1<br>0 | 1<br>0 | 0      | 0      | 0      | 0      | 0     | 0     | 0          | 2 0       | 2<br>0      |
| 0   | 0      | 0 0    | 0      | 0      | 0      | 0      | 0      | 0 0    | 0     | 0     | 0          | 3 0       | 3<br>0      |
| 0   | 0      | 0      | 0      | 0      | 0      | 0      | 0      | 0      | 0     | 0     | 0          | 0         | 0           |
| 0   | 0      | 0      | 0      | 0      | 0      | 0      | 0      | 0      | 0     | 0     | 0          | 0         | 0           |
| 0   | 0      | 0      | 0      | 0      | 0      | 0      | 0      | 0      | 0     | 0     | 0          | 0         | 0           |
| 0   | 0      | 0      | 0      | 0      | 0      | 0      | 0      | 0      | 0     | 0     | 0          | 0         | 0           |
| 1 0 | 0      | 0      | 1<br>1 | 2      | 2      | 2      | 0      | 1<br>0 | 0     | 0     | 0          | 23<br>4   | 24<br>4     |
| 0   | 0      | 0      | 0      | 0      | 0      | 0      | 0      | 0      | 0     | 0     | 0          | 0         | 0           |
| 0   | 0      | 0      | 0      | 0      | 0      | 0      | 0      | 1      | 0     | 0     | 0          | 0         | 0           |
| 0 2 | 0      | 0      | 0      | 0      | 0      | 0      | 0      | 0      | 0     | 0     | 0          | 0<br>17   | 0<br>17     |
| 2   | 2      | 0      | 0      | 0      | 0      | 0      | 0      | 0      | 0     | 0     | 0          | 7         | 7           |
| 0   | 0      | 0      | 0      | 0      | 0      | 0      | 0      | 0      | 0     | 0     | 0          | 169<br>72 | 173<br>73   |
| 0   | 0      | 0      | 0      | 0      | 0      | 0      | 0      | 0      | 0     | 0     | 0          | 1 0       | 1<br>0      |
| 0   | 0      | 0      | 0      | 1      | 0      | 0      | 0      | 0      | 0     | 0     | 0          | 1         | 1           |
| 0   | 0      | 0      | 0      | 0      | 0      | 0      | 0      | 0      | 0     | 0     | 0          | 0         | 0           |
| 0   | 0      | 0      | 0      | 0      | 0      | 0      | 0      | 0      | 0     | 0     | 0          | 0         | 0           |
| 1   | 2<br>1 | 0<br>1 | 9      | 4<br>1 | 1<br>0 | 2      | 2<br>1 | 2      | 0     | 1 0   | 0          | 39<br>11  | 39<br>11    |
| 0   | 0      | 0 0    | 0      | 0      | 0 0    | 0      | 0      | 0      | 0     | 0     | 0          | 0         | 0           |
| 0   | 0      | 0      | 0      | 0      | 0      | 0      | 0      | 0      | 0     | 0     | 0          | 0         | 0           |
| 0   | 0      | 0      | 0      | 0      | 0      | 0      | 0      | 0      | 0     | 0     | 0          | 0         | 0           |
| 0   | 0      | 0      | 0      | 0      | 0      | 0      | 0      | 0      | 0     | 0     | 0          | 0         | 0           |
| 8   | 7      | 2      | 20     | 14     | 8      | 6      | 5      | 5      | 1     | 1     | 1          | 379       | 387         |

#### Washoe Schools PD Arrests By Offenses and Age

| OFFENSE                               | SEX    | 9 &<br>Under | 10 -12  | 13-14   | 15       | 16      | 17      | Total <18 | 18     | 19     | 20     | 21     |
|---------------------------------------|--------|--------------|---------|---------|----------|---------|---------|-----------|--------|--------|--------|--------|
| Murder                                | M<br>F | 0            | 0       | 0       | 0        | 0       | 0       | 0         | 0      | 0      | 0      | 0<br>0 |
| Manadavahtaahvahlaaliaaaa             | М      | 0            | 0       | 0       | 0        | 0       | 0       | 0         | 0      | 0      | 0      | 0      |
| Manslaughter by Negligence            | F<br>M | 0            | 1       | 0       | 0        | 0       | 0       | 0<br>1    | 0      | 0      | 0      | 0      |
| Forcible Rape                         | F<br>M | 0            | 0       | 0       | 0        | 0       | 0       | 0         | 0      | 0      | 0      | 0      |
| Robbery                               | F      | 0            | 0       | 0       | 0        | 0       | 0       | 0         | 0      | 0      | 0      | 0      |
| Aggravated Assault                    | M<br>F | 0            | 2       | 1       | 2        | 3       | 0       | 8<br>3    | 0      | 0      | 0      | 0      |
| Other Assaults                        | M<br>F | 4            | 17<br>9 | 43      | 36<br>10 | 31      | 16<br>7 | 147<br>70 | 0<br>2 | 2      | 0      | 0      |
| Other Assaults                        | M      | 0            | 4       | 30<br>8 | 0        | 13<br>2 | 2       | 16        | 0      | 0      | 0      | 0      |
| Burglary                              | F<br>M | 0            | 0       | 0<br>13 | 1<br>5   | 0<br>11 | 0       | 1<br>36   | 0      | 0      | 0      | 0      |
| LarcenyTheft                          | F      | 0            | 4       | 0       | 4        | 0       | 1       | 9         | 0      | 0      | 0      | 0      |
| Motor Vehicle Theft                   | M<br>F | 0            | 0       | 0       | 0        | 0       | 0       | 0<br>1    | 0      | 0      | 0      | 0      |
| Arson                                 | M<br>F | 0            | 0       | 4       | 2        | 1<br>0  | 0       | 7         | 0      | 0      | 0      | 0      |
| AISOII                                | M      | 0            | 0       | 0       | 0        | 0       | 1       | 1         | 0      | 0      | 0      | 0      |
| Forgery & Counterfeiting              | F<br>M | 0            | 0       | 0       | 0        | 0       | 0       | 0         | 0      | 0      | 0      | 0      |
| Fraud                                 | F      | 0            | 0       | 0       | 0        | 0       | 0       | 0         | 0      | 0      | 0      | 0      |
| Embezzlement                          | M<br>F | 0            | 0       | 0       | 0        | 0       | 0       | 0<br>0    | 0      | 0      | 0      | 0      |
| Stolen Property-Buy, Possess, Receive | M<br>F | 1 0          | 0       | 7       | 4 2      | 5<br>1  | 3<br>0  | 20<br>7   | 0      | 0      | 0      | 0      |
|                                       | М      | 2            | 7       | 40      | 8        | 5       | 8       | 70        | 0      | 0      | 0      | 0      |
| Vandalism                             | F<br>M | 0            | 3<br>5  | 6<br>12 | 1        | 2       | 1<br>5  | 11<br>27  | 0      | 1      | 0      | 0      |
| Weapons-carrying, possession, etc     | F      | 0            | 0       | 0       | 1        | 0       | 0       | 1         | 0      | 0      | 0      | 0      |
| Prostitution & Commercialized Vice    | M<br>F | 0            | 0       | 0       | 0        | 0<br>0  | 0       | 0         | 0      | 0      | 0      | 0      |
| Other Sex Offenses                    | M<br>F | 0            | 0<br>1  | 2       | 1        | 2<br>0  | 1<br>0  | 6<br>1    | 0      | 0      | 0      | 0      |
|                                       | М      | 0            | 9       | 88      | 45       | 29      | 23      | 194       | 5      | 2      | 0      | 0      |
| Drug Abuse Violations                 | F<br>M | 0            | 4<br>0  | 29      | 12       | 8       | 6       | 59<br>0   | 1      | 0      | 0      | 0      |
| Gambling                              | F      | 0            | 0       | 0       | 0        | 0       | 0       | 0         | 0      | 0      | 0      | 0      |
| Offenses Against Family & Children    | M<br>F | 0            | 0       | 1       | 0        | 0<br>0  | 0       | 1         | 0      | 0      | 0      | 0      |
| Driving Under the Influence           | M<br>F | 0            | 0<br>0  | 0       | 0        | 0<br>0  | 0       | 0         | 0      | 1<br>0 | 1<br>0 | 0      |
|                                       | М      | 0            | 1       | 2       | 3        | 12      | 11      | 29        | 5      | 0      | 0      | 0      |
| Liquor Laws                           | F<br>M | 0            | 0       | 19      | 8        | 8<br>6  | 3<br>7  | 38<br>22  | 2      | 1      | 0      | 0      |
| Drunkeness                            | F<br>M | 0            | 0<br>18 | 1<br>55 | 2<br>26  | 3<br>14 | 2<br>5  | 8<br>120  | 0      | 0      | 0      | 0      |
| Disorderly Conduct                    | F      | 1            | 3       | 20      | 3        | 5       | 1       | 33        | 0      | 0      | 0      | 0      |
| Vagrancy                              | M<br>F | 0            | 0       | 0       | 0        | 0<br>0  | 0       | 0<br>0    | 0      | 0      | 0      | 0      |
|                                       | М      | 6            | 28      | 157     | 127      | 112     | 69      | 499       | 17     | 1      | 2      | 2      |
| All Other Offenses (except Traffic)   | F<br>M | 0            | 9       | 60      | 62<br>0  | 44<br>0 | 20<br>0 | 195<br>0  | 5<br>0 | 0      | 2      | 0      |
| Suspicion                             | F<br>M | 0            | 0       | 0       | 0        | 0       | 0       | 0         | 0      | 0      | 0      | 0      |
| Curfew and Loitering Law Violations   | F      | 0            | 0       | 2       | 1        | 0       | 1       | 4         | 0      | 0      | 0      | 0      |
| Runaway                               | M<br>F | 0<br>0       | 1<br>1  | 5<br>3  | 5<br>7   | 6<br>9  | 3<br>5  | 20<br>25  | 0<br>0 | 0<br>0 | 0<br>0 | 0<br>0 |
| GRAND TOTAL                           |        | 18           | 131     | 619     | 389      | 336     | 205     | 1,698     | 46     | 12     | 5      | 2      |

<sup>\*</sup>The criminal statistics within this publication are only those criminal statistics reported to the Uniform Crime Reporting Program by the participating law enforcement agencies.

### **Washoe Schools PD Arrests By Offenses and Age**

| 22     | 23  | 24     | 25-29 | 30-34  | 35-39  | 40-44  | 45-49 | 50-54  | 55-59  | 60-64  | over<br>64 | Total >18 | Grand Total |
|--------|-----|--------|-------|--------|--------|--------|-------|--------|--------|--------|------------|-----------|-------------|
| 0<br>0 | 0   | 0<br>0 | 0     | 0      | 0<br>0 | 0<br>0 | 0     | 0<br>0 | 0      | 0<br>0 | 0          | 0<br>0    | 0           |
| 0      | 0   | 0      | 0     | 0      | 0      | 0      | 0     | 0      | 0      | 0      | 0          | 0         | 0           |
| 0      | 0   | 0      | 0     | 0      | 0      | 0      | 0     | 0      | 0      | 0      | 0          | 0         | 1 0         |
| 0      | 0   | 0      | 0     | 0      | 0      | 0      | 0     | 0      | 0      | 0      | 0          | 0         | 3           |
| 0      | 0   | 0      | 0     | 0      | 0      | 0      | 0     | 0      | 0      | 0      | 0          | 0         | 0<br>8      |
| 0      | 0   | 0      | 0     | 0      | 0      | 0      | 0     | 0      | 0      | 0      | 0          | 0         | 3<br>151    |
| 0      | 0   | 0      | 0     | 0      | 0      | 0      | 0     | 0      | 0      | 0      | 0          | 2         | 72<br>16    |
| 0      | 0   | 0      | 0     | 0      | 0      | 0      | 0     | 0      | 0      | 0      | 0          | 0         | 1           |
| 0      | 0   | 0      | 0     | 0<br>0 | 0<br>0 | 0      | 0     | 0<br>0 | 0      | 0      | 0          | 1<br>0    | 37<br>9     |
| 0      | 0   | 0      | 0     | 0      | 0      | 0      | 0     | 0      | 0      | 0      | 0          | 0         | 0           |
| 0      | 0   | 0      | 0     | 0      | 0      | 0      | 0     | 0      | 0      | 0      | 0          | 0         | 7           |
| 0      | 0   | 0      | 0     | 0      | 0      | 0      | 0     | 0      | 0      | 0      | 0          | 0         | 1           |
| 0      | 0   | 0      | 1     | 0      | 0      | 0      | 0     | 0      | 0      | 0      | 0          | 0<br>1    | 0<br>1      |
| 0      | 0   | 0      | 0     | 0      | 0      | 0      | 0     | 0      | 0      | 0      | 0          | 0         | 0           |
| 0      | 0   | 0      | 0     | 0      | 0      | 0      | 0     | 0      | 0      | 0      | 0          | 0         | 0 20        |
| 0      | 0   | 0      | 0     | 0      | 0      | 0      | 0     | 0      | 0      | 0      | 0          | 0         | 7           |
| 0      | 0   | 0      | 0     | 0      | 0      | 0      | 0     | 0<br>0 | 0      | 0<br>0 | 0          | 0<br>1    | 70<br>12    |
| 0      | 0   | 0      | 0     | 0      | 0      | 0      | 0     | 0      | 0      | 0      | 0          | 4         | 31<br>1     |
| 0      | 0   | 0      | 0     | 0      | 0      | 0      | 0     | 0      | 0      | 0      | 0          | 0         | 0           |
| 0      | 0   | 0      | 0     | 0      | 0      | 0      | 0     | 0      | 0      | 0      | 0          | 2         | 8           |
| 0      | 0   | 0      | 0     | 0      | 0      | 0      | 0     | 0      | 0      | 0      | 0          | 0<br>7    | 201         |
| 0      | 1 0 | 0      | 0     | 0      | 0      | 0      | 0     | 0      | 0      | 0      | 0          | 2         | 61<br>0     |
| 0      | 0   | 0      | 0     | 0      | 0      | 0      | 0     | 0      | 0      | 0      | 0          | 0         | 0           |
| 0      | 0   | 0      | 0     | 1<br>0 | 0<br>0 | 0<br>0 | 0     | 0<br>0 | 0      | 0<br>0 | 0          | 1<br>0    | 2<br>0      |
| 0      | 0   | 0      | 2     | 0      | 0      | 1      | 1     | 0      | 1<br>0 | 0      | 0          | 7<br>2    | 7<br>2      |
| 0      | 0   | 0      | 0     | 0      | 0      | 0      | 0     | 0      | 0      | 0      | 0          | 5<br>3    | 34<br>41    |
| 0      | 0   | 0      | 0     | 0      | 0      | 0      | 0     | 0      | 0      | 0      | 0          | 2         | 24          |
| 0      | 0   | 0      | 0     | 0      | 0      | 0      | 0     | 0      | 0      | 0      | 0          | 5         | 125         |
| 0      | 0   | 0      | 0     | 0      | 0      | 0      | 0     | 0      | 0      | 0      | 0          | 2         | 35<br>0     |
| 0      | 0   | 0      | 0     | 0      | 0      | 0      | 0     | 0      | 0      | 0      | 0          | 0<br>40   | 0           |
| 1      | 0   | 0      | 3     | 5      | 1      | 2      | 3     | 1      | 0      | 0      | 0          | 24        | 219         |
| 0      | 0   | 0      | 0     | 0      | 0      | 0<br>0 | 0     | 0<br>0 | 0      | 0<br>0 | 0          | 0         |             |
| 0      | 0   | 0      | 0     | 0      | 0      | 0<br>0 | 0     | 0<br>0 | 0      | 0<br>0 | 0          | 0         |             |
| 0      | 0   | 0      | 0     | 0      | 0      | 0      | 0     | 0      | 0      | 0      | 0          | 0         | 20          |
| 2      | 3   | 1      | 9     | 8      | 3      | 11     | 9     | 2      | 1      | 1      | 0          | 115       | 1,813       |

#### Washoe Co SO Arrests By Offenses and Age

| OFFENSE                               | SEX    | 9 &<br>Under | 10 -12 | 13-14   | 15       | 16       | 17       | Total <18 | 18       | 19      | 20       | 21      |
|---------------------------------------|--------|--------------|--------|---------|----------|----------|----------|-----------|----------|---------|----------|---------|
| Murder                                | M<br>F | 0            | 0      | 0       | 0        | 0        | 0        | 0<br>0    | 0        | 0       | 0        | 0       |
| Manslaughter by Negligence            | M<br>F | 0            | 0      | 0       | 0        | 0        | 0        | 0         | 0        | 0       | 0        | 0       |
| Forcible Rape                         | M<br>F | 0            | 0      | 0       | 0        | 0        | 0        | 0         | 1 0      | 1 0     | 0        | 0       |
| Robbery                               | M<br>F | 0            | 0      | 0       | 0        | 0        | 0        | 0         | 0        | 0       | 0        | 2       |
|                                       | М      | 0            | 3      | 3       | 1        | 8        | 4        | 19        | 5        | 1       | 2        | 8       |
| Aggravated Assault                    | F<br>M | 0            | 3      | 9       | 5        | 11       | 0<br>8   | 6<br>36   | 8        | 7       | 8        | 6       |
| Other Assaults                        | F<br>M | 2            | 5<br>8 | 9       | 11<br>15 | 11<br>10 | 6<br>5   | 42<br>43  | 3<br>6   | 3       | 2        | 1       |
| Burglary                              | F<br>M | 0            | 1      | 3<br>5  | 1        | 1<br>11  | 0        | 6<br>25   | 0        | 2       | 2        | 0<br>5  |
| LarcenyTheft                          | F<br>M | 0            | 0      | 6<br>0  | 1        | 4<br>0   | 2        | 13<br>3   | 2        | 2       | 2        | 3       |
| Motor Vehicle Theft                   | F      | 0            | 0      | 0       | 0        | 0        | 0        | 0         | 0        | 0       | 0        | 0       |
| Arson                                 | M<br>F | 0            | 0      | 0       | 3        | 0        | 0        | 0         | 0        | 0       | 0        | 0       |
| Forgery & Counterfeiting              | M<br>F | 0            | 0      | 0       | 0<br>0   | 0        | 0        | 0<br>0    | 0        | 0       | 1<br>0   | 0       |
| Fraud                                 | M<br>F | 0            | 0      | 0<br>1  | 0        | 1        | 2<br>1   | 3<br>2    | 4<br>0   | 2       | 3<br>2   | 0       |
| Embezzlement                          | M<br>F | 0            | 0      | 0       | 0        | 0        | 0        | 0         | 0        | 0       | 0        | 0       |
| Stolen Property-Buy, Possess, Receive | M<br>F | 0            | 0      | 1<br>0  | 2        | 4        | 1<br>0   | 8         | 4        | 3<br>1  | 1        | 1       |
| Vandalism                             | M<br>F | 0            | 1      | 15      | 6        | 5        | 7        | 34        | 3        | 6       | 1        | 4       |
|                                       | М      | 0            | 0      | 3<br>0  | 2        | 3        | 1        | 5<br>6    | 0        | 0       | 0<br>4   | 2       |
| Weapons-carrying, possession, etc     | F<br>M | 0            | 0      | 0       | 0        | 0        | 0        | 0         | 0        | 0       | 0        | 0       |
| Prostitution & Commercialized Vice    | F<br>M | 0            | 0<br>1 | 1       | 0        | 1        | 0        | 0<br>4    | 7        | 1       | 0        | 1       |
| Other Sex Offenses                    | F<br>M | 0            | 0      | 0<br>5  | 1 9      | <u>0</u> | 0<br>11  | 1<br>31   | 0<br>11  | 0<br>16 | 0<br>26  | 0<br>21 |
| Drug Abuse Violations                 | F<br>M | 0            | 0      | 0       | 0        | 0        | 2        | 2         | 6        | 1 0     | 6        | 2       |
| Gambling                              | F<br>M | 0            | 0      | 0       | 0        | 0        | 0        | 0         | 0        | 0       | 0        | 0       |
| Offenses Against Family & Children    | F      | 0            | 0      | 0       | 0        | 1<br>0   | 0        | 2<br>0    | 3        | 2       | 3        | 4<br>0  |
| Driving Under the Influence           | M<br>F | 0            | 0      | 0<br>0  | 1<br>0   | 4<br>1   | 2<br>1   | 7<br>2    | 16<br>2  | 18<br>2 | 16<br>2  | 22<br>8 |
| Liquor Laws                           | M<br>F | 0            | 0      | 6<br>8  | 6<br>5   | 17<br>8  | 38<br>10 | 67<br>31  | 27<br>11 | 25<br>6 | 27<br>15 | 0<br>1  |
| Drunkeness                            | M<br>F | 0            | 0<br>0 | 0<br>0  | 0<br>0   | 0        | 0<br>0   | 0         | 0        | 0       | 0        | 0       |
| Disorderly Conduct                    | M<br>F | 0            | 0      | 0       | 0        | 0        | 0        | 0         | 0        | 0       | 0        | 0       |
| Vagrancy                              | M<br>F | 0            | 0      | 0       | 0        | 0        | 0        | 0         | 0        | 0       | 0        | 0       |
|                                       | М      | 2            | 1      | 11      | 10       | 24       | 31       | 79        | 81       | 116     | 120      | 124     |
| All Other Offenses (except Traffic)   | F<br>M | 0            | 0      | 6<br>0  | 7        | 9        | 0        | 31<br>0   | 0        | 23<br>0 | 33       | 41<br>0 |
| Suspicion                             | F<br>M | 0            | 0      | 0<br>11 | 0<br>19  | 0<br>23  | 9        | 0<br>66   | 0        | 0       | 0        | 0       |
| Curfew and Loitering Law Violations   | F<br>M | 0            | 3      | 11<br>5 | 4<br>14  | 12<br>5  | 7        | 37<br>29  | 0        | 0       | 0        | 0       |
| Runaway                               | F      | 0            | 1      | 8       | 5        | 7        | 1        | 22        | 0        | 0       | 0        | 0       |
| GRAND TOTAL                           |        | 4            | 38     | 132     | 134      | 191      | 168      | 667       | 247      | 253     | 291      | 259     |

<sup>\*</sup>The criminal statistics within this publication are only those criminal statistics reported to the Uniform Crime Reporting Program by the participating law enforcement agencies.

# **Washoe Co SO Arrests By Offenses and Age**

| 22      | 23      | 24      | 25-29    | 30-34    | 35-39    | 40-44    | 45-49    | 50-54   | 55-59   | 60-64   | over<br>64    | Total >18     | Grand Total |
|---------|---------|---------|----------|----------|----------|----------|----------|---------|---------|---------|---------------|---------------|-------------|
| 0       | 0       | 0       | 0        | 3<br>0   | 0<br>0   | 0        | 0        | 0       | 0       | 0       | 0             | 3<br>0        | 3<br>0      |
| 0<br>0  | 0       | 0       | 0        | 0        | 0        | 0        | 0        | 0       | 0       | 0       | 0             | 0<br>0        | 0           |
| 0       | 0       | 0       | 0        | 0        | 0        | 0        | 0        | 0       | 1 0     | 0       | 0             | 3             | 3           |
| 0       | 0       | 0       | 1        | 0        | 0        | 1 0      | 0        | 0       | 0       | 0       | 0             | 4             | 4           |
| 7       | 3       | 6       | 0<br>24  | 15       | 27       | 10       | 15       | 7       | 4       | 2       | 3             | 139           | 158         |
| 16      | 1 8     | 4       | 1<br>46  | 2<br>27  | 3<br>25  | 29       | 31       | 4<br>19 | 8       | 1 2     | <u>0</u><br>5 | 17<br>249     | 23<br>285   |
| 0       | 6<br>1  | 2       | 12<br>11 | 17<br>11 | 16<br>11 | 8<br>11  | 7<br>6   | 9       | 3<br>1  | 0       | 0             | 101<br>77     | 143<br>120  |
| 0 2     | 1       | 0       | 3<br>10  | 5<br>5   | 7        | 2<br>5   | 2<br>5   | 0       | 3       | 0       | 0             | 24<br>58      | 30<br>83    |
| 1 0     | 0       | 1 0     | 1 2      | 1        | 0        | 2        | 2<br>1   | 1       | 0       | 0       | 0             | 18<br>6       | 31<br>9     |
| 0       | 0       | 0       | 1        | 0        | 0        | 0        | 0        | 0       | 0       | 0       | 0             | 1             | 1           |
| 0       | 0       | 0       | 0        | 2<br>0   | 0        | 0        | 1<br>1   | 0       | 0       | 0<br>0  | 0             | 3<br>2        | 2           |
| 0       | 0       | 1<br>0  | 0        | 0<br>0   | 0<br>0   | 1<br>0   | 0        | 0       | 0<br>0  | 0<br>0  | 0             | 3<br>0        | 3<br>0      |
| 2       | 4       | 3<br>1  | 11<br>11 | 11<br>4  | 16<br>11 | 5<br>11  | 6<br>2   | 6<br>11 | 1<br>0  | 2       | 0<br>2        | 76<br>61      | 79<br>63    |
| 0       | 0       | 0       | 1        | 3<br>1   | 0<br>2   | 2        | 0        | 0       | 0       | 0       | 0             | 6<br>7        | 6<br>7      |
| 2       | 0       | 1 0     | 5 2      | 3        | 2 2      | 8        | 1        | 1       | 3       | 0       | 0             | 35<br>10      | 43<br>11    |
| 1       | 1       | 1       | 11       | 3        | 2        | 2        | 2        | 1       | 1       | 1       | 0             | 40            | 74          |
| 1       | 1       | 3       | 1<br>5   | 1 4      | 0        | 3        | 4        | 0<br>5  | 0       | 0       | 2             | 5<br>35       | 10<br>41    |
| 0       | 0       | 0       | 0        | 0        | 0        | 0        | 0        | 0       | 0       | 0       | 0             | <u>4</u><br>0 | 0           |
| 0       | 0       | 0       | 0        | 0        | 0<br>5   | 0        | 0        | 0       | 0       | 0       | 0             | 0<br>24       | 0<br>28     |
| 0<br>13 | 0<br>10 | 0<br>22 | 0<br>65  | 0<br>33  | 0<br>26  | 0<br>33  | 0<br>15  | 0<br>15 | 0       | 0       | 0             | 0<br>312      | 1<br>343    |
| 2       | 1       | 9       | 9        | 6        | 4        | 7        | 9        | 0       | 4       | 2       | 0             | 68            | 70          |
| 0       | 0       | 0       | 0        | 0        | 0        | 0        | 0        | 0       | 0       | 0<br>0  | 0             | 0             | 0           |
| 3<br>1  | 0       | 0       | 7<br>4   | 3<br>7   | 5<br>4   | 6<br>3   | 2<br>1   | 1<br>0  | 0       | 0<br>1  | 0             | 58<br>29      | 60<br>29    |
| 21<br>7 | 9<br>6  | 12<br>4 | 76<br>16 | 39<br>10 | 40<br>6  | 40<br>22 | 34<br>16 | 24<br>6 | 18<br>6 | 9       | 4 2           | 398<br>121    | 405<br>123  |
| 1       | 1       | 0 2     | 3<br>1   | 2<br>0   | 1<br>2   | 2        | 2        | 2<br>1  | 1       | 5<br>0  | 0             | 99<br>45      | 166<br>76   |
| 0       | 0       | 0       | 0        | 0        | 0        | 0        | 0        | 0       | 0       | 0       | 0             | 0             | 0           |
| 0       | 0       | 0       | 0        | 0        | 0        | 0        | 0        | 0       | 0       | 0       | 0             | 0             | 0           |
| 0       | 0       | 0       | 0        | 0        | 0        | 0        | 0        | 0       | 0       | 0       | 0             | 0             | 0           |
| 120     | 0<br>81 | 0<br>86 | 0<br>429 | 0<br>289 | 0<br>222 | 0<br>216 | 0<br>169 | 0<br>94 | 55      | 0<br>19 | 23            | 2,244         | 2,323       |
| 36<br>0 | 24<br>0 | 18<br>0 | 126<br>0 | 66<br>0  | 58<br>0  | 78<br>0  | 65<br>0  | 29<br>0 | 23      | 10<br>0 | 0             | 655<br>0      | 686<br>0    |
| 0       | 0       | 0       | 0        | 0        | 0        | 0        | 0        | 0       | 0       | 0       | 0             | 0             | 0<br>66     |
| 0       | 0       | 0       | 0        | 0        | 0        | 0        | 0        | 0       | 0       | 0       | 0             | 0             | 37<br>29    |
| 0       | 0       | 0       | 0        | 0        | 0        | 0        | 0        | 0       | 0       | 0       | 0             | 0             | 29          |
| 242     | 166     | 182     | 898      | 575      | 500      | 520      | 408      | 251     | 137     | 63      | 49            | 5,041         | 5,708       |

## West Wendover PD Arrests By Offenses and Age

| OFFENSE                               | eev    | 9 &        | 10 12 | 12.14  | 15      | 16      | 17 | Total <18 | 10 | 19     | 20 | 21     |
|---------------------------------------|--------|------------|-------|--------|---------|---------|----|-----------|----|--------|----|--------|
| OFFENSE                               | M      | Under<br>0 | 0     | 0      | 15<br>0 | 16<br>0 | 0  | 0         | 18 | 0      | 20 | 21     |
| Murder                                | F<br>M | 0          | 0     | 0      | 0       | 0       | 0  | 0         | 0  | 0      | 0  | 0      |
| Manslaughter by Negligence            | F      | 0          | 0     | 0      | 0       | 0       | 0  | 0         | 0  | 0      | 0  | 0      |
| Foreible Done                         | M<br>F | 0          | 0     | 0      | 0       | 0       | 0  | 0         | 0  | 0      | 0  | 0      |
| Forcible Rape                         | M      | 0          | 0     | 0      | 0       | 0       | 0  | 0         | 0  | 0      | 0  | 0      |
| Robbery                               | F      | 0          | 0     | 0      | 0       | 0       | 0  | 0         | 0  | 0      | 0  | 0      |
| Aggravated Assault                    | M<br>F | 0          | 0     | 1<br>0 | 0       | 0       | 0  | 1<br>0    | 0  | 1      | 0  | 0      |
|                                       | М      | 0          | 0     | 0      | 0       | 0       | 1  | 1         | 2  | 1      | 0  | 0      |
| Other Assaults                        | F<br>M | 0          | 1 0   | 0      | 0       | 0       | 0  | 0         | 0  | 0      | 1  | 0      |
| Burglary                              | F      | 0          | 0     | 0      | 0       | 0       | 0  | 0         | 0  | 0      | 1  | 0      |
| LarcenyTheft                          | M<br>F | 0          | 0     | 0      | 0       | 0       | 0  | 0<br>0    | 0  | 0      | 0  | 0      |
| Larceny merc                          | M      | 0          | 0     | 0      | 0       | 0       | 0  | 0         | 0  | 0      | 0  | 0      |
| Motor Vehicle Theft                   | F      | 0          | 0     | 0      | 0       | 0       | 0  | 0         | 0  | 0      | 0  | 0      |
| Arson                                 | M<br>F | 0          | 0     | 0      | 0       | 0       | 0  | 0         | 0  | 0      | 0  | 0      |
|                                       | М      | 0          | 0     | 0      | 0       | 0       | 0  | 0         | 0  | 0      | 0  | 0      |
| Forgery & Counterfeiting              | F<br>M | 0          | 0     | 0      | 0       | 0       | 0  | 0         | 0  | 0      | 0  | 0      |
| Fraud                                 | F      | 0          | 0     | 0      | 0       | 0       | 0  | 0         | 0  | 0      | 0  | 0      |
| Embezzlement                          | M<br>F | 0          | 0     | 0      | 0       | 0       | 0  | 0         | 0  | 0      | 0  | 0      |
| LIIDEZZIEITETT                        | M      | 0          | 0     | 0      | 0       | 0       | 0  | 0         | 0  | 0      | 0  | 0      |
| Stolen Property-Buy, Possess, Receive | F      | 0          | 0     | 0      | 0       | 0       | 0  | 0         | 0  | 0      | 0  | 0      |
| Vandalism                             | M<br>F | 0          | 0     | 0      | 0       | 0       | 0  | 0         | 0  | 0      | 0  | 0      |
|                                       | М      | 0          | 0     | 0      | 0       | 0       | 0  | 0         | 0  | 0      | 0  | 0      |
| Weapons-carrying, possession, etc     | F<br>M | 0          | 0     | 0      | 0       | 0       | 0  | 0         | 0  | 0      | 0  | 0      |
| Prostitution & Commercialized Vice    | F      | 0          | 0     | 0      | 0       | 0       | 0  | 0         | 0  | 0      | 0  | 0      |
| Other Sex Offenses                    | M<br>F | 0          | 0     | 0      | 0       | 0       | 0  | 0         | 0  | 0      | 0  | 0      |
| Other Sex Cherises                    | M      | 0          | 0     | 1      | 0       | 1       | 2  | 4         | 2  | 1      | 1  | 1      |
| Drug Abuse Violations                 | F      | 0          | 0     | 0      | 0       | 0       | 0  | 0         | 0  | 0      | 0  | 0      |
| Gambling                              | M<br>F | 0          | 0     | 0      | 0       | 0       | 0  | 0         | 0  | 0      | 0  | 0      |
|                                       | М      | 0          | 0     | 0      | 0       | 0       | 0  | 0         | 0  | 0      | 0  | 0      |
| Offenses Against Family & Children    | F<br>M | 0          | 0     | 0      | 0       | 0       | 0  | 0         | 0  | 0      | 0  | 0      |
| Driving Under the Influence           | F      | 0          | 0     | 0      | 0       | 0       | 0  | 0         | 0  | 0      | 0  | 0      |
| Liquor Laws                           | M<br>F | 0          | 0     | 0      | 0<br>1  | 0       | 0  | 0<br>1    | 1  | 5<br>0 | 2  | 1<br>0 |
|                                       | М      | 0          | 0     | 0      | 0       | 0       | 0  | 0         | 0  | 0      | 0  | 0      |
| Drunkeness                            | F<br>M | 0          | 0     | 0      | 0       | 0       | 0  | 0         | 0  | 0      | 0  | 0      |
| Disorderly Conduct                    | F      | 0          | 0     | 0      | 0       | 0       | 0  | 0         | 0  | 0      | 1  | 0      |
| Vagrancy                              | M<br>F | 0          | 0     | 0      | 0       | 0       | 0  | 0         | 0  | 0      | 0  | 0      |
| vagrancy                              | M      | 0          | 0     | 0      | 0       | 0       | 0  | 0         | 5  | 5      | 2  | 3      |
| All Other Offenses (except Traffic)   | F      | 0          | 0     | 0      | 0       | 0       | 0  | 0         | 0  | 0      | 0  | 0      |
| Suspicion                             | M<br>F | 0          | 0     | 0      | 0       | 0       | 0  | 0         | 0  | 0      | 0  | 0      |
| ·                                     | М      | 0          | 0     | 0      | 0       | 0       | 0  | 0         | 0  | 0      | 0  | 0      |
| Curfew and Loitering Law Violations   | F<br>M | 0          | 0     | 0      | 0       | 0       | 0  | 1         | 0  | 0      | 0  | 0      |
| Runaway                               | F      | 0          | 0     | 0      | 1       | 0       | 0  | 1         | 0  | 0      | 0  | 0      |
| GRAND TOTAL                           |        | 0          | 1     | 2      | 2       | 3       | 5  | 13        | 15 | 16     | 11 | 7      |

<sup>\*</sup>The criminal statistics within this publication are only those criminal statistics reported to the Uniform Crime Reporting Program by the participating law enforcement agencies.

## **West Wendover PD Arrests By Offenses and Age**

| 22  | 23     | 24     | 25-29   | 30-34   | 35-39  | 40-44  | 45-49  | 50-54  | 55-59  | 60-64 | over<br>64 | Total >18 | Grand Total |
|-----|--------|--------|---------|---------|--------|--------|--------|--------|--------|-------|------------|-----------|-------------|
| 0   | 0      | 0      | 0       | 0       | 0      | 0      | 0      | 0      | 0      | 0     | 0<br>0     | 0         | 0           |
| 0   | 0      | 0      | 0       | 0       | 0      | 0      | 0      | 0      | 0      | 0     | 0          | 0         | 0           |
| 0   | 0      | 0      | 0       | 0       | 0      | 0      | 0      | 0      | 0      | 0     | 0          | 0         | 0           |
| 0   | 0      | 0      | 1       | 0       | 0      | 0      | 0      | 0      | 0      | 0     | 0          | 0         | 0           |
| 0   | 0      | 0      | 0       | 0       | 0      | 0      | 0      | 0      | 0      | 0     | 0          | 0 2       | 0           |
| 0   | 0      | 0      | 0       | 0       | 0      | 0      | 0      | 0      | 0      | 0     | 0          | 0         | 0           |
| 0   | 1<br>0 | 0<br>1 | 9<br>4  | 6<br>3  | 3<br>3 | 1<br>2 | 3<br>0 | 1<br>0 | 0      | 1 0   | 1<br>0     | 29<br>15  | 30<br>18    |
| 0   | 0      | 0      | 1       | 1       | 0      | 1<br>0 | 1<br>1 | 0 0    | 0      | 0     | 0          | 6<br>5    | 6<br>5      |
| 1   | 0      | 1      | 1       | 1       | 2      | 2      | 2      | 2      | 0      | 0     | 0          | 12        | 12          |
| 0   | 0      | 0      | 0       | 0       | 0      | 0      | 0      | 0      | 0      | 0     | 0          | 0         | 0           |
| 0   | 0      | 0      | 0       | 0       | 0      | 0      | 0      | 0      | 0      | 0     | 0          | 0         | 0           |
| 0   | 0      | 0      | 0       | 0       | 0      | 0      | 0      | 0      | 0      | 0     | 0          | 0         | 0           |
| 0   | 0<br>0 | 0<br>2 | 5<br>1  | 2<br>0  | 2<br>1 | 1<br>0 | 2<br>0 | 0      | 0      | 0     | 0          | 12<br>4   | 12<br>4     |
| 0   | 1<br>0 | 0      | 0       | 0       | 1      | 0      | 0      | 0      | 0      | 0     | 0          | 3<br>1    | 3<br>1      |
| 0   | 0      | 0      | 0       | 0       | 0      | 0      | 0      | 0      | 0      | 0     | 0          | 0         | 0           |
| 0   | 0      | 0      | 0       | 0       | 0      | 0      | 0      | 0      | 0      | 0     | 0          | 0         | 0           |
| 0   | 0      | 0      | 0       | 0       | 0      | 0      | 0      | 0      | 0      | 0     | 0          | 0         | 0           |
| 0   | 0      | 0      | 0       | 0       | 0      | 0      | 0      | 0      | 0      | 0     | 0          | 0 2       | 0 2         |
| 0   | 0      | 0      | 0       | 0       | 0      | 0      | 0      | 0      | 0      | 0     | 0          | 0         | 0           |
| 0   | 0      | 0      | 0       | 0       | 0      | 0<br>0 | 0      | 0      | 0      | 0     | 0          | 0         | 0           |
| 0   | 0      | 0      | 0       | 0       | 0      | 0      | 2      | 1      | 0      | 0     | 0          | 3         | 3           |
| 1   | 3      | 1      | 8       | 5       | 2      | 1      | 0      | 2      | 0      | 0     | 1          | 29        | 33          |
| 0   | 0      | 0      | 1       | 0       | 0      | 0      | 0      | 1      | 0      | 0     | 0          | 2         | 2 2         |
| 0   | 0      | 0      | 0       | 0       | 0      | 0      | 0      | 0      | 0      | 0     | 0          | 0         | 0           |
| 0   | 0      | 0      | 0       | 0       | 0      | 0      | 0      | 0      | 0      | 0     | 0          | 0         | 0           |
| 1   | 0      | 1<br>0 | 5<br>2  | 4<br>1  | 4<br>0 | 4<br>1 | 3<br>0 | 3<br>0 | 2<br>1 | 0     | 1<br>1     | 32<br>7   | 32<br>7     |
| 0   | 0      | 0      | 0       | 1<br>0  | 0      | 0      | 1<br>0 | 0      | 0      | 0     | 0          | 11<br>1   | 11<br>2     |
| 0   | 0      | 0      | 0       | 0       | 0      | 0      | 0      | 0      | 0      | 0     | 0          | 0         | 0           |
| 1   | 0      | 0      | 4       | 1       | 2      | 0      | 1      | 1      | 0      | 1     | 0          | 15        | 16          |
| 0   | 0      | 0      | 0       | 0       | 0      | 0      | 0      | 0      | 0      | 0     | 0          | 0         | 0           |
| 0 4 | 0      | 0      | 0<br>15 | 0<br>15 | 0      | 0<br>5 | 0      | 0      | 0      | 0     | 0          | 73        | 73          |
| 0   | 0      | 0      | 5       | 3       | 1      | 0      | 1      | 1      | 0      | 0     | 0          | 11        | 11          |
| 0   | 0<br>0 | 0      | 0       | 0       | 0      | 0      | 0      | 0      | 0      | 0     | 0          | 0         | 0           |
| 0   | 0      | 0      | 0       | 0       | 0<br>0 | 0      | 0      | 0      | 0      | 0     | 0          | 0         | 0<br>1      |
| 0   | 0      | 0      | 0       | 0       | 0      | 0      | 0      | 0      | 0      | 0     | 0          | 0         | 0           |
| 8   | 6      | 11     | 68      | 43      | 29     | 19     | 23     | 14     | 3      | 3     | 6          | 282       | 295         |

## White Pine Co SO Arrests By Offenses and Age

| OFFENSE                               | SEX    | 9 &<br>Under | 10 -12 | 13-14  | 15 | <br>16 | 17     | Total <18 | 18     | 19     | 20 | 21  |
|---------------------------------------|--------|--------------|--------|--------|----|--------|--------|-----------|--------|--------|----|-----|
| Murder                                | M<br>F | 0            | 0      | 0      | 0  | 0      | 0      | 0         | 0      | 0      | 0  | 0   |
|                                       | М      | 0            | 0      | 0      | 0  | 0      | 0      | 0         | 0      | 0      | 0  | 0   |
| Manslaughter by Negligence            | F<br>M | 0            | 0      | 0      | 0  | 0      | 0      | 0         | 0      | 0      | 0  | 0   |
| Forcible Rape                         | F      | 0            | 0      | 0      | 0  | 0      | 0      | 0         | 0      | 0      | 0  | 0   |
| Robbery                               | M<br>F | 0            | 0      | 0      | 0  | 0      | 0      | 0         | 0      | 0      | 0  | 0   |
|                                       | M      | 0            | 0      | 1      | 0  | 0      | 0      | 1         | 1      | 0      | 1  | 0   |
| Aggravated Assault                    | F<br>M | 0            | 0      | 0      | 0  | 0      | 0      | 3         | 0      | 0      | 0  | 0   |
| Other Assaults                        | F      | 0            | 0      | 0      | 0  | 0      | 0      | 0         | 0      | 0      | 0  | 0   |
| Burglary                              | M<br>F | 0            | 0      | 1<br>0 | 0  | 3      | 0      | 4 0       | 0      | 0      | 0  | 0   |
| Tint                                  | М      | 0            | 0      | 1      | 0  | 0      | 0      | 1         | 0      | 0      | 0  | 0   |
| LarcenyTheft                          | F<br>M | 0            | 0      | 0      | 0  | 0      | 0      | 0         | 0      | 0      | 0  | 0   |
| Motor Vehicle Theft                   | F      | 0            | 0      | 0      | 0  | 0      | 0      | 0         | 0      | 0      | 0  | 0   |
| Arson                                 | M<br>F | 0            | 0      | 1<br>0 | 0  | 0      | 0      | 1 0       | 0      | 0      | 0  | 0   |
|                                       | М      | 0            | 0      | 0      | 0  | 0      | 0      | 0         | 0      | 0      | 0  | 0   |
| Forgery & Counterfeiting              | F<br>M | 0            | 0      | 0      | 0  | 0      | 0      | 0         | 0      | 0      | 0  | 0   |
| Fraud                                 | F      | 0            | 0      | 0      | 0  | 0      | 0      | 0         | 0      | 0      | 0  | 0   |
| Embezzlement                          | M<br>F | 0            | 0      | 0      | 0  | 0      | 0      | 0         | 0      | 0      | 0  | 0   |
|                                       | М      | 0            | 0      | 0      | 0  | 0      | 0      | 0         | 1      | 0      | 0  | 0   |
| Stolen Property-Buy, Possess, Receive | F<br>M | 0            | 0      | 3      | 0  | 0      | 0      | 0 4       | 0      | 0      | 0  | 0   |
| Vandalism                             | F      | 0            | 0      | 0      | 0  | 0      | 0      | 0         | 0      | 0      | 0  | 0   |
| Weapons-carrying, possession, etc     | M<br>F | 0            | 0      | 0      | 0  | 0      | 0      | 0         | 1<br>0 | 1      | 0  | 0   |
|                                       | М      | 0            | 0      | 0      | 0  | 0      | 0      | 0         | 0      | 0      | 0  | 0   |
| Prostitution & Commercialized Vice    | F<br>M | 0            | 0      | 0      | 0  | 0      | 0      | 0         | 0      | 0      | 0  | 0   |
| Other Sex Offenses                    | F      | 0            | 0      | 0      | 0  | 0      | 0      | 0         | 0      | 0      | 0  | 0   |
| Drug Abuse Violations                 | M<br>F | 0            | 0      | 0      | 0  | 0      | 0      | 0         | 1      | 0      | 0  | 0   |
|                                       | М      | 0            | 0      | 0      | 0  | 0      | 0      | 0         | 0      | 0      | 0  | 0   |
| Gambling                              | F<br>M | 0            | 0      | 0      | 0  | 0      | 0      | 0         | 0      | 0      | 0  | 3   |
| Offenses Against Family & Children    | F      | 0            | 0      | 0      | 0  | 0      | 0      | 0         | 3      | 0      | 1  | 0   |
| Driving Under the Influence           | M<br>F | 0            | 0      | 0      | 0  | 0      | 0      | 0         | 1<br>0 | 3      | 2  | 4 0 |
|                                       | М      | 0            | 0      | 0      | 0  | 0      | 0      | 0         | 0      | 0      | 2  | 0   |
| Liquor Laws                           | F<br>M | 0            | 0      | 0      | 0  | 0<br>5 | 0      | 13        | 0      | 3      | 3  | 0   |
| Drunkeness                            | F      | 0            | 0      | 1      | 1  | 2      | 1      | 5         | 2      | 1      | 1  | 0   |
| Disorderly Conduct                    | M<br>F | 0            | 0      | 0      | 0  | 0      | 0      | 0         | 0      | 1<br>0 | 0  | 3   |
|                                       | М      | 0            | 0      | 0      | 0  | 0      | 0      | 0         | 0      | 0      | 0  | 0   |
| Vagrancy                              | F<br>M | 0            | 0      | 3      | 1  | 3      | 0<br>5 | 13        | 0<br>5 | 0      | 7  | 5   |
| All Other Offenses (except Traffic)   | F      | 0            | 0      | 0      | 0  | 2      | 1      | 3         | 2      | 1      | 3  | 2   |
| Suspicion                             | M<br>F | 0            | 0      | 0      | 0  | 0      | 0      | 0         | 0      | 0      | 0  | 0   |
| ·                                     | М      | 2            | 1      | 3      | 3  | 5      | 3      | 17        | 0      | 0      | 0  | 0   |
| Curfew and Loitering Law Violations   | F<br>M | 0            | 0      | 0      | 0  | 5      | 2      | 11        | 0      | 0      | 0  | 0   |
| Runaway                               | F      | 0            | 0      | 0      | 0  | 0      | 0      | 0         | 0      | 0      | 0  | 0   |
| GRAND TOTAL                           |        | 5            | 2      | 19     | 8  | 25     | 19     | 78        | 21     | 19     | 21 | 19  |

<sup>\*</sup>The criminal statistics within this publication are only those criminal statistics reported to the Uniform Crime Reporting Program by the participating law enforcement agencies.

## White Pine Co SO Arrests By Offenses and Age

| 22     | 23     | 24     | 25-29   | 30-34  | 35-39  | 40-44   | 45-49 | 50-54  | 55-59  | 60-64  | over<br>64 | Total >18 | Grand Total |
|--------|--------|--------|---------|--------|--------|---------|-------|--------|--------|--------|------------|-----------|-------------|
| 0<br>0 | 0      | 0<br>0 | 0<br>0  | 0<br>0 | 0<br>0 | 0<br>0  | 0     | 0      | 0      | 0      | 0          | 0         | 0           |
| 0      | 0      | 0      | 0       | 0      | 0      | 0       | 0     | 0      | 0      | 0      | 0          | 0         | 0<br>0      |
| 0      | 0      | 0      | 0       | 0      | 0      | 0       | 0     | 0      | 0      | 0      | 0          | 0         | 0           |
| 0      | 0      | 0      | 0       | 0      | 0      | 1       | 0     | 0      | 0      | 0      | 0          | 1         | 1           |
| 1      | 0      | 1      | 2       | 1      | 1      | 1       | 1     | 0      | 0      | 0      | 0          | 11        | 12          |
| 0      | 0      | 1      | 2       | 0      | 0      | 1       | 1     | 0      | 0      | 2      | 0          | 9         | 12          |
| 0      | 0      | 0      | 0       | 0      | 1 0    | 0       | 0     | 1      | 1 0    | 0      | 0          | 3<br>7    | 3<br>11     |
| 0      | 0      | 0      | 0       | 0      | 0      | 0       | 0     | 0      | 0      | 0      | 0          | 0         | 0           |
| 0      | 0      | 0      | 1<br>1  | 1<br>0 | 0      | 0       | 0     | 0      | 0      | 0      | 0          | 2<br>1    | 3 2         |
| 1      | 0      | 0      | 0       | 1<br>0 | 1      | 0       | 0     | 0      | 1<br>0 | 0      | 0          | 5<br>0    | 5<br>0      |
| 0      | 1 0    | 0      | 0       | 0      | 0      | 0       | 0     | 0      | 0      | 0      | 0          | 1 0       | 2<br>0      |
| 0      | 0      | 0      | 0       | 0      | 0      | 0       | 2     | 0      | 0      | 0      | 0          | 2         | 2           |
| 0      | 0      | 0      | 2       | 0      | 0      | 0       | 0     | 0      | 0      | 0      | 0          | 0 2       | 2           |
| 0      | 0      | 0      | 0       | 0      | 0      | 0       | 0     | 0      | 0      | 0      | 0          | 0         | 0           |
| 0      | 0      | 0      | 0       | 0      | 0      | 0       | 0     | 0      | 0      | 0      | 0          | 0         | 0           |
| 0      | 0      | 0      | 0       | 1      | 0      | 0       | 0     | 0      | 0      | 0      | 0          | 1         | 1           |
| 0      | 0      | 0      | 2       | 0      | 0      | 0<br>1  | 0     | 0      | 0      | 0      | 0          | 3<br>1    | 7<br>1      |
| 1 0    | 0      | 0      | 0       | 1<br>0 | 1<br>0 | 0       | 0     | 1 0    | 0      | 0      | 0          | 6<br>0    | 6<br>0      |
| 0      | 0      | 0      | 0       | 1      | 0      | 0       | 0     | 0      | 0      | 0      | 0          | 1 0       | 1 0         |
| 0      | 0      | 0      | 1       | 1      | 1      | 0       | 0     | 0      | 0      | 0      | 0          | 3         | 3           |
| 0      | 0      | 1      | 3       | 3      | 0      | 1       | 0     | 1      | 0      | 0      | 0          | 11        | 0<br>11     |
| 0      | 0      | 0      | 3       | 0      | 0      | 1 0     | 1 0   | 2      | 0      | 0      | 0          | 11        | 11<br>0     |
| 0      | 0      | 0      | 0       | 0      | 0      | 0       | 0     | 0      | 0      | 0      | 0          | 0         | 0           |
| 0      | 3<br>0 | 0      | 4<br>4  | 4<br>0 | 1<br>2 | 4<br>1  | 2     | 1<br>0 | 0      | 1      | 0          | 25<br>11  | 25<br>11    |
| 3      | 0      | 0      | 8       | 6<br>3 | 1      | 4       | 3     | 5<br>2 | 2      | 1<br>0 | 1<br>0     | 44<br>20  | 44<br>20    |
| 0      | 0      | 0      | 0       | 0      | 0      | 0       | 0     | 0      | 0      | 0      | 0          | 2         | 2<br>0      |
| 0      | 0      | 1      | 6       | 1 0    | 0      | 3       | 2     | 1 0    | 2      | 1 0    | 1 0        | 26<br>8   | 39<br>13    |
| 3      | 0      | 1      | 5       | 1      | 1      | 2       | 0     | 0      | 0      | 0      | 0          | 17        | 17          |
| 0      | 0      | 0      | 0       | 0      | 0      | 0       | 0     | 0      | 0      | 0      | 0          | 0         | 0           |
| 0<br>3 | 7      | 0      | 0<br>25 | 9      | 7      | 0<br>13 | 0     | 0      | 0      | 0      | 0          | 0<br>105  | 0<br>118    |
| 1      | 2      | 1      | 10      | 7      | 6      | 2       | 1     | 1      | 3      | 0      | 0          | 42        | 45          |
| 0      | 0<br>0 | 0      | 0       | 0      | 0      | 0       | 0     | 0      | 0      | 0      | 0          | 0         | 0           |
| 0      | 0      | 0      | 0       | 0      | 0      | 0<br>0  | 0     | 0      | 0      | 0      | 0          | 0         | 17<br>11    |
| 0<br>0 | 0<br>0 | 0<br>0 | 0<br>0  | 0      | 0      | 0       | 0     | 0      | 0      | 0<br>0 | 0          | 0<br>0    | 0<br>0      |
| 14     | 16     | 11     | 87      | 42     | 27     | 38      | 27    | 21     | 15     | 5      | 3          | 386       | 464         |

## Winnemucca PD Arrests By Offenses and Age

| OFFENSE                               | SEX    | 9 &<br>Under | 10 -12 | 13-14  | 15     | 16 | 17  | Total <18 | 18     | 19 | 20     | 21     |
|---------------------------------------|--------|--------------|--------|--------|--------|----|-----|-----------|--------|----|--------|--------|
| Murder                                | M<br>F | 0            | 0      | 0      | 0      | 0  | 0   | 0<br>0    | 0      | 0  | 0      | 0<br>0 |
| Muldel                                | M      | 0            | 0      | 0      | 0      | 0  | 0   | 0         | 0      | 0  | 0      | 0      |
| Manslaughter by Negligence            | F      | 0            | 0      | 0      | 0      | 0  | 0   | 0         | 0      | 0  | 0      | 0      |
| Forcible Rape                         | M<br>F | 0            | 0      | 0      | 0      | 0  | 0   | 0         | 0      | 0  | 0      | 0      |
| •                                     | М      | 0            | 0      | 0      | 0      | 0  | 0   | 0         | 0      | 0  | 0      | 0      |
| Robbery                               | F<br>M | 0            | 0      | 0      | 0      | 0  | 0   | 0         | 0      | 0  | 0      | 0      |
| Aggravated Assault                    | F      | 0            | 0      | 0      | 0      | 0  | 0   | 0         | 0      | 0  | 0      | 0      |
| Other Assaults                        | M<br>F | 0            | 0      | 0      | 0      | 0  | 0   | 0         | 0      | 3  | 0<br>1 | 2      |
| 0.1.0.7.0000010                       | M      | 0            | 0      | 0      | 0      | 1  | 1   | 2         | 0      | 0  | 0      | 0      |
| Burglary                              | F<br>M | 0            | 0      | 0      | 0      | 0  | 0   | <u>0</u>  | 0      | 0  | 0      | 0      |
| LarcenyTheft                          | F      | 0            | 1      | 0      | 0      | 0  | 2   | 3         | 4      | 3  | 0      | 1      |
| March March Track                     | М      | 0            | 0      | 0      | 0      | 0  | 0   | 0         | 0      | 0  | 0      | 0      |
| Motor Vehicle Theft                   | F<br>M | 0            | 0      | 0      | 0      | 0  | 0   | 0         | 0      | 0  | 0      | 0      |
| Arson                                 | F      | 0            | 0      | 0      | 0      | 0  | 0   | 0         | 0      | 0  | 0      | 0      |
| Forgery & Counterfeiting              | M<br>F | 0            | 0      | 0      | 0      | 0  | 0   | 0         | 0      | 0  | 0      | 0      |
| rorgery & counterioring               | M      | 0            | 0      | 0      | 0      | 0  | 0   | 0         | 0      | 0  | 0      | 0      |
| Fraud                                 | F<br>M | 0            | 0      | 0      | 0      | 0  | 0   | 0         | 0      | 0  | 0      | 0      |
| Embezzlement                          | F      | 0            | 0      | 0      | 0      | 0  | 0   | 0         | 0      | 0  | 0      | 0      |
| State Based B. Based Based            | М      | 0            | 0      | 0      | 0      | 0  | 0   | 0         | 0      | 0  | 0      | 0      |
| Stolen Property-Buy, Possess, Receive | F<br>M | 0            | 0      | 0      | 0      | 0  | 0   | 0         | 0      | 0  | 0      | 0      |
| Vandalism                             | F      | 0            | 0      | 0      | 0      | 0  | 0   | 0         | 0      | 0  | 0      | 0      |
| Weapons-carrying, possession, etc     | M<br>F | 0            | 0      | 0      | 0      | 0  | 0   | 0         | 0      | 1  | 0      | 0      |
| vecapons carrying, possession, etc    | М      | 0            | 0      | 0      | 0      | 0  | 0   | 0         | 0      | 0  | 0      | 0      |
| Prostitution & Commercialized Vice    | F<br>M | 0            | 0      | 0      | 0      | 0  | 0   | 0         | 0      | 0  | 0      | 0      |
| Other Sex Offenses                    | F      | 0            | 0      | 0      | 0      | 0  | 0   | 0         | 0      | 0  | 0      | 0      |
| B. Alexandra Marketina                | М      | 0            | 0      | 0      | 0      | 0  | 0   | 0         | 0      | 1  | 0      | 0      |
| Drug Abuse Violations                 | F<br>M | 0            | 0      | 0      | 0      | 0  | 0   | 0         | 0      | 0  | 0      | 0      |
| Gambling                              | F      | 0            | 0      | 0      | 0      | 0  | 0   | 0         | 0      | 0  | 0      | 0      |
| Offenses Against Family & Children    | M<br>F | 0            | 0      | 0      | 0<br>1 | 0  | 0   | 0<br>1    | 0      | 0  | 0      | 0      |
| One regame training a crimaren        | M      | 0            | 0      | 0      | 0      | 0  | 0   | 0         | 0      | 1  | 1      | 0      |
| Driving Under the Influence           | F<br>M | 0            | 0      | 0      | 0      | 0  | 0   | 3         | 7      | 0  | 1 4    | 0      |
| Liquor Laws                           | F      | 0            | 0      | 0      | 1      | 0  | 1   | 2         | 1      | 1  | 1      | 0      |
| Drunkeness                            | M<br>F | 0            | 0      | 1<br>0 | 0      | 1  | 0   | 2         | 1<br>0 | 0  | 0      | 0      |
| Diulikelless                          | M      | 0            | 0      | 0      | 0      | 0  | 0   | 0         | 0      | 0  | 0      | 0      |
| Disorderly Conduct                    | F      | 0            | 0      | 0      | 0      | 0  | 0   | 0         | 0      | 0  | 0      | 0      |
| Vagrancy                              | M<br>F | 0            | 0      | 0      | 0      | 0  | 0   | 0<br>0    | 0      | 0  | 0      | 0      |
|                                       | М      | 0            | 0      | 0      | 0      | 0  | 2   | 2         | 1      | 4  | 1      | 2      |
| All Other Offenses (except Traffic)   | F<br>M | 0            | 0      | 0      | 0      | 0  | 1 0 | 0         | 0      | 0  | 1      | 0      |
| Suspicion                             | F      | 0            | 0      | 0      | 0      | 0  | 0   | 0         | 0      | 0  | 0      | 0      |
| Curfew and Loitering Law Violations   | M<br>F | 0            | 0      | 0      | 1<br>0 | 1  | 2   | 4<br>0    | 0      | 0  | 0      | 0      |
| Currew and Loilening Law Violations   | M      | 0            | 0      | 2      | 1      | 0  | 0   | 3         | 0      | 0  | 0      | 0      |
| Runaway                               | F      | 0            | 0      | 3      | 0      | 1  | 0   | 4         | 0      | 0  | 0      | 0      |
| GRAND TOTAL                           |        | 0            | 3      | 10     | 4      | 6  | 10  | 33        | 14     | 19 | 10     | 5      |

<sup>\*</sup>The criminal statistics within this publication are only those criminal statistics reported to the Uniform Crime Reporting Program by the participating law enforcement agencies.

## Winnemucca PD Arrests By Offenses and Age

| 0<br>0<br>0<br>0<br>0<br>0<br>0 |    |    |       |       |       |        |       |       |       |       | over |           | 0           |
|---------------------------------|----|----|-------|-------|-------|--------|-------|-------|-------|-------|------|-----------|-------------|
| 0<br>0<br>0<br>0<br>0           | 23 | 24 | 25-29 | 30-34 | 35-39 | 40-44  | 45-49 | 50-54 | 55-59 | 60-64 | 64   | Total >18 | Grand Total |
| 0<br>0<br>0<br>0                | 0  | 0  | 0     | 0     | 0     | 0      | 0     | 0     | 0     | 0     | 0    | 0         | 0           |
| 0<br>0<br>0                     | 0  | 0  | 0     | 0     | 0     | 0      | 0     | 0     | 0     | 0     | 0    | 0         | 0           |
| 0                               | 0  | 0  | 0     | 0     | 0     | 0      | 0     | 0     | 0     | 0     | 0    | 0         | 0           |
|                                 | 0  | 0  | 0     | 0     | 0     | 0      | 0     | 0     | 0     | 0     | 0    | 0         | 0           |
|                                 | 0  | 0  | 0     | 0     | 0     | 0      | 0     | 0     | 0     | 0     | 0    | 0         | 0           |
| 0                               | 0  | 0  | 2     | 0     | 0     | 2      | 2     | 0     | 0     | 0     | 0    | 6<br>0    | 6<br>0      |
| 0                               | 1  | 0  | 6     | 5     | 5     | 3      | 3     | 0     | 0     | 0     | 0    | 28        | 28          |
| 0                               | 0  | 0  | 5     | 0     | 1     | 1 0    | 2     | 0     | 0     | 0     | 0    | 11<br>3   | 11<br>5     |
| 0                               | 0  | 0  | 0     | 0     | 0     | 0      | 0     | 0     | 0     | 0     | 0    | 0         | 0           |
| 0                               | 0  | 0  | 0     | 0     | 2     | 1<br>0 | 0     | 0     | 0     | 0     | 0    | 3<br>9    | 8<br>12     |
| 0                               | 0  | 0  | 0     | 0     | 0     | 1      | 0     | 0     | 0     | 0     | 0    | 1         | 1           |
| 0                               | 0  | 0  | 0     | 0     | 0     | 0      | 0     | 0     | 0     | 0     | 0    | 0         | 0           |
| 0                               | 0  | 0  | 0     | 0     | 0     | 0      | 0     | 0     | 0     | 0     | 0    | 0         | 0           |
| 0                               | 0  | 0  | 0     | 0     | 0     | 0      | 0     | 0     | 0     | 0     | 0    | 0         | 0           |
| 0                               | 0  | 0  | 0     | 1     | 0     | 0      | 0     | 0     | 0     | 0     | 0    | 1         | 1           |
| 0                               | 0  | 0  | 0     | 0     | 0     | 0      | 0     | 0     | 0     | 0     | 0    | 0         | 0           |
| 0                               | 0  | 0  | 0     | 0     | 0     | 0      | 0     | 0     | 0     | 0     | 0    | 0         | 0           |
| 0                               | 0  | 0  | 0     | 0     | 0     | 0      | 0     | 0     | 0     | 0     | 0    | 0         | 0           |
| 0                               | 0  | 0  | 0     | 0     | 0     | 0      | 0     | 0     | 0     | 0     | 0    | 0         | 0           |
| 0                               | 0  | 0  | 0     | 0     | 1     | 0      | 0     | 0     | 0     | 0     | 0    | 0 2       | 2           |
| 0                               | 0  | 0  | 0     | 0     | 0     | 0      | 0     | 0     | 0     | 0     | 0    | 0         | 0           |
| 0                               | 0  | 0  | 0     | 0     | 0     | 0      | 0     | 0     | 0     | 0     | 0    | 0         | 0           |
| 0                               | 0  | 0  | 1     | 0     | 0     | 0      | 0     | 0     | 0     | 0     | 0    | 1         | 1           |
| 0                               | 0  | 0  | 0     | 0     | 0     | 0      | 0     | 0     | 0     | 0     | 0    | 0 2       | 2           |
| 0                               | 0  | 0  | 1     | 0     | 0     | 0      | 0     | 0     | 0     | 0     | 0    | 1         | 1           |
| 0                               | 0  | 0  | 0     | 0     | 0     | 0      | 0     | 0     | 0     | 0     | 0    | 0         | 0           |
| 0                               | 0  | 0  | 0     | 0     | 1     | 0      | 0     | 0     | 0     | 0     | 0    | 1         | 1           |
| 4                               | 0  | 0  | 1 4   | 7     | 3     | 0      | 1     | 0     | 0     | 0     | 0    | 3<br>29   | 29          |
| 0                               | 0  | 0  | 0     | 1     | 0     | 0      | 0     | 1     | 0     | 0     | 0    | 3         | 3           |
| 0                               | 0  | 0  | 0     | 0     | 0     | 0      | 0     | 0     | 0     | 0     | 0    | 15<br>3   | 18<br>5     |
| 1                               | 0  | 1  | 1     | 3     | 1     | 1      | 0     | 1     | 2     | 0     | 0    | 12        | 14          |
| 0                               | 0  | 1  | 0     | 1     | 0     | 0      | 0     | 1     | 0     | 0     | 0    | 7         | 7           |
| 0                               | 0  | 0  | 0     | 0     | 0     | 0      | 0     | 0     | 0     | 0     | 0    | 0         | 0           |
| 0                               | 0  | 0  | 0     | 0     | 0     | 0      | 0     | 0     | 0     | 0     | 0    | 0         | 0           |
| 2                               | 7  | 5  | 15    | 5     | 8     | 5      | 1     | 1     | 4     | 0     | 0    | 61        | 63          |
| 0                               | 3  | 0  | 0     | 0     | 0     | 0      | 3     | 0     | 0     | 0     | 0    | 19<br>0   | 20<br>0     |
| 0                               | 0  | 0  | 0     | 0     | 0     | 0      | 0     | 0     | 0     | 0     | 0    | 0         | 0           |
| 0                               | 0  | 0  | 0     | 0     | 0     | 0      | 0     | 0     | 0     | 0     | 0    | 0         | 4<br>0      |
| 0                               | 0  | 0  | 0     | 0     | 0     | 0      | 0     | 0     | 0     | 0     | 0    | 0         | 3 4         |
| 9                               | 16 | 9  | 42    | 28    | 26    | 16     | 14    | 4     | 8     | 1     | 1    | 222       | 255         |

## **Yerington PD Arrests By Offenses and Age**

| Murder  Manslaughter by Negligence  Forcible Rape  Robbery   | 1 : 1 : 1 : 1 : 1 : 1 : 1       | 9 & Under 0 0 0 0 0 0 0 0 0 0 0 0 0 0 0 0 0 0 0 | 0<br>0<br>0<br>0<br>0<br>0<br>0<br>0 | 0<br>0<br>0<br>0<br>0 | 15<br>0<br>0<br>0 | 16<br>0<br>0 | 17<br>0<br>0 | Total <18 0 0 0 | 18<br>0<br>0 | 19<br>0<br>0 | 20<br>0<br>0 | 21<br>0<br>0 |
|--|---------------------------------|---|--------------------------------------|-----------------------|-------------------|--------------|--------------|-----------------|--------------|--------------|--------------|--------------|
| Murder  Manslaughter by Negligence  Forcible Rape  Robbery   | :<br>1<br>:<br>1<br>:<br>1<br>: | 0<br>0<br>0<br>0<br>0<br>0                      | 0 0 0 0 0                            | 0<br>0<br>0<br>0      | 0<br>0<br>0       | 0            | 0            | 0               | 0            | 0            | 0            |              |
| Manslaughter by Negligence  Forcible Rape  Robbery   | :<br>1<br>:<br>1<br>:<br>1      | 0<br>0<br>0<br>0<br>0                           | 0<br>0<br>0                          | 0<br>0<br>0           | 0                 |              | 0            | 0               | 0            | _            |              |              |
| Forcible Rape  Robbery   | 1 : 1 : 1                       | 0<br>0<br>0<br>0                                | 0 0                                  | 0                     |                   |              | _            |                 |              | 0            | 0            | 0            |
| Forcible Rape  Robbery   | :<br>1<br>:<br>1                | 0<br>0<br>0                                     | 0                                    | 0                     | 0                 | 0            | 0            | 0               | 0            | 0            | 0            | 0            |
| Robbery  | :<br>1<br>:                     | 0   |                                      |                       | 0                 | 0            | 0            | 0               | 0            | 0            | 0            | 0            |
| 1  | 1                               | 0   | U                                    | 0                     | 0                 | 0            | 0            | 0               | 0            | 0            | 0            | 0            |
| Aggravated Aggavit   | 1                               | 0   | 0                                    | 0                     | 0                 | 0            | 0            | 0               | 0            | 0            | 0            | 0            |
| -00  |                                 |   | 0                                    | 0                     | 0                 | 0            | 0            | 0               | 0            | 0            | 0            | 0            |
| Other Assaults   |                                 | 0   | 0                                    | 0                     | 0                 | 0            | 0            | 0               | 0            | 0            | 0            | 0            |
| N  |                                 | 0   | 0                                    | 0                     | 0                 | 0            | 0            | 0               | 0            | 0            | 0            | 0            |
| Burglary   |                                 | 0   | 0                                    | 0                     | 0                 | 0            | 0            | 0               | 0            | 0            | 0            | 0            |
| LarcenyTheft   |                                 | 0   | 0                                    | 0                     | 0                 | 0            | 0            | 0               | 0            | 0            | 0            | 0            |
| Matan Vahiala Thaff  |                                 | 0   | 0                                    | 0                     | 0                 | 0            | 0            | 0               | 0            | 0            | 0            | 0            |
| Motor Vehicle Theft  | _                               | 0   | 0                                    | 0                     | 0                 | 0            | 0            | 0               | 0            | 0            | 0            | 0            |
| Arson  | _                               | 0   | 0                                    | 0                     | 0                 | 0            | 0            | 0               | 0            | 0            | 0            | 0            |
| Forgery & Counterfeiting   |                                 | 0   | 0                                    | 0                     | 0                 | 0            | 0            | 0               | 0            | 0            | 0            | 0            |
| Notice of the second of the se | _                               | 0   | 0                                    | 0                     | 0                 | 0            | 0            | 0               | 0            | 0            | 0            | 0            |
| Fraud  |                                 | 0   | 0                                    | 0                     | 0                 | 0            | 0            | 0               | 0            | 0            | 0            | 0            |
| Embezzlement I   |                                 | 0   | 0                                    | 0                     | 0                 | 0            | 0            | 0               | 0            | 0            | 0            | 0            |
| N  |                                 | 0   | 0                                    | 0                     | 0                 | 0            | 0            | 0               | 0            | 0            | 0            | 0            |
| Stolen Property-Buy, Possess, Receive  | _                               | 0   | 0                                    | 0                     | 0                 | 0            | 0            | 0               | 0            | 0            | 0            | 0            |
| Vandalism I  |                                 | 0   | 0                                    | 0                     | 0                 | 0            | 0            | 0               | 0            | 0            | 0            | 0            |
| Weapons-carrying, possession, etc  |                                 | 0   | 0                                    | 0                     | 0                 | 0            | 0            | 0               | 0            | 0            | 0            | 0            |
| Weapons-carrying, possession, etc  |                                 | 0   | 0                                    | 0                     | 0                 | 0            | 0            | 0               | 0            | 0            | 0            | 0            |
| Prostitution & Commercialized Vice   |                                 | 0   | 0                                    | 0                     | 0                 | 0            | 0            | 0               | 0            | 0            | 0            | 0            |
| Other Sex Offenses   |                                 | 0   | 0                                    | 0                     | 0                 | 0            | 0            | 0               | 0            | 0            | 0            | 0            |
| l l  |                                 | 0   | 0                                    | 0                     | 0                 | 0            | 0            | 0               | 0            | 0            | 0            | 0            |
| Drug Abuse Violations  |                                 | 0   | 0                                    | 0                     | 0                 | 0            | 0            | 0               | 0            | 0            | 0            | 0            |
| Gambling   |                                 | 0   | 0                                    | 0                     | 0                 | 0            | 0            | 0               | 0            | 0            | 0            | 0            |
|  |                                 | 0   | 0                                    | 0                     | 0                 | 0            | 0            | 0               | 0            | 0            | 0            | 0            |
| Offenses Against Family & Children   |                                 | 0   | 0                                    | 0                     | 0                 | 0            | 0            | 0               | 0            | 0            | 0            | 0            |
| Driving Under the Influence  |                                 | 0   | 0                                    | 0                     | 0                 | 0            | 0            | 0               | 0            | 0            | 0            | 0            |
| Liquor Laws  |                                 | 0   | 0                                    | 0                     | 0                 | 0            | 0            | 0               | 0            | 0            | 0            | 0            |
| Liquoi Laws  |                                 | 0   | 0                                    | 0                     | 0                 | 0            | 0            | 0               | 0            | 0            | 0            | 0            |
| Drunkeness   |                                 | 0   | 0                                    | 0                     | 0                 | 0            | 0            | 0               | 0            | 0            | 0            | 0            |
| Disorderly Conduct   |                                 | 0   | 0                                    | 0                     | 0                 | 0            | 0            | 0               | 0            | 0            | 0            | 0            |
| 1  |                                 | 0   | 0                                    | 0                     | 0                 | 0            | 0            | 0               | 0            | 0            | 0            | 0            |
| Vagrancy   |                                 | 0   | 0                                    | 0                     | 0                 | 0            | 0            | 0               | 0            | 0            | 0            | 0            |
| All Other Offenses (except Traffic)  |                                 | 0   | 0                                    | 0                     | 0                 | 0            | 0            | 0               | 0            | 0            | 0            | 0            |
| Sugnicion  |                                 | 0   | 0                                    | 0                     | 0                 | 0            | 0            | 0               | 0            | 0            | 0            | 0            |
| Suspicion  | _                               | 0   | 0                                    | 0                     | 0                 | 0            | 0            | 0               | 0            | 0            | 0            | 0            |
| Curfew and Loitering Law Violations  | :                               | 0   | 0                                    | 0                     | 0                 | 0            | 0            | 0               | 0            | 0            | 0            | 0            |
| Runaway  |                                 | 0   | 0                                    | 0<br>0                | 0                 | 0            | 0            | 0               | 0            | 0            | 0            | 0            |
| GRAND TOTAL  |                                 | 0   | 0                                    | 0                     | 0                 | 0            | 0            | 0               | 0            | 0            | 0            | 0            |

<sup>\*</sup>The criminal statistics within this publication are only those criminal statistics reported to the Uniform Crime Reporting Program by the participating law enforcement agencies.

## **Yerington PD Arrests By Offenses and Age**

| 22 | 23 | 24 | 25-29 | 30-34 | 35-39 | 40-44  | 45-49 | 50-54 | 55-59 | 60-64 | over<br>64 | Total >18 | Grand Total |
|----|----|----|-------|-------|-------|--------|-------|-------|-------|-------|------------|-----------|-------------|
| 0  | 0  | 0  | 0     | 0     | 0     | 0<br>0 | 0     | 0     | 0     | 0     | 0          | 0         | 0<br>0      |
| 0  | 0  | 0  | 0     | 0     | 0     | 0      | 0     | 0     | 0     | 0     | 0          | 0         | 0           |
| 0  | 0  | 0  | 0     | 0     | 0     | 0      | 0     | 0     | 0     | 0     | 0          | 0         | 0           |
| 0  | 0  | 0  | 0     | 0     | 0     | 0      | 0     | 0     | 0     | 0     | 0          | 0         | 0           |
| 0  | 0  | 0  | 0     | 0     | 0     | 0      | 0     | 0     | 0     | 0     | 0          | 0         | 0           |
| 0  | 0  | 0  | 0     | 0     | 0     | 0      | 0     | 0     | 0     | 0     | 0          | 0         | 0           |
| 0  | 0  | 0  | 0     | 0     | 0     | 0      | 0     | 0     | 0     | 0     | 0          | 0         | 0<br>0      |
| 0  | 0  | 0  | 0     | 0     | 0     | 0      | 0     | 0     | 0     | 0     | 0          | 0         | 0           |
| 0  | 0  | 0  | 0     | 0     | 0     | 0      | 0     | 0     | 0     | 0     | 0          | 0         | 0           |
| 0  | 0  | 0  | 0     | 0     | 0     | 0      | 0     | 0     | 0     | 0     | 0          | 0         | 0           |
| 0  | 0  | 0  | 0     | 0     | 0     | 0      | 0     | 0     | 0     | 0     | 0          | 0         | 0           |
| 0  | 0  | 0  | 0     | 0     | 0     | 0      | 0     | 0     | 0     | 0     | 0          | 0         | 0           |
| 0  | 0  | 0  | 0     | 0     | 0     | 0      | 0     | 0     | 0     | 0     | 0          | 0         | 0<br>0      |
| 0  | 0  | 0  | 0     | 0     | 0     | 0      | 0     | 0     | 0     | 0     | 0          | 0         | 0           |
| 0  | 0  | 0  | 0     | 0     | 0     | 0      | 0     | 0     | 0     | 0     | 0          | 0         | 0           |
| 0  | 0  | 0  | 0     | 0     | 0     | 0      | 0     | 0     | 0     | 0     | 0          | 0         | 0           |
| 0  | 0  | 0  | 0     | 0     | 0     | 0      | 0     | 0     | 0     | 0     | 0          | 0         | 0           |
| 0  | 0  | 0  | 0     | 0     | 0     | 0      | 0     | 0     | 0     | 0     | 0          | 0         | 0           |
| 0  | 0  | 0  | 0     | 0     | 0     | 0      | 0     | 0     | 0     | 0     | 0          | 0         | 0<br>0      |
| 0  | 0  | 0  | 0     | 0     | 0     | 0      | 0     | 0     | 0     | 0     | 0          | 0         | 0<br>0      |
| 0  | 0  | 0  | 0     | 0     | 0     | 0      | 0     | 0     | 0     | 0     | 0          | 0         | 0           |
| 0  | 0  | 0  | 0     | 0     | 0     | 0      | 0     | 0     | 0     | 0     | 0          | 0         | 0           |
| 0  | 0  | 0  | 0     | 0     | 0     | 0      | 0     | 0     | 0     | 0     | 0          | 0         | 0           |
| 0  | 0  | 0  | 0     | 0     | 0     | 0      | 0     | 0     | 0     | 0     | 0          | 0         | 0           |
| 0  | 0  | 0  | 0     | 0     | 0     | 0<br>0 | 0     | 0     | 0     | 0     | 0          | 0         | 0<br>0      |
| 0  | 0  | 0  | 0     | 0     | 0     | 0      | 0     | 0     | 0     | 0     | 0          | 0         | 0<br>0      |
| 0  | 0  | 0  | 0     | 0     | 0     | 0      | 0     | 0     | 0     | 0     | 0          | 0         | 0           |
| 0  | 0  | 0  | 0     | 0     | 0     | 0      | 0     | 0     | 0     | 0     | 0          | 0         | 0           |
| 0  | 0  | 0  | 0     | 0     | 0     | 0      | 0     | 0     | 0     | 0     | 0          | 0         | 0           |
| 0  | 0  | 0  | 0     | 0     | 0     | 0      | 0     | 0     | 0     | 0     | 0          | 0         | 0           |
| 0  | 0  | 0  | 0     | 0     | 0     | 0      | 0     | 0     | 0     | 0     | 0          | 0         | 0           |
| 0  | 0  | 0  | 0     | 0     | 0     | 0      | 0     | 0     | 0     | 0     | 0          | 0         | 0<br>0      |
| 0  | 0  | 0  | 0     | 0     | 0     | 0      | 0     | 0     | 0     | 0     | 0          | 0         | 0           |
| 0  | 0  | 0  | 0     | 0     | 0     | 0      | 0     | 0     | 0     | 0     | 0          | 0         | 0           |
| 0  | 0  | 0  | 0     | 0     | 0     | 0      | 0     | 0     | 0     | 0     | 0          | 0         | 0           |
| 0  | 0  | 0  | 0     | 0     | 0     | 0      | 0     | 0     | 0     | 0     | 0          | 0         | 0           |
| 0  | 0  | 0  | 0     | 0     | 0     | 0      | 0     | 0     | 0     | 0     | 0          | 0         | 0           |


## HATE CRIMES



In 1849, Brigham Young dispatched a party to the area that established a colony known simply as Mormon Station at the very foot of the Sierra. Given the circumstances, it was only natural a trading post would be established along the Humboldt. This was Mormon Station. As time went on and the colony grew, it needed a more identifying name. An Italian settler called it Genoa and the name became permanent.

## GENOA Douglas County

OLD GENOA BAR In 1863, Al Livingston built this building and called it Livingston's Exchange. In 1884 - Frank Fettic bought it and renamed it Fettic's Exchange. He operated it as a "Gentleman's Saloon" allowing no rough stuff or excessive drinking. It subsequently had three more owners until 1963 when Robert Carver purchased it. Now known as the "Old Genoa Bar" it is the oldest continually operating thirst parlor in the State of Nevada.



### **Hate Crimes**

### 2010

--It shall be unlawful for any person, maliciously and with specific intent to intimidate, harass, cause physical injury, or damage real or personal property of another person because of that person's race, color, religion, ancestry, or national origin.--

In April, 1990, a federal mandate to collect and report hate/bias crimes was passed by Congress.

Unlike other Uniform Crime Reporting data, which account for actual reported numbers of definite offenses, hate crime reporting requires rather subjective opinions regarding sensitive issues. This requires various law enforcement administrators to develop and utilize viable and appropriate responsive policies.

Accurate data collection for hate crime requires proper training of enforcement personnel in incident recognition as well as cooperation and desire of enforcement communities to report these offenses without influence of special interest groups, media and politics.

Criteria for recognizing and reporting hate crimes have been prepared and distributed to all law enforcement agencies in Nevada. Enforcement personnel training is periodically offered by the Nevada UCR Program and the Federal Bureau of Investigation.

Information reported in this category includes the offense in relation to the bias incident, motivation (anti-race, anti-religion, anti-sexual orientation, anti-ethnicity, etc.) and identification of victims' and offenders' sex, race and ethnicity.

Nevada enforcement agencies reported 68 hate/bias incidents in 2010. There were 48 reported in 2009 and 89 reported in 2008.

SIMPLE ASSAULT

UNLVPD

#### **Reported Hate Crimes** MONTH AGENCY OFFENSE LOCATION **MOTIVATION (ANTI)** VICTIM/ NUMBER OFFENDER/ NUMBER LAS VEGAS METRO PD AGGRAVATED ASSAULT CONVENIENCE STORE ANTI-BLACK INDIVIDUAL-02 WHITE-01 Jan INDIVIDUAL-01 LAS VEGAS METRO PD ROBBERY RESIDENCE/HOME ANTI-MALE HOMOSEXUAL BLACK-01 LAS VEGAS METRO PD DESTRUCTION/DAMAGE/VANDALISM RESIDENCE/HOME ANTI-MALE HOMOSEXUAL INDIVDUAL-02 UNKNOWN -02 LAS VEGAS METRO PD SIMPLE ASSAULT HIGHWAY/ROAD ANTI-BLACK INDIVIDUAL-01 WHITE-03 **INDIVIDUAL-01** LAS VEGAS METRO PD DESTRUCTION/DAMAGE/VANDALISM RESIDENCE/HOME ANTI-MALE HOMOSEXUAL WHITE-01 LAS VEGAS METRO PD SIMPLE ASSAULT HIGHWAY/ROAD ANTI-BLACK INDIVIDUAL-01 WHITE-01 HENDERSON PD DEPARTMENT STORE ANTI-WHITE INDIVIDUAL-02 UNKNOWN-01 SIMPLE ASSAULT Feb HUMBOLDT CO SO AGGRAVATED ASSAULT BAR/NIGHT CLUB ANTI-JEWISH INDIVDUAL-02 WHITE-02 LAS VEGAS METRO PD DESTRUCTION/DAMAGE/VANDALISM HIGHWAY/ROAD ANTI-BLACK **BUSINESS-01 UNKNOWN-00** LAS VEGAS METRO PD SIMPLE ASSAULT BAR/NIGHT CLUB ANTI-FEMALE HOMOSEXUAL INDIVIDUAL-01 BLACK-1 LAS VEGAS METRO PD DESTRUCTION/DAMAGE/VANDALISM RESIDENCE/HOME ANTI-BLACK **BUSINESS-01 UNKNOWN-00** UNLVPD DESTRUCTION/DAMAGE/VANDALISM SCHOOL/COLLEGE ANTI-JEWISH OTHER-01 WHITE-01 LAS VEGAS METRO PD DESTRUCTION/DAMAGE/VANDALISM RESIDENCE/HOME ANTI-BLACK INDIVIDUAL-01 UNKNOWN-00 Mar LAS VEGAS METRO PD INTIMIDATION RESIDENCE/HOME ANTI-OTHER RELIGION INDIVIDUAL-01 WHITE-02 INDIVIDUAL-01 WHITE-04 LAS VEGAS METRO PD SIMPLE ASSAULT HIGHWAY/ROAD ANTI-BLACK LAS VEGAS METRO PD RESIDENCE/HOME INDIVIDUAL-01 **UNKNOWN-00** DESTRUCTION/DAMAGE/VANDALISM ANTI-HISPANIC LAS VEGAS METRO PD INTIMIDATION HIGHWAY/ROAD ANTI-FEMALE HOMOSEXUAL INDIVIDUAL-01 WHITE-01

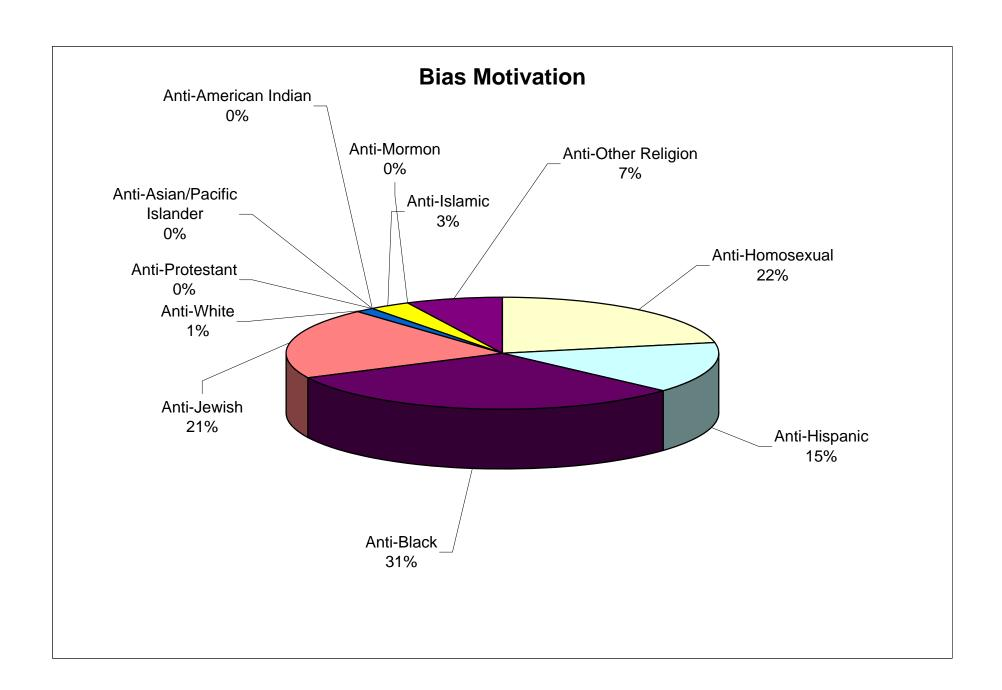
SCHOOL/COLLEGE

ANTI-ISLAMIC(MUSLIM)

INDIVIDUAL-01

WHITE-02

| MONTH | AGENCY                       | OFFENSE                                   | LOCATION   | MOTIVATION (ANTI)               | VICTIM/ NUMBER                             | OFFENDER/<br>NUMBER    |
|-------|------------------------------|---|--|---------------------------------|--|------------------------|
| MONTH | AGLICT                       | OFFERSE                                   | LOCATION   | MOTIVATION (ARTI)               | VICTIM/ NOMBER                             | NOMBER                 |
| Apr   | NORTH LAS VEGAS PD           | BURGLARY                                  | RESIDENCE/HOME                                     | ANTI-HISPANIC                   | INDIVIDUAL-03                              | BLACK-03               |
|       | NORTH LAS VEGAS PD           | DESTRUCTION/DAMAGE/VANDALISM              | RESIDENCE/HOME                                     | ANTI-MALE HOMOSEXUAL            | INDIVIDUAL-01                              | UNKNOWN-00             |
|       | LAS VEGAS METRO PD           | ROBBERY                                   | RESIDENCE/HOME                                     | ANTI-MALE HOMOSEXUAL            | INDIVIDUAL-01                              | WHITE-01               |
|       | HENDERSON PD                 | DESTRUCTION/DAMAGE/VANDALISM              | CHURCH/SYNAGOGUE/TEMPLE                            | ANTI-OTHER RELIGION             | RELIGIOUS ORGANIZATION                     | UNKNOWN-00             |
|       |                              |   |  |                                 |  |                        |
| May   | LAS VEGAS METRO PD           | AGGRAVATED ASSAULT                        | HIGHWAY/ROAD/ALLEY/STREET                          | ANTI-MALE HOMOSEXUAL(GAY)       | INDIVIDUAL-01                              | WHITE-01               |
|       | LAS VEGAS METRO PD           | SIMPLE ASSAULT                            | RESIDENCE/HOME                                     | ANTI-HISPANIC                   | INDIVIDUAL-01                              | WHITE-01               |
|       | LAS VEGAS METRO PD           | DESTRUCTION/DAMAGE/VANDALISM              | RESIDENCE/HOME                                     | ANTI-JEWISH                     | INDIVIDUAL-01                              | UNKNOWN-00             |
|       | LAS VEGAS METRO PD           | SIMPLE ASSAULT                            | RESTAURANT   | ANTI-HISPANIC                   | INDIVIDUAL-02                              | WHITE-01               |
|       | LAS VEGAS METRO PD           | SIMPLE ASSAULT                            | COMMERCIAL/OFFICE BUILDING                         | ANTI-BLACK                      | INDIVIDUAL-01                              | WHITE-01               |
|       | LAS VEGAS METRO PD           | SIMPLE ASSAULT                            | HIGHWAY/ROAD/ALLEY/STREET                          | ANTI-BLACK                      | INDIVIDUAL-01                              | WHITE-01               |
|       | LAS VEGAS METRO PD           | DESTRUCTION/DAMAGE/VANDALISM              | OTHER/UNKNOWN                                      | ANTI-BLACK                      | OTHER-01                                   | UNKNOWN-00             |
|       | LAS VEGAS METRO PD           | DESTRUCTION/DAMAGE/VANDALISM              | CHURCH/SYNAGOGUE/TEMPLE                            | ANTI-JEWISH                     | RELIGIOUS ORGANIZATION-01                  | UNKNOWN-00             |
|       | LAS VEGAS METRO PD           | AGGRAVATED ASSAULT                        | RESIDENCE/HOME                                     | ANTI-MALE HOMOSEXUAL(GAY)       | INDIVIDUAL-01                              | WHITE-01               |
|       | LAS VEGAS METRO PD           | DESTRUCTION/DAMAGE/VANDALISM              | RESIDENCE/HOME                                     | ANTI-JEWISH                     | INDIVIDUAL-01                              | UNKNOWN-00             |
|       | NORTH LAS VEGAS PD           | SIMPLE ASSAULT                            | JAIL/PRISON  | ANTI-BLACK                      | INDIVIDUAL-01                              | WHITE-01               |
|       | HENDERSON PD<br>HENDERSON PD | DESTRUCTION/DAMAGE/VANDALISM INTIMIDATION | CHURCH/SYNAGOGUE/TEMPLE COMMERCIAL/OFFICE BUILDING | ANTI-OTHER RELIGION ANTI-JEWISH | RELIGIOUS ORGANIZATION-01<br>INDIVIDUAL-01 | UNKNOWN-00<br>WHITE-01 |
|       | HEINDERSON PD                | INTIWIDATION                              | COMMERCIAL/OFFICE BUILDING                         | ANTI-JEWISH                     | INDIVIDUAL-01                              | WHITE-UT               |
| Jun   | NORTH LAS VEGAS PD           | SIMPLE ASSAULT                            | HIGHWAY/ROAD/ALLEY/STREET                          | ANTI-HISPANIC                   | INDIVIDUAL-01                              | BLACK-02               |
| ou    | LAS VEGAS METRO PD           | INTIMIDATION                              | HIGHWAY/ROAD/ALLEY/STREET                          | ANTI-MULTIPLE RELIGIONS,GROUP   | INDIVIDUAL-02                              | MULITPLE RACES-02      |
|       | LAS VEGAS METRO PD           | DESTRUCTION/DAMAGE/VANDALISM              | RESIDENCE/HOME                                     | ANTI-JEWISH                     | RELIGIOUS ORGANIZATION-01                  |                        |
|       | LAS VEGAS METRO PD           | INTIMIDATION                              | RESIDENCE/HOME                                     | ANTI-BLACK                      | INDIVIDUAL-02                              | UNKNOWN-00             |
|       | LAS VEGAS METRO PD           | DESTRUCTION/DAMAGE/VANDALISM              | HIGHWAY/ROAD/ALLEY/STREET                          | ANTI-BLACK                      | INDIVIDUAL-01                              | UNKNOWN-00             |
|       |                              |   |  |                                 |  |                        |
| Jul   | LAS VEGAS METRO PD           | ROBBERY                                   | RESIDENCE/HOME                                     | ANTI-MALE HOMOSEXUAL            | INDIVIDUAL-01                              | BLACK-02               |
|       | LAS VEGAS METRO PD           | AGGRAVATED ASSAULT                        | RESTAURANT   | ANTI-BLACK                      | INDIVIDUAL-01                              | WHITE-01               |
|       |                              |   |  |                                 |  |                        |
| Aug   | LAS VEGAS METRO PD           | AGGRAVATED ASSAULT                        | PARKING LOT/GARAGE                                 | ANTI-MALE HOMOSEXUAL            | INDIVIDUAL-02                              | WHITE-10               |
|       | LAS VEGAS METRO PD           | DESTRUCTION/DAMAGE/VANDALISM              | HIGHWAY/ROAD/ALLEY/STREET                          | ANTI-BLACK                      | OTHER-01                                   | UNKNOWN-00             |
|       | LAS VEGAS METRO PD           | SIMPLE ASSAULT                            | RESIDENCE/HOME                                     | ANTI-MALE HOMOSEXUAL            | INDIVIDUAL-01                              | WHITE-01               |
|       | LAS VEGAS METRO PD           | SIMPLE ASSAULT                            | HOTEL/MOTEL/ETC                                    | ANTI-BLACK                      | INDIVIDUAL-01                              | WHITE-01               |
|       | LAS VEGAS METRO PD           | AGGRAVATED ASSAULT                        | PARKING LOT/GARAGE                                 | ANTI-BLACK                      | INDIVIDUAL-01                              | WHITE-01               |
|       | LAS VEGAS METRO PD           | DESTRUCTION/DAMAGE/VANDALISM              | CHURCH/SYNAGOGUE/TEMPLE                            | ANTI-JEWISH                     | RELIGIOUS ORGANIZATION-01                  | UNKNOWN-00             |
|       | HENDERSON PD                 | DESTRUCTION/DAMAGE/VANDALISM              | RESIDENDCE/HOME                                    | ANTI-HOMOSEXUAL                 | INDIVIDUAL-01                              | UNKNOWN-00             |
| Sep   | LAS VEGAS METRO PD           | SIMPLE ASSAULT                            | HIGHWAY/ROAD/ALLEY/STREET                          | ANTI-BLACK                      | INDIVIDUAL-01                              | WHITE-02               |
| Зер   | LAS VEGAS METRO PD           | DESTRUCTION/DAMAGE/VANDALISM              | RESIDENCE/HOME                                     | ANTI-JEWISH                     | INDIVIDUAL-02                              | WHITE-02               |
|       | LAS VEGAS METRO PD           | SIMPLE ASSAULT                            | RESIDENCE/HOME                                     | ANTI-BLACK                      | INDIVIDUAL-01                              | WHITE-02               |
|       | NORTH LAS VEGAS PD           | AGGRAVATED ASSAULT                        | AIR/BUS/TRAIN TERMINAL                             | ANTI-OTHER RELIGION             | INDIVIDUAL-01                              | WHITE-01               |
|       |                              |   |  |                                 |  |                        |
| Oct   | LAS VEGAS METRO PD           | DESTRUCTION/DAMAGE/VANDALISM              | PARKING LOT/GARAGE                                 | ANTI-MALE HOMOSEXUAL            | INDIVIDUAL-01                              | UNKNOWN-00             |
|       | LAS VEGAS METRO PD           | AGGRAVATED ASSAULT                        | RESIDENCE/HOME                                     | ANTI-HISPANIC                   | INDIVIDUAL-01                              | WHITE-01               |
|       | LAS VEGAS METRO PD           | DESTRUCTION/DAMAGE/VANDALISM              | RESIDENCE/HOME                                     | ANTI-JEWISH                     | INDIVIDUAL-01                              | UNKNOWN-00             |
|       | LAS VEGAS METRO PD           | DESTRUCTION/DAMAGE/VANDALISM              | RESIDENCE/HOME                                     | ANTI-JEWISH                     | INDIVIDUAL-01                              | UNKNOWN-00             |
|       | LAS VEGAS METRO PD           | AGGRAVATED ASSAULT                        | HIGHWAY/ROAD/ALLEY/STREET                          | ANTI-HISPANIC                   | INDIVIDUAL-02                              | BLACK-08               |
|       | LAS VEGAS METRO PD           | ROBBERY                                   | RESIDENCE/HOME                                     | ANTI-HISPANIC                   | INDIVIDUAL-01                              | BLACK-01               |
|       | NORTH LAS VEGAS PD           | AGGRAVATED ASSAULT                        | SERVICE/GAS STATION                                | ANTI-ISLAMIC (MOSLEM)           | INDIVIDUAL-01                              | BLACK-01               |
|       | HENDERSON PD                 | ARSON                                     | RESIDENCE/HOME                                     | ANTI-HISPANIC                   | INDIVIDUAL-01                              | WHITE-01               |
|       |                              |   |  |                                 |  |                        |
| Nov   | LAS VEGAS METRO PD           | DESTRUCTION/DAMAGE/VANDALISM              | RESIDENCE/HOME                                     | ANTI-JEWISH                     | INDIVIDUAL-01                              | UNKNOWN-00             |
|       | LAS VEGAS METRO PD           | DESTRUCTION/DAMAGE/VANDALISM              | HIGHWAY/ROAD/ALLEY/STREET                          | ANTI-BLACK                      | OTHER-01                                   | UNKNOWN-00             |
|       |                              |   |  |                                 |  |                        |
| Dec   | LAS VEGAS METRO PD           | AGGRAVATED ASSAULT                        | HIGHWAY/ROAD/ALLEY/STREET                          | ANTI-HISPANIC                   | INDIVIDUAL-01                              | BLACK-06               |
|       | LAS VEGAS METRO PD           | SIMPLE ASSAULT                            | HIGHWAY/ROAD/ALLEY/STREET                          | ANTI-MALE HOMOSEXUAL            | INDIVIDUAL-01                              | BLACK-01               |
|       | LAS VEGAS METRO PD           | DESTRUCTION/DAMAGE/VANDALISM              | HIGHWAY/ROAD/ALLEY/STREET                          | ANTI-JEWISH                     | OTHER-01                                   | UNKNOWN-00             |
|       | LAS VEGAS METRO PD           | DESTRUCTION/DAMAGE/VANDALISM              | HIGHWAY/ROAD/ALLEY/STREET                          | ANTI-JEWISH                     | OTHER-01                                   | UNKNOWN-00             |
|       | FALLON PD                    | SIMPLE ASSAULT                            | SCHOOL/COLLEGE                                     | ANTI-BLACK                      | INDIVIDUAL-01                              | WHITE-01               |



## DRUG AND LIQUOR VIOLATIONS

## SUTRO Lyon County

Adolph Heinrich Joseph Sutro. That name will be forever linked to the history of California and Nevada mining operations. Sutro was a Prussian emigrant who came to America in 1850 at twenty years of age. Opening his own company, he built mills and roasting ovens and was earning \$10,000 a month. Sutro had a dream, it was to build a horizontal tunnel at a level



that would intersect at a point below the deep shafts descending from Virginia City. His logic was to provide an opening to the outside to drain off water, which would lower temperatures, and to provide fresh air to the miners. It was not without considerable difficulty and forceful opposition to the raising of funds for the tunnel project. The most influential foe was the Bank of California. It felt Sutro and his plan for the tunnel would not be in the best interests of the Bank. The Bank had its own plans for the Comstock and Sutro's plan for the tunnel, although beneficial for the miners, was not in the best interest of the Bank. However, on April 7, 1869, a major tragedy occurred in the Yellowjacket mine, a fire that killed forty-five miners. Most died of suffocation. Sutro capitalized by maintaining the tunnel would have provided a means of escape and the tragedy could have been avoided. Finally, events began to go Sutro's way and construction began October 19, 1869. Thirteen years and \$5 million dollars later, the tunnel was completed. There's no need to mention how the town of Sutro got its name. But there is need to mention a visit is very worthwhile, although much is on private property.

### **ARRESTS - DRUG AND LIQUOR VIOLATIONS**

### 2010

Due to the nature of the violations, along with exceptional interest and concern by public officials and citizens of Nevada, a special review is provided for drug and alcohol-related arrests. Tables on the following pages display the number and age of people arrested in 2010.

The information provided here should be of interest to social service agencies involved in the study of drugs and alcohol problems in Nevada. The information pinpoints the predominant drug and liquor arrests in Nevada by age and identifies potential problem areas.

Nevada drug arrests for all agencies totaled 17,165 (includes arrests by Nevada Department of Public Safety Investigation Division - NDI). DUI arrests for all agencies totaled 13,706.

### Facts revealed by the table on drug violations for county and municipal agencies:

- **80.80%** of juvenile arrests involved possession violations, 19.20% involved sale / manufacturing.
- **80.60%** of adult arrests involved possession violations, 19.40% involved sale / manufacturing.
- -- Of the 17,165 drug arrests, 14,049 were male and 3,116 were female.
- The age group 21-29 accounted for most drug possession violations at 4,740 (39.39%).
- The age group 21-29 accounted for most drug sales/manufacturing violations at 1,144 (39.29%).

### Facts revealed by the table on liquor violations for county and municipal agencies:

- 95.65% of juvenile arrests involved liquor laws, 4.35% were for driving under the influence (DUI).
- 33.14% of adult arrests involved liquor laws, 66.86% were for driving under the influence (DUI).
- A total of 13,617 adults were arrested for DUI, 89 juveniles were arrested.
- **--** Of 13,706 DUI arrests in 2010, 10,431 were male, 3,275 were female.


### Facts revealed by the tables on drug arrests by DPS Investigation Division.

- The age group 30-39 accounted for most NDI drug arrests with 115.
- There was a total of 383 drug arrests.

|                           | County                   | y and Munici | pal Drug ar | nd Liquor A | rrests by Age | - 2010 |                                |
|---------------------------|--------------------------|--------------|-------------|-------------|---------------|--------|--------------------------------|
| Age                       | Sales &<br>Manufacturing | Possession   | Total       | DUI         | Liquor Laws   | Total  | Total Drug &<br>Liquor Arrests |
| Under 10                  | 0                        | 0            | 0           | 0           | 0             | 0      | 0                              |
| 10-12                     | 22                       | 53           | 75          | 1           | 21            | 22     | 97                             |
| 13-14                     | 121                      | 396          | 517         | 2           | 233           | 235    | 752                            |
| 15                        | 66                       | 374          | 440         | 4           | 328           | 332    | 772                            |
| 16                        | 96                       | 441          | 537         | 24          | 576           | 600    | 1,137                          |
| 17                        | 117                      | 512          | 629         | 58          | 800           | 858    | 1,487                          |
| Total Juvenile<br>Arrests | 422                      | 1,776        | 2,198       | 89          | 1,958         | 2,047  | 4,245                          |
| 18                        | 120                      | 702          | 822         | 227         | 1,041         | 1,268  | 2,090                          |
| 19                        | 132                      | 686          | 818         | 280         | 971           | 1,251  | 2,069                          |
| 20                        | 146                      | 694          | 840         | 350         | 800           | 1,150  | 1,990                          |
| 21-29                     | 1,144                    | 4,740        | 5,884       | 4,627       | 760           | 5,387  | 11,271                         |
| 30-39                     | 758                      | 2,675        | 3,433       | 3,500       | 764           | 4,264  | 7,697                          |
| 40-49                     | 425                      | 1,832        | 2,257       | 2,653       | 1,264         | 3,917  | 6,174                          |
| 50-59                     | 156                      | 629          | 785         | 1,432       | 904           | 2,336  | 3,121                          |
| 60 & Over                 | 23                       | 105          | 128         | 548         | 246           | 794    | 922                            |
| Total Adult<br>Arrests    | 2,904                    | 12,063       | 14,967      | 13,617      | 6,750         | 20,367 | 35,334                         |
| Grand Total               | 3,326                    | 13,839       | 17,165      | 13,706      | 8,708         | 22,414 | 39,579                         |

| Neva  | da | Depa | rtmen | t of P | ublic | Safety | /Inve | stigati      | on Div | /ision | Arre | sts fo | r Dru | g Viol | ations | , 201 | )            |                   |
|---|----|------|-------|--------|-------|--------|-------|--------------|--------|--------|------|--------|-------|--------|--------|-------|--------------|-------------------|
|   |    | <10  | 10-12 | 13-14  | 15    | 16     | 17    | Total<br><18 | 18     | 19     | 20   | 21-29  | 30-39 | 40-49  | 50-59  | 60+   | Total<br>>18 | Total All<br>Ages |
| Sales/Manufacturing<br>Violations                                   |    |      |       |        |       |        |       |              |        |        |      |        |       |        |        |       |              |                   |
| Opium or cocaine and their derivatives                              | М  | 0    | 0     | 0      | 2     | 0      | 0     | 2            | 1      | 0      | 0    | 4      | 6     | 1      | 0      | 0     | 12           | 14                |
| (morphine, heroin,<br>codeine)                                      | F  | 0    | 0     | 0      | 0     | 0      | 0     | 0            | 0      | 0      | 0    | 3      | 0     | 1      | 0      | 0     | 4            | 4                 |
| Marijuana   | М  | 0    | 0     | 0      | 0     | 1      | 1     | 2            | 3      | 5      | 1    | 10     | 13    | 4      | 2      | 1     | 39           | 41                |
|   | F  | 0    | 0     | 0      | 0     | 1      | 0     | 1            | 1      | 0      | 0    | 4      | 1     | 2      | 0      | 0     | 8            | 9                 |
| Synthetic narcotics -<br>Manufactured narcotics                     | М  | 0    | 0     | 0      | 0     | 0      | 0     | 0            | 0      | 0      | 1    | 0      | 1     | 0      | 0      | 0     | 2            | 2                 |
| that can cause true drug<br>addiction (Demerol, meth)               | F  | 0    | 0     | 0      | 0     | 0      | 0     | 0            | 0      | 0      | 0    | 0      | 0     | 0      | 0      | 0     | 0            | 0                 |
| ğ ,   | М  | 0    | 0     | 0      | 0     | 0      | 2     | 2            | 0      | 1      | 4    | 8      | 26    | 15     | 6      | 5     | 65           | 67                |
| orner dangerous, non-<br>arcotic drugs<br>parbiturates, Benzedrine) | F  | 0    | 0     | 0      | 0     | 0      | 0     | 0            | 1      | 1      | 1    | 6      | 6     | 7      | 3      | 3     | 28           | 28                |
| Total Sales &<br>Manufacturing                                      |    | 0    | 0     | 0      | 2     | 2      | 3     | 7            | 6      | 7      | 7    | 35     | 53    | 30     | 11     | 9     | 158          | 165               |
| Possession Violations   |    |      |       |        |       |        |       |              |        |        |      |        |       |        |        |       | 0            |                   |
| Opium or cocaine and their derivatives                              | М  | 0    | 0     | 0      | 0     | 0      | 0     | 0            | 1      | 0      | 2    | 8      | 5     | 2      | 2      | 0     | 20           | 20                |
| (morphine, heroin,<br>codeine)                                      | F  | 0    | 0     | 0      | 0     | 0      | 0     | 0            | 0      | 0      | 3    | 2      | 0     | 1      | 0      | 1     | 7            | 7                 |
| Marijuana   | М  | 0    | 0     | 0      | 0     | 1      | 1     | 2            | 1      | 5      | 3    | 20     | 24    | 6      | 10     | 3     | 72           | 74                |
|   | F  | 0    | 0     | 2      | 0     | 0      | 0     | 2            | 3      | 0      | 3    | 9      | 5     | 5      | 3      | 1     | 29           | 31                |
| Synthetic narcotics -<br>Manufactured narcotics                     | м  | 0    | 0     | 0      | 0     | 0      | 0     | 0            | 0      | 0      | 0    | 0      | 2     | 0      | 1      | 0     | 3            | 3                 |
| that can cause true drug addiction (Demerol, meth)                  | F  | 0    | 0     | 0      | 0     | 0      | 0     | 0            | 0      | 0      | 0    | 0      | 0     | 1      | 0      | 0     | 1            | 1                 |
| Other dangerous, non-   | М  | 0    | 0     | 0      | 0     | 1      | 1     | 2            | 0      | 3      | 1    | 13     | 19    | 12     | 9      | 0     | 57           | 59                |
| narcotic drugs<br>(barbiturates, Benzedrine)                        | F  | 0    | 0     | 0      | 0     | 0      | 0     | 0            | 0      | 0      | 0    | 6      | 7     | 6      | 4      | 0     | 23           | 23                |
| Total Possession  |    | 0    | 0     | 2      | 0     | 2      | 2     | 6            | 5      | 8      | 12   | 58     | 62    | 33     | 29     | 5     | 212          | 218               |
| Total   |    | 0    | 0     | 2      | 2     | 4      | 5     | 13           | 11     | 15     | 19   | 93     | 115   | 63     | 40     | 14    | 370          | 383               |

# STOLEN AND RECOVERED PROPERTY VALUES



## VIRGINIA CITY Storey County

During the last 20 years of the 19th century, Piper's Opera House served as one of the centers of cultural activity in the Comstock and the West. It was an important stopping point for theatrical tours of North America throughout the last half of the 19th and early 20th century. In 1863, John Piper purchased the brick office block that already stood at this location, now the entrance portion of the opera house, and established a saloon. Piper became one of the most influential theater owners in the West and ran numerous theaters in Reno, Truckee, Carson City and San Francisco, and maintained his own traveling troop. After the great fire of 1875 destroyed his first Virginia City theater (at another location), Piper built a second theater here, to the rear of the saloon. This theater also burned in 1883 after which Piper rebuilt the current opera house in 1885. The auditorium is a large rectangular room with a floor mounted on springs, a suspended horseshoe-shaped balcony and two-story box seats on either side of the stage.

### STOLEN AND RECOVERED PROPERTY VALUES

### 2010

Supplementary reports relating to stolen and recovered property provide information on the estimated value of such property. Investigating officers have the obligation to assess the value of property stolen and recovered in each crime index offense. Officers are guided by the following instructions:

- 1. Use fair market value for items subject to depreciation
- 2. Use wholesale cost of goods stolen from retail establishments
- 3. Use victim's evaluation of non-depreciable items
- 4. Use cost of replacement to victims for new or almost new items

There was over \$168 million dollars worth of property reported stolen in Nevada during 2010. This value does not include the value of property damaged due to vandalism, malicious mischief or arson. Following are some pertinent facts regarding stolen property in Nevada in 2010:

- Property stolen totaled \$168,482,884
- Property recovered totaled \$29,484,425
- The rate of recovery was 17.50%
- The property type with the highest recovery percentage was motor vehicles at 73.15%
- The average rate of recovery for property stolen excluding motor vehicles was 4.42%
- -- Stolen property, excluding motor vehicles, was valued at \$136,416,403 with \$6,027,563 recovered

## Breakdown by Type and Value of Property Stolen and Recovered

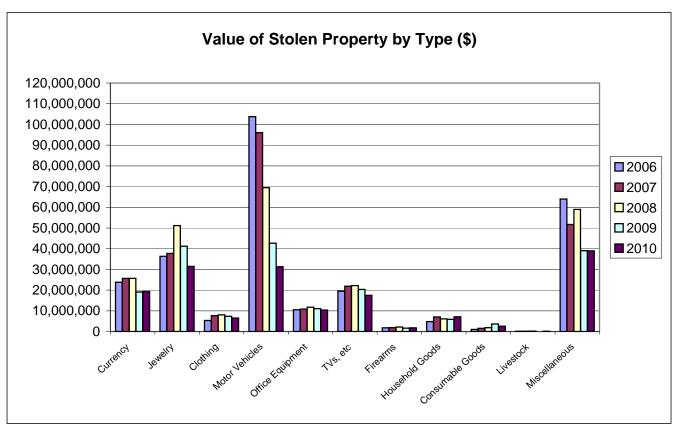
| Property Type                    | 200           | )6           | 200           | )7           | 200           | )8           | 200           | )9           | 201           | 10           |
|----------------------------------|---------------|--------------|---------------|--------------|---------------|--------------|---------------|--------------|---------------|--------------|
|                                  | Stolen        | Recovered    |
| Currency, Notes, Etc             | \$23,821,840  | \$375,953    | \$25,660,607  | \$711,870    | \$25,684,032  | \$273,932    | \$19,061,075  | \$176,895    | \$19,387,844  | \$394,182    |
| Jewelry, Precious Metals         | \$36,323,945  | \$743,181    | \$37,709,125  | \$839,372    | \$51,170,298  | \$1,030,830  | \$41,155,492  | \$1,094,321  | \$31,617,170  | \$869,833    |
| Clothing & Furs                  | \$5,357,122   | \$370,019    | \$7,667,053   | \$505,598    | \$8,054,642   | \$725,908    | \$7,338,382   | \$494,278    | \$6,523,326   | \$423,154    |
| Locally Stolen Motor<br>Vehicles | \$103,765,475 | \$68,828,152 | \$96,077,024  | \$67,354,080 | \$69,428,102  | \$48,688,433 | \$42,650,219  | \$31,603,994 | \$32,066,481  | \$23,456,862 |
| Office Equipment                 | \$10,523,804  | \$219,959    | \$10,813,423  | \$223,271    | \$11,751,030  | \$364,071    | \$11,055,818  | \$336,668    | \$10,534,500  | \$313,006    |
| TVs, Radios, VCRs,<br>Cameras    | \$19,509,654  | \$370,945    | \$21,893,879  | \$678,893    | \$22,141,462  | \$700,511    | \$20,345,173  | \$670,866    | \$17,554,085  | \$569,111    |
| Firearms                         | \$1,747,597   | \$147,781    | \$1,822,133   | \$224,773    | \$2,181,223   | \$302,892    | \$1,649,337   | \$175,920    | \$1,779,876   | \$387,725    |
| Household Goods                  | \$4,820,525   | \$281,580    | \$7,025,257   | \$194,675    | \$6,076,654   | \$259,487    | \$5,842,091   | \$103,180    | \$7,122,878   | \$142,008    |
| Consumable Goods                 | \$1,028,201   | \$124,096    | \$1,511,690   | \$149,119    | \$1,852,380   | \$392,010    | \$3,610,021   | \$251,939    | \$2,567,601   | \$256,256    |
| Livestock                        | \$53,114      | \$60,195     | \$67,244      | \$21,500     | \$158,093     | \$1,149      | \$25,656      | \$10,530     | \$50,683      | \$28,610     |
| Miscellaneous                    | \$63,973,155  | \$4,268,894  | \$51,667,043  | \$3,535,451  | \$58,960,036  | \$3,231,234  | \$38,991,607  | \$2,035,137  | \$39,278,440  | \$2,643,678  |
|                                  |               |              |               | •            |               |              |               |              | •             |              |
| Total                            | \$273,390,786 | \$68,951,806 | \$270,924,432 | \$75,790,756 | \$261,914,477 | \$74,438,602 | \$191,724,871 | \$36,953,728 | \$168,482,884 | \$29,484,425 |

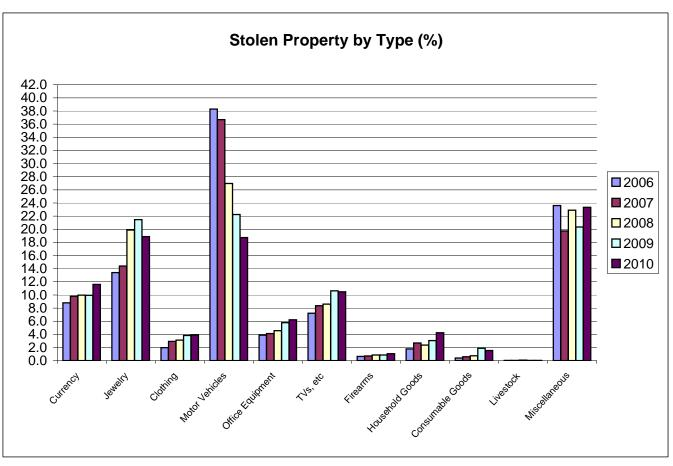
| Property Type         | Boulder PD       | Carlin PD       | Carson SO          | Churchill SO       | Clark Co<br>Schl Dist PD | Douglas SO         | Elko PD            | Elko SO           | Esmeralda<br>SO |
|-----------------------|------------------|-----------------|--------------------|--------------------|--------------------------|--------------------|--------------------|-------------------|-----------------|
| Currency              |                  |                 |                    |                    |                          |                    |                    |                   |                 |
| Stolen                | \$30,823         | \$1,934         | \$85,669           | \$185,190          | \$34,832                 | \$102,694          | \$94,496           | \$240             | \$0             |
| Recovered             | \$0              | \$624           | \$262              | \$108              | \$767                    | \$1,223            | \$75               | \$0               | \$0             |
| % Recovered           | 0.0%             | 32.3%           | 0.3%               | 0.1%               | 2.2%                     | 1.2%               | 0.1%               | 0.0%              | 0.0%            |
| Jewelry               |                  |                 |                    |                    |                          |                    |                    |                   |                 |
| Stolen                | \$12,375         | \$50            | \$384,863          | \$49,543           | \$7,005                  | \$168,906          | \$117,228          | \$30              | \$0             |
| Recovered             | \$300            | \$50            | \$44,272           | \$2,700            | \$1,275                  | \$14,294           | \$5,074            | \$0               | \$0             |
| % Recovered           | 2.4%             |                 | 11.5%              | 5.4%               | 18.2%                    | 8.5%               | 4.3%               | 0.0%              | 0.0%            |
| Clothing              |                  |                 |                    |                    |                          |                    |                    |                   |                 |
| Stolen                | \$150            | \$40            | \$4,297            | \$1,550            | \$3,733                  | \$15,791           | \$8,856            | \$0               | \$0             |
| Recovered             | \$0              | \$40            | \$1,983            | \$0                | \$309                    | \$692              | \$1,378            | \$0               | \$0             |
| % Recovered           | 0.0%             |                 | 46.1%              | 0.0%               | 8.3%                     | 4.4%               | 15.6%              | 0.0%              | 0.0%            |
| Motor Vehicle         |                  |                 |                    |                    |                          |                    |                    |                   |                 |
| Stolen                | \$83,810         | \$0             | \$658,245          | \$212,912          | \$151,400                | \$243,977          | \$372,675          | \$56,100          | \$0             |
| Recovered             | \$35,310         | \$0             | \$249,602          | \$88,955           | \$0                      | \$200,015          | \$325,250          | \$19,100          | \$0             |
| % Recovered           | 42.1%            | •               | 37.9%              | 41.8%              | 0.0%                     | 82.0%              | 87.3%              | 34.0%             | •               |
| Office Equipment      | 42.170           | 0.070           | 07.070             | 41.070             | 0.070                    | 02.070             | 07.070             | 01.070            | 0.070           |
| Stolen                | \$1,717          | \$2,050         | \$88,264           | \$8,293            | \$324,499                | \$547              | \$10,196           | \$0               | \$0             |
| Recovered             | \$0              | \$1,700         | \$3,161            | \$3                | \$28,057                 | \$0                | \$200              | \$0               | \$0             |
| % Recovered           | 0.0%             |                 | 3.6%               | 0.0%               | 8.6%                     | 0.0%               | 2.0%               | 0.0%              | 0.0%            |
| TV, VCR, Camera, Etc. | 0.076            | 02.370          | 3.0 /0             | 0.078              | 0.076                    | 0.078              | 2.078              | 0.078             | 0.078           |
| Stolen                | \$5,482          | \$570           | \$53,225           | \$14,189           | \$111,483                | \$44,279           | \$90,921           | \$3,134           | \$0             |
| Recovered             | \$0              | \$300           | \$1,362            | \$450              | \$3,450                  | \$1,409            | \$7,168            | \$50              | \$0             |
| % Recovered           | 0.0%             | ****            | 2.6%               | 3.2%               | 3.1%                     | 3.2%               | 7.9%               | 1.6%              | * -             |
| Firearm               | 0.070            | 02.070          | 2.070              | 0.270              | 0.170                    | 0.270              | 1.070              | 1.070             | 0.070           |
| Stolen                | \$17,619         | \$879           | \$19,134           | \$21,825           | \$0                      | \$9,190            | \$17,550           | \$1,502           | \$0             |
| Recovered             | \$0              | \$0             | \$1,090            | \$7,218            | \$0                      | \$2,140            | \$3,637            | \$0               | \$0             |
| % Recovered           | 0.0%             |                 | 5.7%               | 33.1%              | 0.0%                     | 23.3%              | 20.7%              | 0.0%              | •               |
| Household Goods       | 0.070            | 0.070           | 0.770              | 00.170             | 0.070                    | 20.070             | 20.770             | 0.070             | 0.070           |
| Stolen                | \$4,200          | \$0             | \$1,958            | \$11,662           | \$0                      | \$44,790           | \$17,330           | \$1               | \$0             |
| Recovered             | \$0              | \$0             | \$250              | \$0                | \$0                      | \$5,651            | \$9,189            | \$0               | \$0             |
| % Recovered           | 0.0%             |                 | ψ <u>2</u> 30      | 0.0%               | 0.0%                     | 12.6%              | 53.0%              | 0.0%              | · ·             |
| Consumable Goods      | 0.070            | 0.070           | 12.070             | 0.070              | 0.070                    | 12.070             | 33.070             | 0.070             | 0.070           |
| Stolen                | \$177            | \$9,546         | \$1,404            | \$4,341            | \$1,147                  | \$7,138            | \$3,213            | \$4               | \$0             |
| Recovered             | \$0              | \$150           | \$461              | \$86               | \$250                    | \$2,313            | \$830              | \$0               | \$0<br>\$0      |
| % Recovered           | 0.0%             | •               | 32.8%              | 2.0%               | 21.8%                    | 32.4%              | 25.8%              | 0.0%              | •               |
| Livestock             | 0.0%             | 1.0%            | 32.6 //            | 2.076              | 21.070                   | 32.4 /             | 23.6%              | 0.076             | 0.0%            |
| Stolen                | \$0              | \$0             | \$295              | \$900              | \$25                     | \$0                | \$300              | \$0               | \$0             |
| Recovered             | \$0<br>\$0       | \$0<br>\$0      | \$295<br>\$40      | \$900              | \$25                     | \$0<br>\$0         | \$300              | \$0<br>\$0        | \$0<br>\$0      |
|                       | · ·              | · ·             |                    |                    |                          | · ·                |                    |                   | •               |
| % Recovered Misc.     | 0.0%             | 0.0%            | 13.6%              | 0.0%               | 0.0%                     | 0.0%               | 0.0%               | 0.0%              | 0.0%            |
|                       | <b>#202 420</b>  | <b>#00.000</b>  | £44C 044           | P454 400           | \$220 052                | \$224 DC2          | <b>#207.020</b>    | <b>640 700</b>    | <b>#</b> 0      |
| Stolen                | \$323,130        | \$20,962        | \$446,844          | \$154,482          | \$328,253                | \$331,863          | \$337,032          | \$12,730          | \$0<br>©0       |
| Recovered % Recovered | \$3,330<br>1.0%  | \$150<br>0.7%   | \$38,087<br>8.5%   | \$25,228<br>16.3%  | \$52,342                 | \$19,688           | \$41,646<br>12.4%  | \$4,602           | \$0<br>0.0%     |
| TOTALS                | 1.0%             | 0.7%            | 0.5%               | 10.3%              | 15.9%                    | 5.9%               | 12.4%              | 36.2%             | 0.0%            |
| Stolen                | \$479,483        | \$36,031        | \$1,744,198        | \$664,997          | \$962,377                | \$969,175          | \$1,069,797        | \$73,741          | \$0             |
|                       |                  |                 |                    | \$664,887          |                          |                    |                    |                   | · ·             |
| Recovered % Recovered | \$38,940<br>8.1% | \$3,014<br>8.4% | \$340,570<br>19.5% | \$124,748<br>18.8% | \$86,450<br>9.0%         | \$247,425<br>25.5% | \$394,447<br>36.9% | \$23,752<br>32.2% | \$0<br>0.0%     |
| /o INECOVETEU         | 8.1%             | ŏ.4%            | 19.5%              | 18.8%              | 9.0%                     | ∠5.5%              | 30.9%              | 32.2%             | 0.0%            |

| Property Type         | Eureka SO      | Fallon PD      | Henderson<br>PD  | Humboldt<br>SO | Lander SO       | LV Metro PD      | Lincoln SO | Lovelock PD | Lyon SO          |
|-----------------------|----------------|----------------|------------------|----------------|-----------------|------------------|------------|-------------|------------------|
| Currency              |                |                |                  |                |                 |                  |            |             |                  |
| Stolen                | \$11           | \$1,773        | \$2,420,491      | \$17,521       | \$5,170         | \$13,670,753     | \$52       | \$385       | \$155,182        |
| Recovered             | \$10           | \$0            | \$15,345         | \$5,902        | \$20            | \$91,698         | \$0        | \$0         | \$1,185          |
| % Recovered           | 90.9%          | 0.0%           | 0.6%             | 33.7%          | 0.4%            | 0.7%             | 0.0%       | 0.0%        | 0.8%             |
| Jewelry               |                |                |                  |                |                 |                  |            |             |                  |
| Stolen                | \$0            | \$8,298        | \$2,868,593      | \$6,220        | \$8,200         | \$23,069,026     | \$0        | \$0         | \$224,845        |
| Recovered             | \$0            | \$39           | \$147,651        | \$0            | \$1,600         | \$490,319        | \$0        | \$0         | \$15,530         |
| % Recovered           | 0.0%           |                | 5.1%             | 0.0%           | 19.5%           | 2.1%             | 0.0%       | 0.0%        | 6.9%             |
| Clothing              |                |                |                  |                |                 |                  |            |             |                  |
| Stolen                | \$120          | \$1,631        | \$583,956        | \$200          | \$65            | \$5,069,872      | \$0        | \$0         | \$1,544          |
| Recovered             | \$70           | \$99           | \$55,073         | \$200          | \$0             | \$291,216        | \$0        | \$0         | \$1,160          |
| % Recovered           | 58.3%          |                | 9.4%             | 100.0%         | 0.0%            | 5.7%             | 0.0%       | 0.0%        | 75.1%            |
| Motor Vehicle         | 00.070         | 0.170          | 0.170            | 100.070        | 0.070           | 0 70             | 0.070      | 0.070       | 101170           |
| Stolen                | \$250          | \$5,500        | \$6,159,102      | \$24,900       | \$57,250        | \$8,788,972      | \$1,500    | \$19,500    | \$345,683        |
| Recovered             | \$250          | \$6,700        | \$4,439,300      | \$21,400       | \$23,050        | \$6,878,026      | \$22,500   | \$0         | \$161,654        |
| % Recovered           | 100.0%         |                | 72.1%            | 85.9%          | 40.3%           | 78.3%            | 1500.0%    | 0.0%        | 46.8%            |
| Office Equipment      | 100.070        | 121.076        | 72.170           | 00.070         | 40.376          | 70.576           | 1300.078   | 0.078       | 40.070           |
| Stolen                | \$1,899        | \$246          | \$681,365        | \$400          | \$7,808         | \$7,312,659      | \$2,000    | \$40        | \$13.123         |
| Recovered             | \$1,150        | \$240          | \$28,322         | \$400          | \$3,082         | \$163,113        | \$2,000    | \$0         | \$996            |
| % Recovered           |                | •              |                  |                |                 |                  |            | •           |                  |
| TV, VCR, Camera, Etc. | 60.6%          | 0.0%           | 4.2%             | 0.0%           | 39.5%           | 2.2%             | 0.0%       | 0.0%        | 7.6%             |
| Stolen                | \$695          | <b>#C 000</b>  | £4.470.00E       | <b>C4 C40</b>  | £4.000          | £44 400 E70      | ¢o.        | £4.000      | <b>COE 4 000</b> |
| Recovered             | · ·            | \$6,286        | \$1,179,605      | \$4,640        | \$4,999         | \$11,433,573     | \$0<br>©0  | \$1,800     | \$254,906        |
|                       | \$130          | \$0            | \$73,857         | \$650          | \$1,450         | \$291,799        | \$0        | \$0         | \$3,895          |
| % Recovered Firearm   | 18.7%          | 0.0%           | 6.3%             | 14.0%          | 29.0%           | 2.6%             | 0.0%       | 0.0%        | 1.5%             |
|                       | <b>#</b> 5.075 | <b>#</b> 0.040 | <b>#</b> 400.005 | ØF 450         | <b>#</b> 44.400 | <b>#</b> 005 004 | #000       | Φ0          | 000.004          |
| Stolen                | \$5,675        | \$3,940        | \$129,805        | \$5,450        | \$14,468        | \$965,294        | \$800      | \$0         | \$30,284         |
| Recovered             | \$1,450        | \$0            | \$33,394         | \$3,250        | \$10,604        | \$287,122        | \$0        | \$5         | \$3,634          |
| % Recovered           | 25.6%          | 0.0%           | 25.7%            | 59.6%          | 73.3%           | 29.7%            | 0.0%       | 0.0%        | 12.0%            |
| Household Goods       |                | _              |                  |                |                 |                  |            |             |                  |
| Stolen                | \$12,250       | \$9,140        | \$722,262        | \$2,500        | \$29            | \$4,648,317      | \$72       | \$0         | \$39,419         |
| Recovered             | \$0            | \$5            | \$17,182         | \$2,000        | \$0             | \$57,936         | \$232      | \$0         | \$507            |
| % Recovered           | 0.0%           | 0.1%           | 2.4%             | 80.0%          | 0.0%            | 1.2%             | 322.2%     | 0.0%        | 1.3%             |
| Consumable Goods      |                |                |                  |                |                 |                  |            |             |                  |
| Stolen                | \$31           | \$1,466        | \$125,177        | \$1,594        | \$1,925         | \$1,232,298      | \$20       | \$397       | \$14,691         |
| Recovered             | \$1            | \$37           | \$14,570         | \$47           | \$34            | \$154,676        | \$0        | \$96        | \$1,473          |
| % Recovered           | 3.2%           | 2.5%           | 11.6%            | 2.9%           | 1.8%            | 12.6%            | 0.0%       | 24.2%       | 10.0%            |
| Livestock             |                |                |                  |                |                 |                  |            |             |                  |
| Stolen                | \$0            | \$0            | \$15,819         | \$0            | \$0             | \$10,001         | \$0        | \$0         | \$2,500          |
| Recovered             | \$0            | \$0            | \$5,000          | \$0            | \$0             | \$10,000         | \$0        | \$0         | \$2,500          |
| % Recovered           | 0.0%           | 0.0%           | 31.6%            | 0.0%           | 0.0%            | 100.0%           | 0.0%       | 0.0%        | 100.0%           |
| Misc.                 |                |                |                  |                |                 |                  |            |             |                  |
| Stolen                | \$10,522       | \$52,153       | \$5,797,042      | \$104,958      | \$428,325       | \$20,087,189     | \$10,829   | \$4,715     | \$607,766        |
| Recovered             | \$550          | \$7,691        | \$382,019        | \$100          | \$395,614       | \$898,034        | \$1,875    | \$0         | \$40,618         |
| % Recovered           | 5.2%           | 14.7%          | 6.6%             | 0.1%           | 92.4%           | 4.5%             | 17.3%      | 0.0%        | 6.7%             |
| TOTALS                |                |                |                  |                |                 |                  |            |             |                  |
| Stolen                | \$31,453       | \$90,433       | \$20,683,217     | \$168,383      | \$528,239       | \$96,287,954     | \$15,273   | \$26,837    | \$1,689,943      |
| Recovered             | \$3,611        | \$14,571       | \$5,211,713      | \$33,549       | \$435,454       | \$9,613,939      | \$24,607   | \$101       | \$233,152        |
| % Recovered           | 11.5%          |                | 25.2%            | 19.9%          | 82.4%           | 10.0%            | 161.1%     | 0.4%        | 13.8%            |

| Property Type         | Mesquite<br>PD | Mineral SO     | NLVPD            | Nye SO         | Pershing<br>SO | Reno PD      | Sparks PD      | Storey SO        | Taxicab   | TMCC PD  | UNLV PD      |
|-----------------------|----------------|----------------|------------------|----------------|----------------|--------------|----------------|------------------|-----------|----------|--------------|
| Currency              |                |                |                  |                |                |              |                |                  |           |          |              |
| Stolen                | \$29,614       | \$170,145      | \$645,986        | \$237,864      | \$1,750        | \$954,859    | \$300,640      | \$2,793          | \$21,144  | \$82     | \$11,130     |
| Recovered             | \$1            | \$149,401      | \$5,815          | \$82,573       | \$698          | \$28,169     | \$6,443        | \$0              | \$0       | \$0      | \$2          |
| % Recovered           | 0.0%           | 87.8%          | 0.9%             | 34.7%          | 39.9%          | 3.0%         | 2.1%           | 0.0%             | 0.0%      | 0.0%     | 0.0%         |
| Jewelry               |                |                |                  |                |                |              |                |                  |           |          |              |
| Stolen                | \$38,491       | \$7,945        | \$1,859,190      | \$222,509      | \$0            | \$1,466,100  | \$412,313      | \$108,371        | \$16,650  | \$0      | \$22,062     |
| Recovered             | \$1,504        | \$4,495        | \$35,422         | \$10,212       | \$0            | \$33,981     | \$27,860       | \$0              | \$0       | \$0      | \$0          |
| % Recovered           | 3.9%           | 56.6%          | 1.9%             | 4.6%           | 0.0%           | 2.3%         | 6.8%           | 0.0%             | 0.0%      | 0.0%     | 0.0%         |
| Clothing              |                |                |                  |                |                |              |                |                  |           |          |              |
| Stolen                | \$4,263        | \$0            | \$368,330        | \$22,284       | \$80           | \$282,894    | \$79,358       | \$390            | \$9,695   | \$190    | \$4,393      |
| Recovered             | \$483          | \$0            | \$14,642         | \$862          | \$0            | \$35,506     | \$17,450       | \$390            | \$0       | \$0      | \$90         |
| % Recovered           | 11.3%          | 0.0%           | 4.0%             | 3.9%           | 0.0%           | 12.6%        | 22.0%          | 100.0%           | 0.0%      | 0.0%     | 2.0%         |
| Motor Vehicle         | 11.070         | 0.070          |                  | 0.070          | 0.070          | .2.070       | 22.070         | 100.070          | 0.070     | 0.070    | 2.070        |
| Stolen                | \$47,000       | \$2,500        | \$6,528,875      | \$598,570      | \$12,800       | \$3,810,012  | \$1,795,065    | \$254,000        | \$0       | \$0      | \$65,875     |
| Recovered             | \$41,945       | \$0            | \$5,149,832      | \$307,400      | \$0            | \$3,007,917  | \$1,407,631    | \$252,500        | \$0       | \$0      | \$39,275     |
| % Recovered           | 89.2%          | 0.0%           | 78.9%            | 51.4%          | 0.0%           | 78.9%        | 78.4%          | 99.4%            | 0.0%      | 0.0%     | 59.6%        |
| Office Equipment      | 09.276         | 0.076          | 70.970           | 31.470         | 0.076          | 70.976       | 70.470         | 33.476           | 0.076     | 0.078    | 33.076       |
| Stolen                | \$750          | \$4,900        | \$301,984        | \$297,911      | \$0            | \$929,940    | \$161,522      | \$2,505          | \$0       | \$4,600  | \$909        |
| Recovered             | \$750          | \$4,900        | \$9,387          | \$15,300       | \$0<br>\$0     | \$25,359     | \$21,567       | \$2,505<br>\$155 | \$0       | \$4,000  | \$909<br>\$0 |
| % Recovered           | 0.0%           | 100.0%         | 3.1%             | 5.1%           | 0.0%           | 2.7%         | 13.4%          | 6.2%             | 0.0%      | 0.0%     | 0.0%         |
| TV, VCR, Camera, Etc. | 0.076          | 100.0%         | 3.170            | 5.176          | 0.076          | 2.1 /0       | 13.476         | 0.276            | 0.0%      | 0.076    | 0.076        |
| Stolen                | \$11,070       | \$1,213        | \$2,242,899      | \$254,414      | \$600          | \$836,824    | \$395,527      | \$11,563         | \$60,002  | \$529    | \$201,127    |
| Recovered             | \$11,070       |                |                  |                | \$600<br>\$0   |              |                |                  |           | \$529    | \$36,714     |
|                       |                | \$315          | \$35,793         | \$12,195       | •              | \$14,627     | \$67,015       | \$0              | \$0       |          |              |
| % Recovered           | 2.2%           | 26.0%          | 1.6%             | 4.8%           | 0.0%           | 1.7%         | 16.9%          | 0.0%             | 0.0%      | 0.0%     | 18.3%        |
| Firearm               | 040.447        | <b>#</b> 4.400 | <b>#</b> 400 500 | <b>#05.550</b> | 0050           | 04.47.004    | <b>#04</b> 400 | <b>#</b> 000     | ••        | 0.0      | Φ0           |
| Stolen                | \$12,447       | \$1,100        | \$123,503        | \$85,553       | \$250          | \$147,901    | \$91,436       | \$300            | \$0       | \$0      | \$0          |
| Recovered             | \$1,559        | \$1,100        | \$4,250          | \$3,536        | \$300          | \$2,678      | \$13,204       | \$0              | \$0       | \$0      | \$0          |
| % Recovered           | 12.5%          | 100.0%         | 3.4%             | 4.1%           | 120.0%         | 1.8%         | 14.4%          | 0.0%             | 0.0%      | 0.0%     | 0.0%         |
| Household Goods       |                |                |                  |                |                |              | _              |                  |           |          |              |
| Stolen                | \$9,201        | \$0            | \$534,106        | \$417,638      | \$0            | \$130,697    | \$358,146      | \$0              | \$0       | \$0      | \$0          |
| Recovered             | \$93           | \$0            | \$5,214          | \$8,375        | \$0            | \$767        | \$18,056       | \$0              | \$0       | \$0      | \$0          |
| % Recovered           | 1.0%           | 0.0%           | 1.0%             | 2.0%           | 0.0%           | 0.6%         | 5.0%           | 0.0%             | 0.0%      | 0.0%     | 0.0%         |
| Consumable Goods      |                |                |                  |                |                |              |                |                  |           |          |              |
| Stolen                | \$922          | \$88           | \$1,052,045      | \$27,917       | \$0            | \$28,564     | \$31,597       | \$303            | \$0       | \$278    | \$345        |
| Recovered             | \$518          | \$78           | \$59,756         | \$1,812        | \$0            | \$10,411     | \$6,673        | \$0              | \$0       | \$0      | \$3          |
| % Recovered           | 56.2%          | 88.6%          | 5.7%             | 6.5%           | 0.0%           | 36.4%        | 21.1%          | 0.0%             | 0.0%      | 0.0%     | 0.9%         |
| Livestock             |                |                |                  |                |                |              |                |                  |           |          |              |
| Stolen                | \$0            | \$0            | \$1,000          | \$8,845        | \$7,398        | \$3,000      | \$0            | \$0              | \$0       | \$0      | \$0          |
| Recovered             | \$0            | \$0            | \$0              | \$8,070        | \$0            | \$3,000      | \$0            | \$0              | \$0       | \$0      | \$0          |
| % Recovered           | 0.0%           | 0.0%           | 0.0%             | 91.2%          | 0.0%           | 100.0%       | 0.0%           | 0.0%             | 0.0%      | 0.0%     | 0.0%         |
| Misc.                 |                |                |                  |                |                |              |                |                  |           |          |              |
| Stolen                | \$110,032      | \$5,860        | \$4,719,383      | \$429,221      | \$10,068       | \$2,695,341  | \$735,738      | \$136,513        | \$7,609   | \$4,679  | \$81,834     |
| Recovered             | \$27,473       | \$2,730        | \$194,763        | \$7,014        | \$100          | \$221,087    | \$188,766      | \$2,610          | \$0       | \$448    | \$33,927     |
| % Recovered           | 25.0%          | 46.6%          | 4.1%             | 1.6%           | 1.0%           | 8.2%         | 25.7%          | 1.9%             | 0.0%      | 9.6%     | 41.5%        |
| TOTALS                |                |                |                  |                |                |              |                |                  |           |          |              |
| Stolen                | \$263,790      | \$193,751      | \$18,377,301     | \$2,602,726    | \$32,946       | \$11,286,132 | \$4,361,342    | \$516,738        | \$115,100 | \$10,358 | \$387,675    |
| Recovered             | \$73,816       | \$163,019      | \$5,514,874      | \$457,349      | \$1,098        | \$3,383,502  | \$1,774,665    | \$255,655        | \$0       | \$448    | \$110,011    |
| % Recovered           | 28.0%          | 84.1%          | 30.0%            | 17.6%          | 3.3%           | 30.0%        | 40.7%          | 49.5%            | 0.0%      | 4.3%     | 28.4%        |

| Property Type         | UNR PD        | Washoe SO   | Washoe<br>Schools PD | Wendover<br>PD | White Pine<br>SO | Winnemucca<br>PD | Yerington<br>PD | Total By<br>Property |
|-----------------------|---------------|-------------|----------------------|----------------|------------------|------------------|-----------------|----------------------|
| Currency              |               |             |                      |                |                  |                  |                 |                      |
| Stolen                | \$3,083       | \$107,392   | \$1,697              | \$22,544       | \$19,302         | \$14,466         | \$3,247         | \$19,354,954         |
| Recovered             | \$0           | \$19        | \$152                | \$3,197        | \$490            | \$0              | \$0             | \$394,179            |
| % Recovered           | 0.0%          | 0.0%        | 9.0%                 | 14.2%          | 2.5%             | 0.0%             | 0.0%            | 2.0%                 |
| Jewelry               |               |             |                      |                |                  |                  |                 |                      |
| Stolen                | \$6,895       | \$347,722   | \$0                  | \$19,260       | \$3,694          | \$19,400         | \$9,380         | \$31,485,164         |
| Recovered             | \$0           | \$300       | \$0                  | \$0            | \$0              | \$0              | \$0             | \$836,878            |
| % Recovered           | 0.0%          | 0.1%        | 0.0%                 | 0.0%           | 0.0%             | 0.0%             | 0.0%            | 2.7%                 |
| Clothing              |               |             |                      |                |                  |                  |                 |                      |
| Stolen                | \$1,295       | \$23,935    | \$930                | \$327          | \$1,022          | \$15,140         | \$0             | \$6,506,331          |
| Recovered             | \$0           | \$280       | \$0                  | \$51           | \$602            | \$140            | \$0             | \$422,716            |
| % Recovered           | 0.0%          | 1.2%        | 0.0%                 | 15.6%          | 58.9%            | 0.9%             | 0.0%            | 6.5%                 |
| Motor Vehicle         |               |             |                      |                |                  |                  | 0.070           |                      |
| Stolen                | \$51,650      | \$716,971   | \$0                  | \$64,000       | \$64,780         | \$60,440         | \$18,100        | \$31,272,414         |
| Recovered             | \$28,000      | \$361,653   | \$0                  | \$4,000        | \$25,480         | \$12,100         | \$18,100        | \$23,126,945         |
| % Recovered           | 54.2%         | 50.4%       | 0.0%                 | 6.3%           | 39.3%            | 20.0%            | 100.0%          | 74.0%                |
| Office Equipment      | 04.270        | 00.170      | 0.070                | 0.070          | 00.070           | 20.070           | 100.070         | 74.070               |
| Stolen                | \$33.689      | \$158.980   | \$14,035             | \$450          | \$0              | \$3.915          | \$3.555         | \$10,374,751         |
| Recovered             | \$1,000       | \$130,980   | \$1,300              | \$0            | \$0              | \$0,913          | \$0,555         | \$308,752            |
| % Recovered           | 3.0%          | 0.0%        | 9.3%                 | 0.0%           | 0.0%             | 0.0%             | 0.0%            | 3.0%                 |
| TV, VCR, Camera, Etc. | 3.076         | 0.076       | 9.376                | 0.076          | 0.0%             | 0.0 %            | 0.0%            | 3.0 %                |
| Stolen                | \$8,507       | \$149,936   | \$39,611             | \$13,482       | \$14,732         | \$17,075         | \$0             | \$17,468,898         |
| Recovered             | ψο,307<br>\$0 | \$225       | \$9,343              | \$15,462       | \$1,005          | \$1,300          | \$0             | \$564,892            |
| % Recovered           | 0.0%          | 0.2%        | 23.6%                | 1.1%           | 6.8%             | 7.6%             | 0.0%            | 3.2%                 |
| Firearm               | 0.070         | 0.270       | 23.070               | 1.170          | 0.070            | 7.070            | 0.070           | 3.270                |
| Stolen                | \$0           | \$53,211    | \$0                  | \$0            | \$7,665          | \$950            | \$0             | \$1,767,731          |
| Recovered             | \$0           | \$3,103     | \$0                  | \$0            | \$4,001          | \$450            | \$0             | \$387,725            |
| % Recovered           | 0.0%          | 5.8%        | 0.0%                 | 0.0%           | 52.2%            | 47.4%            | 0.0%            | 21.9%                |
| Household Goods       | 0.0%          | 5.676       | 0.0%                 | 0.0%           | 52.2 /6          | 47.470           | 0.0 %           | 21.970               |
| Stolen                | \$2,070       | \$106,129   | \$5,211              | \$2,758        | \$9,487          | \$727            | \$0             | \$7,090,100          |
| Recovered             | \$2,070       | \$9,125     | \$891                | \$2,756        | \$6,010          | \$121<br>\$27    | \$0<br>\$0      | \$141,512            |
| % Recovered           | 0.0%          |             | په مون<br>17.1%      | پر<br>0.1%     |                  | 3.7%             | φυ<br>0.0%      | · ·                  |
| Consumable Goods      | 0.0%          | 8.6%        | 17.170               | 0.1%           | 63.3%            | 3.1%             | 0.0%            | 2.0%                 |
| Stolen                | <b>C</b> O    | <b>C</b> 40 | <b>#</b> 2 202       | <b>\$00</b>    | Ф <b>7</b> 000   | <b>#4.00</b> F   | <b>C</b> 7      | ΦΩ ΕΕΩ ΩΩΩ           |
| Recovered             | \$0           | \$640       | \$3,303              | \$89           | \$7,026          | \$1,335          | \$67            | \$2,559,088          |
|                       | \$0           | \$16        | \$57                 | \$4            | \$60             | \$865            | \$0             | \$255,277            |
| % Recovered Livestock | 0.0%          | 2.5%        | 1.7%                 | 4.5%           | 0.9%             | 64.8%            | 0.0%            | 10.0%                |
|                       | •             | •           | •                    |                | •                | •                |                 | 4=0.000              |
| Stolen                | \$0           | \$0         | \$0                  | \$600          | \$0              | \$0              | \$0             | \$50,683             |
| Recovered             | \$0           | \$0         | \$0                  | \$0            | \$0              | \$0              | \$0             | \$28,610             |
| % Recovered           | 0.0%          | 0.0%        | 0.0%                 | 0.0%           | 0.0%             | 0.0%             | 0.0%            | 56.4%                |
| Misc.                 | 00            |             |                      | <b>A a</b> ·   | <b>A</b>         | <b>*</b>         | 0.1             | 000 5                |
| Stolen                | \$92,778      | \$620,827   | \$7,925              | \$94,228       | \$22,505         | \$86,972         | \$10,026        | \$38,930,334         |
| Recovered             | \$8,069       | \$25,642    | \$1,545              | \$3,117        | \$882            | \$3,505          | \$1,733         | \$2,634,985          |
| % Recovered           | 8.7%          | 4.1%        | 19.5%                | 3.3%           | 3.9%             | 4.0%             | 17.3%           | 6.8%                 |
| TOTALS                |               | _           |                      |                |                  |                  |                 | _                    |
| Stolen                | \$199,967     | \$2,285,743 | \$72,712             | \$217,738      | \$150,213        | \$220,420        | \$44,375        | \$166,860,448        |
| Recovered             | \$37,069      | \$400,363   | \$13,288             | \$10,521       | \$38,530         | \$18,387         | \$19,833        | \$29,102,471         |
| % Recovered           | 18.5%         | 17.5%       | 18.3%                | 4.8%           | 25.7%            | 8.3%             | 44.7%           | 17.4%                |





# LAW ENFORCEMENT PERSONNEL

## SILVERBOW Nye County



Silver discoveries in 1904 and 1905 led to Silver Bow's population of more than 300 people. A town was platted in early 1905, a post office opened, a stage line to Tonopah was created, and the town took on an air of permanence. By the fall of 1905, the town had grocery stores, saloons, and a few general merchandise stores. In the Silver Bow district, silver was clearly dominant over gold. Some claims had as much as twenty times of silver as they had of gold. However, in 1906 Silver Bow began a quick downhill slide. Most of the mines had panned out and only the larger ones remained open. By the next year, only about thirty people remained in the district. By the end of 1908, the district had been abandoned. There were several attempts to revitalize the town up to 1929 but all proved unsuccessful. The remains of Silver Bow are not very extensive. A few wood cabins still stand along with some stone ruins and mill foundations.



### **ENFORCEMENT PERSONNEL EMPLOYMENT DATA**

2010

The Uniform Crime Reporting Program in Nevada compiles information on enforcement personnel statewide as of October 31, 2010. Included are the total number of sworn and civilian support personnel with each agency broken out by gender. Also provided in this section are ratios of police to population.

A wide variety of factors unique to different jurisdictions affect the number of employees utilized by various law enforcement agencies to enable them to fulfill their service requirements. Because of this, persons attempting to make comparisons of population/enforcement personnel ratios between agencies/jurisdictions should do so cautiously. The State of Nevada, especially, with highly transient and seasonal population variations, has enforcement requirements which differ from many other jurisdictions.

Usage of the term "full-time sworn", when referring to enforcement personnel, does not necessarily mean they are engaged in what the public generally perceives as "regular" police duties, such as investigations, patrol, deterrence, etc. The number of personnel available for "regular" duties is affected by regulatory, correctional, administrative and special assignments. Consideration of in-house duties and responsibilities should temper comparisons of agencies.

### **Sworn Personnel**

- During 2010, there were 4,272 full-time sworn municipal personnel in Nevada, providing 1.82 officers per 1,000 residents for urban population areas.
- There were 1,045 full-time sworn deputies employed by Nevada's 15 sheriff's departments in 2010, and 535 troopers with the Nevada Highway Patrol. The ratio of enforcement personnel for every 1,000 population in the rural areas was 4.08.
- Statewide, there were 5,852 full-time sworn law enforcement officers in 2010. This represents an overall ratio of 2.14 officers per 1,000 Nevada residents.
- Nationally in 2009, the latest full year of data available, a total of 14,614 city, county and state
   police agencies employed 706,886 full-time officers and 314,570 civilians, who provided services to more than 289 million inhabitants.
- Regionally, the highest ratios of sworn officers to population in 2009 remained in the Northeast states, where there were 2.7 per 1,000 inhabitants. The South had a rate of 2.6, the Midwest had 2.2 and the West had the lowest ratio of 1.7.
- The national rate of full time law enforcement employees (sworn and civilian) per 1,000 inhabitants was 3.0 in 2009, down from 2.48 in 2008.

### **Civilian Personnel**

- Municipal police departments in Nevada in 2010 employed a total of 3,082 full-time civilians.
- Sheriff's departments statewide maintained 491 full-time civilian employees in 2010. The Nevada Highway Patrol employed a total of 408.
- The total number of full-time civilian support personnel employed statewide in 2010 was 3,981.

<sup>\*</sup>The criminal statistics within this publication are only those criminal statistics reported to the Uniform Crime Reporting Program by the participating law enforcement agencies.

| No                    | evada Full- | time Enfo   | cement | Employe | es As of C  | October 3 | 1, 2010 |             |       |
|-----------------------|-------------|-------------|--------|---------|-------------|-----------|---------|-------------|-------|
| Agency                | Swo         | orn Employe | es     | Civ     | ilian Emplo | yees      | То      | tal Employe | ees   |
|                       | Male        | Female      | Total  | Male    | Female      | Total     | Male    | Female      | Total |
| Boulder City PD       | 28          | 4           | 32     | 3       | 10          | 13        | 31      | 14          | 45    |
| Carlin PD             | 6           | 0           | 6      | 0       | 1           | 1         | 6       | 1           | 7     |
| Carson City SO        | 85          | 6           | 91     | 7       | 33          | 40        | 92      | 39          | 131   |
| Churchill SO          | 37          | 3           | 40     | 0       | 8           | 8         | 37      | 11          | 48    |
| Clark Co School PD    | 151         | 11          | 162    | 14      | 24          | 38        | 165     | 35          | 200   |
| Douglas SO            | 97          | 9           | 106    | 2       | 11          | 13        | 99      | 20          | 119   |
| Elko SO               | 47          | 6           | 53     | 3       | 13          | 16        | 50      | 19          | 69    |
| Elko PD               | 38          | 1           | 39     | 0       | 4           | 4         | 38      | 5           | 43    |
| Esmeralda SO          | 11          | 1           | 12     | 0       | 4           | 4         | 11      | 5           | 16    |
| Eureka SO             | 11          | 3           | 14     | 0       | 5           | 5         | 11      | 8           | 19    |
| Fallon PD             | 22          | 0           | 22     | 2       | 12          | 14        | 24      | 12          | 36    |
| Henderson PD          | 315         | 31          | 346    | 76      | 128         | 204       | 391     | 159         | 550   |
| Humboldt SO           | 31          | 5           | 36     | 1       | 12          | 13        | 32      | 17          | 49    |
| Lander SO             | 18          | 1           | 19     | 0       | 12          | 12        | 18      | 13          | 31    |
| Las Vegas Fire Dept   | 10          | 3           | 13     | 0       | 1           | 1         | 10      | 4           | 14    |
| Las Vegas Metro PD    | 2,452       | 244         | 2,696  | 980     | 1,454       | 2,434     | 3,432   | 1,698       | 5,130 |
| Lincoln SO            | 26          | 1           | 27     | 2       | 3           | 5         | 28      | 4           | 32    |
| Lovelock PD           | 6           | 0           | 6      | 0       | 1           | 1         | 6       | 1           | 7     |
| Lyon SO               | 65          | 8           | 73     | 5       | 23          | 28        | 70      | 31          | 101   |
| Mesquite PD           | 30          | 2           | 32     | 14      | 9           | 23        | 44      | 11          | 55    |
| Mineral SO            | 18          | 1           | 19     | 0       | 6           | 6         | 18      | 7           | 25    |
| Nevada Highway Patrol | 470         | 65          | 535    | 122     | 286         | 408       | 592     | 351         | 943   |
| North Las Vegas PD    | 275         | 33          | 308    | 42      | 118         | 160       | 317     | 151         | 468   |
| Nye SO                | 88          | 13          | 101    | 4       | 36          | 40        | 92      | 49          | 141   |
| Pershing SO           | 12          | 0           | 12     | 2       | 5           | 7         | 14      | 5           | 19    |
| Reno PD               | 297         | 26          | 323    | 11      | 58          | 69        | 308     | 84          | 392   |
| Sparks PD             | 97          | 11          | 108    | 2       | 40          | 42        | 99      | 51          | 150   |
| Storey SO             | 19          | 2           | 21     | 0       | 2           | 2         | 19      | 4           | 23    |
| Taxicab               | 24          | 3           | 27     | 13      | 15          | 28        | 37      | 18          | 55    |
| TMCC PD               | 5           | 0           | 5      | 2       | 3           | 5         | 7       | 3           | 10    |
| UNLV PD               | 30          | 5           | 35     | 10      | 10          | 20        | 40      | 15          | 55    |
| UNR PD                | 18          | 2           | 20     | 1       | 5           | 6         | 19      | 7           | 26    |
| Washoe School PD      | 29          | 8           | 37     | 0       | 4           | 4         | 29      | 12          | 41    |
| Washoe SO             | 346         | 71          | 417    | 108     | 179         | 287       | 454     | 250         | 704   |
| West Wendover PD      | 11          | 2           | 13     | 2       | 6           | 8         | 13      | 8           | 21    |
| White Pine SO         | 24          | 1           | 25     | 1       | 6           | 7         | 25      | 7           | 32    |
| Winnemucca PD         | 15          | 0           | 15     | 0       | 3           | 3         | 15      | 3           | 18    |
| Yerington PD          | 6           | 0           | 6      | 0       | 1           | 1         | 6       | 1           | 7     |
| Total                 | 5,270       | 582         | 5,852  | 1,429   | 2,551       | 3,980     | 6,699   | 3,133       | 9,832 |

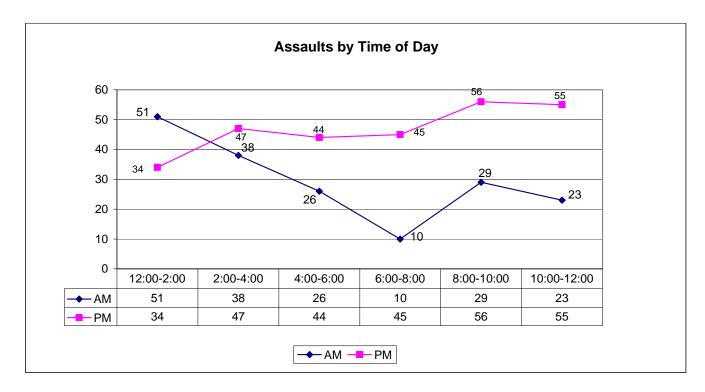
<sup>\*</sup>The criminal statistics within this publication are only those criminal statistics reported to the Uniform Crime Reporting Program by the participating law enforcement agencies.

### ASSAULTS ON LAW ENFORCEMENT PERSONNEL

Nevada UCR compiles detailed monthly data regarding the problem of assaults on law enforcement personnel. The following displays more noticeable points on this issue.

#### Facts - 2010 Assaults

- In 2010 there was a total of 458 assaults on law enforcement personnel in Nevada, compared to 666 in 2009.
- -- The ratio of assaults per 100 officers was 8.26 (12.00 in 2009).
- -- The greatest number of officer assaults occurred while responding to domestic and other disturbance calls--188 or 41.04% of the total. (234 or 35.1% in 2009).
- Most assaults on officers involved the use of hands, fists, feet, etc., accounting for 325 incidents or 70.96% (536 80.4% in 2009).
- Personal injury to officers occurred in 97 (21%) of the 458 incidents, while 361 (79%) escaped injury.
- 25.3% or 116 of the assaults were aimed at officers who were alone, while 343 (74.89%) involved assisted personnel.
- -- The time period during which the most assaults occurred was between 8:00 p.m. and 10:00 p.m with 56 (12.22%).
- -- Law enforcement cleared 426 (93.01%) of all assaults on personnel.



<sup>\*</sup>The criminal statistics within this publication are only those criminal statistics reported to the Uniform Crime Reporting Program by the participating law enforcement agencies.

## Officer Assaults by Activity/Weapon/Assignment - 2010

| Activity Type                                   | Total<br>Assaults | Number<br>Cleared | Firearm | Knife/Cutting<br>Device | Other<br>Dangerous<br>Weapon | Hands,<br>Fists, Feet,<br>Etc. | 2-Officer<br>Vehicle | 1-Officer<br>Vehicle-<br>Alone | 1-Officer<br>Vehicle-<br>Assisted | Det./Spec/<br>AssignAlone | Det./Spec/<br>Assign<br>Assisted | Other-<br>Alone | Other-<br>Assisted |
|---|-------------------|-------------------|---------|-------------------------|------------------------------|--------------------------------|----------------------|--------------------------------|-----------------------------------|---------------------------|----------------------------------|-----------------|--------------------|
|   |                   |                   |         |                         |                              |                                |                      |                                |                                   |                           |                                  |                 |                    |
| Domestic/Other Disturbance                      | 188               | 181               | 31      | 5                       | 20                           | 132                            | 66                   | 42                             | 41                                | 0                         | 10                               | 9               | 20                 |
| Burglary in Progress                            | 12                | 12                | 2       | 0                       | 8                            | 2                              | 2                    | 1                              | 7                                 | 0                         | 2                                | 0               | 0                  |
| Robbery in Progress                             | 4                 | 4                 | 4       | 0                       | 0                            | 0                              | 0                    | 0                              | 3                                 | 0                         | 1                                | 0               | 0                  |
| Attempting other Arrest                         | 47                | 45                | 1       | 0                       | 6                            | 40                             | 9                    | 8                              | 13                                | 0                         | 4                                | 1               | 12                 |
| Civil Disorder                                  | 1                 | 1                 | 0       | 0                       | 0                            | 1                              | 0                    | 0                              | 0                                 | 0                         | 0                                | 1               | 0                  |
| Handling Prisoner                               | 58                | 53                | 0       | 0                       | 3                            | 55                             | 10                   | 7                              | 34                                | 0                         | 1                                | 0               | 6                  |
| Investigate Suspicious<br>Persons/Circumstances | 49                | 43                | 1       | 0                       | 8                            | 40                             | 14                   | 12                             | 17                                | 0                         | 1                                | 3               | 2                  |
| Ambush-No Warning                               | 1                 | 1                 | 0       | 0                       | 1                            | 0                              | 0                    | 0                              | 0                                 | 0                         | 1                                | 0               | 0                  |
| Mentally Deranged                               | 8                 | 4                 | 0       | 6                       | 0                            | 2                              | 4                    | 0                              | 3                                 | 2                         | 0                                | 0               | 0                  |
| Traffic Pursuits/Stops                          | 34                | 31                | 1       | 2                       | 20                           | 11                             | 11                   | 12                             | 10                                | 0                         | 1                                | 0               | 0                  |
| All Other                                       | 56                | 51                | 1       | 1                       | 12                           | 42                             | 9                    | 15                             | 26                                | 0                         | 2                                | 3               | 1                  |
| Totals  | 458               | 426               | 41      | 14                      | 78                           | 325                            | 125                  | 97                             | 154                               | 2                         | 23                               | 17              | 41                 |
|   | Total             |                   |         | Knife/Cutting           | Other                        | Hands,                         |                      |                                |                                   |                           |                                  |                 |                    |

Total Knife/Cutting Other Fists, Firearm Weapon Feet, Etc. Assaults Item With Injury 97 1 0 12 84 Without Injury 361 40 14 66 241

<sup>\*</sup>The criminal statistics within this publication are only those criminal statistics reported to the Uniform Crime Reporting Program by the participating law enforcement agencies.

## CLASSIFICATION OF OFFENSES

## PARADISE VALLEY Humboldt County



One would be inclined to think the town received its name because it was exactly that-a paradise valley. It was anything but that during its early years. The original inhabitants, Paiutes, Shoshones and Bannocks, were not friendly for they saw their land being destroyed by the white man and his plowshares as the fields were being prepared for the planting of wheat. This, along with the clear water streams being polluted by mining operations was cause for attacks on the settlers that lasted for years, and many died. This resulted in two forts being built in the area, Fort McDermitt at the Oregon border and Fort Winfield Scott close to Paradise Valley. Indian attacks ceased in 1869 allowing the farmers of Paradise Valley to raise their crops without fear. The town was always more of a farming community than it was a mining camp. When mining operations ceased, Paradise Valley grew into a peaceful and productive agricultural town. If in the area, a trip to Paradise Valley is in order. Submitted by Henry Chenoweth.

- C. Incest
- D. Indecent exposure
- E. Indecent liberties
- F. Seduction
- G. Sodomy or crime against nature
- H. Statutory rape (no force)
- I. All attempts to commit any of the above

### 18. DRUG ABUSE VIOLATIONS

Drug abuse violation arrests are requested on the basis of the narcotics used. Included are all arrests for violations of state and local ordinances, specifically those relating to the unlawful possession, sale, use, growing, manufacturing and making of narcotic drugs.

### SALE / MANUFACTURING

- A. Opium or cocaine and their derivatives (morphine, heroin, codeine)
- B. Marijuana
- Synthetic narcotics manufactured narcotics which can cause true drug addiction (Demerol, Methadones)
- D. Dangerous non-narcotic drugs (barbiturates, Benzedrine)

#### **POSSESSION**

- E. Opium or cocaine and their derivatives (morphine, heroin, codeine)
- F. Marijuana
- G. Synthetic narcotics manufactured narcotics which can cause true drug addiction (Demerol, Methadones)
- H. Dangerous non-narcotic drugs (barbiturates, Benzedrine)

Includes all attempts to sell, manufacture, or possess any of the above.

### 19. GAMBLING

All charges which relate to promoting, permitting or engaging in gambling. To provide a more refined collection of gambling arrests, the following break- downs are furnished:

- A. Bookmaking (horse and sport books)
- B. Numbers and lottery
- C. All other

### 20. OFFENSES AGAINST FAMILY & CHILDREN

Included are all charges of non-support and neglect of family and children, such as:

- A. Desertion, abandonment, or non-support of spouse or child
- B. Neglect or abuses of spouse or child (if injury is serious, score as aggravated assault)
- C. Non-payment of alimony
- D. All attempts to commit any of the above

Note: Not counted are victims of these charges who are merely taken into custody for their own protection.

### 21. DRIVING UNDER THE INFLUENCE

This class is limited to the driving or operating of any vehicle while drunk or under the influence of liquor or narcotic drugs. It includes:

- A. Operating a motor vehicle while under the influence
- B. Operating an engine, train, streetcar, boat, etc., while under the influence

### **CLASSIFICATION OF OFFENSES**

Uniformity in reporting under the Nevada Uniform Crime Reporting System is based on the proper classification of offenses reported to or known by the police. The adoption of the National System of Uniform Crime Reporting included the utilization of the offense classifications of that system. Law enforcement in this State has made accurate application of those classifications in the reports submitted to the Nevada Uniform Crime Reporting Program. In view of the need for compatibility with the National System, "offenses" under the program are not distinguished by designation of "misdemeanors", "felonies" or violations of municipal ordinances. The explanations of offense classifications may vary slightly from language used by those familiar with Nevada State Law. However, the major categories of offense classification remain the same between the national and state level.

### **PART I OFFENSES**

Offense data consists of information that has been extracted from reports of Part I crimes that have come to the attention of Nevada Law Enforcement Agencies. In general, Part I crimes are usually reported to law enforcement agencies. Part I crimes are comprised of the following offenses.

### 1. HOMICIDE

1a. Murder and Non-Negligent Manslaughter - The unlawful killing of a human being with malice aforethought.

General Rule - Any death due to a fight, quarrel, argument, assault or commission of a crime.

1b. Manslaughter by Negligence - The unlawful killing of a human being, by another, through gross negligence.

General Rule - The killing may result from the commission of an unlawful act or from a lawful act performed with gross negligence.

### 2. FORCIBLE RAPE

2a. Rape by Force - The carnal knowledge of a female forcibly and against her will.

General Rule - Forcible rape of a female, excluding carnal abuse (statutory rape) or other sex offenses.

2b. Attempted Forcible Rape - All assaults and attempts to rape.

### 3. ROBBERY

The felonious and forcible taking of the property of another, against his will, by violence or by putting him in fear. Includes all attempts.

- 3a. Gun All robberies and attempted robberies involving the use of any type firearm (revolvers, automatic pistols, shotguns, zip guns, rifles, pellet guns, etc.)
- 3b. Knife or Cutting Instrument All robberies and attempted robberies involving the use of cutting or stabbing objects (knife, razor, hatchet, axe, scissors, glass, dagger, ice pick, etc.)
- 3c. Other Dangerous Weapon All robberies or attempted robberies when any other object or thing is used as a weapon. (This includes clubs, bricks, jack handles, explosives, acid, etc.)
- 3d. Strong Arm-Hands, Fists, Feet, etc. All robberies which include mugging and similar offenses where no weapon is used, but strong-arm tactics are employed to deprive the victim of his property. This is limited to hands, arms, fists, feet, etc. As in armed robbery, all attempts are included.

### 4. ASSAULT

An assault is an attempt or offer, with unlawful force or violence, to do physical injury to another.

General Rule - All assaults will be classified in the following categories excluding assaults with intent to rob or rape.

- 4a. Gun All assaults and attempted assaults involving the use of any type of firearm (revolvers, automatic pistols, shotguns, zip guns, etc.)
- 4b. Knife or Cutting Instrument All assaults and attempted assaults, involving the use of cutting or stabbing objects (knife, razor, hatchet, axe, scissors, glass, dagger, ice pick, etc.)
- 4c. Other Dangerous Weapon All assaults or attempted assaults when any other object or thing is used as a weapon (clubs, bricks, jack handles, explosives, acid, poison, burning, and cases of attempted drowning, etc.)
- 4d. Hands, Fists, Feet, Etc. Aggravated Assaults which are of an aggravated nature when hands, fists, feet, etc., are used. To be classified as aggravated assault, the attack must result in serious injury.

### 5. BURGLARY

Breaking and Entering - Unlawful entry or attempted forcible entry of any structure to commit a felony or larceny.

Note: For Uniform Crime Reporting purposes the terms "Burglary" and "Breaking and Entering" are considered synonymous. All such offenses and attempts are scored as burglary. Breaking and Entering of a motor vehicle is classified as a larceny for Uniform Crime Reporting purposes.

General Rule - Any unlawful entry or attempted forcible entry of any dwelling house, attached structure, public building, shop, office, factory, storehouse, apartment, house trailer (considered to be a permanent structure), warehouse, mill, barn, camp, other building, ship or railroad car.

- 5a. Forcible Entry All offenses where force of any kind is used to enter unlawfully a locked structure, with intent to steal or commit a felony. This includes entry by use of a master key, celluloid, or other device that leaves no outward mark but is used to open a lock. Concealment inside a building, followed by the breaking out of the structure is also included.
- 5b. Unlawful Entry No Force Any unlawful entry without any evidence of forcible entry.
- 5c. Attempted Forcible Entry When determined that forcible entry has been attempted.

### 6. LARCENY-THEFT (except auto theft)

The unlawful taking of the property of another with intent to deprive him of ownership.

General Rule - All larcenies and thefts resulting from pocket-picking, purse-snatching, shoplifting, larceny from auto, larceny of auto parts and accessories, theft of bicycles, larceny from buildings, and from coin-operated machines. Any theft that is not a robbery or the result of breaking and entering is included. Embezzlement, larceny by bailee, fraud or bad check cases is excluded.

### 7. MOTOR VEHICLE THEFT

The larceny or attempted larceny of a motor vehicle.

General Rule - This classification includes the theft or attempted theft of a motor vehicle which, for Uniform Crime Reporting designation, is described as a self- propelled vehicle that runs on the surface of the land and not on rails. Excludes reported offenses where there is a lawful access to the vehicle, such as a family situation or unauthorized use by others with lawful access to the vehicle (chauffeur, employees, etc.) Includes "Joy Riding." Excluded from this category are airplanes, boats, farm equipment and heavy construction vehicles, which are scored in the larceny category.

### 8. ARSON

The willful or malicious burning to defraud, a dwelling house, church, college, jail, meeting house, public building, or any building, ship or vessel, motor vehicle or aircraft, contents of buildings, personal property of another, goods or chattels, crops, trees, fences, gates, lumber, woods, bogs, marshes, meadows, etc., are scored as arson.

Include all arrests for violations of state laws and municipal ordinances relating to arson and attempted arson.

### **PART II OFFENSES**

The Part II offenses encompass all other crime classifications outside of those defined as Part I offenses. In November 1932, the national UCR Program adopted a Standard Classification of Offenses for the compilation of criminal statistics. This classification was devised and adopted in order that law enforcement, judicial and penal statistics might be uniformly compiled in terms of a single classification of offenses. The definitions of the Part II offenses that follow include some of the offense titles described in NRS and in county or municipal code. These titles have been included as descriptive data to aid in determining the offenses that are included or excluded from each classification.

### 9. OTHER ASSAULTS

Assaults and attempted assaults where no weapon was used or which did not result in serious or aggravate injury to the victim are included as other assaults.

Examples of local jurisdiction offense titles that would be included in "other assaults" are:

- A. Simple assault
- B. Minor assault
- C. Assault and battery
- D. Injury by culpable negligence
- E. Resisting or obstructing an officer
- F. Intimidation
- G. Coercion
- H. Hazing
- I. Attempts to commit the above

### 10. FORGERY AND COUNTERFEITING

In the majority of states, forgery and counterfeiting are treated as allied offenses. Placed in this class are all offenses dealing with the making, altering, uttering or possessing, with intent to defraud, anything false in the semblance of that which is true. Including:

- A. Altering or forging public or other records
- B. Making, altering, forging or counterfeiting bills, notes, drafts, tickets, checks, credit cards, etc.
- C. Forging wills, deeds, bonds, seals, trademarks, etc.
- D. Counterfeiting coins, plates, bank notes, checks, etc.
- E. Possessing or uttering forged or counterfeited instruments
- F. Erasures
- G. Signing the name of another or fictitious person with intent to defraud
- H. Using forged labels
- I. Possession, manufacture, etc., of counterfeiting apparatus
- J. Selling goods with altered, forged, or counterfeited trademarks
- K. All attempts to commit above

### 11. FRAUD

Fraudulent conversion and obtaining money or property by false pretense. Include:

- A. Bad checks, except forgeries or counterfeiting
- B. Confidence games
- C. Leaving full-service gas station without paying attendant
- D. Unauthorized withdrawal of money from an automatic teller machine
- E. Attempts to commit the above

### 12. EMBEZZLEMENT

Misappropriation or misapplication of money or property entrusted to one's care, custody or control. Attempts are included.

### 13. STOLEN PROPERTY; BUYING, RECEIVING, POSSESSING

Included in this class are all offenses of buying, receiving, and possessing stolen property, as well as all attempts to commit any of these offenses.

### 14. VANDALISM

Vandalism consists of the willful or malicious destruction, injury, disfigurement or defacement of any public or private property, real or personal, without consent of the owner or person having custody or control by cutting, tearing, breaking, marking, painting, covering with filth, or any other such means as may be specified by local law. This offense covers a wide range of malicious behavior directed at property, such as: cutting auto tires, drawing obscene pictures on public restrooms walls, smashing windows, destroying school records, tipping over gravestones, defacing library books, etc. Attempts are included.

### 15. WEAPONS; CARRYING, POSSESSING, CONCEALING

This class deals with weapons offenses, regulatory in nature such as:

- A. Manufacture, sale, or possession of deadly weapons
- B. Carrying deadly weapons, concealed or openly
- C. Using, manufacturing, etc., silencers
- D. Furnishing deadly weapons to minors
- E. Aliens possessing deadly weapons
- F. All attempts to commit any of the above

### 16. PROSTITUTION & COMMERCIALIZED VICE

Included in this class are sex offenses of a commercialized nature such as:

- A. Prostitution
- B. Keeping a bawdyhouse, disorderly house or house of ill repute
- C. Pandering, procuring, transporting or detaining women for immoral purposes
- D. All attempts to commit the above

### 17. SEX OFFENSES (except forcible rape, prostitution, commercialized vice)

Includes offenses against chastity, common decency, morals, and the like, such as:

- A. Adultery and fornication
- B. Buggery

- C. Incest
- D. Indecent exposure
- E. Indecent liberties
- F. Seduction
- G. Sodomy or crime against nature
- H. Statutory rape (no force)
- I. All attempts to commit any of the above

### 18. DRUG ABUSE VIOLATIONS

Drug abuse violation arrests are requested on the basis of the narcotics used. Included are all arrests for violations of state and local ordinances, specifically those relating to the unlawful possession, sale, use, growing, manufacturing and making of narcotic drugs.

### SALE / MANUFACTURING

- A. Opium or cocaine and their derivatives (morphine, heroin, codeine)
- B. Marijuana
- Synthetic narcotics manufactured narcotics which can cause true drug addiction (Demerol, Methadones)
- D. Dangerous non-narcotic drugs (barbiturates, Benzedrine)

#### **POSSESSION**

- E. Opium or cocaine and their derivatives (morphine, heroin, codeine)
- F. Marijuana
- G. Synthetic narcotics manufactured narcotics which can cause true drug addiction (Demerol, Methadones)
- H. Dangerous non-narcotic drugs (barbiturates, Benzedrine)

Includes all attempts to sell, manufacture, or possess any of the above.

### 19. GAMBLING

All charges which relate to promoting, permitting or engaging in gambling. To provide a more refined collection of gambling arrests, the following break- downs are furnished:

- A. Bookmaking (horse and sport books)
- B. Numbers and lottery
- C. All other

### 20. OFFENSES AGAINST FAMILY & CHILDREN

Included are all charges of non-support and neglect of family and children, such as:

- A. Desertion, abandonment, or non-support of spouse or child
- B. Neglect or abuses of spouse or child (if injury is serious, score as aggravated assault)
- C. Non-payment of alimony
- D. All attempts to commit any of the above

Note: Not counted are victims of these charges who are merely taken into custody for their own protection.

### 21. DRIVING UNDER THE INFLUENCE

This class is limited to the driving or operating of any vehicle while drunk or under the influence of liquor or narcotic drugs. It includes:

- A. Operating a motor vehicle while under the influence
- B. Operating an engine, train, streetcar, boat, etc., while under the influence

#### 22. LIQUOR LAWS

With the exception of "Drunkenness" (offense 23) and "Driving under the Influence" (offense 21), liquor law violations, state or local, are placed in this class, excluding federal violations, It includes:

- A. Manufacturing, sale, transportation, furnishing, possessing, etc., intoxicating liquor
- B. Maintaining unlawful drinking places
- C. Bootlegging
- D. Operating a still
- E. Furnishing liquor to a minor or intemperate person
- F. Using a vehicle for illegal transportation of liquor
- G. Drinking on train or public conveyance
- H. All attempts to commit any of the above

#### 23. DRUNKENNESS

Included in this class are all offenses of drunkenness or intoxication, with the exception of "Driving under the Influence" (offense 21).

- A. Drunkenness
- B. Drunk and disorderly
- C. Common or habitual drunkard
- D. Intoxication

#### 24. DISORDERLY CONDUCT

In this class are placed all charges of committing a breach of the peace. Include:

- A. Affray
- B. Unlawful assembly
- C. Disturbing the peace
- D. Disturbing meetings
- E. Disorderly conduct in state institutions, at court, at fairs, on trains or public conveyances, etc.
- F. Blasphemy, profanity, and obscene language
- G. Desecrating the flag
- H. Refusing to assist an officer
- I. All attempts to commit the above

#### 25. VAGRANCY

Persons prosecuted on the charge of being, "a suspicious person, etc.," are included in this class. Include:

- A. Vagrancy
- B. Begging
- C. Loitering, (persons 18 and over)
- D. Vagabondage

#### 26. ALL OTHER OFFENSES

Included in this class are all other state or local offenses (except traffic violations) not included in offenses 1 through 25.

- A. Admitting minors to improper places
- B. Abduction and compelling to marry
- C. Bigamy and polygamy
- D. Blackmail and extortion

- E. Bribery
- F. Combination in restraint of trade; trusts, monopolies
- G. Contempt of court
- H. Criminal anarchism
- I. Criminal syndicalism
- J. Discrimination, unfair competition
- K. Kidnapping
- L. Marriage within prohibited degrees
- M. Offenses contributing to juvenile delinquency (except as provided for in offenses 1 to 25), such as employment of children in immoral vocations or practices, admitting minors to improper places
- N. Perjury and subornation of perjury
- O. Possession, repair, manufacture, etc. of burglar's tools
- P. Possession of drug paraphernalia
- Q. Possession or sale of obscene literature, pictures, etc.
- R. Public nuisances
- S. Riot and rout
- T. Trespass
- U. Unlawfully bringing weapons into prisons or hospitals
- V. Unlawfully bringing drugs or liquor into state prisons, hospitals, etc.; furnishing to convicts
- W. Unlawful disinterment of the dead and violation of sepulture
- X. Unlawful use, possession, etc. of explosives
- Y. Violations of state regulatory laws and municipal ordinances
- Z. Violation of quarantine
- AA. All offenses not otherwise classified and all attempts to commit any of the above

#### 27. SUSPICION

While "suspicion" is not an offense, it is the grounds for many arrests in those jurisdictions where the law permits. After examination by law enforcement officers, the prisoner is either formally charged or released. Those formally charged are entered in one of the Part I or Part II offense classes. This class is limited to "suspicion" arrests where persons arrested are released by police.

# 28. CURFEW AND LOITERING LAWS (persons under 18)

Contains all arrests made for violations of local curfew or loitering ordinances where such laws exist.

# 29. RUNAWAY (persons under 18)

For purposes of the UCR program, reported in this category are apprehensions for protective custody as defined by local statute. Arrests of runaways from one jurisdiction by another agency are counted by the home jurisdiction. Protective custody actions with respect to runaways taken for other jurisdictions are not included.

# CALCULATION OF RATES

The Uniform Crime Reporting Program provides data for police executives to measure local problems. To facilitate this function, local data must be converted into terms of rates and percentages. Simple formulas are displayed here which may assist in these computations.

#### **CRIME RATES**

One of the most meaningful crime statistics is the crime rate. This is the number of Part I offenses per 1,000 inhabitants. This rate can be calculated for any city, town or county.

To compute crime rates, divide the community population by 1,000 and divide the number of offenses in each class by that number. The answer is the number of offenses per 1,000 population and is the crime rate for that particular offense.

#### **Example:**

a. Population - 75,000

b. Number of burglaries - 215
 Divide: 75,000 by 1,000 = 75.0
 Divide: 215 by 75.0 = 2.87

The crime rate for burglary is 2.87 per 1,000 inhabitants.

#### **CLEARANCE RATES**

The percentage of crimes cleared is obtained by dividing the number of offenses cleared by the number of offenses known. This answer is then multiplied by 100.

#### **Example:**

a. Number of clearances in robbery - 38

b. Number of total robberies - 72
 Divide: 38 by 72 = 0.528
 Multiply: 0.528 by 100 = 52.8

The clearance rate for robbery is 52.8%.

#### **CRIME TREND DATA**

Local agencies can compute crime trends for a given offense for their individual agency for a particular period of time.

#### Example:

a. Auto thefts in your jurisdiction for July through December last year numbered 21.

b. Auto thefts in your jurisdiction for July through December this year numbered 29.

Subtract: 29-21 = 8, notice that 8 is an increase over the past year.

Divide: 8 by 21 = 0.38, always divide the difference by the total in the earlier time period.

Multiply:  $0.38 \times 100 = 38.0$ 

Your trend in auto theft is a 38.0% increase for the last six months of this year compared to the last six months of last year.

#### POLICE EMPLOYEE DATA

Police employee rates are expressed as the number of employees per 1,000 population. To compute this rate, divide the population by 1,000 and divide the number of enforcement employees by this number.

#### **Example:**

a. Your jurisdiction's population - 75,000

b. Your agency's number of employees - 102

Divide: 75,000 by 1,000 = 75 Divide: 102 by 75 = 1.36

Your employee rate is 1.36 employees per 1,000 population.

# DOMESTIC VIOLENCE

# SEARCHLIGHT Clark County



Gold was discovered in this Searchlight in 1897. By October 1898 a post office and camp were in place roughly 3/4 of a mile from the original site. By winter of 1899 the population increased to a point that could call it self an official town. By 1907 it boomed to a point of 5,000 people with over a dozen saloons, a telephone exchange, and 44 working mines.



**Brian Sandoval**Governor



Chris Perry
Director

Patrick J. Conmay Division Chief

# Records and Technology Division

333 West Nye Lane, Suite 100 Carson City, Nevada 89706 Telephone (775) 684-6262 – Fax (775) 684-6265 www.nvrepository.state.nv.us

The domestic violence data presented is based upon information submitted from the following law enforcement agencies:

### **Carson City**

Carson City Sheriff's Office

### **Churchill County**

Churchill County Sheriff's Office Fallon Police Department

### **Clark County**

Boulder City Police Department Henderson Police Department Las Vegas Metro Police Department Mesquite Police Department North Las Vegas Police Department UNLV Police Department

### **Douglas County**

Douglas County Sheriff's Office

#### **Elko County**

Carlin Police Department Elko Police Department Elko County Sheriff Office West Wendover Police Department

### **Esmeralda County**

Esmeralda County Sheriff's Office

# **Eureka County**

Eureka County Sheriff's Office

### **Humboldt County**

Humboldt County Sheriff's Office Winnemucca Police Department Domestic violence data from law enforcement agencies continued:

# **Lander County**

Lander County Sheriff's Office

# **Lincoln County**

Lincoln County Sheriff's Office

# **Lyon County**

Lyon County Sheriff's Office Yerington Police Department

### **Mineral County**

Mineral County Sheriff's Office

# **Nye County**

Nye County Sheriff's Office

# **Pershing County**

Pershing County Sheriff's Office Lovelock Police Department

# **Storey County**

Storey County Sheriff's Office

# **Washoe County**

Washoe County Sheriff's Office Washoe County School Police Department Reno Police Department Sparks Police Department TMCC Police Department

# **White Pine County**

White Pine County Sheriff's Office

|             |                    | Nevada/Department of |
|-------------|--------------------|----------------------|
| AGENCY:     | Totals for Arrests | Public Safety        |
|             |                    |                      |
| MONTH/YEAR: | 2010               |                      |

# **ARRESTEE INFORMATION**

# Male Aggressors

| Number of Males Arrested     | 8,248  |
|------------------------------|--------|
| Number of Males Not Arrested | 7,765  |
| Total                        | 16,013 |

# Mitigating Circumstances for Not Arrested

| Aggressor undetermined       | 716   |
|------------------------------|-------|
| Gone upon arrival            | 5,744 |
| No evidence of injury        | 1,827 |
| Not reported within 24 hours | 299   |
| Other                        | 430   |
| Unknown                      | 6     |
|                              |       |
|                              |       |
| Total                        | 9,022 |

# Other Males Arrested at the Scene (i.e. not part of the domestic relationship)

| Number of Other Males Arrested   | 146 |
|----------------------------------|-----|
| Mullipel of Other Males Affested | 140 |

### Female Aggressors

| Number of Females Arrested     | 3,893 |
|--------------------------------|-------|
| Number of Females Not Arrested | 2,121 |
| Total                          | 6,014 |

# Mitigating Circumstances for Not Arrested

| Aggressor undetermined       | 410   |
|------------------------------|-------|
| Gone upon arrival            | 1,024 |
| No evidence of injury        | 732   |
| Not reported within 24 hours | 61    |
| Other                        | 98    |
| Unknown                      | 6     |
|                              |       |
|                              |       |
| Total                        | 2,331 |

AGENCY: **Totals for General** 

MONTH/YEAR: 2010



# **GENERAL INFORMATION**

# Time of Day

| 3,858  |
|--------|
| 2,152  |
| 1,739  |
| 2,332  |
| 2,783  |
| 3,709  |
| 4,472  |
| 4,888  |
| 290    |
| 26,223 |
|        |

**Number of Children Present** 

| 3,588  |
|--------|
| 2,029  |
| 1,500  |
| 1,524  |
| 1,768  |
| 1,559  |
| 186    |
| 12,154 |
|        |

# Weapon Used

| Blunt Object       | 315   |
|--------------------|-------|
| Handgun            | 67    |
| Hands/Fist/Feet    | 7,436 |
| Knife/Cutting Inst | 273   |
| Other Firearm      | 23    |
| Other Weapon       | 451   |
| Unknown            | 509   |
|                    |       |
| TOTAL              | 9,074 |

# Victim Relationship to Offender

| Cohabitant          | 16,256 |
|---------------------|--------|
| Spouse              | 4,260  |
| Dating              | 13,026 |
| Child in Common     | 6,291  |
| Blood Relative      | 3,905  |
| Parent              | 3,036  |
| Child               | 1,696  |
| Former Spouse       | 400    |
| Former Dating       | 797    |
| Former Cohabitant   | 2,587  |
| Related by Marriage | 2,852  |
|                     |        |
| TOTAL               | 55,106 |

### **Number of Mutual Combatant Incidents**

| Number of Incidents | 3,842 |
|---------------------|-------|
|---------------------|-------|

AGENCY: Totals for Offenders

MONTH/YEAR: 2010



# **OFFENDER INFORMATION**

### Male Offender

| Age      | Total  | Race      | Total  |
|----------|--------|-----------|--------|
| Under 18 | 1,281  | White     | 13,797 |
| 18-24    | 4,178  | Black     | 5,553  |
| 25-34    | 6,215  | Am Indian | 225    |
| 35-44    | 4,413  | Asian     | 580    |
| 45-54    | 2,839  | Unknown   | 92     |
| 55-64    | 797    |           |        |
| 65 over  | 473    | Ethnicity |        |
| Unknown  | 51     | Hispanic  | 4,995  |
| TOTAL    | 20,247 |           | 20,247 |

| Injuries   | Total | Medical  | Total |
|------------|-------|----------|-------|
| Minor      | 790   | 1st Aid  | 96    |
| Moderate   | 95    | Hospital | 139   |
| No Visible | 3,392 | None     | 2,585 |
| Severe     | 13    | Refused  | 2,297 |

# Total

| Alcohol/Drug Use Suspected | 4,074 |
|----------------------------|-------|
| DV Card Given              | 2,384 |
| PO in Effect               | 73    |
|                            |       |

### Female Offender

| Age      | Total | Race      | Total |
|----------|-------|-----------|-------|
| Under 18 | 948   | White     | 6,623 |
| 18-24    | 2,292 | Black     | 2,211 |
| 25-34    | 2,536 | Am Indian | 102   |
| 35-44    | 1,868 | Asian     | 421   |
| 45-54    | 1,205 | Unknown   | 48    |
| 55-64    | 355   |           |       |
| 65 over  | 181   | Ethnicity |       |
| Unknown  | 20    | Hispanic  | 1,776 |
| TOTAL    | 9,405 |           | 9,405 |

| Injuries   | Total | Medical  | Total |
|------------|-------|----------|-------|
| Minor      | 470   | 1st Aid  | 44    |
| Moderate   | 45    | Hospital | 88    |
| No Visible | 1,542 | None     | 1,114 |
| Severe     | 1     | Refused  | 1,612 |

### Total

| Alcohol/Drug Use Suspected | 1,838 |
|----------------------------|-------|
| DV Card Given              | 2,408 |
| PO in Effect               | 23    |
|                            |       |

AGENCY: Totals for Victims

MONTH/YEAR: 2010



# **VICTIM INFORMATION**

### Male Victims

| Age      | Total  | Race      | Total  |
|----------|--------|-----------|--------|
| Under 18 | 853    | White     | 8,454  |
| 18-24    | 2,145  | Black     | 2,427  |
| 25-34    | 3,000  | Am Indian | 90     |
| 35-44    | 2,390  | Asian     | 376    |
| 45-54    | 1,912  | Unknown   | 74     |
| 55-64    | 765    |           |        |
| 65 over  | 348    | Ethnicity |        |
| Unknown  | 8      | Hispanic  | 2,525  |
| TOTAL    | 11,421 |           | 11,421 |

| Injuries   | Total | Medical  | Total |
|------------|-------|----------|-------|
| Minor      | 1,271 | 1st Aid  | 125   |
| Moderate   | 258   | Hospital | 239   |
| No Visible | 1,364 | None     | 1,117 |
| Severe     | 27    | Refused  | 3,153 |

|                            | Total |
|----------------------------|-------|
| Alcohol/Drug Use Suspected | 2,417 |
| DV Card Given              | 7,260 |
| PO in Effect               | 71    |

#### Female Victims

| Age      | Total  | Race      | Total  |
|----------|--------|-----------|--------|
| Under 18 | 1,135  | White     | 15,984 |
| 18-24    | 5,498  | Black     | 5,264  |
| 25-34    | 6,742  | Am Indian | 224    |
| 35-44    | 4,847  | Asian     | 854    |
| 45-54    | 2,930  | Unknown   | 218    |
| 55-64    | 897    |           |        |
| 65 over  | 408    | Ethnicity |        |
| Unknown  | 87     | Hispanic  | 5,008  |
| TOTAL    | 22,544 |           | 22,544 |

| Injuries   | Total | Medical  | Total |
|------------|-------|----------|-------|
| Minor      | 2,485 | 1st Aid  | 331   |
| Moderate   | 564   | Hospital | 603   |
| No Visible | 3,099 | None     | 2,366 |
| Severe     | 113   | Refused  | 7,239 |

|                            | Total  |
|----------------------------|--------|
| Alcohol/Drug Use Suspected | 3,683  |
| DV Card Given              | 16,772 |
| PO in Effect               | 218    |

| AGENCY:     | Carson City | Public Safety |
|-------------|-------------|---------------|
| MONTH/YEAR: | 2010        |               |

# **ARRESTEE INFORMATION**

### Male Aggressors

| Number of Males Arrested     | 109 |
|------------------------------|-----|
| Number of Males Not Arrested | 125 |
| Total                        | 234 |

# Mitigating Circumstances for Not Arrested

| Aggressor undetermined       | 0 |
|------------------------------|---|
| Gone upon arrival            | 0 |
| No evidence of injury        | 0 |
| Not reported within 24 hours | 0 |
| Other                        | 0 |
| Unknown                      | 0 |
|                              | 0 |
|                              | 0 |
| Total                        | 0 |

Other Males Arrested at the Scene (i.e. not part of the domestic relationship)

| Number of Other Males Arrested | 10 |
|--------------------------------|----|
|                                |    |

### Female Aggressors

| Number of Females Arrested     | 28 |
|--------------------------------|----|
| Number of Females Not Arrested | 54 |
| Total                          | 82 |

# Mitigating Circumstances for Not Arrested

| A garage ar undetermined     | 1 |
|------------------------------|---|
| Aggressor undetermined       | 0 |
| Gone upon arrival            | 0 |
| No evidence of injury        | 0 |
| Not reported within 24 hours | 0 |
| Other                        | 0 |
| Unknown                      | 0 |
|                              | 0 |
|                              | 0 |
| Total                        | 0 |

| Number of Other Females Arrested | 2 |
|----------------------------------|---|
|                                  | _ |

AGENCY: Carson City

MONTH/YEAR: 2010



# **GENERAL INFORMATION**

# Time of Day

| 0000-0259 | 34  |
|-----------|-----|
| 0300-0559 | 15  |
| 0600-0859 | 20  |
| 0900-1159 | 29  |
| 1200-1459 | 37  |
| 1500-1759 | 40  |
| 1800-2059 | 65  |
| 2100-2359 | 49  |
|           |     |
| TOTAL     | 289 |

# Number of Children Present

| ages 0-3    | 76  |
|-------------|-----|
| ages 4-6    | 39  |
| ages 7-9    | 17  |
| ages 10-12  | 21  |
| ages 13-15  | 32  |
| ages 16-18  | 38  |
| age unknown | 0   |
| TOTAL       | 223 |
|             |     |

### Weapon Used

| Blunt Object       | 9   |
|--------------------|-----|
| Handgun            | 2   |
| Hands/Fist/Feet    | 255 |
| Knife/Cutting Inst | 15  |
| Other Firearm      | 0   |
| Other Weapon       | 10  |
| Unknown            | 5   |
|                    |     |
| TOTAL              | 296 |

# Victim Relationship to Offender

| 129 |
|-----|
| 79  |
| 101 |
| 46  |
| 34  |
| 31  |
| 15  |
| 3   |
| 12  |
| 2   |
| 5   |
|     |
| 457 |
|     |

### Number of Mutual Combatant Incidents

| Number of Incidents | 22 |
|---------------------|----|
|---------------------|----|

AGENCY: Carson City

MONTH/YEAR: 2010



# **OFFENDER INFORMATION**

### Male Offender

| Age      | Total | Race      | Total |
|----------|-------|-----------|-------|
| Under 18 | 26    | White     | 204   |
| 18-24    | 58    | Black     | 13    |
| 25-34    | 63    | Am Indian | 11    |
| 35-44    | 43    | Asian     | 1     |
| 45-54    | 23    | Unknown   | 1     |
| 55-64    | 12    |           |       |
| 65 over  | 3     | Ethnicity |       |
| Unknown  | 2     | Hispanic  | 13    |
| TOTAL    | 230   |           | 230   |

| Injuries   | Total | Medical  | Total |
|------------|-------|----------|-------|
| Minor      | 49    | 1st Aid  | 5     |
| Moderate   | 5     | Hospital | 5     |
| No Visible | 132   | None     | 117   |
| Severe     | 0     | Refused  | 56    |

|                            | Total |
|----------------------------|-------|
| Alcohol/Drug Use Suspected | 102   |
| DV Card Given              | 0     |
| PO in Effect               | 0     |
|                            |       |

### Female Offender

| Age      | Total | Race      | Total |
|----------|-------|-----------|-------|
| Under 18 | 7     | White     | 75    |
| 18-24    | 21    | Black     | 4     |
| 25-34    | 24    | Am Indian | 1     |
| 35-44    | 17    | Asian     | 0     |
| 45-54    | 8     | Unknown   | 3     |
| 55-64    | 4     |           |       |
| 65 over  | 2     | Ethnicity |       |
| Unknown  | 0     | Hispanic  | 7     |
| TOTAL    | 83    |           | 83    |

| _ | Injuries   | Total | Medical  | Total |
|---|------------|-------|----------|-------|
|   | Minor      | 21    | 1st Aid  | 1     |
|   | Moderate   | 2     | Hospital | 2     |
|   | No Visible | 50    | None     | 36    |
|   | Severe     | 0     | Refused  | 32    |

|                            | Total |
|----------------------------|-------|
| Alcohol/Drug Use Suspected | 28    |
| DV Card Given              | 0     |
| PO in Effect               | 0     |
|                            |       |

| AGENCY: | Carson City |  |
|---------|-------------|--|
|         |             |  |

MONTH/YEAR: 2010



# **VICTIM INFORMATION**

# Male Victims

| Age      | Total | Race      | Total |
|----------|-------|-----------|-------|
| Under 18 | 18    | White     | 102   |
| 18-24    | 26    | Black     | 5     |
| 25-34    | 22    | Am Indian | 1     |
| 35-44    | 16    | Asian     | 0     |
| 45-54    | 15    | Unknown   | 0     |
| 55-64    | 8     | ·         |       |
| 65 over  | 2     | Ethnicity |       |
| Unknown  | 1     | Hispanic  | 7     |
| TOTAL    | 108   | ·         | 108   |

| Injuries   | Total | Medical  | Total |
|------------|-------|----------|-------|
| Minor      | 47    | 1st Aid  | 2     |
| Moderate   | 9     | Hospital | 5     |
| No Visible | 47    | None     | 55    |
| Severe     | 0     | Refused  | 46    |

|                            | Total |    |
|----------------------------|-------|----|
| Alcohol/Drug Use Suspected |       | 32 |
| DV Card Given              |       | 40 |
| PO in Effect               |       | 0  |

### Female Victims

|          | -     | _         |       |
|----------|-------|-----------|-------|
| Age      | Total | Race      | Total |
| Under 18 | 28    | White     | 215   |
| 18-24    | 53    | Black     | 7     |
| 25-34    | 58    | Am Indian | 9     |
| 35-44    | 50    | Asian     | 2     |
| 45-54    | 29    | Unknown   | 0     |
| 55-64    | 11    |           |       |
| 65 over  | 3     | Ethnicity |       |
| Unknown  | 1     | Hispanic  | 10    |
| TOTAL    | 233   |           | 233   |

| Injuries   | Total | Medical  | Total |
|------------|-------|----------|-------|
| Minor      | 105   | 1st Aid  | 5     |
| Moderate   | 17    | Hospital | 17    |
| No Visible | 93    | None     | 85    |
| Severe     | 5     | Refused  | 122   |

|                            | Total |     |
|----------------------------|-------|-----|
| Alcohol/Drug Use Suspected |       | 70  |
| DV Card Given              |       | 117 |
| PO in Effect               |       | 4   |

| AGENCY:     | Churchill County | Public Sofety |
|-------------|------------------|---------------|
| MONTH/YEAR: | 2010             |               |

# **ARRESTEE INFORMATION**

# Male Aggressors

| Number of Males Arrested     | 32 |
|------------------------------|----|
| Number of Males Not Arrested | 50 |
| Total                        | 82 |

# Mitigating Circumstances for Not Arrested

| Aggressor undetermined       | 20 |
|------------------------------|----|
| Gone upon arrival            | 6  |
| No evidence of injury        | 15 |
| Not reported within 24 hours | 3  |
| Other                        | 6  |
| Unknown                      | 0  |
|                              | 0  |
|                              | 0  |
| Total                        | 50 |

Other Males Arrested at the Scene (i.e. not part of the domestic relationship)

| Number of Other Males Arrested | 1 |
|--------------------------------|---|
|                                |   |

### Female Aggressors

| Number of Females Arrested     | 10 |
|--------------------------------|----|
| Number of Females Not Arrested | 26 |
| Total                          | 36 |

# Mitigating Circumstances for Not Arrested

| Aggressor undetermined       | 13 |
|------------------------------|----|
| Gone upon arrival            | 0  |
| No evidence of injury        | 9  |
| Not reported within 24 hours | 3  |
| Other                        | 2  |
| Unknown                      | 0  |
|                              | 0  |
|                              | 0  |
| Total                        | 27 |

| Number of Other Females Arrested | 1 |
|----------------------------------|---|
|                                  |   |

AGENCY: Churchill County

MONTH/YEAR: 2010



# **GENERAL INFORMATION**

# Time of Day

| 0000-0259 | 15  |
|-----------|-----|
|           | 15  |
| 0300-0559 | 5   |
| 0600-0859 | 4   |
| 0900-1159 | 5   |
| 1200-1459 | 16  |
| 1500-1759 | 13  |
| 1800-2059 | 23  |
| 2100-2359 | 25  |
|           |     |
| TOTAL     | 106 |
| -         |     |

# Weapon Used

| Blunt Object       | 10  |
|--------------------|-----|
| Handgun            | 2   |
| Hands/Fist/Feet    | 88  |
| Knife/Cutting Inst | 2   |
| Other Firearm      | 0   |
| Other Weapon       | 3   |
| Unknown            | 3   |
|                    |     |
| TOTAL              | 108 |

### Number of Mutual Combatant Incidents

| Number of Incidents | 18 |
|---------------------|----|
|---------------------|----|

### **Number of Children Present**

| 18 |
|----|
| 14 |
| 3  |
| 4  |
| 9  |
| 5  |
| 7  |
| 60 |
|    |

# Victim Relationship to Offender

| Cohabitant          | 6   |
|---------------------|-----|
| Spouse              | 30  |
| Dating              | 32  |
| Child in Common     | 6   |
| Blood Relative      | 11  |
| Parent              | 9   |
| Child               | 5   |
| Former Spouse       | 3   |
| Former Dating       | 5   |
| Former Cohabitant   | 0   |
| Related by Marriage | 2   |
|                     |     |
| TOTAL               | 109 |
|                     | •   |

AGENCY: Churchill County

MONTH/YEAR: 2010



# **OFFENDER INFORMATION**

### Male Offender

| Age      | Total | Race      | Total |
|----------|-------|-----------|-------|
| Under 18 | 3     | White     | 71    |
| 18-24    | 22    | Black     | 3     |
| 25-34    | 24    | Am Indian | 7     |
| 35-44    | 16    | Asian     | 1     |
| 45-54    | 11    | Unknown   | 0     |
| 55-64    | 4     |           |       |
| 65 over  | 2     | Ethnicity |       |
| Unknown  | 0     | Hispanic  | 7     |
| TOTAL    | 82    |           | 82    |

| Injuries   | Total | Medical  | Total |
|------------|-------|----------|-------|
| Minor      | 14    | 1st Aid  | 1     |
| Moderate   | 1     | Hospital | 3     |
| No Visible | 63    | None     | 73    |
| Severe     | 1     | Refused  | 4     |

|                            | Total |
|----------------------------|-------|
| Alcohol/Drug Use Suspected | 31    |
| DV Card Given              | 8     |
| PO in Effect               | 2     |
|                            |       |

### Female Offender

|          | <b>-</b> |           |       |
|----------|----------|-----------|-------|
| Age      | Total    | Race      | Total |
| Under 18 | 2        | White     | 35    |
| 18-24    | 9        | Black     | 2     |
| 25-34    | 9        | Am Indian | 1     |
| 35-44    | 11       | Asian     | 0     |
| 45-54    | 4        | Unknown   | 0     |
| 55-64    | 2        |           |       |
| 65 over  | 1        | Ethnicity |       |
| Unknown  | 0        | Hispanic  | 2     |
| TOTAL    | 38       |           | 38    |

| Injuries   | Total | Medical  | Total |
|------------|-------|----------|-------|
| Minor      | 10    | 1st Aid  | 1     |
| Moderate   | 2     | Hospital | 3     |
| No Visible | 25    | None     | 28    |
| Severe     | 0     | Refused  | 4     |

|                            | Total |
|----------------------------|-------|
| Alcohol/Drug Use Suspected | 12    |
| DV Card Given              | 4     |
| PO in Effect               | 0     |
|                            |       |

| AGENCY: | Churchill County |
|---------|------------------|
|         |                  |

MONTH/YEAR: 2010



# **VICTIM INFORMATION**

# Male Victims

|          | _     |           |       |
|----------|-------|-----------|-------|
| Age      | Total | Race      | Total |
| Under 18 | 3     | White     | 41    |
| 18-24    | 5     | Black     | 1     |
| 25-34    | 12    | Am Indian | 1     |
| 35-44    | 10    | Asian     | 0     |
| 45-54    | 9     | Unknown   | 0     |
| 55-64    | 3     |           | 0     |
| 65 over  | 1     | Ethnicity |       |
| Unknown  | 0     | Hispanic  | 1     |
| TOTAL    | 43    |           | 43    |

| Injuries   | Total | Medical  | Total |
|------------|-------|----------|-------|
| Minor      | 26    | 1st Aid  | 2     |
| Moderate   | 2     | Hospital | 1     |
| No Visible | 14    | None     | 27    |
| Severe     | 1     | Refused  | 13    |

|                            | Total |    |
|----------------------------|-------|----|
| Alcohol/Drug Use Suspected |       | 13 |
| DV Card Given              |       | 13 |
| PO in Effect               |       | 1  |

#### Female Victims

| Age      | Total | Race      | Total |
|----------|-------|-----------|-------|
| Under 18 | 5     | White     | 69    |
| 18-24    | 25    | Black     | 4     |
| 25-34    | 22    | Am Indian | 7     |
| 35-44    | 20    | Asian     | 3     |
| 45-54    | 7     | Unknown   | 0     |
| 55-64    | 2     |           | 0     |
| 65 over  | 1     | Ethnicity | 0     |
| Unknown  | 1     | Hispanic  | 2     |
| TOTAL    | 83    |           | 83    |

| Injuries   | Total | Medical  | Total |
|------------|-------|----------|-------|
| Minor      | 43    | 1st Aid  | 7     |
| Moderate   | 6     | Hospital | 8     |
| No Visible | 31    | None     | 49    |
| Severe     | 0     | Refused  | 12    |

|                            | Total |    |
|----------------------------|-------|----|
| Alcohol/Drug Use Suspected |       | 20 |
| DV Card Given              |       | 47 |
| PO in Effect               |       | 2  |

|             |              | Nevada Department of |
|-------------|--------------|----------------------|
| AGENCY:     | Clark County | Public Safety        |
|             |              |                      |
| MONTH/YEAR: | 2010         | W46V                 |

# **ARRESTEE INFORMATION**

### Male Aggressors

| Number of Males Arrested     | 6,399  |
|------------------------------|--------|
| Number of Males Not Arrested | 6,015  |
| Total                        | 12,414 |

# Mitigating Circumstances for Not Arrested

| Aggressor undetermined       | 291   |
|------------------------------|-------|
| Gone upon arrival            | 5,182 |
| No evidence of injury        | 1,302 |
| Not reported within 24 hours | 211   |
| Other                        | 337   |
| Unknown                      | 3     |
|                              |       |
|                              |       |
| Total                        | 7,326 |

# Other Males Arrested at the Scene (i.e. not part of the domestic relationship)

| Number of Other Males Arrested | 6 |
|--------------------------------|---|
|                                |   |

# Female Aggressors

| Number of Females Arrested     | 3,087 |
|--------------------------------|-------|
| Number of Females Not Arrested | 1,359 |
| Total                          | 4,446 |

# Mitigating Circumstances for Not Arrested

| Aggressor undetermined       | 83    |
|------------------------------|-------|
| Gone upon arrival            | 909   |
| No evidence of injury        | 273   |
| Not reported within 24 hours | 31    |
| Other                        | 33    |
| Unknown                      | 2     |
|                              |       |
|                              |       |
| Total                        | 1,331 |

| Number of Other Females Arrested | 4 |
|----------------------------------|---|
|                                  |   |

AGENCY: Clark County

MONTH/YEAR: 2010



# **GENERAL INFORMATION**

# Time of Day

| 0000-0259 | 3,263  |
|-----------|--------|
| 0300-0559 | 1,863  |
| 0600-0859 | 1,467  |
| 0900-1159 | 1,906  |
| 1200-1459 | 2,272  |
| 1500-1759 | 2,905  |
| 1800-2059 | 3,487  |
| 2100-2359 | 3,937  |
| Unknown   | 279    |
| TOTAL     | 21,379 |

# Weapon Used

| 159<br>36 |
|-----------|
| 36        |
| 30        |
| 3,152     |
| 145       |
| 16        |
| 280       |
| 459       |
|           |
| 4,247     |
|           |

### **Number of Mutual Combatant Incidents**

| Number of Incidents | 3,284 |
|---------------------|-------|
|                     |       |

### **Number of Children Present**

| ages 0-3    | 2,641 |
|-------------|-------|
| ages 4-6    | 1,549 |
| ages 7-9    | 1,146 |
| ages 10-12  | 1,170 |
| ages 13-15  | 1,258 |
| ages 16-18  | 1,196 |
| age unknown | 93    |
| TOTAL       | 9,053 |

# Victim Relationship to Offender

| Cohabitant          | 15,429 |
|---------------------|--------|
| Spouse              | 3,208  |
| Dating              | 11,600 |
| Child in Common     | 5,837  |
| Blood Relative      | 3,327  |
| Parent              | 2,560  |
| Child               | 1,438  |
| Former Spouse       | 330    |
| Former Dating       | 607    |
| Former Cohabitant   | 2,549  |
| Related by Marriage | 2,755  |
|                     |        |
| TOTAL               | 49,642 |

AGENCY: Clark County

MONTH/YEAR: 2010



# **OFFENDER INFORMATION**

### Male Offender

| Age      | Total  | Race      | Total  |
|----------|--------|-----------|--------|
| Under 18 | 987    | White     | 10,638 |
| 18-24    | 3,398  | Black     | 5,221  |
| 25-34    | 5,159  | Am Indian | 105    |
| 35-44    | 3,644  | Asian     | 531    |
| 45-54    | 2,271  | Unknown   | 59     |
| 55-64    | 639    |           |        |
| 65 over  | 418    | Ethnicity |        |
| Unknown  | 38     | Hispanic  | 4,435  |
| TOTAL    | 16,554 |           | 16,554 |

| Injuries   | Total | Medical  | Total |
|------------|-------|----------|-------|
| Minor      | 286   | 1st Aid  | 50    |
| Moderate   | 36    | Hospital | 96    |
| No Visible | 1,872 | None     | 1,038 |
| Severe     | 7     | Refused  | 1,951 |

# Total

| Alcohol/Drug Use Suspected | 3,074 |
|----------------------------|-------|
| DV Card Given              | 2,275 |
| PO in Effect               | 58    |
|                            |       |

### Female Offender

| Age      | Total | Race      | Total |
|----------|-------|-----------|-------|
| Under 18 | 716   | White     | 5,179 |
| 18-24    | 1,927 | Black     | 2,125 |
| 25-34    | 2,127 | Am Indian | 51    |
| 35-44    | 1,543 | Asian     | 392   |
| 45-54    | 992   | Unknown   | 22    |
| 55-64    | 284   |           |       |
| 65 over  | 166   | Ethnicity |       |
| Unknown  | 14    | Hispanic  | 1,615 |
| TOTAL    | 7,769 |           | 7,769 |

| Injuries   | Total | Medical  | Total |
|------------|-------|----------|-------|
| Minor      | 147   | 1st Aid  | 26    |
| Moderate   | 20    | Hospital | 63    |
| No Visible | 893   | None     | 487   |
| Severe     | 1     | Refused  | 1,354 |

#### Total

| Alcohol/Drug Use Suspected | 1,445 |
|----------------------------|-------|
| DV Card Given              | 2,290 |
| PO in Effect               | 21    |
|                            |       |

AGENCY: Clark County

MONTH/YEAR: 2010



# **VICTIM INFORMATION**

#### Male Victims

| Age      | Total | Race      | Total |
|----------|-------|-----------|-------|
| Under 18 | 638   | White     | 6,906 |
| 18-24    | 1,822 | Black     | 2,319 |
| 25-34    | 2,572 | Am Indian | 44    |
| 35-44    | 2,045 | Asian     | 348   |
| 45-54    | 1,615 | Unknown   | 21    |
| 55-64    | 641   |           |       |
| 65 over  | 300   | Ethnicity |       |
| Unknown  | 5     | Hispanic  | 2,304 |
| TOTAL    | 9,638 |           | 9,638 |

| Injuries   | Total | Medical  | Total |
|------------|-------|----------|-------|
| Minor      | 387   | 1st Aid  | 83    |
| Moderate   | 68    | Hospital | 211   |
| No Visible | 759   | None     | 563   |
| Severe     | 4     | Refused  | 2,684 |

|                            | Total |
|----------------------------|-------|
| Alcohol/Drug Use Suspected | 2,114 |
| DV Card Given              | 6,766 |
| PO in Effect               | 64    |

#### Female Victims

| Age      | Total  | Race      | Total  |
|----------|--------|-----------|--------|
| Under 18 | 863    | White     | 12,731 |
| 18-24    | 4,650  | Black     | 5,057  |
| 25-34    | 5,690  | Am Indian | 113    |
| 35-44    | 4,085  | Asian     | 788    |
| 45-54    | 2,417  | Unknown   | 94     |
| 55-64    | 717    |           |        |
| 65 over  | 337    | Ethnicity |        |
| Unknown  | 24     | Hispanic  | 4,499  |
| TOTAL    | 18,783 |           | 18,783 |

| Injuries   | Total | Medical  | Total |
|------------|-------|----------|-------|
| Minor      | 833   | 1st Aid  | 233   |
| Moderate   | 134   | Hospital | 471   |
| No Visible | 1,693 | None     | 1,247 |
| Severe     | 16    | Refused  | 6,299 |

|                            | Total  |
|----------------------------|--------|
| Alcohol/Drug Use Suspected | 3,177  |
| DV Card Given              | 15,357 |
| PO in Effect               | 188    |

|             |                | Nevada Department of |
|-------------|----------------|----------------------|
| AGENCY:     | Douglas County | Public Safety        |
|             |                |                      |
| MONTH/YEAR: | 2010           |                      |

# **ARRESTEE INFORMATION**

# Male Aggressors

| Number of Males Arrested     | 76  |
|------------------------------|-----|
| Number of Males Not Arrested | 70  |
| Total                        | 146 |

# Mitigating Circumstances for Not Arrested

| Aggressor undetermined       | 23 |
|------------------------------|----|
| Gone upon arrival            | 16 |
| No evidence of injury        | 10 |
| Not reported within 24 hours | 10 |
| Other                        | 10 |
| Unknown                      | 0  |
|                              | 0  |
|                              | 0  |
| Total                        | 69 |

Other Males Arrested at the Scene (i.e. not part of the domestic relationship)

| Number of Other Males Arrested | 0 |
|--------------------------------|---|
|                                |   |

# Female Aggressors

| Number of Females Arrested     | 40 |
|--------------------------------|----|
| Number of Females Affested     | 49 |
| Number of Females Not Arrested | 46 |
| Total                          | 95 |

# Mitigating Circumstances for Not Arrested

| Aggressor undetermined       | 27 |
|------------------------------|----|
| Gone upon arrival            | 5  |
| No evidence of injury        | 3  |
| Not reported within 24 hours | 3  |
| Other                        | 8  |
| Unknown                      | 2  |
|                              | 0  |
|                              | 0  |
| Total                        | 48 |

| Number of Other Females Arrested | 0 |
|----------------------------------|---|
|                                  |   |

AGENCY: Douglas County

MONTH/YEAR: 2010



# **GENERAL INFORMATION**

# Time of Day

| 0000-0259 | 29  |
|-----------|-----|
| 0300-0559 | 12  |
| 0600-0859 | 10  |
| 0900-1159 | 15  |
| 1200-1459 | 35  |
| 1500-1759 | 34  |
| 1800-2059 | 44  |
| 2100-2359 | 36  |
|           |     |
| TOTAL     | 215 |

# Weapon Used

| Blunt Object       | 2   |
|--------------------|-----|
| Handgun            | 0   |
| Hands/Fist/Feet    | 204 |
| Knife/Cutting Inst | 1   |
| Other Firearm      | 0   |
| Other Weapon       | 6   |
| Unknown            | 1   |
|                    |     |
| TOTAL              | 214 |

### **Number of Mutual Combatant Incidents**

| Number of Incidents | 38 |
|---------------------|----|
|---------------------|----|

### **Number of Children Present**

| 31<br>19 |
|----------|
| 9        |
|          |
| 17       |
| 17       |
| 8        |
| 19       |
| 0        |
| 21       |
|          |

# Victim Relationship to Offender

| Cohabitant          | 43  |
|---------------------|-----|
| Spouse              | 52  |
| Dating              | 52  |
| Child in Common     | 15  |
| Blood Relative      | 28  |
| Parent              | 26  |
| Child               | 9   |
| Former Spouse       | 8   |
| Former Dating       | 6   |
| Former Cohabitant   | 0   |
| Related by Marriage | 4   |
|                     |     |
| TOTAL               | 243 |

AGENCY: Douglas County

MONTH/YEAR: 2010



# **OFFENDER INFORMATION**

### Male Offender

| Age      | Total | Race      | Total |
|----------|-------|-----------|-------|
| Under 18 | 15    | White     | 135   |
| 18-24    | 27    | Black     | 4     |
| 25-34    | 39    | Am Indian | 1     |
| 35-44    | 27    | Asian     | 0     |
| 45-54    | 22    | Unknown   | 5     |
| 55-64    | 9     |           |       |
| 65 over  | 5     | Ethnicity |       |
| Unknown  | 1     | Hispanic  | 19    |
| TOTAL    | 145   |           | 145   |

| Injuries   | Total | Medical  | Total |
|------------|-------|----------|-------|
| Minor      | 31    | 1st Aid  | 2     |
| Moderate   | 2     | Hospital | 3     |
| No Visible | 99    | None     | 100   |
| Severe     | 0     | Refused  | 25    |

|                            | Total |
|----------------------------|-------|
| Alcohol/Drug Use Suspected | 73    |
| DV Card Given              | 25    |
| PO in Effect               | 1     |
|                            | 0     |

### Female Offender

| Age      | Total | Race      | Total |
|----------|-------|-----------|-------|
| Under 18 | 16    | White     | 92    |
| 18-24    | 15    | Black     | 2     |
| 25-34    | 23    | Am Indian | 0     |
| 35-44    | 23    | Asian     | 1     |
| 45-54    | 17    | Unknown   | 2     |
| 55-64    | 2     |           |       |
| 65 over  | 1     | Ethnicity |       |
| Unknown  | 0     | Hispanic  | 5     |
| TOTAL    | 97    |           | 97    |

| Injuries   | Total | Medical  | Total |
|------------|-------|----------|-------|
| Minor      | 26    | 1st Aid  | 1     |
| Moderate   | 2     | Hospital | 2     |
| No Visible | 67    | None     | 65    |
| Severe     | 0     | Refused  | 28    |

|                            | Total |
|----------------------------|-------|
| Alcohol/Drug Use Suspected | 45    |
| DV Card Given              | 21    |
| PO in Effect               | 0     |
|                            | 0     |

| AGENCY: Douglas County |
|------------------------|
|------------------------|

MONTH/YEAR: 2010



# **VICTIM INFORMATION**

# Male Victims

| Age      | Total | Race      | Total |
|----------|-------|-----------|-------|
| Under 18 | 8     | White     | 91    |
| 18-24    | 15    | Black     | 2     |
| 25-34    | 23    | Am Indian | 1     |
| 35-44    | 21    | Asian     | 0     |
| 45-54    | 17    | Unknown   | 1     |
| 55-64    | 7     |           | 0     |
| 65 over  | 4     | Ethnicity |       |
| Unknown  | 0     | Hispanic  | 7     |
| TOTAL    | 95    |           | 95    |

| Injuries   | Total | Medical  | Total |
|------------|-------|----------|-------|
| Minor      | 53    | 1st Aid  | 0     |
| Moderate   | 8     | Hospital | 2     |
| No Visible | 32    | None     | 49    |
| Severe     | 0     | Refused  | 42    |

|                            | Total |    |
|----------------------------|-------|----|
| Alcohol/Drug Use Suspected |       | 35 |
| DV Card Given              |       | 56 |
| PO in Effect               |       | 1  |

#### Female Victims

| Age      | Total | Race      | Total |
|----------|-------|-----------|-------|
| Under 18 | 15    | White     | 142   |
| 18-24    | 26    | Black     | 0     |
| 25-34    | 38    | Am Indian | 2     |
| 35-44    | 34    | Asian     | 3     |
| 45-54    | 25    | Unknown   | 3     |
| 55-64    | 10    |           | 0     |
| 65 over  | 2     | Ethnicity | 0     |
| Unknown  | 0     | Hispanic  | 15    |
| TOTAL    | 150   |           | 150   |

| Injuries   | Total | Medical  | Total |
|------------|-------|----------|-------|
| Minor      | 84    | 1st Aid  | 3     |
| Moderate   | 12    | Hospital | 8     |
| No Visible | 52    | None     | 71    |
| Severe     | 1     | Refused  | 67    |

|                            | lotal |
|----------------------------|-------|
| Alcohol/Drug Use Suspected | 56    |
| DV Card Given              | 101   |
| PO in Effect               | 3     |
|                            |       |

| AGENCY:     | Elko County | Nevada Depa | riment of |
|-------------|-------------|-------------|-----------|
| MONTH/YEAR: | 2010        |             |           |

# **ARRESTEE INFORMATION**

### Male Aggressors

| Number of Males Arrested     | 85  |
|------------------------------|-----|
| Number of Males Not Arrested | 111 |
| Total                        | 196 |

# Mitigating Circumstances for Not Arrested

| Aggressor undetermined       | 40  |
|------------------------------|-----|
| Gone upon arrival            | 20  |
| No evidence of injury        | 37  |
| Not reported within 24 hours | 6   |
| Other                        | 9   |
| Unknown                      | 0   |
|                              | 0   |
|                              | 0   |
| Total                        | 112 |

# Other Males Arrested at the Scene (i.e. not part of the domestic relationship)

| Number of Other Males Arrested | 4 |
|--------------------------------|---|
|                                |   |

### Female Aggressors

| Number of Females Arrested     | 28  |
|--------------------------------|-----|
| Number of Females Not Arrested | 76  |
| Total                          | 104 |

# Mitigating Circumstances for Not Arrested

| Aggressor undetermined       | 40 |
|------------------------------|----|
| Gone upon arrival            | 6  |
| No evidence of injury        | 22 |
| Not reported within 24 hours | 2  |
| Other                        | 8  |
| Unknown                      | 0  |
|                              | 0  |
|                              | 0  |
| Total                        | 78 |

| Number of Other Females Arrested | 0 |
|----------------------------------|---|
|                                  |   |

AGENCY: Elko County

MONTH/YEAR: 2010



# **GENERAL INFORMATION**

# Time of Day

| 0000-0259 | 41  |
|-----------|-----|
| 0300-0559 | 23  |
| 0600-0859 | 19  |
| 0900-1159 | 29  |
| 1200-1459 | 24  |
| 1500-1759 | 40  |
| 1800-2059 | 46  |
| 2100-2359 | 48  |
|           |     |
| TOTAL     | 270 |

# Weapon Used

| Blunt Object | 8       |
|--------------|---------|
| Handgun      | 0       |
| Hands/Fist/  | eet 258 |
| Knife/Cuttin | Inst 6  |
| Other Firea  | າ 0     |
| Other Weap   | n 8     |
| Unknown      | 1       |
|              |         |
| TOTAL        | 281     |
|              |         |

#### **Number of Mutual Combatant Incidents**

| Number of Incidents | 45 |
|---------------------|----|
|---------------------|----|

### Number of Children Present

| ages 0-3    | 76  |
|-------------|-----|
| ages 4-6    | 31  |
| ages 7-9    | 16  |
| ages 10-12  | 21  |
| ages 13-15  | 16  |
| ages 16-18  | 17  |
| age unknown | 7   |
| TOTAL       | 184 |
|             |     |

# Victim Relationship to Offender

| Cohabitant          | 69  |
|---------------------|-----|
| Spouse              | 67  |
| Dating              | 74  |
| Child in Common     | 45  |
| Blood Relative      | 29  |
| Parent              | 25  |
| Child               | 15  |
| Former Spouse       | 9   |
| Former Dating       | 13  |
| Former Cohabitant   | 6   |
| Related by Marriage | 8   |
|                     |     |
| TOTAL               | 360 |

AGENCY: Elko County

MONTH/YEAR: 2010



# **OFFENDER INFORMATION**

### Male Offender

| Age      | Total | Race      | Total |
|----------|-------|-----------|-------|
| Under 18 | 12    | White     | 176   |
| 18-24    | 55    | Black     | 2     |
| 25-34    | 54    | Am Indian | 12    |
| 35-44    | 43    | Asian     | 1     |
| 45-54    | 21    | Unknown   | 4     |
| 55-64    | 7     |           |       |
| 65 over  | 1     | Ethnicity |       |
| Unknown  | 2     | Hispanic  | 39    |
| TOTAL    | 195   |           | 211   |

| Injuries   | Total | Medical  | Total |
|------------|-------|----------|-------|
| Minor      | 52    | 1st Aid  | 4     |
| Moderate   | 2     | Hospital | 2     |
| No Visible | 97    | None     | 116   |
| Severe     | 0     | Refused  | 13    |

|                            | Total |
|----------------------------|-------|
| Alcohol/Drug Use Suspected | 88    |
| DV Card Given              | 8     |
| PO in Effect               | 0     |
|                            | 0     |

### Female Offender

| Age      | Total | Race      | Total |
|----------|-------|-----------|-------|
| Under 18 | 11    | White     | 93    |
| 18-24    | 24    | Black     | 2     |
| 25-34    | 37    | Am Indian | 6     |
| 35-44    | 17    | Asian     | 1     |
| 45-54    | 10    | Unknown   | 0     |
| 55-64    | 3     |           |       |
| 65 over  | 0     | Ethnicity |       |
| Unknown  | 0     | Hispanic  | 12    |
| TOTAL    | 102   |           | 102   |

| Injuries   | Total | Medical  | Total |
|------------|-------|----------|-------|
| Minor      | 35    | 1st Aid  | 0     |
| Moderate   | 4     | Hospital | 2     |
| No Visible | 41    | None     | 49    |
| Severe     | 0     | Refused  | 17    |

|                            | Total |
|----------------------------|-------|
| Alcohol/Drug Use Suspected | 39    |
| DV Card Given              | 16    |
| PO in Effect               | 0     |
|                            | 0     |

| AGENCY: | Elko County |
|---------|-------------|
|         |             |

MONTH/YEAR: 2010



# **VICTIM INFORMATION**

# Male Victims

| Age      | Total | Race      | Total |
|----------|-------|-----------|-------|
| Under 18 | 5     | White     | 106   |
| 18-24    | 29    | Black     | 1     |
| 25-34    | 32    | Am Indian | 8     |
| 35-44    | 22    | Asian     | 1     |
| 45-54    | 12    | Unknown   | 0     |
| 55-64    | 5     |           | 0     |
| 65 over  | 1     | Ethnicity |       |
| Unknown  | 0     | Hispanic  | 26    |
| TOTAL    | 106   |           | 116   |

| Injuries   | Total | Medical  | Total |
|------------|-------|----------|-------|
| Minor      | 59    | 1st Aid  | 2     |
| Moderate   | 5     | Hospital | 1     |
| No Visible | 36    | None     | 59    |
| Severe     | 0     | Refused  | 24    |

|                            | Total |    |
|----------------------------|-------|----|
| Alcohol/Drug Use Suspected |       | 46 |
| DV Card Given              |       | 36 |
| PO in Effect               |       | 0  |

### Female Victims

|          |       | _         |       |
|----------|-------|-----------|-------|
| Age      | Total | Race      | Total |
| Under 18 | 17    | White     | 197   |
| 18-24    | 55    | Black     | 6     |
| 25-34    | 56    | Am Indian | 7     |
| 35-44    | 37    | Asian     | 1     |
| 45-54    | 24    | Unknown   | 1     |
| 55-64    | 9     | ·         | 0     |
| 65 over  | 0     | Ethnicity | 0     |
| Unknown  | 0     | Hispanic  | 27    |
| TOTAL    | 198   | ·         | 212   |

| Injuries   | Total | Medical  | Total |
|------------|-------|----------|-------|
| Minor      | 100   | 1st Aid  | 9     |
| Moderate   | 10    | Hospital | 10    |
| No Visible | 74    | None     | 90    |
| Severe     | 2     | Refused  | 41    |

|                            | Total |     |
|----------------------------|-------|-----|
| Alcohol/Drug Use Suspected |       | 59  |
| DV Card Given              |       | 110 |
| PO in Effect               |       | 1   |

| AGENCY:     | Esmeralda County | Nevada Department of Public Safety |
|-------------|------------------|------------------------------------|
| MONTH/YEAR: | 2010             |                                    |

# **ARRESTEE INFORMATION**

### Male Aggressors

| Number of Males Arrested     | 2 |
|------------------------------|---|
| Number of Males Not Arrested | 0 |
| Total                        | 2 |

# Mitigating Circumstances for Not Arrested

| Aggressor undetermined       | 0 |
|------------------------------|---|
| Gone upon arrival            | 0 |
| No evidence of injury        | 0 |
| Not reported within 24 hours | 0 |
| Other                        | 0 |
| Unknown                      | 0 |
|                              | 0 |
|                              | 0 |
| Total                        | 0 |

Other Males Arrested at the Scene (i.e. not part of the domestic relationship)

| Number of Other Males Arrested | 0 |
|--------------------------------|---|
|                                | _ |

### Female Aggressors

| Number of Females Arrested     | 1 |
|--------------------------------|---|
| Number of Females Not Arrested | 0 |
| Total                          | 1 |

# Mitigating Circumstances for Not Arrested

| A garage ar undetermined     | 1 |
|------------------------------|---|
| Aggressor undetermined       | 0 |
| Gone upon arrival            | 0 |
| No evidence of injury        | 0 |
| Not reported within 24 hours | 0 |
| Other                        | 0 |
| Unknown                      | 0 |
|                              | 0 |
|                              | 0 |
| Total                        | 0 |

| Number of Other Females Arrested | 0 |
|----------------------------------|---|
|                                  |   |

AGENCY: Esmeralda County

MONTH/YEAR: 2010



# **GENERAL INFORMATION**

# Time of Day

| TOTAL     | 4 |
|-----------|---|
|           |   |
| 2100-2359 | 1 |
| 1800-2059 | 2 |
| 1500-1759 | 0 |
| 1200-1459 | 0 |
| 0900-1159 | 0 |
| 0600-0859 | 0 |
| 0300-0559 | 0 |
| 0000-0259 | 1 |

### 0-2059 2 age unkno

# Weapon Used

| Blunt Object       | 0 |
|--------------------|---|
| Handgun            | 0 |
| Hands/Fist/Feet    | 3 |
| Knife/Cutting Inst | 0 |
| Other Firearm      | 0 |
| Other Weapon       | 1 |
| Unknown            | 0 |
|                    |   |
| TOTAL              | 4 |

#### Number of Mutual Combatant Incidents

| Number of Incidents | 0 |
|---------------------|---|
|---------------------|---|

### **Number of Children Present**

| 0 |
|---|
| 0 |
| 0 |
| 0 |
| 1 |
| 0 |
| 0 |
| 1 |
|   |

# Victim Relationship to Offender

| Cohabitant          | 4 |
|---------------------|---|
| Spouse              | 0 |
| Dating              | 0 |
| Child in Common     | 0 |
| Blood Relative      | 0 |
| Parent              | 0 |
| Child               | 0 |
| Former Spouse       | 0 |
| Former Dating       | 0 |
| Former Cohabitant   | 0 |
| Related by Marriage | 0 |
|                     |   |
| TOTAL               | 4 |

AGENCY: Esmeralda County

MONTH/YEAR: 2010



# **OFFENDER INFORMATION**

### Male Offender

| Age      | Total | Race      | Total |
|----------|-------|-----------|-------|
| Under 18 | 0     | White     | 3     |
| 18-24    | 0     | Black     | 0     |
| 25-34    | 1     | Am Indian | 0     |
| 35-44    | 2     | Asian     | 0     |
| 45-54    | 0     | Unknown   | 0     |
| 55-64    | 0     |           |       |
| 65 over  | 0     | Ethnicity |       |
| Unknown  | 0     | Hispanic  | 0     |
| TOTAL    | 3     |           | 3     |

| Injuries   | Total | Medical  | Total |
|------------|-------|----------|-------|
| Minor      | 1     | 1st Aid  | 0     |
| Moderate   | 0     | Hospital | 0     |
| No Visible | 1     | None     | 1     |
| Severe     | 0     | Refused  | 0     |

|                            | Total |
|----------------------------|-------|
| Alcohol/Drug Use Suspected | 3     |
| DV Card Given              | 0     |
| PO in Effect               | 0     |
|                            | 0     |

### Female Offender

| Age      | Total | Race      | Total |
|----------|-------|-----------|-------|
| Under 18 |       | White     | 1     |
| 18-24    | 0     | Black     | 0     |
| 25-34    | 0     | Am Indian | 0     |
| 35-44    | 0     | Asian     | 0     |
| 45-54    | 1     | Unknown   | 0     |
| 55-64    | 0     |           |       |
| 65 over  | 0     | Ethnicity |       |
| Unknown  | 0     | Hispanic  | 0     |
| TOTAL    | 1     |           | 1     |

| Injuries   | Total | Medical  | Total |
|------------|-------|----------|-------|
| Minor      | 1     | 1st Aid  | 0     |
| Moderate   | 0     | Hospital | 0     |
| No Visible | 0     | None     | 1     |
| Severe     | 0     | Refused  | 0     |

|                            | Total |
|----------------------------|-------|
| Alcohol/Drug Use Suspected | 1     |
| DV Card Given              | 0     |
| PO in Effect               | 0     |
|                            | 0     |

| AGENCY: | Esmeralda County |
|---------|------------------|
|         |                  |

MONTH/YEAR: 2010



# **VICTIM INFORMATION**

# Male Victims

| Age      | Total | Race      | Total |
|----------|-------|-----------|-------|
| Under 18 | 0     | White     | 1     |
| 18-24    | 0     | Black     | 0     |
| 25-34    | 0     | Am Indian | 0     |
| 35-44    | 0     | Asian     | 0     |
| 45-54    | 1     | Unknown   | 0     |
| 55-64    | 0     |           | 0     |
| 65 over  | 0     | Ethnicity |       |
| Unknown  | 0     | Hispanic  | 0     |
| TOTAL    | 1     |           | 1     |

| Injuries   | Total | Medical  | Total |
|------------|-------|----------|-------|
| Minor      | 1     | 1st Aid  | 0     |
| Moderate   | 0     | Hospital | 0     |
| No Visible | 0     | None     | 1     |
| Severe     | 0     | Refused  | 0     |

|                            | Total |   |
|----------------------------|-------|---|
| Alcohol/Drug Use Suspected |       | 1 |
| DV Card Given              |       | 0 |
| PO in Effect               |       | 0 |

### Female Victims

| Age      | Total | Race      | Total |
|----------|-------|-----------|-------|
| Under 18 | 1     | White     | 3     |
| 18-24    | 1     | Black     | 0     |
| 25-34    | 0     | Am Indian | 0     |
| 35-44    | 1     | Asian     | 0     |
| 45-54    | 0     | Unknown   | 0     |
| 55-64    | 0     |           | 0     |
| 65 over  | 0     | Ethnicity | 0     |
| Unknown  | 1     | Hispanic  | 1     |
| TOTAL    | 4     |           | 3     |

| Injuries   | Total | Medical  | Total |
|------------|-------|----------|-------|
| Minor      | 2     | 1st Aid  | 0     |
| Moderate   | 0     | Hospital | 0     |
| No Visible | 1     | None     | 1     |
| Severe     | 0     | Refused  | 0     |

|                            | Total |   |
|----------------------------|-------|---|
| Alcohol/Drug Use Suspected |       | 2 |
| DV Card Given              |       | 0 |
| PO in Effect               |       | 0 |

| AGENCY:     | Eureka County | Public Safety |
|-------------|---------------|---------------|
| MONTH/YEAR: | 2010          |               |

# **ARRESTEE INFORMATION**

### Male Aggressors

| Number of Males Arrested     | 4 |
|------------------------------|---|
| Number of Males Not Arrested | 0 |
| Total                        | 4 |

# Mitigating Circumstances for Not Arrested

| Aggressor undetermined       | 0 |
|------------------------------|---|
| Gone upon arrival            | 0 |
| No evidence of injury        | 0 |
| Not reported within 24 hours | 0 |
| Other                        | 0 |
| Unknown                      | 0 |
|                              | 0 |
|                              | 0 |
| Total                        | 0 |

Other Males Arrested at the Scene (i.e. not part of the domestic relationship)

| Number of Other Males Arrested | 0 |
|--------------------------------|---|
|                                | _ |

# Female Aggressors

| Number of Females Arrested     | 0 |
|--------------------------------|---|
|                                | U |
| Number of Females Not Arrested | 0 |
| Total                          | 0 |

# Mitigating Circumstances for Not Arrested

| Aggressor undetermined       | 0 |
|------------------------------|---|
|                              | U |
| Gone upon arrival            | 0 |
| No evidence of injury        | 0 |
| Not reported within 24 hours | 0 |
| Other                        | 0 |
| Unknown                      | 0 |
|                              | 0 |
|                              | 0 |
| Total                        | 0 |

| Number of Other Females Arrested | 0 |
|----------------------------------|---|
|                                  |   |

AGENCY: Eureka County

MONTH/YEAR: 2010



# **GENERAL INFORMATION**

# Time of Day

| 0000-0259 | 0 |
|-----------|---|
| 0300-0559 | 0 |
| 0600-0859 | 0 |
| 0900-1159 | 0 |
| 1200-1459 | 0 |
| 1500-1759 | 0 |
| 1800-2059 | 2 |
| 2100-2359 | 0 |
|           |   |
| TOTAL     | 2 |

# Weapon Used

| Blunt Object       | 0 |
|--------------------|---|
| Handgun            | 0 |
| Hands/Fist/Feet    | 2 |
| Knife/Cutting Inst | 0 |
| Other Firearm      | 0 |
| Other Weapon       | 0 |
| Unknown            | 0 |
|                    |   |
| TOTAL              | 2 |

### Number of Mutual Combatant Incidents

| Number of Incidents | 0 |
|---------------------|---|
|---------------------|---|

### **Number of Children Present**

| 0 |
|---|
| 0 |
| 0 |
| 0 |
| 0 |
| 0 |
| 0 |
| 0 |
|   |

# Victim Relationship to Offender

| Cohabitant          | 0 |
|---------------------|---|
| Spouse              | 0 |
| Dating              | 0 |
| Child in Common     | 0 |
| Blood Relative      | 0 |
| Parent              | 2 |
| Child               | 0 |
| Former Spouse       | 0 |
| Former Dating       | 0 |
| Former Cohabitant   | 0 |
| Related by Marriage | 0 |
|                     |   |
| TOTAL               | 0 |

AGENCY: Eureka County

MONTH/YEAR: 2010



### **OFFENDER INFORMATION**

#### Male Offender

| Age      | Total | Race      | Total |
|----------|-------|-----------|-------|
| Under 18 | 0     | White     | 0     |
| 18-24    | 0     | Black     | 0     |
| 25-34    | 0     | Am Indian | 2     |
| 35-44    | 0     | Asian     | 0     |
| 45-54    | 2     | Unknown   | 0     |
| 55-64    | 0     |           |       |
| 65 over  | 0     | Ethnicity |       |
| Unknown  | 0     | Hispanic  | 0     |
| TOTAL    | 2     |           | 2     |

| Injuries   | Total | Medical  | Total |
|------------|-------|----------|-------|
| Minor      | 2     | 1st Aid  | 2     |
| Moderate   | 0     | Hospital | 0     |
| No Visible | 0     | None     | 0     |
| Severe     | 0     | Refused  | 2     |

|                            | Total |
|----------------------------|-------|
| Alcohol/Drug Use Suspected | 2     |
| DV Card Given              | 0     |
| PO in Effect               | 0     |
|                            |       |

| Age      | Total | Race      | Total |
|----------|-------|-----------|-------|
| Under 18 | 0     | White     | 0     |
| 18-24    | 0     | Black     | 0     |
| 25-34    | 0     | Am Indian | 0     |
| 35-44    | 0     | Asian     | 0     |
| 45-54    | 0     | Unknown   | 0     |
| 55-64    | 0     |           |       |
| 65 over  | 0     | Ethnicity |       |
| Unknown  | 0     | Hispanic  | 0     |
| TOTAL    | 0     |           | 0     |

| Injuries   | Total | Medical  | Total |
|------------|-------|----------|-------|
| Minor      | 0     | 1st Aid  | 0     |
| Moderate   | 0     | Hospital | 0     |
| No Visible | 0     | None     | 0     |
| Severe     | 0     | Refused  | 0     |

|                            | Total |
|----------------------------|-------|
| Alcohol/Drug Use Suspected | 0     |
| DV Card Given              | 0     |
| PO in Effect               | 0     |
|                            |       |

| AGENCY: | Eureka County |
|---------|---------------|
|         |               |

MONTH/YEAR: 2010



## **VICTIM INFORMATION**

### Male Victims

| Age      | Total | Race      | Total |
|----------|-------|-----------|-------|
| Under 18 | 0     | White     | 0     |
| 18-24    | 0     | Black     | 0     |
| 25-34    | 0     | Am Indian | 2     |
| 35-44    | 0     | Asian     | 0     |
| 45-54    | 2     | Unknown   | 0     |
| 55-64    | 0     |           | 0     |
| 65 over  | 0     | Ethnicity |       |
| Unknown  | 0     | Hispanic  | 0     |
| TOTAL    | 2     |           | 2     |

| Injuries   | Total | Medical  | Total |
|------------|-------|----------|-------|
| Minor      | 2     | 1st Aid  | 2     |
| Moderate   | 0     | Hospital | 0     |
| No Visible | 0     | None     | 0     |
| Severe     | 0     | Refused  | 2     |

|                            | Total |   |
|----------------------------|-------|---|
| Alcohol/Drug Use Suspected |       | 2 |
| DV Card Given              |       | 0 |
| PO in Effect               |       | 0 |

| Age      | Total | Race      | Total |
|----------|-------|-----------|-------|
| Under 18 | 0     | White     | 0     |
| 18-24    | 0     | Black     | 0     |
| 25-34    | 0     | Am Indian | 0     |
| 35-44    | 0     | Asian     | 0     |
| 45-54    | 0     | Unknown   | 0     |
| 55-64    | 0     |           | 0     |
| 65 over  | 0     | Ethnicity | 0     |
| Unknown  | 0     | Hispanic  | 0     |
| TOTAL    | 0     |           | 0     |

| Injuries   | Total | Medical  | Total |
|------------|-------|----------|-------|
| Minor      | 0     | 1st Aid  | 0     |
| Moderate   | 0     | Hospital | 0     |
| No Visible | 0     | None     | 0     |
| Severe     | 0     | Refused  | 0     |

|                            | Total |   |
|----------------------------|-------|---|
| Alcohol/Drug Use Suspected |       | 0 |
| DV Card Given              |       | 0 |
| PO in Effect               |       | 0 |

| AGENCY:     | Humboldt County | Nevada Depa | rtment of |
|-------------|-----------------|-------------|-----------|
| MONTH/YEAR: | 2010            |             |           |

### **ARRESTEE INFORMATION**

#### Male Aggressors

| Number of Males Arrested     | 59 |
|------------------------------|----|
| Number of Males Not Arrested | 40 |
| Total                        | 99 |

#### Mitigating Circumstances for Not Arrested

| Aggressor undetermined       | 12 |
|------------------------------|----|
| Gone upon arrival            | 13 |
| No evidence of injury        | 13 |
| Not reported within 24 hours | 0  |
| Other                        | 3  |
| Unknown                      | 0  |
|                              | 0  |
|                              | 0  |
| Total                        | 41 |

Other Males Arrested at the Scene (i.e. not part of the domestic relationship)

| Number of Other Males Arrested | 0 |
|--------------------------------|---|
|                                |   |

#### Female Aggressors

| Number of Females Arrested     | 15 |
|--------------------------------|----|
| Number of Females Not Arrested | 21 |
| Total                          | 36 |

#### Mitigating Circumstances for Not Arrested

| Aggressor undetermined       | 15 |
|------------------------------|----|
| Gone upon arrival            | 3  |
| No evidence of injury        | 2  |
| Not reported within 24 hours | 0  |
| Other                        | 3  |
| Unknown                      | 1  |
|                              | 0  |
|                              | 0  |
| Total                        | 24 |

| Number of Other Females Arrested | 0 |
|----------------------------------|---|
|                                  |   |

AGENCY: Humboldt County

MONTH/YEAR: 2010



### **GENERAL INFORMATION**

#### Time of Day

| 0000-0259 | 15  |
|-----------|-----|
| 0300-0559 | 7   |
| 0600-0859 | 10  |
| 0900-1159 | 11  |
| 1200-1459 | 7   |
| 1500-1759 | 19  |
| 1800-2059 | 29  |
| 2100-2359 | 25  |
|           |     |
| TOTAL     | 123 |

#### Weapon Used

| Blunt Object       | 3   |
|--------------------|-----|
| Handgun            | 0   |
| Hands/Fist/Feet    | 116 |
| Knife/Cutting Inst | 0   |
| Other Firearm      | 0   |
| Other Weapon       | 6   |
| Unknown            | 0   |
|                    |     |
| TOTAL              | 125 |

#### **Number of Mutual Combatant Incidents**

| Number of Incidents | 11 |
|---------------------|----|
|---------------------|----|

#### **Number of Children Present**

| 25 |
|----|
| 16 |
| 8  |
| 6  |
| 8  |
| 5  |
| 4  |
| 72 |
|    |

### Victim Relationship to Offender

| Cohabitant          | 35  |
|---------------------|-----|
| Spouse              | 42  |
| Dating              | 16  |
| Child in Common     | 3   |
| Blood Relative      | 8   |
| Parent              | 11  |
| Child               | 3   |
| Former Spouse       | 4   |
| Former Dating       | 4   |
| Former Cohabitant   | 0   |
| Related by Marriage | 2   |
|                     |     |
| TOTAL               | 128 |

AGENCY: Humboldt County

MONTH/YEAR: 2010



### **OFFENDER INFORMATION**

#### Male Offender

| Age      | Total | Race      | Total |
|----------|-------|-----------|-------|
| Under 18 | 2     | White     | 83    |
| 18-24    | 19    | Black     | 0     |
| 25-34    | 24    | Am Indian | 9     |
| 35-44    | 18    | Asian     | 0     |
| 45-54    | 20    | Unknown   | 1     |
| 55-64    | 10    |           |       |
| 65 over  | 0     | Ethnicity |       |
| Unknown  | 0     | Hispanic  | 15    |
| TOTAL    | 93    |           | 93    |

| Injuries   | Total | Medical  | Total |
|------------|-------|----------|-------|
| Minor      | 11    | 1st Aid  | 1     |
| Moderate   | 1     | Hospital | 2     |
| No Visible | 53    | None     | 63    |
| Severe     | 0     | Refused  | 1     |

|                            | Total |
|----------------------------|-------|
| Alcohol/Drug Use Suspected | 46    |
| DV Card Given              | 1     |
| PO in Effect               | 0     |
|                            | 0     |

| Α        | T. (.) | ·         | T. () |
|----------|--------|-----------|-------|
| Age      | Total  | Race      | Total |
| Under 18 | 2      | White     | 21    |
| 18-24    | 6      | Black     | 0     |
| 25-34    | 7      | Am Indian | 5     |
| 35-44    | 5      | Asian     | 0     |
| 45-54    | 4      | Unknown   | 0     |
| 55-64    | 2      |           |       |
| 65 over  | 0      | Ethnicity |       |
| Unknown  | 0      | Hispanic  | 1     |
| TOTAL    | 26     |           | 27    |

| Injuries   | Total | Medical  | Total |
|------------|-------|----------|-------|
| Minor      | 4     | 1st Aid  | 0     |
| Moderate   | 0     | Hospital | 0     |
| No Visible | 20    | None     | 22    |
| Severe     | 0     | Refused  | 2     |

|                            | Total |
|----------------------------|-------|
| Alcohol/Drug Use Suspected | 13    |
| DV Card Given              | 2     |
| PO in Effect               | 0     |
|                            | 0     |

| AGENCY: | Humboldt County |
|---------|-----------------|
|         |                 |

MONTH/YEAR: 2010



## **VICTIM INFORMATION**

### Male Victims

| Age      | Total | Race      | Total |
|----------|-------|-----------|-------|
| Under 18 | 1     | White     | 30    |
| 18-24    | 5     | Black     | 2     |
| 25-34    | 7     | Am Indian | 4     |
| 35-44    | 11    | Asian     | 0     |
| 45-54    | 9     | Unknown   | 2     |
| 55-64    | 5     |           | 0     |
| 65 over  | 0     | Ethnicity |       |
| Unknown  | 0     | Hispanic  | 2     |
| TOTAL    | 38    |           | 38    |

| Injuries   | Total | Medical  | Total |
|------------|-------|----------|-------|
| Minor      | 22    | 1st Aid  | 3     |
| Moderate   | 1     | Hospital | 2     |
| No Visible | 13    | None     | 27    |
| Severe     | 1     | Refused  | 6     |

|                            | Total |    |
|----------------------------|-------|----|
| Alcohol/Drug Use Suspected |       | 16 |
| DV Card Given              |       | 14 |
| PO in Effect               |       | 0  |

| Age      | Total | Race      | Total |
|----------|-------|-----------|-------|
| Under 18 | 4     | White     | 80    |
| 18-24    | 16    | Black     | 2     |
| 25-34    | 29    | Am Indian | 9     |
| 35-44    | 28    | Asian     | 0     |
| 45-54    | 10    | Unknown   | 0     |
| 55-64    | 4     |           | 0     |
| 65 over  | 0     | Ethnicity | 0     |
| Unknown  | 0     | Hispanic  | 12    |
| TOTAL    | 91    |           | 91    |

| Injuries   | Total | Medical  | Total |
|------------|-------|----------|-------|
| Minor      | 50    | 1st Aid  | 4     |
| Moderate   | 5     | Hospital | 6     |
| No Visible | 33    | None     | 50    |
| Severe     | 1     | Refused  | 29    |

|                            | Total |    |
|----------------------------|-------|----|
| Alcohol/Drug Use Suspected |       | 32 |
| DV Card Given              |       | 48 |
| PO in Effect               |       | 0  |

| AGENCY:     | Lander County | Public Safety  |
|-------------|---------------|--|
| MONTH/YEAR: | 2010          | The second secon |

### **ARRESTEE INFORMATION**

#### Male Aggressors

| Number of Males Arrested     | 0 |
|------------------------------|---|
| Number of Males Not Arrested | 0 |
| Total                        | 0 |

#### Mitigating Circumstances for Not Arrested

| Aggressor undetermined       | 0 |
|------------------------------|---|
| Gone upon arrival            | 0 |
| No evidence of injury        | 0 |
| Not reported within 24 hours | 0 |
| Other                        | 0 |
| Unknown                      | 0 |
|                              | 0 |
|                              | 0 |
| Total                        | 0 |

Other Males Arrested at the Scene (i.e. not part of the domestic relationship)

| Number of Other Males Arrested | 0 |
|--------------------------------|---|
|                                | _ |

#### Female Aggressors

| Number of Females Arrested     | 0 |
|--------------------------------|---|
| Number of Females Not Arrested | 0 |
| Total                          | 0 |

#### Mitigating Circumstances for Not Arrested

| Aggressor undetermined       | 0 |
|------------------------------|---|
| Gone upon arrival            | 0 |
| No evidence of injury        | 0 |
| Not reported within 24 hours | 0 |
| Other                        | 0 |
| Unknown                      | 0 |
|                              | 0 |
|                              | 0 |
| Total                        | 0 |

| Number of Other Females Arrested | 0 |
|----------------------------------|---|
|                                  |   |

AGENCY: Lander County

MONTH/YEAR: 2010



### **GENERAL INFORMATION**

#### Time of Day

| 0000-0259 | 5  |
|-----------|----|
| 0300-0559 | 2  |
| 0600-0859 | 0  |
| 0900-1159 | 8  |
| 1200-1459 | 5  |
| 1500-1759 | 14 |
| 1800-2059 | 16 |
| 2100-2359 | 10 |
|           |    |
| TOTAL     | 60 |

#### Weapon Used

| Blunt Object       | 4  |
|--------------------|----|
| Handgun            | 2  |
| Hands/Fist/Feet    | 46 |
| Knife/Cutting Inst | 3  |
| Other Firearm      | 0  |
| Other Weapon       | 3  |
| Unknown            | 4  |
|                    |    |
| TOTAL              | 62 |

#### **Number of Mutual Combatant Incidents**

| Number of Incidents | 0 |
|---------------------|---|
|---------------------|---|

#### Number of Children Present

| ages 0-3    | 17 |
|-------------|----|
| ages 4-6    | 7  |
| ages 7-9    | 5  |
| ages 10-12  | 11 |
| ages 13-15  | 5  |
| ages 16-18  | 6  |
| age unknown | 0  |
| TOTAL       | 51 |

#### Victim Relationship to Offender

| Cohabitant          | 6  |
|---------------------|----|
| Spouse              | 23 |
| Dating              | 14 |
| Child in Common     | 7  |
| Blood Relative      | 9  |
| Parent              | 6  |
| Child               | 4  |
| Former Spouse       | 1  |
| Former Dating       | 0  |
| Former Cohabitant   | 0  |
| Related by Marriage | 0  |
|                     |    |
| TOTAL               | 70 |

AGENCY: Lander County

MONTH/YEAR: 2010



### **OFFENDER INFORMATION**

#### Male Offender

| Age      | Total | Race      | Total |
|----------|-------|-----------|-------|
| Under 18 | 4     | White     | 46    |
| 18-24    | 9     | Black     | 0     |
| 25-34    | 18    | Am Indian | 1     |
| 35-44    | 6     | Asian     | 0     |
| 45-54    | 7     | Unknown   | 0     |
| 55-64    | 0     |           |       |
| 65 over  | 0     | Ethnicity |       |
| Unknown  | 3     | Hispanic  | 7     |
| TOTAL    | 47    |           | 47    |

| Injuries   | Total | Medical  | Total |
|------------|-------|----------|-------|
| Minor      | 8     | 1st Aid  | 0     |
| Moderate   | 1     | Hospital | 2     |
| No Visible | 33    | None     | 23    |
| Severe     | 1     | Refused  | 14    |

|                            | Total |
|----------------------------|-------|
| Alcohol/Drug Use Suspected | 24    |
| DV Card Given              | 0     |
| PO in Effect               | 0     |
|                            | 0     |

| Age      | Total | Race      | Total |
|----------|-------|-----------|-------|
| Under 18 | 5     | White     | 20    |
| 18-24    | 5     | Black     | 0     |
| 25-34    | 5     | Am Indian | 2     |
| 35-44    | 4     | Asian     | 0     |
| 45-54    | 1     | Unknown   | 0     |
| 55-64    | 2     |           |       |
| 65 over  | 0     | Ethnicity |       |
| Unknown  | 0     | Hispanic  | 2     |
| TOTAL    | 22    |           | 22    |

| _ | Injuries   | Total | Medical  | Total |
|---|------------|-------|----------|-------|
|   | Minor      | 1     | 1st Aid  | 0     |
|   | Moderate   | 0     | Hospital | 0     |
|   | No Visible | 21    | None     | 16    |
|   | Severe     | 0     | Refused  | 5     |

|                            | Total |
|----------------------------|-------|
| Alcohol/Drug Use Suspected | 3     |
| DV Card Given              | 0     |
| PO in Effect               | 0     |
|                            | 0     |

| AGENCY: | Lander County |  |
|---------|---------------|--|
|         |               |  |

MONTH/YEAR: 2010



## **VICTIM INFORMATION**

#### Male Victims

| Age      | Total | Race      | Total |
|----------|-------|-----------|-------|
| Under 18 | 3     | White     | 20    |
| 18-24    | 4     | Black     | 0     |
| 25-34    | 3     | Am Indian | 0     |
| 35-44    | 5     | Asian     | 0     |
| 45-54    | 4     | Unknown   | 0     |
| 55-64    | 1     |           | 0     |
| 65 over  | 0     | Ethnicity |       |
| Unknown  | 0     | Hispanic  | 1     |
| TOTAL    | 20    |           | 20    |

| Injuries   | Total | Medical  | Total |
|------------|-------|----------|-------|
| Minor      | 7     | 1st Aid  | 1     |
| Moderate   | 0     | Hospital | 0     |
| No Visible | 13    | None     | 12    |
| Severe     | 1     | Refused  | 7     |

|                            | Total |    |
|----------------------------|-------|----|
| Alcohol/Drug Use Suspected |       | 4  |
| DV Card Given              |       | 17 |
| PO in Effect               |       | 1  |

| Age      | Total | Race      | Total |
|----------|-------|-----------|-------|
| Under 18 | 5     | White     | 49    |
| 18-24    | 11    | Black     | 0     |
| 25-34    | 22    | Am Indian | 3     |
| 35-44    | 6     | Asian     | 0     |
| 45-54    | 6     | Unknown   | 0     |
| 55-64    | 1     |           | 0     |
| 65 over  | 0     | Ethnicity | 0     |
| Unknown  | 27    | Hispanic  | 27    |
| TOTAL    | 52    |           | 52    |

| Injuries   | Total | Medical  | Total |
|------------|-------|----------|-------|
| Minor      | 26    | 1st Aid  | 1     |
| Moderate   | 1     | Hospital | 9     |
| No Visible | 22    | None     | 15    |
| Severe     | 2     | Refused  | 23    |

|                            | Total |    |
|----------------------------|-------|----|
| Alcohol/Drug Use Suspected |       | 9  |
| DV Card Given              |       | 39 |
| PO in Effect               |       | 2  |

| AGENCY:     | Lincoln County | Public Safety |
|-------------|----------------|---------------|
| MONTH/YEAR: | 2010           |               |

### **ARRESTEE INFORMATION**

#### Male Aggressors

| Total                        | 0 |
|------------------------------|---|
| Number of Males Not Arrested | 0 |
| Number of Males Arrested     | 0 |

#### Mitigating Circumstances for Not Arrested

| Aggressor undetermined       | 0 |
|------------------------------|---|
| Gone upon arrival            | 0 |
| No evidence of injury        | 0 |
| Not reported within 24 hours | 0 |
| Other                        | 0 |
| Unknown                      | 0 |
|                              | 0 |
|                              | 0 |
| Total                        | 0 |

Other Males Arrested at the Scene (i.e. not part of the domestic relationship)

| Number of Other Males Arrested | 0 |
|--------------------------------|---|
|                                | _ |

#### Female Aggressors

| Number of Females Arrested     | 0 |
|--------------------------------|---|
| Number of Females Not Arrested | 0 |
| Total                          | 0 |

#### Mitigating Circumstances for Not Arrested

| A garage ar undetermined     | 1 |
|------------------------------|---|
| Aggressor undetermined       | 0 |
| Gone upon arrival            | 0 |
| No evidence of injury        | 0 |
| Not reported within 24 hours | 0 |
| Other                        | 0 |
| Unknown                      | 0 |
|                              | 0 |
|                              | 0 |
| Total                        | 0 |

| Number of Other Females Arrested | 0 |
|----------------------------------|---|
|                                  |   |

AGENCY: Lincoln County

MONTH/YEAR: 2010



### **GENERAL INFORMATION**

### Time of Day

| 0000 0050 | _ |
|-----------|---|
| 0000-0259 | 0 |
| 0300-0559 | 0 |
| 0600-0859 | 0 |
| 0900-1159 | 0 |
| 1200-1459 | 0 |
| 1500-1759 | 0 |
| 1800-2059 | 0 |
| 2100-2359 | 0 |
|           |   |
| TOTAL     | 0 |
| -         |   |

#### Weapon Used

| Blunt Object       | 0 |
|--------------------|---|
| Handgun            | 0 |
| Hands/Fist/Feet    | 0 |
| Knife/Cutting Inst | 0 |
| Other Firearm      | 0 |
| Other Weapon       | 0 |
| Unknown            | 0 |
|                    |   |
| TOTAL              | 0 |
|                    |   |

#### Number of Mutual Combatant Incidents

| Number of Incidents | 0 |
|---------------------|---|
|---------------------|---|

#### Number of Children Present

| 0 |
|---|
| 0 |
| 0 |
| 0 |
| 0 |
| 0 |
| 0 |
| 0 |
|   |

## Victim Relationship to Offender

| Cohabitant          | 0 |
|---------------------|---|
| Spouse              | 0 |
| Dating              | 0 |
| Child in Common     | 0 |
| Blood Relative      | 0 |
| Parent              | 0 |
| Child               | 0 |
| Former Spouse       | 0 |
| Former Dating       | 0 |
| Former Cohabitant   | 0 |
| Related by Marriage | 0 |
|                     |   |
| TOTAL               | 0 |

AGENCY: Lincoln County

MONTH/YEAR: 2010



### **OFFENDER INFORMATION**

#### Male Offender

| Age      | Total | Race      | Total |
|----------|-------|-----------|-------|
| Under 18 | 2     | White     | 15    |
| 18-24    | 0     | Black     | 0     |
| 25-34    | 8     | Am Indian | 1     |
| 35-44    | 1     | Asian     | 0     |
| 45-54    | 2     | Unknown   | 0     |
| 55-64    | 0     |           |       |
| 65 over  | 0     | Ethnicity |       |
| Unknown  | 0     | Hispanic  | 3     |
| TOTAL    | 13    |           | 16    |

| Injuries   | Total | Medical  | Total |
|------------|-------|----------|-------|
| Minor      | 0     | 1st Aid  | 0     |
| Moderate   | 1     | Hospital | 1     |
| No Visible | 11    | None     | 10    |
| Severe     | 0     | Refused  | 1     |

|                            | Total |
|----------------------------|-------|
| Alcohol/Drug Use Suspected | 7     |
| DV Card Given              | 0     |
| PO in Effect               | 0     |
|                            | 0     |

| Age      | Total | Race      | Total |
|----------|-------|-----------|-------|
|          |       |           |       |
| Under 18 | 0     | White     | 5     |
| 18-24    | 3     | Black     | 0     |
| 25-34    | 1     | Am Indian | 0     |
| 35-44    | 0     | Asian     | 0     |
| 45-54    | 0     | Unknown   | 0     |
| 55-64    | 1     |           |       |
| 65 over  | 0     | Ethnicity |       |
| Unknown  | 0     | Hispanic  | 0     |
| TOTAL    | 5     |           | 5     |

| Injuries   | Total | Medical  | Total |
|------------|-------|----------|-------|
| Minor      | 0     | 1st Aid  | 0     |
| Moderate   | 0     | Hospital | 0     |
| No Visible | 5     | None     | 5     |
| Severe     | 0     | Refused  | 0     |

|                            | Total |
|----------------------------|-------|
| Alcohol/Drug Use Suspected | 1     |
| DV Card Given              | 0     |
| PO in Effect               | 0     |
|                            | 0     |

| AGENCY: | Lincoln County |  |
|---------|----------------|--|
|         |                |  |

MONTH/YEAR: 2010



## **VICTIM INFORMATION**

### Male Victims

| Age      | Total | Race      | Total |
|----------|-------|-----------|-------|
| Under 18 | 0     | White     | 5     |
| 18-24    | 1     | Black     | 0     |
| 25-34    | 0     | Am Indian | 0     |
| 35-44    | 1     | Asian     | 0     |
| 45-54    | 2     | Unknown   | 0     |
| 55-64    | 1     |           | 0     |
| 65 over  | 0     | Ethnicity |       |
| Unknown  | 0     | Hispanic  | 0     |
| TOTAL    | 5     |           | 5     |

| Injuries   | Total | Medical  | Total |
|------------|-------|----------|-------|
| Minor      | 2     | 1st Aid  | 1     |
| Moderate   | 0     | Hospital | 0     |
| No Visible | 3     | None     | 4     |
| Severe     | 0     | Refused  | 0     |

|                            | Total |   |
|----------------------------|-------|---|
| Alcohol/Drug Use Suspected |       | 2 |
| DV Card Given              |       | 5 |
| PO in Effect               |       | 1 |

| Age      | Total | Race      | Total |
|----------|-------|-----------|-------|
| Under 18 | 2     | White     | 12    |
| 18-24    | 0     | Black     | 0     |
| 25-34    | 9     | Am Indian | 1     |
| 35-44    | 1     | Asian     | 0     |
| 45-54    | 1     | Unknown   | 0     |
| 55-64    | 0     |           | 0     |
| 65 over  | 0     | Ethnicity | 0     |
| Unknown  | 13    | Hispanic  | 13    |
| TOTAL    | 13    |           | 13    |

| Injuries   | Total | Medical  | Total |
|------------|-------|----------|-------|
| Minor      | 9     | 1st Aid  | 0     |
| Moderate   | 1     | Hospital | 4     |
| No Visible | 3     | None     | 5     |
| Severe     | 0     | Refused  | 3     |

|                            | Total |    |
|----------------------------|-------|----|
| Alcohol/Drug Use Suspected |       | 4  |
| DV Card Given              |       | 13 |
| PO in Effect               |       | 2  |

| AGENCY:     | Lyon County | Nevada Depa | rtment of |
|-------------|-------------|-------------|-----------|
| MONTH/YEAR: | 2010        |             |           |

### **ARRESTEE INFORMATION**

#### Male Aggressors

| Number of Males Arrested     | 97  |
|------------------------------|-----|
| Number of Males Not Arrested | 135 |
| Total                        | 232 |

#### Mitigating Circumstances for Not Arrested

| Aggressor undetermined       | 52  |
|------------------------------|-----|
| Gone upon arrival            | 25  |
| No evidence of injury        | 57  |
| Not reported within 24 hours | 13  |
| Other                        | 23  |
| Unknown                      | 1   |
|                              | 0   |
|                              | 0   |
| Total                        | 171 |

# Other Males Arrested at the Scene (i.e. not part of the domestic relationship)

| Number of Other Males Arrested | 12 |
|--------------------------------|----|
| Number of Other Males Arrested | 12 |

#### Female Aggressors

| Number of Females Arrested     | 40  |
|--------------------------------|-----|
| Number of Females Not Arrested | 88  |
| Total                          | 128 |

#### Mitigating Circumstances for Not Arrested

| Aggressor undetermined       | 43  |
|------------------------------|-----|
| Gone upon arrival            | 3   |
| No evidence of injury        | 27  |
| Not reported within 24 hours | 5   |
| Other                        | 23  |
| Unknown                      | 1   |
|                              | 0   |
|                              | 0   |
| Total                        | 102 |

| Number of Other Females Arrested | 4 |
|----------------------------------|---|
|                                  |   |

AGENCY: Lyon County

MONTH/YEAR: 2010



### **GENERAL INFORMATION**

#### Time of Day

| 0000-0259 | 31  |
|-----------|-----|
| 0300-0559 | 15  |
| 0600-0859 | 16  |
| 0900-1159 | 45  |
| 1200-1459 | 40  |
| 1500-1759 | 65  |
| 1800-2059 | 75  |
| 2100-2359 | 81  |
|           |     |
| TOTAL     | 368 |

#### Weapon Used

| Blunt Object       | 17  |
|--------------------|-----|
| Handgun            | 3   |
| Hands/Fist/Feet    | 334 |
| Knife/Cutting Inst | 8   |
| Other Firearm      | 0   |
| Other Weapon       | 20  |
| Unknown            | 9   |
|                    |     |
| TOTAL              | 391 |

#### **Number of Mutual Combatant Incidents**

| Number of Incidents | 21 |
|---------------------|----|
|---------------------|----|

#### **Number of Children Present**

| ages 0-3    | 92  |
|-------------|-----|
| ages 4-6    | 54  |
| ages 7-9    | 39  |
| ages 10-12  | 33  |
| ages 13-15  | 43  |
| ages 16-18  | 32  |
| age unknown | 20  |
| TOTAL       | 313 |
|             |     |

#### Victim Relationship to Offender

| Cohabitant          | 82  |
|---------------------|-----|
| Spouse              | 90  |
| Dating              | 67  |
| Child in Common     | 32  |
| Blood Relative      | 56  |
| Parent              | 39  |
| Child               | 23  |
| Former Spouse       | 5   |
| Former Dating       | 15  |
| Former Cohabitant   | 4   |
| Related by Marriage | 14  |
|                     |     |
| TOTAL               | 427 |

AGENCY: Lyon County

MONTH/YEAR: 2010



### **OFFENDER INFORMATION**

#### Male Offender

| Age      | Total | Race      | Total |
|----------|-------|-----------|-------|
| Under 18 | 21    | White     | 253   |
| 18-24    | 53    | Black     | 5     |
| 25-34    | 75    | Am Indian | 10    |
| 35-44    | 61    | Asian     | 1     |
| 45-54    | 46    | Unknown   | 4     |
| 55-64    | 8     |           |       |
| 65 over  | 8     | Ethnicity |       |
| Unknown  | 1     | Hispanic  | 26    |
| TOTAL    | 273   |           | 273   |

| Injuries   | Total | Medical  | Total |
|------------|-------|----------|-------|
| Minor      | 70    | 1st Aid  | 5     |
| Moderate   | 7     | Hospital | 3     |
| No Visible | 108   | None     | 123   |
| Severe     | 0     | Refused  | 51    |

|                            | Total |
|----------------------------|-------|
| Alcohol/Drug Use Suspected | 98    |
| DV Card Given              | 18    |
| PO in Effect               | 1     |
|                            | 0     |

| Age      | Total | Race      | Total |
|----------|-------|-----------|-------|
| Under 18 | 28    | White     | 146   |
| 18-24    | 28    | Black     | 3     |
| 25-34    | 34    | Am Indian | 5     |
| 35-44    | 35    | Asian     | 1     |
| 45-54    | 26    | Unknown   | 6     |
| 55-64    | 8     |           |       |
| 65 over  | 2     | Ethnicity |       |
| Unknown  | 0     | Hispanic  | 9     |
| TOTAL    | 161   |           | 161   |

| Injuries   | Total | Medical  | Total |
|------------|-------|----------|-------|
| Minor      | 51    | 1st Aid  | 7     |
| Moderate   | 0     | Hospital | 2     |
| No Visible | 78    | None     | 73    |
| Severe     | 0     | Refused  | 42    |

|                            | Total |
|----------------------------|-------|
| Alcohol/Drug Use Suspected | 42    |
| DV Card Given              | 25    |
| PO in Effect               | 0     |
|                            | 0     |

| AGENCY: | Lyon County |
|---------|-------------|
|         | <u> </u>    |

MONTH/YEAR: 2010



## **VICTIM INFORMATION**

### Male Victims

| Age      | Total | Race      | Total |
|----------|-------|-----------|-------|
| Under 18 | 11    | White     | 94    |
| 18-24    | 21    | Black     | 1     |
| 25-34    | 26    | Am Indian | 4     |
| 35-44    | 20    | Asian     | 0     |
| 45-54    | 25    | Unknown   | 9     |
| 55-64    | 7     |           | 0     |
| 65 over  | 6     | Ethnicity |       |
| Unknown  | 0     | Hispanic  | 16    |
| TOTAL    | 116   |           | 108   |

| Injuries   | Total | Medical  | Total |
|------------|-------|----------|-------|
| Minor      | 53    | 1st Aid  | 3     |
| Moderate   | 1     | Hospital | 1     |
| No Visible | 46    | None     | 43    |
| Severe     | 0     | Refused  | 41    |

|                            | Total |    |
|----------------------------|-------|----|
| Alcohol/Drug Use Suspected |       | 23 |
| DV Card Given              |       | 32 |
| PO in Effect               |       | 0  |

| Age      | Total | Race      | Total |
|----------|-------|-----------|-------|
| Under 18 | 10    | White     | 209   |
| 18-24    | 49    | Black     | 2     |
| 25-34    | 69    | Am Indian | 8     |
| 35-44    | 48    | Asian     | 1     |
| 45-54    | 28    | Unknown   | 3     |
| 55-64    | 16    |           | 0     |
| 65 over  | 9     | Ethnicity | 0     |
| Unknown  | 5     | Hispanic  | 17    |
| TOTAL    | 229   |           | 223   |

| Injuries   | Total | Medical  | Total |
|------------|-------|----------|-------|
| Minor      | 112   | 1st Aid  | 14    |
| Moderate   | 7     | Hospital | 6     |
| No Visible | 87    | None     | 81    |
| Severe     | 1     | Refused  | 82    |

|                            | Total |     |
|----------------------------|-------|-----|
| Alcohol/Drug Use Suspected |       | 37  |
| DV Card Given              |       | 124 |
| PO in Effect               |       | 3   |

|             |                | Nevada Department of |
|-------------|----------------|----------------------|
| AGENCY:     | Mineral County | Public Safety        |
|             |                |                      |
| MONTH/YEAR: | 2010           |                      |

### **ARRESTEE INFORMATION**

#### Male Aggressors

| Number of Males Arrested     | 8 |
|------------------------------|---|
| Number of Males Not Arrested | 0 |
| Total                        | 8 |

#### Mitigating Circumstances for Not Arrested

| Aggressor undetermined       | 0 |
|------------------------------|---|
| Gone upon arrival            | 0 |
| No evidence of injury        | 1 |
| Not reported within 24 hours | 1 |
| Other                        | 0 |
| Unknown                      | 0 |
|                              | 0 |
|                              | 0 |
| Total                        | 2 |

Other Males Arrested at the Scene (i.e. not part of the domestic relationship)

| Number of Other Males Arrested | 0 |
|--------------------------------|---|
|                                |   |

#### Female Aggressors

| Number of Complete Assessed    | 1 0 |
|--------------------------------|-----|
| Number of Females Arrested     | 3   |
| Number of Females Not Arrested | 0   |
| Total                          | 3   |

#### Mitigating Circumstances for Not Arrested

| Aggressor undetermined       | 0 |
|------------------------------|---|
|                              | U |
| Gone upon arrival            | 0 |
| No evidence of injury        | 0 |
| Not reported within 24 hours | 0 |
| Other                        | 0 |
| Unknown                      | 0 |
|                              | 0 |
|                              | 0 |
| Total                        | 0 |

| l | Number of Other Females Arrested | 1 |
|---|----------------------------------|---|
|   |                                  |   |

AGENCY: Mineral County

MONTH/YEAR: 2010



### **GENERAL INFORMATION**

#### Time of Day

| 0000-0259 | 0  |
|-----------|----|
| 0300-0559 | 2  |
| 0600-0859 | 2  |
| 0900-1159 | 2  |
| 1200-1459 | 0  |
| 1500-1759 | 3  |
| 1800-2059 | 2  |
| 2100-2359 | 0  |
|           |    |
| TOTAL     | 11 |

#### Weapon Used

| Blunt Object       | 0  |
|--------------------|----|
| Handgun            | 0  |
| Hands/Fist/Feet    | 11 |
| Knife/Cutting Inst | 0  |
| Other Firearm      | 0  |
| Other Weapon       | 1  |
| Unknown            | 0  |
|                    |    |
| TOTAL              | 12 |

#### Number of Mutual Combatant Incidents

| Number of Incidents | 3 |
|---------------------|---|
|---------------------|---|

#### **Number of Children Present**

| 1 |
|---|
| 1 |
| 0 |
| 0 |
| 0 |
| 0 |
| 0 |
| 2 |
|   |

#### Victim Relationship to Offender

| Cohabitant          | 5  |
|---------------------|----|
| Spouse              | 1  |
| Dating              | 3  |
| Child in Common     | 0  |
| Blood Relative      | 0  |
| Parent              | 1  |
| Child               | 1  |
| Former Spouse       | 0  |
| Former Dating       | 1  |
| Former Cohabitant   | 0  |
| Related by Marriage | 1  |
|                     |    |
| TOTAL               | 13 |

AGENCY: Mineral County

MONTH/YEAR: 2010



### **OFFENDER INFORMATION**

#### Male Offender

| Age      | Total | Race      | Total |
|----------|-------|-----------|-------|
| Under 18 | 0     | White     | 7     |
| 18-24    | 1     | Black     | 2     |
| 25-34    | 3     | Am Indian | 1     |
| 35-44    | 0     | Asian     | 0     |
| 45-54    | 3     | Unknown   | 0     |
| 55-64    | 3     |           |       |
| 65 over  | 0     | Ethnicity |       |
| Unknown  | 0     | Hispanic  | 1     |
| TOTAL    | 10    |           | 10    |

| Injuries   | Total | Medical  | Total |
|------------|-------|----------|-------|
| Minor      | 3     | 1st Aid  | 0     |
| Moderate   | 0     | Hospital | 0     |
| No Visible | 3     | None     | 7     |
| Severe     | 0     | Refused  | 1     |

|                            | Total |
|----------------------------|-------|
| Alcohol/Drug Use Suspected | 5     |
| DV Card Given              | 0     |
| PO in Effect               | 0     |
|                            | 0     |

| ۸۵۵      | Total | Door      | Total |
|----------|-------|-----------|-------|
| Age      | rotai | Race      | Total |
| Under 18 | 0     | White     | 2     |
| 18-24    | 0     | Black     | 0     |
| 25-34    | 0     | Am Indian | 0     |
| 35-44    | 1     | Asian     | 0     |
| 45-54    | 1     | Unknown   | 0     |
| 55-64    | 0     |           |       |
| 65 over  | 0     | Ethnicity |       |
| Unknown  | 0     | Hispanic  | 0     |
| TOTAL    | 2     |           | 2     |

| Injuries   | Total | Medical  | Total |
|------------|-------|----------|-------|
| Minor      | 1     | 1st Aid  | 0     |
| Moderate   | 0     | Hospital | 0     |
| No Visible | 0     | None     | 1     |
| Severe     | 0     | Refused  | 1     |

|                            | Total |
|----------------------------|-------|
| Alcohol/Drug Use Suspected | 1     |
| DV Card Given              | 0     |
| PO in Effect               | 0     |
|                            | 0     |

| AGENCY: | Mineral County |
|---------|----------------|
|         |                |

MONTH/YEAR: 2010



## **VICTIM INFORMATION**

#### Male Victims

|          | _     | _         |       |
|----------|-------|-----------|-------|
| Age      | Total | Race      | Total |
| Under 18 | 0     | White     | 5     |
| 18-24    | 2     | Black     | 0     |
| 25-34    | 1     | Am Indian | 0     |
| 35-44    | 1     | Asian     | 0     |
| 45-54    | 0     | Unknown   | 0     |
| 55-64    | 0     |           | 0     |
| 65 over  | 1     | Ethnicity |       |
| Unknown  | 0     | Hispanic  | 2     |
| TOTAL    | 5     |           | 5     |

| Injuries   | Total | Medical  | Total |
|------------|-------|----------|-------|
| Minor      | 4     | 1st Aid  | 0     |
| Moderate   | 0     | Hospital | 0     |
| No Visible | 0     | None     | 1     |
| Severe     | 0     | Refused  | 2     |

|                            | Total |   |
|----------------------------|-------|---|
| Alcohol/Drug Use Suspected |       | 1 |
| DV Card Given              |       | 0 |
| PO in Effect               |       | 0 |

| Age      | Total | Race      | Total  |
|----------|-------|-----------|--------|
| Under 18 | 0     | White     | 5      |
| 18-24    | 1     | Black     | 5<br>2 |
| 25-34    | 1     | Am Indian | 0      |
| 35-44    | 0     | Asian     | 0      |
| 45-54    | 4     | Unknown   | 0      |
| 55-64    | 0     |           | 0      |
| 65 over  | 1     | Ethnicity | 0      |
| Unknown  | 0     | Hispanic  | 0      |
| TOTAL    | 7     |           | 7      |

| Injuries   | Total | Medical  | Total |
|------------|-------|----------|-------|
| Minor      | 2     | 1st Aid  | 0     |
| Moderate   | 0     | Hospital | 1     |
| No Visible | 1     | None     | 2     |
| Severe     | 1     | Refused  | 1     |

|                            | Total |   |
|----------------------------|-------|---|
| Alcohol/Drug Use Suspected |       | 1 |
| DV Card Given              |       | 0 |
| PO in Effect               |       | 0 |

|             |            | Nevada Department of |
|-------------|------------|----------------------|
| AGENCY:     | Nye County | —— Public Safety     |
|             |            |                      |
| MONTH/YEAR: | 2010       |                      |

### **ARRESTEE INFORMATION**

#### Male Aggressors

| Number of Males Arrested     | 194 |
|------------------------------|-----|
| Number of Males Not Arrested | 112 |
| Total                        | 306 |

#### Mitigating Circumstances for Not Arrested

| Aggressor undetermined       | 12  |
|------------------------------|-----|
| Gone upon arrival            | 67  |
| No evidence of injury        | 14  |
| Not reported within 24 hours | 6   |
| Other                        | 14  |
| Unknown                      | 1   |
|                              | 0   |
|                              | 0   |
| Total                        | 114 |

Other Males Arrested at the Scene (i.e. not part of the domestic relationship)

| Number of Other Males Arrested    | 96 |
|-----------------------------------|----|
| realised of other males / incodes |    |

#### Female Aggressors

| Number of Females Arrested     | 109 |
|--------------------------------|-----|
| Number of Females Not Arrested | 51  |
| Total                          | 160 |

#### Mitigating Circumstances for Not Arrested

| Aggressor undetermined       | 8  |
|------------------------------|----|
| Gone upon arrival            | 21 |
| No evidence of injury        | 13 |
| Not reported within 24 hours | 4  |
| Other                        | 8  |
| Unknown                      | 0  |
|                              | 0  |
|                              | 0  |
| Total                        | 54 |

| Number of Other Females Arrested 55 |
|-------------------------------------|
|-------------------------------------|

AGENCY: Nye County

MONTH/YEAR: 2010



### **GENERAL INFORMATION**

#### Time of Day

| 0000-0259 | 43  |
|-----------|-----|
| 0300-0559 | 34  |
| 0600-0859 | 30  |
| 0900-1159 | 31  |
| 1200-1459 | 54  |
| 1500-1759 | 68  |
| 1800-2059 | 105 |
| 2100-2359 | 74  |
| Unknown   | 11  |
| TOTAL     | 450 |
| -         |     |

#### **Number of Children Present**

| ages 0-3    | 21  |
|-------------|-----|
| ages 4-6    | 22  |
| ages 7-9    | 19  |
| ages 10-12  | 25  |
| ages 13-15  | 12  |
| ages 16-18  | 11  |
| age unknown | 5   |
| TOTAL       | 115 |

#### Weapon Used

| Blunt Object       | 19  |
|--------------------|-----|
| Handgun            | 9   |
| Hands/Fist/Feet    | 362 |
| Knife/Cutting Inst | 17  |
| Other Firearm      | 2   |
| Other Weapon       | 21  |
| Unknown            | 11  |
|                    |     |
| TOTAL              | 441 |

#### Victim Relationship to Offender

| 43  |
|-----|
| 104 |
| 119 |
| 7   |
| 83  |
| 16  |
| 42  |
| 6   |
| 4   |
| 7   |
| 12  |
|     |
| 447 |
|     |

#### Number of Mutual Combatant Incidents

| Number of Incidents | 243 |
|---------------------|-----|
|---------------------|-----|

| AGENCY: | Nye County |  |
|---------|------------|--|
|         |            |  |

2010



### **OFFENDER INFORMATION**

#### Male Offender

MONTH/YEAR:

| Age      | Total | Race      | Total |
|----------|-------|-----------|-------|
| Under 18 | 22    | White     | 288   |
| 18-24    | 47    | Black     | 13    |
| 25-34    | 77    | Am Indian | 0     |
| 35-44    | 56    | Asian     | 1     |
| 45-54    | 73    | Unknown   | 1     |
| 55-64    | 17    |           |       |
| 65 over  | 10    | Ethnicity |       |
| Unknown  | 1     | Hispanic  | 24    |
| TOTAL    | 303   |           | 303   |

| Injuries   | Total | Medical  | Total |
|------------|-------|----------|-------|
| Minor      | 33    | 1st Aid  | 5     |
| Moderate   | 7     | Hospital | 2     |
| No Visible | 93    | None     | 87    |
| Severe     | 1     | Refused  | 38    |

|                            | Total |
|----------------------------|-------|
| Alcohol/Drug Use Suspected | 51    |
| DV Card Given              | 2     |
| PO in Effect               | 0     |
|                            | 0     |

|          | <b>-</b> |           |       |
|----------|----------|-----------|-------|
| Age      | Total    | Race      | Total |
| Under 18 | 10       | White     | 149   |
| 18-24    | 32       | Black     | 9     |
| 25-34    | 35       | Am Indian | 0     |
| 35-44    | 29       | Asian     | 0     |
| 45-54    | 31       | Unknown   | 1     |
| 55-64    | 15       |           |       |
| 65 over  | 6        | Ethnicity |       |
| Unknown  | 1        | Hispanic  | 9     |
| TOTAL    | 159      |           | 159   |

| Injuries   | Total | Medical  | Total |
|------------|-------|----------|-------|
| Minor      | 39    | 1st Aid  | 0     |
| Moderate   | 5     | Hospital | 0     |
| No Visible | 42    | None     | 44    |
| Severe     | 0     | Refused  | 41    |

|                            | Total |
|----------------------------|-------|
| Alcohol/Drug Use Suspected | 19    |
| DV Card Given              | 1     |
| PO in Effect               | 0     |
|                            | 0     |

| AGENCY: | Nye County |
|---------|------------|
|         |            |

MONTH/YEAR: 2010



## **VICTIM INFORMATION**

### Male Victims

| Age      | Total | Race      | Total |
|----------|-------|-----------|-------|
| Under 18 | 22    | White     | 166   |
| 18-24    | 15    | Black     | 3     |
| 25-34    | 40    | Am Indian | 0     |
| 35-44    | 30    | Asian     | 2     |
| 45-54    | 31    | Unknown   | 1     |
| 55-64    | 19    |           | 0     |
| 65 over  | 15    | Ethnicity |       |
| Unknown  | 0     | Hispanic  | 11    |
| TOTAL    | 172   |           | 172   |

| Injuries   | Total | Medical  | Total |
|------------|-------|----------|-------|
| Minor      | 113   | 1st Aid  | 3     |
| Moderate   | 18    | Hospital | 5     |
| No Visible | 16    | None     | 32    |
| Severe     | 2     | Refused  | 109   |

|                            | Total |    |
|----------------------------|-------|----|
| Alcohol/Drug Use Suspected |       | 14 |
| DV Card Given              |       | 1  |
| PO in Effect               |       | 0  |

|          |       | _         |       |
|----------|-------|-----------|-------|
| Age      | Total | Race      | Total |
| Under 18 | 17    | White     | 279   |
| 18-24    | 56    | Black     | 13    |
| 25-34    | 71    | Am Indian | 0     |
| 35-44    | 63    | Asian     | 2     |
| 45-54    | 51    | Unknown   | 0     |
| 55-64    | 22    | ·         | 0     |
| 65 over  | 14    | Ethnicity | 0     |
| Unknown  | 0     | Hispanic  | 18    |
| TOTAL    | 294   | ·         | 294   |

| Injuries   | Total | Medical  | Total |
|------------|-------|----------|-------|
| Minor      | 181   | 1st Aid  | 4     |
| Moderate   | 40    | Hospital | 12    |
| No Visible | 54    | None     | 67    |
| Severe     | 8     | Refused  | 198   |

|                            | Total |    |
|----------------------------|-------|----|
| Alcohol/Drug Use Suspected |       | 17 |
| DV Card Given              |       | 10 |
| PO in Effect               |       | 0  |

| AGENCY:     | Pershing County | Nevada Department of <b>Public Sofety</b> |
|-------------|-----------------|---|
| MONTH/YEAR: | 2010            |   |

### **ARRESTEE INFORMATION**

#### Male Aggressors

| Number of Males Arrested     | 11 |
|------------------------------|----|
| Number of Males Not Arrested | 8  |
| Total                        | 19 |

#### Mitigating Circumstances for Not Arrested

| Aggressor undetermined       | 7  |
|------------------------------|----|
| Gone upon arrival            | 4  |
| No evidence of injury        | 3  |
| Not reported within 24 hours | 2  |
| Other                        | 1  |
| Unknown                      | 0  |
|                              | 0  |
|                              | 0  |
| Total                        | 17 |

Other Males Arrested at the Scene (i.e. not part of the domestic relationship)

| Number of Other Males Arrested | 3 |
|--------------------------------|---|
|                                | • |

#### Female Aggressors

| Number of Females Arrested     | 3 |
|--------------------------------|---|
| Number of Females Not Arrested | 3 |
| Total                          | 6 |

#### Mitigating Circumstances for Not Arrested

| Aggressor undetermined       | 2 |
|------------------------------|---|
| Gone upon arrival            | 0 |
| No evidence of injury        | 1 |
| Not reported within 24 hours | 0 |
| Other                        | 2 |
| Unknown                      | 0 |
|                              | 0 |
|                              | 0 |
| Total                        | 5 |

| Number of Other Females Arrested | 0 |
|----------------------------------|---|
|                                  |   |

AGENCY: Pershing County

MONTH/YEAR: 2010



### **GENERAL INFORMATION**

#### Time of Day

| 0000-0259 | 3  |
|-----------|----|
| 0300-0559 | 0  |
| 0600-0859 | 1  |
| 0900-1159 | 4  |
| 1200-1459 | 6  |
| 1500-1759 | 7  |
| 1800-2059 | 9  |
| 2100-2359 | 2  |
| Unknown   | 0  |
| TOTAL     | 32 |
| -         |    |

#### **Number of Children Present**

| ages 0-3    | 5  |
|-------------|----|
| ages 4-6    | 2  |
| ages 7-9    | 6  |
| ages 10-12  | 6  |
| ages 13-15  | 2  |
| ages 16-18  | 1  |
| age unknown | 0  |
| TOTAL       | 22 |
|             |    |

#### Weapon Used

| Blunt Object       | 0  |
|--------------------|----|
| Handgun            | 1  |
| Hands/Fist/Feet    | 28 |
| Knife/Cutting Inst | 2  |
| Other Firearm      | 0  |
| Other Weapon       | 1  |
| Unknown            | 3  |
|                    |    |
| TOTAL              | 35 |

#### Victim Relationship to Offender

| Cohabitant          | 12 |
|---------------------|----|
| Spouse              | 8  |
| Dating              | 4  |
| Child in Common     | 2  |
| Blood Relative      | 5  |
| Parent              | 6  |
| Child               | 2  |
| Former Spouse       | 0  |
| Former Dating       | 1  |
| Former Cohabitant   | 0  |
| Related by Marriage | 0  |
|                     |    |
| TOTAL               | 40 |

#### Number of Mutual Combatant Incidents

| Number of Incidents | 1 |
|---------------------|---|
|---------------------|---|

AGENCY: Pershing County

MONTH/YEAR: 2010



### **OFFENDER INFORMATION**

#### Male Offender

| Age      | Total | Race      | Total |
|----------|-------|-----------|-------|
| Under 18 | 4     | White     | 27    |
| 18-24    | 5     | Black     | 1     |
| 25-34    | 9     | Am Indian | 3     |
| 35-44    | 9     | Asian     | 0     |
| 45-54    | 3     | Unknown   | 0     |
| 55-64    | 0     |           |       |
| 65 over  | 1     | Ethnicity |       |
| Unknown  | 0     | Hispanic  | 5     |
| TOTAL    | 31    |           | 31    |

| Injuries   | Total | Medical  | Total |
|------------|-------|----------|-------|
| Minor      | 6     | 1st Aid  | 1     |
| Moderate   | 0     | Hospital | 0     |
| No Visible | 6     | None     | 14    |
| Severe     | 0     | Refused  | 5     |

|                            | Total |
|----------------------------|-------|
| Alcohol/Drug Use Suspected | 15    |
| DV Card Given              | 2     |
| PO in Effect               | 1     |
|                            | 1     |

| Age      | Total | Race      | Total |
|----------|-------|-----------|-------|
| Under 18 | 0     | White     | 4     |
| 18-24    | 4     | Black     | 0     |
| 25-34    | 1     | Am Indian | 1     |
| 35-44    | 0     | Asian     | 1     |
| 45-54    | 1     | Unknown   | 0     |
| 55-64    | 0     |           |       |
| 65 over  | 0     | Ethnicity |       |
| Unknown  | 0     | Hispanic  | 0     |
| TOTAL    | 6     |           | 6     |

| Injuries   | Total | Medical  | Total |
|------------|-------|----------|-------|
| Minor      | 2     | 1st Aid  | 0     |
| Moderate   | 0     | Hospital | 0     |
| No Visible | 3     | None     | 5     |
| Severe     | 0     | Refused  | 1     |

|                            | Total |
|----------------------------|-------|
| Alcohol/Drug Use Suspected | 1     |
| DV Card Given              | 0     |
| PO in Effect               | 0     |
|                            | 2     |

| AGENCY: | Pershing County |  |
|---------|-----------------|--|
|         |                 |  |

MONTH/YEAR: 2010



## **VICTIM INFORMATION**

#### Male Victims

| Age      | Total | Race      | Total |
|----------|-------|-----------|-------|
| Under 18 | 7     | White     | 10    |
| 18-24    | 2     | Black     | 0     |
| 25-34    | 3     | Am Indian | 4     |
| 35-44    | 2     | Asian     | 0     |
| 45-54    | 1     | Unknown   | 1     |
| 55-64    | 0     |           | 0     |
| 65 over  | 0     | Ethnicity |       |
| Unknown  | 0     | Hispanic  | 2     |
| TOTAL    | 15    |           | 15    |

| Injuries   | Total | Medical  | Total |
|------------|-------|----------|-------|
| Minor      | 5     | 1st Aid  | 0     |
| Moderate   | 1     | Hospital | 1     |
| No Visible | 0     | None     | 9     |
| Severe     | 0     | Refused  | 4     |

|                            | Total |   |
|----------------------------|-------|---|
| Alcohol/Drug Use Suspected |       | 3 |
| DV Card Given              |       | 3 |
| PO in Effect               |       | 0 |

| Age      | Total | Race      | Total |
|----------|-------|-----------|-------|
| Under 18 | 1     | White     | 21    |
| 18-24    | 3     | Black     | 1     |
| 25-34    | 8     | Am Indian | 4     |
| 35-44    | 6     | Asian     | 0     |
| 45-54    | 4     | Unknown   | 7     |
| 55-64    | 1     |           | 0     |
| 65 over  | 1     | Ethnicity | 0     |
| Unknown  | 9     | Hispanic  | 9     |
| TOTAL    | 33    |           | 33    |

| Injuries   | Total | Medical  | Total |
|------------|-------|----------|-------|
| Minor      | 6     | 1st Aid  | 0     |
| Moderate   | 0     | Hospital | 0     |
| No Visible | 7     | None     | 10    |
| Severe     | 0     | Refused  | 15    |

|                            | Total |    |
|----------------------------|-------|----|
| Alcohol/Drug Use Suspected |       | 11 |
| DV Card Given              |       | 6  |
| PO in Effect               |       | 2  |

| AGENCY:     | Storey County | Nevada Department of <b>Public Safety</b> |
|-------------|---------------|---|
| MONTH/YEAR: | 2010          |   |

### **ARRESTEE INFORMATION**

#### Male Aggressors

| Total                        | 2 |
|------------------------------|---|
| Number of Males Not Arrested | 0 |
| Number of Males Arrested     | 2 |

#### Mitigating Circumstances for Not Arrested

| Aggressor undetermined       | 0 |
|------------------------------|---|
| Gone upon arrival            | 0 |
| No evidence of injury        | 0 |
| Not reported within 24 hours | 0 |
| Other                        | 0 |
| Unknown                      | 0 |
|                              | 0 |
|                              | 0 |
| Total                        | 0 |

Other Males Arrested at the Scene (i.e. not part of the domestic relationship)

| Number of Other Males Arrested | 0 |
|--------------------------------|---|
|                                | _ |

#### Female Aggressors

| Number of Females Arrested     | 0 |
|--------------------------------|---|
| Number of Females Not Arrested | 0 |
| Total                          | 0 |

#### Mitigating Circumstances for Not Arrested

| Aggressor undetermined       | 0 |
|------------------------------|---|
|                              | U |
| Gone upon arrival            | 0 |
| No evidence of injury        | 0 |
| Not reported within 24 hours | 0 |
| Other                        | 0 |
| Unknown                      | 0 |
|                              | 0 |
|                              | 0 |
| Total                        | 0 |

| Number of Other Females Arrested | 0 |
|----------------------------------|---|
|                                  |   |

AGENCY: Storey County

MONTH/YEAR: 2010



### **GENERAL INFORMATION**

#### Time of Day

| 0000-0259 | 0  |
|-----------|----|
| 0300-0559 | 0  |
| 0600-0859 | 3  |
| 0900-1159 | 6  |
| 1200-1459 | 0  |
| 1500-1759 | 2  |
| 1800-2059 | 3  |
| 2100-2359 | 4  |
|           |    |
| TOTAL     | 18 |

#### Weapon Used

| Blunt Object       | 0  |
|--------------------|----|
| Handgun            | 0  |
| Hands/Fist/Feet    | 17 |
| Knife/Cutting Inst | 0  |
| Other Firearm      | 0  |
| Other Weapon       | 0  |
| Unknown            | 1  |
|                    |    |
| TOTAL              | 18 |

#### Number of Mutual Combatant Incidents

| Number of Incidents | 0 |
|---------------------|---|
|---------------------|---|

#### **Number of Children Present**

| 0 |
|---|
| 0 |
| 0 |
| 1 |
| 0 |
| 1 |
| 0 |
| 2 |
|   |

### Victim Relationship to Offender

| Cohabitant          | 8   |
|---------------------|-----|
| Spouse              | 5   |
| Dating              | 1   |
| Child in Common     | 0   |
| Blood Relative      | 2   |
| Parent              | 0   |
| Child               | 0 2 |
| Former Spouse       | 0   |
| Former Dating       | 0   |
| Former Cohabitant   | 0   |
| Related by Marriage | 0   |
|                     |     |
| TOTAL               | 18  |

| AGENCY: | Storey County |  |  |
|---------|---------------|--|--|
|         |               |  |  |
|         |               |  |  |

MONTH/YEAR: 2010



### **OFFENDER INFORMATION**

#### Male Offender

| Age      | Total | Race      | Total |
|----------|-------|-----------|-------|
| Under 18 | 0     | White     | 12    |
| 18-24    | 1     | Black     | 0     |
| 25-34    | 1     | Am Indian | 0     |
| 35-44    | 4     | Asian     | 0     |
| 45-54    | 6     | Unknown   | 1     |
| 55-64    | 0     |           |       |
| 65 over  | 0     | Ethnicity |       |
| Unknown  | 1     | Hispanic  | 1     |
| TOTAL    | 13    |           | 13    |

| Injuries   | Total | Medical  | Total |
|------------|-------|----------|-------|
| Minor      | 0     | 1st Aid  | 0     |
| Moderate   | 0     | Hospital | 0     |
| No Visible | 12    | None     | 9     |
| Severe     | 0     | Refused  | 0     |

|                            | Total |
|----------------------------|-------|
| Alcohol/Drug Use Suspected | 6     |
| DV Card Given              | 2     |
| PO in Effect               | 0     |
|                            | 4     |

| Age      | Total | Race      | Total |
|----------|-------|-----------|-------|
| Under 18 | 0     | White     | 3     |
| 18-24    | 0     | Black     | 0     |
| 25-34    | 2     | Am Indian | 0     |
| 35-44    | 0     | Asian     | 0     |
| 45-54    | 2     | Unknown   | 1     |
| 55-64    | 0     |           |       |
| 65 over  | 0     | Ethnicity |       |
| Unknown  | 0     | Hispanic  | 0     |
| TOTAL    | 4     |           | 4     |

| Injuries   | Total | Medical  | Total |
|------------|-------|----------|-------|
| Minor      | 0     | 1st Aid  | 0     |
| Moderate   | 0     | Hospital | 0     |
| No Visible | 4     | None     | 3     |
| Severe     | 0     | Refused  | 0     |

|                            | Total |
|----------------------------|-------|
| Alcohol/Drug Use Suspected | 1     |
| DV Card Given              | 0     |
| PO in Effect               | 0     |
|                            | 0     |

| AGENCY: | Storey County |  |
|---------|---------------|--|
|         |               |  |

MONTH/YEAR: 2010



## **VICTIM INFORMATION**

#### Male Victims

| Age      | Total | Race      | Total |
|----------|-------|-----------|-------|
| Under 18 | 1     | White     | 5     |
| 18-24    | 1     | Black     | 0     |
| 25-34    | 1     | Am Indian | 0     |
| 35-44    | 1     | Asian     | 0     |
| 45-54    | 3     | Unknown   | 3     |
| 55-64    | 1     |           | 0     |
| 65 over  | 0     | Ethnicity |       |
| Unknown  | 0     | Hispanic  | 0     |
| TOTAL    | 8     |           | 8     |

| Injuries   | Total | Medical  | Total |
|------------|-------|----------|-------|
| Minor      | 1     | 1st Aid  | 0     |
| Moderate   | 1     | Hospital | 0     |
| No Visible | 5     | None     | 4     |
| Severe     | 0     | Refused  | 1     |

|                            | Total |   |
|----------------------------|-------|---|
| Alcohol/Drug Use Suspected |       | 1 |
| DV Card Given              |       | 7 |
| PO in Effect               |       | 0 |

|          | _     | 1         |       |
|----------|-------|-----------|-------|
| Age      | Total | Race      | Total |
| Under 18 | 0     | White     | 14    |
| 18-24    | 0     | Black     | 0     |
| 25-34    | 0     | Am Indian | 0     |
| 35-44    | 5     | Asian     | 0     |
| 45-54    | 3     | Unknown   | 1     |
| 55-64    | 1     |           | 0     |
| 65 over  | 1     | Ethnicity | 0     |
| Unknown  | 5     | Hispanic  | 5     |
| TOTAL    | 15    |           | 15    |

| Injuries   | Total | Medical  | Total |
|------------|-------|----------|-------|
| Minor      | 4     | 1st Aid  | 0     |
| Moderate   | 0     | Hospital | 0     |
| No Visible | 6     | None     | 6     |
| Severe     | 0     | Refused  | 2     |

|                            | Total |    |
|----------------------------|-------|----|
| Alcohol/Drug Use Suspected |       | 2  |
| DV Card Given              |       | 10 |
| PO in Effect               |       | 0  |

|             |               | Nevada Department of |
|-------------|---------------|----------------------|
| AGENCY:     | Washoe County | Public Safety        |
|             |               |                      |
| MONTH/YEAR: | 2010          |                      |

### **ARRESTEE INFORMATION**

#### Male Aggressors

| Number of Males Arrested     | 1,293 |
|------------------------------|-------|
| Number of Males Not Arrested | 1,297 |
| Total                        | 2,590 |

#### Mitigating Circumstances for Not Arrested

| Aggressor undetermined       | 294   |
|------------------------------|-------|
| Gone upon arrival            | 507   |
| No evidence of injury        | 442   |
| Not reported within 24 hours | 47    |
| Other                        | 27    |
| Unknown                      | 1     |
|                              |       |
|                              |       |
| Total                        | 1,127 |

# Other Males Arrested at the Scene (i.e. not part of the domestic relationship)

| Number of Other Males Arrested | 13 |
|--------------------------------|----|
|                                |    |

### Female Aggressors

| Number of Females Arrested     | 586   |
|--------------------------------|-------|
| Number of Females Not Arrested | 485   |
| Total                          | 1,071 |

#### Mitigating Circumstances for Not Arrested

| Aggressor undetermined       | 216 |
|------------------------------|-----|
| Gone upon arrival            | 97  |
| No evidence of injury        | 417 |
| Not reported within 24 hours | 13  |
| Other                        | 11  |
| Unknown                      | -   |
|                              |     |
|                              |     |
| Total                        | 665 |

AGENCY: Washoe County

MONTH/YEAR: 2010



### **GENERAL INFORMATION**

#### Time of Day

| 0000-0259 | 444   |
|-----------|-------|
| 0300-0559 | 195   |
| 0600-0859 | 177   |
| 0900-1159 | 290   |
| 1200-1459 | 334   |
| 1500-1759 | 555   |
| 1800-2059 | 634   |
| 2100-2359 | 683   |
|           |       |
| TOTAL     | 3,312 |
|           |       |

### Weapon Used

| Blunt Object       | 96    |
|--------------------|-------|
| Handgun            | 17    |
| Hands/Fist/Feet    | 2,945 |
| Knife/Cutting Inst | 81    |
| Other Firearm      | 6     |
| Other Weapon       | 95    |
| Unknown            | 14    |
|                    |       |
| TOTAL              | 3,254 |

#### Number of Mutual Combatant Incidents

| Number of Incidents | 160 |
|---------------------|-----|
|---------------------|-----|

#### **Number of Children Present**

| ages 0-3                  | 596       |
|---------------------------|-----------|
| ages 4-6                  | 277       |
| ages 7-9                  | 232       |
| ages 10-12                | 217       |
| ages 13-15                | 400       |
| ages 16-18                | 251       |
| age unknown               | 59        |
| TOTAL                     | 2,032     |
| ages 16-18<br>age unknown | 251<br>59 |

### Victim Relationship to Offender

| 398   |
|-------|
| 629   |
| 1,123 |
| 315   |
| 339   |
| 340   |
| 161   |
| 39    |
| 146   |
| 21    |
| 80    |
|       |
| 3,591 |
|       |

AGENCY: Washoe County

MONTH/YEAR: 2010



#### **OFFENDER INFORMATION**

#### Male Offender

| Age      | Total | Race      | Total |
|----------|-------|-----------|-------|
| Under 18 | 198   | White     | 2,076 |
| 18-24    | 546   | Black     | 343   |
| 25-34    | 758   | Am Indian | 70    |
| 35-44    | 553   | Asian     | 48    |
| 45-54    | 378   | Unknown   | 39    |
| 55-64    | 108   |           |       |
| 65 over  | 28    | Ethnicity |       |
| Unknown  | 7     | Hispanic  | 451   |
| TOTAL    | 2,576 |           | 2,576 |

| Injuries   | Total | Medical  | Total |
|------------|-------|----------|-------|
| Minor      | 226   | 1st Aid  | 20    |
| Moderate   | 32    | Hospital | 20    |
| No Visible | 798   | None     | 776   |
| Severe     | 4     | Refused  | 135   |

#### Total

| Alcohol/Drug Use Suspected | 508 |
|----------------------------|-----|
| DV Card Given              | 41  |
| PO in Effect               | 12  |
|                            |     |

#### Female Offender

| Age      | Total | Race      | Total |
|----------|-------|-----------|-------|
| Under 18 | 163   | White     | 920   |
| 18-24    | 256   | Black     | 76    |
| 25-34    | 281   | Am Indian | 33    |
| 35-44    | 199   | Asian     | 33    |
| 45-54    | 127   | Unknown   | 22    |
| 55-64    | 43    |           |       |
| 65 over  | 6     | Ethnicity |       |
| Unknown  | 9     | Hispanic  | 131   |
| TOTAL    | 1,084 |           | 1,084 |

| Injuries   | Total | Medical  | Total |
|------------|-------|----------|-------|
| Minor      | 135   | 1st Aid  | 8     |
| Moderate   | 13    | Hospital | 14    |
| No Visible | 301   | None     | 275   |
| Severe     |       | Refused  | 85    |

#### Total

| Alcohol/Drug Use Suspected | 220 |
|----------------------------|-----|
| DV Card Given              | 49  |
| PO in Effect               | 3   |
|                            |     |

AGENCY: Washoe County

MONTH/YEAR: 2010



#### **VICTIM INFORMATION**

#### Male Victims

| Age      | Total | Race      | Total |
|----------|-------|-----------|-------|
| Under 18 | 156   | White     | 1,009 |
| 18-24    | 226   | Black     | 102   |
| 25-34    | 298   | Am Indian | 22    |
| 35-44    | 231   | Asian     | 28    |
| 45-54    | 188   | Unknown   | 39    |
| 55-64    | 77    |           |       |
| 65 over  | 22    | Ethnicity |       |
| Unknown  | 2     | Hispanic  | 165   |
| TOTAL    | 1,200 |           | 1,200 |

| Injuries   | Total | Medical  | Total |
|------------|-------|----------|-------|
| Minor      | 546   | 1st Aid  | 23    |
| Moderate   | 170   | Hospital | 10    |
| No Visible | 442   | None     | 226   |
| Severe     | 23    | Refused  | 172   |

|                            | Total |
|----------------------------|-------|
| Alcohol/Drug Use Suspected | 131   |
| DV Card Given              | 269   |
| PO in Effect               | 4     |

#### Female Victims

|          |       | _         |       |
|----------|-------|-----------|-------|
| Age      | Total | Race      | Total |
| Under 18 | 186   | White     | 2,260 |
| 18-24    | 623   | Black     | 198   |
| 25-34    | 776   | Am Indian | 73    |
| 35-44    | 533   | Asian     | 63    |
| 45-54    | 371   | Unknown   | 67    |
| 55-64    | 122   |           |       |
| 65 over  | 45    | Ethnicity |       |
| Unknown  | 5     | Hispanic  | 422   |
| TOTAL    | 2,661 |           | 2,661 |

| Injuries   | Total | Medical  | Total |
|------------|-------|----------|-------|
| Minor      | 1,040 | 1st Aid  | 51    |
| Moderate   | 412   | Hospital | 49    |
| No Visible | 1,061 | None     | 564   |
| Severe     | 99    | Refused  | 345   |

|                            | Total |
|----------------------------|-------|
| Alcohol/Drug Use Suspected | 206   |
| DV Card Given              | 769   |
| PO in Effect               | 13    |

|             |                   | Nevada Department of |
|-------------|-------------------|----------------------|
| AGENCY:     | White Pine County | Public Safety        |
|             |                   |                      |
| MONTH/YEAR: | 2010              |                      |

#### **ARRESTEE INFORMATION**

#### Male Aggressors

| Number of Males Arrested     | 24 |
|------------------------------|----|
| Number of Males Not Arrested | 4  |
| Total                        | 28 |

#### Mitigating Circumstances for Not Arrested

| Aggressor undetermined       | 0 |
|------------------------------|---|
| Gone upon arrival            | 4 |
| No evidence of injury        | 1 |
| Not reported within 24 hours | 0 |
| Other                        | 0 |
| Unknown                      | 0 |
|                              | 0 |
|                              | 0 |
| Total                        | 5 |

Other Males Arrested at the Scene (i.e. not part of the domestic relationship)

| Number of Other Males Arrested | 1 |
|--------------------------------|---|
| ·                              |   |

#### Female Aggressors

| Number of Females Not Arrested | 0 |
|--------------------------------|---|
| Total                          | 5 |

#### Mitigating Circumstances for Not Arrested

| Aggressor undetermined       | 0 |
|------------------------------|---|
|                              | U |
| Gone upon arrival            | 0 |
| No evidence of injury        | 0 |
| Not reported within 24 hours | 0 |
| Other                        | 0 |
| Unknown                      | 0 |
|                              | 0 |
|                              | 0 |
| Total                        | 0 |

Other Females Arrested at the Scene (i.e. not part of the domestic relationship)

| Number of Other Females Arrested | 0 |
|----------------------------------|---|
|                                  |   |

AGENCY: White Pine County

MONTH/YEAR: 2010



#### **GENERAL INFORMATION**

#### Time of Day

| 0000-0259 | 0  |
|-----------|----|
| 0300-0559 | 0  |
| 0600-0859 | 0  |
| 0900-1159 | 0  |
| 1200-1459 | 0  |
| 1500-1759 | 8  |
| 1800-2059 | 14 |
| 2100-2359 | 12 |
|           |    |
| TOTAL     | 34 |
| -         |    |

#### Weapon Used

| Blunt Object       | 0  |
|--------------------|----|
| Handgun            | 0  |
| Hands/Fist/Feet    | 32 |
| Knife/Cutting Inst | 1  |
| Other Firearm      | 0  |
| Other Weapon       | 1  |
| Unknown            | 0  |
|                    |    |
| TOTAL              | 34 |

#### **Number of Mutual Combatant Incidents**

| Number of Incidents | 0 |
|---------------------|---|
|---------------------|---|

#### **Number of Children Present**

| 2 |
|---|
| 0 |
| 0 |
| 0 |
| 2 |
| 2 |
| 0 |
| 6 |
|   |

| Cohabitant          | 10 |
|---------------------|----|
| Spouse              | 11 |
| Dating              | 5  |
| Child in Common     | 1  |
| Blood Relative      | 5  |
| Parent              | 2  |
| Child               | 0  |
| Former Spouse       | 0  |
| Former Dating       | 0  |
| Former Cohabitant   | 0  |
| Related by Marriage | 0  |
|                     |    |
| TOTAL               | 34 |

AGENCY: White Pine County

MONTH/YEAR: 2010



#### **OFFENDER INFORMATION**

#### Male Offender

| Age      | Total | Race      | Total |
|----------|-------|-----------|-------|
| Under 18 | 1     | White     | 28    |
| 18-24    | 5     | Black     | 0     |
| 25-34    | 10    | Am Indian | 1     |
| 35-44    | 6     | Asian     | 0     |
| 45-54    | 5     | Unknown   | 0     |
| 55-64    | 2     |           |       |
| 65 over  | 0     | Ethnicity |       |
| Unknown  | 0     | Hispanic  | 4     |
| TOTAL    | 29    |           | 29    |

| Injuries   | Total | Medical  | Total |
|------------|-------|----------|-------|
| Minor      | 2     | 1st Aid  | 0     |
| Moderate   | 1     | Hospital | 0     |
| No Visible | 22    | None     | 28    |
| Severe     | 0     | Refused  | 0     |

|                            | Total |
|----------------------------|-------|
| Alcohol/Drug Use Suspected | 13    |
| DV Card Given              | 2     |
| PO in Effect               | 0     |
|                            | 10    |

#### Female Offender

| Age      | Total | Race      | Total |
|----------|-------|-----------|-------|
| Under 18 | 0     | White     | 5     |
| 18-24    | 1     | Black     | 0     |
| 25-34    | 1     | Am Indian | 0     |
| 35-44    | 3     | Asian     | 0     |
| 45-54    | 0     | Unknown   | 0     |
| 55-64    | 0     |           |       |
| 65 over  | 0     | Ethnicity |       |
| Unknown  | 0     | Hispanic  | 3     |
| TOTAL    | 5     |           | 5     |

| Injuries   | Total | Medical  | Total |
|------------|-------|----------|-------|
| Minor      | 1     | 1st Aid  | 0     |
| Moderate   | 0     | Hospital | 0     |
| No Visible | 3     | None     | 4     |
| Severe     | 0     | Refused  | 0     |

|                            | Total |
|----------------------------|-------|
| Alcohol/Drug Use Suspected | 3     |
| DV Card Given              | 0     |
| PO in Effect               | 0     |
|                            | 2     |

| AGENCY: White Pine County |
|---------------------------|
|---------------------------|

MONTH/YEAR: 2010



#### **VICTIM INFORMATION**

#### Male Victims

| Age      | Total | Race      | Total |
|----------|-------|-----------|-------|
| Under 18 | 0     | White     | 6     |
| 18-24    | 1     | Black     | 0     |
| 25-34    | 2     | Am Indian | 0     |
| 35-44    | 0     | Asian     | 0     |
| 45-54    | 3     | Unknown   | 0     |
| 55-64    | 0     |           | 0     |
| 65 over  | 0     | Ethnicity |       |
| Unknown  | 0     | Hispanic  | 1     |
| TOTAL    | 6     |           | 6     |

| Injuries   | Total | Medical  | Total |
|------------|-------|----------|-------|
| Minor      | 4     | 1st Aid  | 0     |
| Moderate   | 1     | Hospital | 0     |
| No Visible | 0     | None     | 5     |
| Severe     | 0     | Refused  | 0     |

|                            | l otal |   |
|----------------------------|--------|---|
| Alcohol/Drug Use Suspected |        | 2 |
| DV Card Given              |        | 4 |
| PO in Effect               |        | 0 |
|                            |        |   |

#### Female Victims

| Age      | Total | Race      | Total |
|----------|-------|-----------|-------|
| Under 18 | 2     | White     | 28    |
| 18-24    | 10    | Black     | 0     |
| 25-34    | 5     | Am Indian | 0     |
| 35-44    | 4     | Asian     | 0     |
| 45-54    | 4     | Unknown   | 0     |
| 55-64    | 2     |           | 0     |
| 65 over  | 1     | Ethnicity | 0     |
| Unknown  | 0     | Hispanic  | 2     |
| TOTAL    | 28    |           | 28    |

| Injuries   | Total | Medical  | Total |
|------------|-------|----------|-------|
| Minor      | 19    | 1st Aid  | 0     |
| Moderate   | 9     | Hospital | 2     |
| No Visible | 0     | None     | 23    |
| Severe     | 0     | Refused  | 0     |

|                            | Total |    |
|----------------------------|-------|----|
| Alcohol/Drug Use Suspected |       | 10 |
| DV Card Given              |       | 23 |
| PO in Effect               |       | 0  |

# PROTECTION ORDERS



### BEOWAWE Eureka County

A small camp formed here during the 1840s and 1850s when a trading post was set up along the California Trail. An actual town didn't materialize until the arrival of the Central Pacific Railroad in 1868. A post office opened in 1870 and the town became the center of a spread out ranching community. By 1881, the town had a population of 60 and had a hotel and store. When the boom at Buckhorn began in 1909, a large power plant was constructed at Beowawe. However, the boom died in 1916 and the plant was abandoned. Today, the town continues to survive and maintains a sleepy existence. Trains still rumble through but no longer stop. The old depot was torn down in the 1980s. Many old buildings still remain and the huge foundations of the power plant are interesting.

#### **Protection Orders**

The following report will describe and summarize temporary and extended protection orders issued in the State of Nevada for the calendar year of 2010. These reports are broken down to show which orders were granted to men and to women. Also included is a listing of those orders that included custody of a minor child and available historic data.

#### **Definitions:**

#### **Temporary Protection Orders:**

Can be granted within 24 hours of receiving the application and in effect up to 30 days or until scheduled court hearing.

#### **Modified Temporary Protection Orders:**

These are temporary protection orders that have been modified by the courts since their original issuing.

#### **Extended Protection Orders:**

Awarded only after a hearing before a judge and in effect for up to one year.

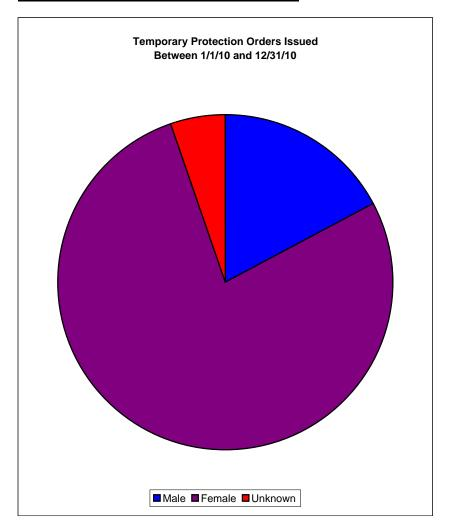
#### **Modified Extended Protection Orders:**

These are extended protection orders that have been modified by the courts since their original issuing.

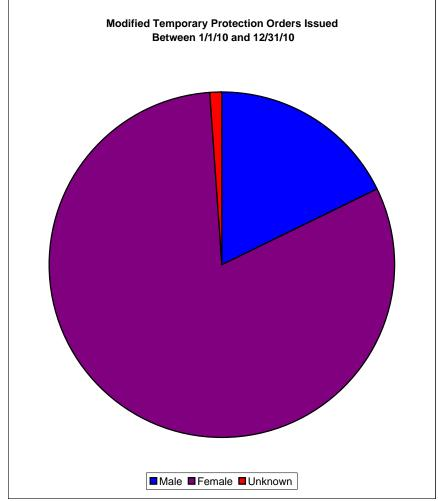
Any of the above orders can also include a grant of temporary custody of a minor child.

Please note that on the graphs you will see gender described as male, female, and unknown. Unknown includes those who entered unknown on the application, or those that did not complete the gender portion of the application.

| Temporary Protection Orders |       |     |        |  |  |  |
|-----------------------------|-------|-----|--------|--|--|--|
| Male Female Unknown Total   |       |     |        |  |  |  |
| 1,738                       | 7,824 | 537 | 10,099 |  |  |  |



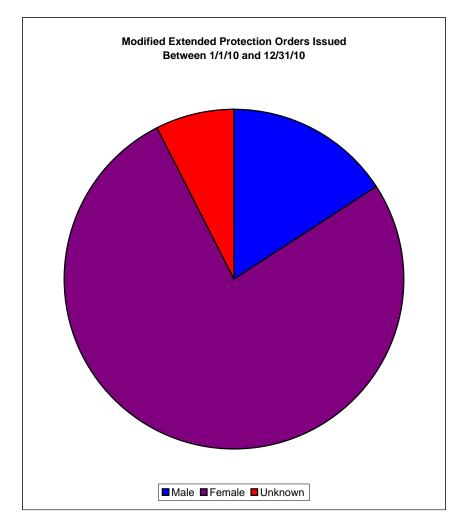
| Modified Temporary Protection Orders |     |    |       |  |  |  |
|--------------------------------------|-----|----|-------|--|--|--|
| Male Female Unknown Total            |     |    |       |  |  |  |
| 216                                  | 989 | 13 | 1,218 |  |  |  |



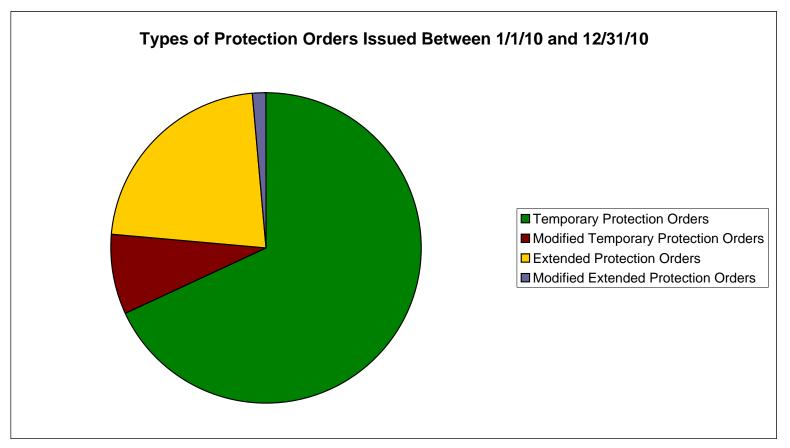
| Extended Protection Orders |       |     |       |  |  |  |
|----------------------------|-------|-----|-------|--|--|--|
| Male Female Unknown Total  |       |     |       |  |  |  |
| 496                        | 2,604 | 198 | 3,298 |  |  |  |

| Extended Protection Orders Issued Between 1/1/10 and 12/31/10 |
|---|
|   |
| ■ Male ■ Female ■ Unknown                                     |

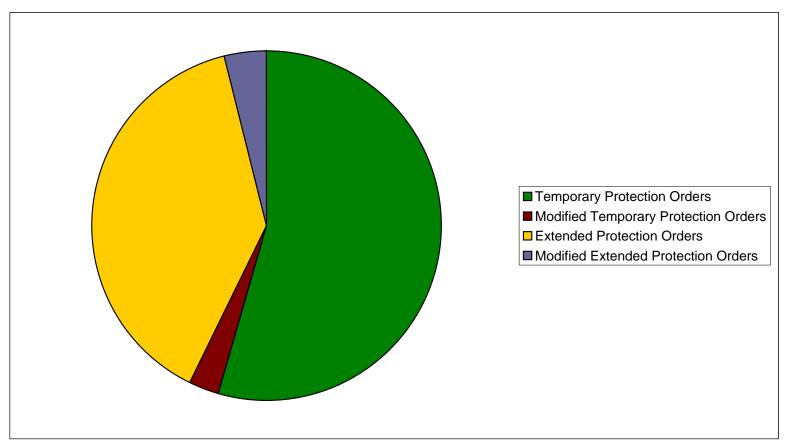
| Modified Extended Protection Orders |     |    |     |  |  |  |  |
|-------------------------------------|-----|----|-----|--|--|--|--|
| Male Female Unknown Total           |     |    |     |  |  |  |  |
| 36                                  | 173 | 17 | 226 |  |  |  |  |



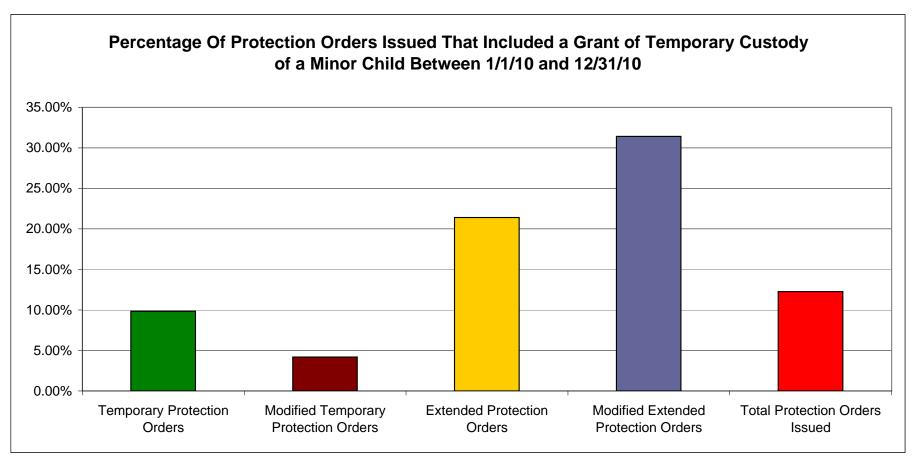
| Percentage Breakdown of Protection Orders Issued Between 1/1/10 and 12/31/10 |   |       |       |     |        |  |  |  |
|--|---|-------|-------|-----|--------|--|--|--|
|  |   |       |       |     |        |  |  |  |
|  | Temporary Protection Orders Modified Temporary Protection Orders Extended Protection Orders Modified Extended Protection Orders T |       |       |     |        |  |  |  |
| Total Orders Issued  | 10,099  | 1,218 | 3,298 | 226 | 14,841 |  |  |  |
| Percentage of Orders Issued  | 1   | 0     | 0     | 0   | 1      |  |  |  |



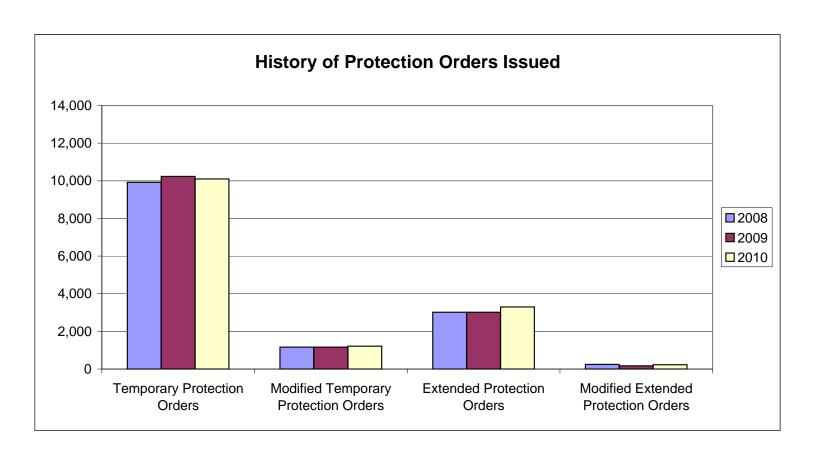
| Protection Orders Issued That Include a Grant of Temporary Custody of a Minor Child   |  |  |  |  |  |  |
|---|--|--|--|--|--|--|
| Between 1/1/10 and 12/31/10   |  |  |  |  |  |  |
|   |  |  |  |  |  |  |
| Temporary Protection Orders Modified Temporary Protection Orders Extended Protection Orders Modified Extended Protection Orders Total |  |  |  |  |  |  |
| 993 51 706 71 <b>1,82</b> 1   |  |  |  |  |  |  |



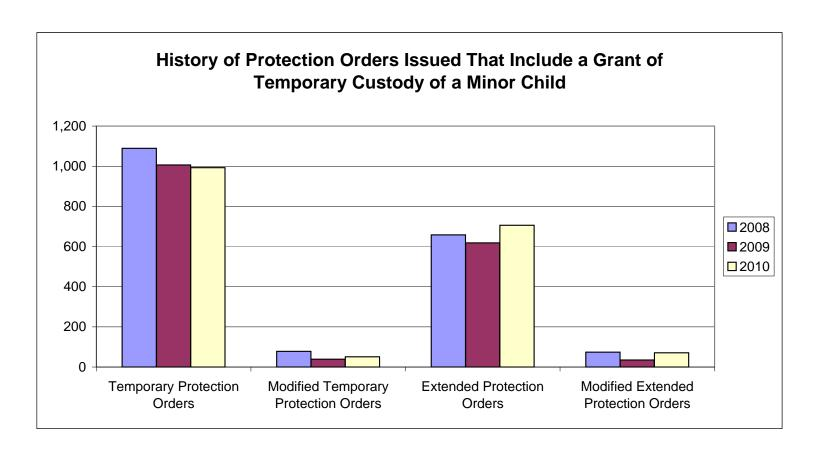
| Comparison of Protection Orders Issued and Orders Issued With a Grant of Temporary Custody of a Minor Child  |                             |       |       |     |        |  |  |  |  |
|--|-----------------------------|-------|-------|-----|--------|--|--|--|--|
|  | Between 1/1/10 and 12/31/10 |       |       |     |        |  |  |  |  |
| Temporary Protection Orders Modified Temporary Protection Orders Extended Protection Orders Modified Extended Protection Orders Total Protection Orders Issued |                             |       |       |     |        |  |  |  |  |
|  |                             |       |       |     |        |  |  |  |  |
| Total Orders Issued  | 10,099                      | 1,218 | 3,298 | 226 | 14,841 |  |  |  |  |
| Orders With Temporary Custody  | 993                         | 51    | 706   | 71  | 1,821  |  |  |  |  |
| Percentage of Orders With Grants   |                             |       |       |     |        |  |  |  |  |



|      | History of Protection Orders Issued   |       |       |     |  |  |  |  |
|------|---|-------|-------|-----|--|--|--|--|
|      | Temporary Protection Orders   Modified Temporary Protection Orders   Extended Protection Orders   Modified Extended Protection Orders |       |       |     |  |  |  |  |
| 2008 |   | 1,161 | 3,017 | 244 |  |  |  |  |
| 2009 | 10,236  | 1,163 | 3,019 | 168 |  |  |  |  |
| 2010 | 10,099  | 1,218 | 3,298 | 226 |  |  |  |  |




|      | History of Protection Orders Issued That Include a Grant of Temporary Custody of a Minor Child  |    |     |    |  |  |  |  |
|------|---|----|-----|----|--|--|--|--|
|      | Temporary Protection Orders   Modified Temporary Protection Orders   Extended Protection Orders   Modified Extended Protection Orders |    |     |    |  |  |  |  |
| 2008 | 1,089   | 78 | 658 | 74 |  |  |  |  |
| 2009 |   | 39 | 618 | 35 |  |  |  |  |
| 2010 | 993   | 51 | 706 | 71 |  |  |  |  |



# CRIMES COMMITTED AGAINST OLDER PERSONS

# SEVEN TROUGHS Pershing County

The town of Tunnel in Pershing County was started after Seven Troughs was in full production for the purpose of tunneling through the mountain and hopefully intersects the vein that was being mined at Seven Troughs. Much like the Sutro Tunnel near Virginia City it was also hoped to provide drainage for the mines and an easier way to ship the ore. There is not much left at Seven Troughs to see but there are a few foundations and street outlines. It is also a very rough road to get in, subject to flooding as it is in a very narrow canyon. At the mouth of the canyon there are the remains of another town which literally did wash away in a flash flood. That town was named Mazuma and all that is left is debris along side the road. One interesting object next to the road is an old safe that washed out of the bank.



**Brian Sandoval**Governor



Chris Perry
Director

Patrick J. Conmay Division Chief

#### Records and Technology Division

333 West Nye Lane, Suite 100 Carson City, Nevada 89706 Telephone (775) 684-6262 – Fax (775) 684-6265 www.nvrepository.state.nv.us

AB 226 was passed in the 2007 Legislature which requires the Records and Technology Division to compile statistics reporting all crimes committed against older persons in the State of Nevada. For this report an older person is defined as a person 60 years and older. This report is broken into two distinctive parts; the first is from law enforcement agencies reporting incidents involving older persons and the second is from the Division of Aging Services which investigates incidents against older persons as well as non criminal issues such as self neglect.

The data presented is based upon information submitted from the following law enforcement agencies:

**Boulder City Police Department** 

Carlin Police Department

Churchill County Sheriff's Office

Douglas County Sheriff's Office

Elko County Sheriff's Office

Elko Police Department

Fallon Police Department

Henderson Police Department

Humboldt County Sheriff's Office

Lander County Sheriff's Office

Las Vegas Metro Police Department

Lovelock Police Department

Lyon County Sheriff's Office

Mesquite Police Department

Mineral County Sheriff's Office

North Las Vegas Police Department

Nye County Sheriff's Office

Pershing County Sheriff's Office

Sparks Police Department

Storey County Sheriff's Office

Truckee Meadows Community College Police Department

**UNLV** Police Department

**UNR Police Department** 

Washoe County School Police Department

West Wendover Police Department

White Pine County Sheriff's Office

Winnemucca Police Department

Yerrington Police Department

### Crimes Committed against the Elderly (Offender Info)

#### **Totals for Agencies**

| 2010 Totals                           |      |          |      |       | RACE |       |       |                       |          |         |
|---------------------------------------|------|----------|------|-------|------|-------|-------|-----------------------|----------|---------|
|                                       | Of   | fender T | otal |       | _    |       |       | American<br>Indian or | Asian or |         |
| CLASSIFICATION OF OFFENSES            |      |          |      |       | Ī    |       |       | Alaskan               | Pacific  |         |
| Committed Against Persons 60 or older | M    | F        | U    | Total |      | White | Black | Native                | Islander | Unknown |
| Murder and Non negligent              |      |          |      |       |      |       |       |                       |          |         |
| Manslaughter                          | 8    | 2        | 0    | 10    |      | 7     | 3     | 0                     | 0        | 0       |
| Manslaughter by                       |      |          |      |       |      |       |       |                       |          |         |
| Negligence                            | 0    | 0        | 0    | 0     | ļ    | 0     | 0     | 0                     | 0        | 0       |
| Forcible Rape                         | 5    | 0        | 2    | 7     |      | 4     | 0     | 0                     | 1        | 2       |
| Robbery                               | 259  | 36       | 24   | 319   |      | 158   | 130   | 0                     | 3        | 28      |
| Aggravated Assault                    | 216  | 91       | 13   | 320   |      | 211   | 70    | 2                     | 21       | 16      |
| BurglaryBreaking                      |      |          |      |       | 1    |       |       |                       |          |         |
| or Entering                           | 258  | 75       | 456  | 789   |      | 225   | 94    | 2                     | 1        | 467     |
| LarcenyTheft                          |      |          |      |       | Î    |       |       |                       |          |         |
| Ex Purse snatching, pick pocketing    | 442  | 234      | 388  | 1064  |      | 458   | 175   | 0                     | 22       | 411     |
| Motor Vehicle Theft                   | 90   | 56       | 144  | 290   |      | 115   | 28    | 0                     | 1        | 146     |
| Other Assaults                        | 602  | 333      | 11   | 946   |      | 718   | 159   | 4                     | 42       | 23      |
| Arson                                 | 0    | 0        | 0    | 0     |      | 0     | 0     | 0                     | 0        | 0       |
| Forgery & Counterfeiting              | 80   | 74       | 44   | 198   |      | 101   | 36    | 1                     | 4        | 56      |
| Fraud / Exploitation                  | 149  | 113      | 128  | 390   |      | 175   | 26    | 0                     | 11       | 178     |
| Neglect                               | 34   | 44       | 17   | 95    |      | 53    | 7     | 0                     | 9        | 26      |
| Isolation                             | 0    | 0        | 0    | 0     |      | 0     | 0     | 0                     | 0        | 0       |
| Vandalism                             | 129  | 35       | 188  | 352   |      | 124   | 32    | 0                     | 5        | 191     |
| Sex Offenses (except Forcible Rape)   | 25   | 2        | 5    | 32    |      | 21    | 2     | 0                     | 2        | 7       |
| All Other Offenses                    | 368  | 186      | 99   | 653   |      | 436   | 79    | 0                     | 16       | 122     |
| GRAND TOTAL                           | 2665 | 1281     | 1519 | 5465  |      | 2806  | 841   | 9                     | 138      | 1673    |
| OTOTAL TOTAL                          | 2000 | 1201     | 1010 | J-0J  |      | 2000  | 071   |                       | 100      | 1073    |

#### Time of Day

| 0000-0259 | 1724 |
|-----------|------|
| 0300-0559 | 342  |
| 0600-0859 | 670  |
| 0900-1159 | 1157 |
| 1200-1459 | 1305 |
| 1500-1759 | 1250 |
| 1800-2059 | 1051 |
| 2100-2359 | 946  |
| Unknown   | 531  |
| TOTAL     | 8976 |

| Known Associate          | 706  |
|--------------------------|------|
| Care taker/Medical Staff | 63   |
| Family                   | 497  |
| Stranger                 | 4778 |
| Unknown                  | 3445 |
|                          |      |
| TOTAL                    | 9489 |

#### **Totals for Agencies**

### Crimes Committed against the Elderly (Victim Info)

|  | 2010 Totals |           |    |       |   | RACE     |       |           |          |         |  |
|--|-------------|-----------|----|-------|---|----------|-------|-----------|----------|---------|--|
|  |             |           |    |       |   |          |       | American  | Asian    |         |  |
| OLA COLEIO ATION OF OFFENORO             | V           | ictim Tot | al | ı     | ì |          |       | Indian or | or       |         |  |
| CLASSIFICATION OF OFFENSES               |             | _         |    |       |   | \A/I=:4= | DII-  | Alaskan   | Pacific  | l       |  |
| Committed Against Persons 60 or older    | М           | F         | U  | Total |   | White    | Black | Native    | Islander | Unknown |  |
| Murder and Non negligent<br>Manslaughter | 5           | 5         | 0  | 10    |   | 8        | 1     | 0         | 1        | 0       |  |
| Manslaughter by                          | Ů           | Ů         |    |       |   | Ť        |       | Ů         | <u> </u> |         |  |
| Negligence                               | 0           | 0         | 0  | 0     |   | 0        | 0     | 0         | 0        | 0       |  |
| Forcible Rape                            | 1           | 10        | 0  | 11    |   | 9        | 2     | 0         | 0        | 0       |  |
| Robbery                                  | 167         | 113       | 2  | 282   |   | 220      | 31    | 1         | 24       | 6       |  |
| Aggravated Assault                       | 400         | 444       | _  | 0.40  |   | 054      | 50    |           | -00      | -       |  |
| BurglaryBreaking                         | 199         | 144       | 5  | 348   |   | 251      | 59    | 1         | 30       | 7       |  |
| or Entering                              | 1183        | 979       | 10 | 2172  |   | 1764     | 199   | 14        | 162      | 37      |  |
| LarcenyTheft                             |             |           |    |       |   |          |       |           |          |         |  |
| Ex Purse snatching, pick pocketing       | 1244        | 924       | 29 | 2197  |   | 1828     | 191   | 5         | 101      | 72      |  |
| Motor Vehicle Theft                      | 500         | 269       | 2  | 771   |   | 623      | 88    | 2         | 48       | 10      |  |
| Other Assaults                           | 532         | 487       | 1  | 1020  |   | 813      | 135   | 3         | 56       | 13      |  |
| Arson                                    | 0           | 1         | 1  | 2     |   | 1        | 0     | 0         | 0        | 1       |  |
| Forgery & Counterfeiting                 | 259         | 298       | 1  | 558   |   | 470      | 47    | 1         | 21       | 19      |  |
| Fraud / Exploitation                     | 318         | 379       | 12 | 709   |   | 561      | 71    | 1         | 23       | 53      |  |
| Neglect                                  | 34          | 64        | 10 | 108   |   | 72       | 8     | 1         | 4        | 23      |  |
| Isolation                                | 0           | 0         | 0  | 0     |   | 0        | 0     | 0         | 0        | 0       |  |
| Vandalism                                | 446         | 320       | 6  | 772   |   | 600      | 105   | 3         | 44       | 20      |  |
| Sex Offenses (except Forcible Rape)      | 19          | 27        | 0  | 46    |   | 30       | 12    | 0         | 3        | 1       |  |
| All Other Offenses                       | 365         | 379       | 3  | 747   |   | 621      | 62    | 1         | 42       | 21      |  |
| GRAND TOTAL                              | 5272        | 4399      | 82 | 9753  |   | 7871     | 1011  | 33        | 559      | 283     |  |

#### FEMALE VICTIMS

| Age           | Total | Race      | Total |
|---------------|-------|-----------|-------|
| 60-69         | 2689  | White     | 3505  |
| 70-79         | 1160  | Black     | 495   |
| 80-89         | 483   | Am Indian | 12    |
| 90-99         | 70    | Asian     | 283   |
| 100 and older | 0     | Unknown   | 105   |
|               |       |           |       |
|               |       | Ethnicity |       |
|               |       | Hispanic  | 14    |
| TOTAL         | 4402  |           | 4400  |

| Age           | Total | Race      | Total |
|---------------|-------|-----------|-------|
| 60-69         | 3442  | White     | 4368  |
| 70-79         | 1342  | Black     | 512   |
| 80-89         | 432   | Am Indian | 21    |
| 90-99         | 54    | Asian     | 276   |
| 100 and older | 0     | Unknown   | 106   |
|               |       |           |       |
|               |       | Ethnicity |       |
|               |       | Hispanic  | 38    |
| TOTAL         | 5270  |           | 5283  |

### Crimes Committed against the Elderly (Offender Info)

#### **Carson City**

| 2010 Totals                           |                |          |      |       |   |       |       | RACE                  |             |         |
|---------------------------------------|----------------|----------|------|-------|---|-------|-------|-----------------------|-------------|---------|
|                                       | Offender Total |          |      |       |   |       |       | American<br>Indian or | Asian<br>or |         |
| CLASSIFICATION OF OFFENSES            | Oil            | enuer re | Jiai |       | 1 |       |       | Alaskan               | Pacific     |         |
| Committed Against Persons 60 or older | М              | F        | U    | Total |   | White | Black | Native                |             | Unknown |
| Murder and Non negligent              |                |          |      |       |   |       |       |                       |             |         |
| Manslaughter                          | 0              | 0        | 0    | 0     |   | 0     | 0     | 0                     | 0           | 0       |
| Manslaughter by                       |                |          |      |       |   |       |       |                       |             |         |
| Negligence                            | 0              | 0        | 0    | 0     |   | 0     | 0     | 0                     | 0           | 0       |
| Forcible Rape                         | 0              | 0        | 0    | 0     |   | 0     | 0     | 0                     | 0           | 0       |
| Robbery                               | 0              | 0        | 0    | 0     |   | 0     | 0     | 0                     | 0           | 0       |
| Aggravated Assault                    | 0              | 0        | 0    | 0     |   | 0     | 0     | 0                     | 0           | 0       |
| BurglaryBreaking                      |                |          |      |       | 1 |       |       |                       |             |         |
| or Entering                           | 0              | 0        | 0    | 0     |   | 0     | 0     | 0                     | 0           | 0       |
| LarcenyTheft                          |                |          |      |       | 1 |       |       |                       |             |         |
| Ex Purse snatching, pick pocketing    | 0              | 0        | 0    | 0     |   | 0     | 0     | 0                     | 0           | 0       |
| Motor Vehicle Theft                   | 0              | 0        | 0    | 0     |   | 0     | 0     | 0                     | 0           | 0       |
| Other Assaults                        | 0              | 0        | 0    | 0     |   | 0     | 0     | 0                     | 0           | 0       |
| Arson                                 | 0              | 0        | 0    | 0     |   | 0     | 0     | 0                     | 0           | 0       |
| Forgery & Counterfeiting              | 0              | 0        | 0    | 0     |   | 0     | 0     | 0                     | 0           | 0       |
| Fraud / Exploitation                  | 0              | 0        | 0    | 0     |   | 0     | 0     | 0                     | 0           | 0       |
| Neglect                               | 0              | 0        | 0    | 0     |   | 0     | 0     | 0                     | 0           | 0       |
| Isolation                             | 0              | 0        | 0    | 0     |   | 0     | 0     | 0                     | 0           | 0       |
| 130/ation                             | U              | U        | U    | U     |   | U     | U     | U                     | U           | U       |
| Vandalism                             | 0              | 0        | 0    | 0     |   | 0     | 0     | 0                     | 0           | 0       |
| Sex Offenses (except Forcible Rape)   | 0              | 0        | 0    | 0     |   | 0     | 0     | 0                     | 0           | 0       |
| All Other Offenses                    | 0              | 0        | 0    | 0     |   | 0     | 0     | 0                     | 0           | 0       |
| GRAND TOTAL                           | 0              | 0        | 0    | 0     |   | 0     | 0     | 0                     | 0           | 0       |

#### Time of Day

| 0000-0259 | 0 |
|-----------|---|
| 0300-0559 | 0 |
| 0600-0859 | 0 |
| 0900-1159 | 0 |
| 1200-1459 | 0 |
| 1500-1759 | 0 |
| 1800-2059 | 0 |
| 2100-2359 | 0 |
| Unknown   | 0 |
| TOTAL     | 0 |

| Known Associate          | 0 |
|--------------------------|---|
| Care taker/Medical Staff | 0 |
| Family                   | 0 |
| Stranger                 | 0 |
| Unknown                  | 0 |
|                          |   |
| TOTAL                    | 0 |

### Crimes Committed against the Elderly (Victim Info)

#### **Carson City**

| 2010 Totals                           |   |           |    |       |   | RACE  |          |           |          |         |
|---------------------------------------|---|-----------|----|-------|---|-------|----------|-----------|----------|---------|
|                                       |   |           |    |       |   |       | American | Asian     |          |         |
|                                       | V | ictim Tot | al |       | ı |       |          | Indian or | or       |         |
| CLASSIFICATION OF OFFENSES            |   |           |    |       |   |       |          | Alaskan   | Pacific  |         |
| Committed Against Persons 60 or older | M | F         | U  | Total |   | White | Black    | Native    | Islander | Unknown |
| Murder and Non negligent              | _ | _         | _  | _     |   | _     | _        | _         | _        | _       |
| Manslaughter<br>Manslaughter by       | 0 | 0         | 0  | 0     |   | 0     | 0        | 0         | 0        | 0       |
| Negligence                            | 0 | 0         | 0  | 0     |   | 0     | 0        | 0         | 0        | 0       |
| regingence                            | Ū |           |    | Ŭ     |   | Ŭ     |          | Ŭ         | Ū        |         |
| Forcible Rape                         | 0 | 0         | 0  | 0     |   | 0     | 0        | 0         | 0        | 0       |
| ·                                     |   |           |    |       |   |       |          |           |          |         |
| Robbery                               | 0 | 0         | 0  | 0     |   | 0     | 0        | 0         | 0        | 0       |
| Aggravated Assault                    |   |           |    |       |   |       |          |           |          |         |
|                                       | 0 | 0         | 0  | 0     |   | 0     | 0        | 0         | 0        | 0       |
| BurglaryBreaking                      |   |           |    |       |   |       |          |           |          |         |
| or Entering                           | 0 | 0         | 0  | 0     |   | 0     | 0        | 0         | 0        | 0       |
| LarcenyTheft                          |   |           |    |       |   |       |          | _         | 0        |         |
| Ex Purse snatching, pick pocketing    | 0 | 0         | 0  | 0     |   | 0     | 0        | 0         | 0        | 0       |
| Motor Vehicle Theft                   | 0 | 0         | 0  | 0     |   | 0     | 0        | 0         | 0        | 0       |
| Other Assaults                        | 0 | 0         | 0  | 0     |   | 0     | 0        | 0         | 0        | 0       |
|                                       |   |           |    |       |   |       |          |           |          |         |
| Arson                                 | 0 | 0         | 0  | 0     |   | 0     | 0        | 0         | 0        | 0       |
| Forgery & Counterfeiting              | 0 | 0         | 0  | 0     |   | 0     | 0        | 0         | 0        | 0       |
| Fraud / Exploitation                  | 0 | 0         | 0  | 0     |   | 0     | 0        | 0         | 0        | 0       |
| Neglect                               | 0 | 0         | 0  | 0     |   | 0     | 0        | 0         | 0        | 0       |
|                                       | Ť | _         |    | Ť     |   | Ť     | Ť        | Ť         | Ŭ        | Ŭ       |
| Isolation                             | 0 | 0         | 0  | 0     |   | 0     | 0        | 0         | 0        | 0       |
| Vandalism                             | 0 | 0         | 0  | 0     |   | 0     | 0        | 0         | 0        | 0       |
| Sex Offenses (except Forcible Rape)   | 0 | 0         | 0  | 0     |   | 0     | 0        | 0         | 0        | 0       |
| All Other Offenses                    | 0 | 0         | 0  | 0     |   | 0     | 0        | 0         | 0        | 0       |
| GRAND TOTAL                           | 0 | 0         | 0  | 0     |   | 0     | 0        | 0         | 0        | 0       |

#### FEMALE VICTIMS

| Age           | Total | Race      | Total |
|---------------|-------|-----------|-------|
| 60-69         | 0     | White     | 0     |
| 70-79         | 0     | Black     | 0     |
| 80-89         | 0     | Am Indian | 0     |
| 90-99         | 0     | Asian     | 0     |
| 100 and older | 0     | Unknown   | 0     |
|               |       |           |       |
|               |       | Ethnicity |       |
|               |       | Hispanic  | 0     |
| TOTAL         | 0     |           | 0     |

| Age           | Total | Race      | Total |
|---------------|-------|-----------|-------|
| 60-69         | 0     | White     | 0     |
| 70-79         | 0     | Black     | 0     |
| 80-89         | 0     | Am Indian | 0     |
| 90-99         | 0     | Asian     | 0     |
| 100 and older | 0     | Unknown   | 0     |
|               |       |           |       |
|               |       | Ethnicity |       |
|               |       | Hispanic  | 0     |
| TOTAL         | 0     |           | 0     |

#### **Churchill County**

### Crimes Committed against the Elderly (Offender Info)

| 2010 Totals                           |     |           |      | RACE  |   |        |       |                       |             |           |
|---------------------------------------|-----|-----------|------|-------|---|--------|-------|-----------------------|-------------|-----------|
|                                       | Of  | fender To | ntal |       |   |        |       | American<br>Indian or | Asian<br>or |           |
| CLASSIFICATION OF OFFENSES            |     | lender 10 | Jiai |       | Ì |        |       | Alaskan               | Pacific     |           |
| Committed Against Persons 60 or older | М   | F         | U    | Total |   | White  | Black | Native                |             | Unknown   |
| Murder and Non negligent              | 141 | ·         |      | Total |   | vviile | Diack | 1400140               | iolariaoi   | OTHEROWIT |
| Manslaughter                          | 1   | 0         | 0    | 1     |   | 1      | 0     | 0                     | 0           | 0         |
| Manslaughter by                       |     |           |      |       |   |        |       |                       |             |           |
| Negligence                            | 0   | 0         | 0    | 0     |   | 0      | 0     | 0                     | 0           | 0         |
| Forcible Rape                         | 0   | 0         | 0    | 0     |   | 0      | 0     | 0                     | 0           | 0         |
| Robbery                               | 1   | 1         | 0    | 2     |   | 0      | 0     | 0                     | 0           | 2         |
| Aggravated Assault                    | 1   | 0         | 0    | 1     |   | 1      | 0     | 0                     | 0           | 0         |
| BurglaryBreaking                      |     | U         | -    |       |   |        | U     | U                     |             | U         |
| or Entering                           | 0   | 0         | 28   | 28    |   | 0      | 0     | 0                     | 0           | 28        |
| LarcenyTheft                          |     |           |      |       |   |        |       |                       |             |           |
| Ex Purse snatching, pick pocketing    | 2   | 3         | 11   | 16    |   | 5      | 0     | 0                     | 0           | 11        |
| Motor Vehicle Theft                   | 1   | 1         | 0    | 2     |   | 2      | 0     | 0                     | 0           | 0         |
| Other Assaults                        | 1   | 0         | 0    | 1     |   | 1      | 0     | 0                     | 0           | 0         |
| Arson                                 | 0   | 0         | 0    | 0     |   | 0      | 0     | 0                     | 0           | 0         |
| Forgery & Counterfeiting              | 0   | 1         | 0    | 1     |   | 1      | 0     | 0                     | 0           | 0         |
| Fraud / Exploitation                  | 3   | 5         | 6    | 14    |   | 8      | 0     | 0                     | 0           | 6         |
| Neglect                               | 1   | 0         | 0    | 1     |   | 1      | 0     | 0                     | 0           | 0         |
| Isolation                             | 0   | 0         | 0    | 0     |   | 0      | 0     | 0                     | 0           | 0         |
| Vandalism                             | 0   | 0         | 5    | 5     |   | 0      | 0     | 0                     | 0           | 5         |
| Sex Offenses (except Forcible Rape)   | 0   | 0         | 0    | 0     |   | 0      | 0     | 0                     | 0           | 0         |
| Sex Offenses (except Forcible Nape)   | - U | U         | U    | U     |   | U      | U     | U                     | U           | U         |
| All Other Offenses                    | 7   | 1         | 3    | 11    |   | 8      | 0     | 0                     | 0           | 3         |
| GRAND TOTAL                           | 18  | 12        | 53   | 83    |   | 28     | 0     | 0                     | 0           | 55        |

#### Time of Day

| 0000-0259 | 0  |
|-----------|----|
| 0300-0559 | 1  |
| 0600-0859 | 1  |
| 0900-1159 | 2  |
| 1200-1459 | 0  |
| 1500-1759 | 1  |
| 1800-2059 | 2  |
| 2100-2359 | 5  |
| Unknown   | 66 |
| TOTAL     | 78 |

| Known Associate          | 12 |
|--------------------------|----|
| Care taker/Medical Staff | 2  |
| Family                   | 10 |
| Stranger                 | 4  |
| Unknown                  | 52 |
|                          |    |
| TOTAL                    | 80 |

#### **Churchill County**

### Crimes Committed against the Elderly (Victim Info)

| 2010 Totals                           |    |           |    |       |   |       |       | RACE      |          |         |
|---------------------------------------|----|-----------|----|-------|---|-------|-------|-----------|----------|---------|
|                                       |    |           |    |       |   |       |       | American  | Asian    |         |
|                                       | V  | ictim Tot | al |       | _ |       |       | Indian or | or       |         |
| CLASSIFICATION OF OFFENSES            |    |           |    |       |   |       |       | Alaskan   | Pacific  |         |
| Committed Against Persons 60 or older | M  | F         | U  | Total |   | White | Black | Native    | Islander | Unknown |
| Murder and Non negligent              |    |           |    |       |   |       |       |           |          |         |
| Manslaughter                          | 1  | 0         | 0  | 1     |   | 1     | 0     | 0         | 0        | 0       |
| Manslaughter by                       | 0  | 0         | 0  | 0     |   | 0     | 0     | 0         | _        | 0       |
| Negligence                            | 0  | 0         | 0  | 0     |   | 0     | 0     | 0         | 0        | 0       |
| Forcible Rape                         | 0  | 0         | 0  | 0     |   | 0     | 0     | 0         | 0        | 0       |
| Robbery                               | 1  | 0         | 0  | 1     |   | 1     | 0     | 0         | 0        | 0       |
| Aggravated Assault                    | 0  | 1         | 0  | 1     |   | 1     | 0     | 0         | 0        | 0       |
| BurglaryBreaking                      | ,  |           |    | -     |   | -     | Ť     | Ŭ         | Ť        | _       |
| or Entering                           | 21 | 8         | 0  | 29    |   | 27    | 0     | 2         | 0        | 0       |
| LarcenyTheft                          |    |           |    |       |   |       |       |           |          |         |
| Ex Purse snatching, pick pocketing    | 13 | 1         | 0  | 14    |   | 14    | 0     | 0         | 0        | 0       |
| Motor Vehicle Theft                   | 2  | 0         | 0  | 2     |   | 2     | 0     | 0         | 0        | 0       |
| Other Assaults                        | 1  | 0         | 0  | 1     |   | 1     | 0     | 0         | 0        | 0       |
| Arson                                 | 0  | 0         | 0  | 0     |   | 0     | 0     | 0         | 0        | 0       |
| Forgery & Counterfeiting              | 1  | 0         | 0  | 1     |   | 1     | 0     | 0         | 0        | 0       |
| Fraud / Exploitation                  | 5  | 9         | 0  | 14    |   | 14    | 0     | 0         | 0        | 0       |
| Neglect                               | 0  | 1         | 0  | 1     |   | 1     | 0     | 0         | 0        | 0       |
| Isolation                             | 0  | 0         | 0  | 0     |   | 0     | 0     | 0         | 0        | 0       |
| Vandalism                             | 4  | 1         | 0  | 5     |   | 5     | 0     | 0         | 0        | 0       |
| Sex Offenses (except Forcible Rape)   | 0  | 0         | 0  | 0     |   | 0     | 0     | 0         | 0        | 0       |
| All Other Offenses                    | 5  | 4         | 0  | 9     |   | 9     | 0     | 0         | 0        | 0       |
| GRAND TOTAL                           | 54 | 25        | 0  | 79    |   | 77    | 0     | 2         | 0        | 0       |

#### FEMALE VICTIMS

| Age           | Total | Race      | Total |
|---------------|-------|-----------|-------|
| 60-69         | 14    | White     | 25    |
| 70-79         | 6     | Black     | 0     |
| 80-89         | 7     | Am Indian | 2     |
| 90-99         | 0     | Asian     | 0     |
| 100 and older | 0     | Unknown   | 0     |
|               |       |           |       |
|               |       | Ethnicity |       |
|               |       | Hispanic  | 0     |
| TOTAL         | 27    | ·         | 27    |

| Age           | Total | Race      | Total |
|---------------|-------|-----------|-------|
| 60-69         | 30    | White     | 52    |
| 70-79         | 13    | Black     | 0     |
| 80-89         | 9     | Am Indian | 0     |
| 90-99         | 0     | Asian     | 0     |
| 100 and older | 0     | Unknown   | 0     |
|               |       |           |       |
|               |       | Ethnicity |       |
|               |       | Hispanic  | 0     |
| TOTAL         | 52    |           | 52    |

### Crimes Committed against the Elderly (Offender Info)

#### **Clark County**

| 2010 Totals                           |      |          |      |       |   |        |       | RACE                 |               |           |
|---------------------------------------|------|----------|------|-------|---|--------|-------|----------------------|---------------|-----------|
|                                       | 04   | T        | 4-1  |       |   |        |       | American             | Asian         |           |
| CLASSIFICATION OF OFFENSES            | Oil  | ender To | itai |       | 1 |        |       | Indian or<br>Alaskan | or<br>Pacific |           |
| Committed Against Persons 60 or older | м    | F        | U    | Total |   | White  | Black | Native               |               | Unknown   |
| Murder and Non negligent              |      | ·        |      | Total |   | vviile | Diack | 1400140              | ioiariaci     | OTHATOWIT |
| Manslaughter                          | 6    | 1        | 0    | 7     |   | 4      | 3     | 0                    | 0             | 0         |
| Manslaughter by                       |      |          |      |       |   |        |       |                      |               |           |
| Negligence                            | 0    | 0        | 0    | 0     |   | 0      | 0     | 0                    | 0             | 0         |
| Forcible Rape                         | 4    | 0        | 2    | 6     |   | 3      | 0     | 0                    | 1             | 2         |
| Robbery                               | 246  | 33       | 24   | 303   |   | 150    | 125   | 0                    | 3             | 25        |
| Aggravated Assault                    | 204  | 90       | 11   | 305   |   | 201    | 67    | 2                    | 21            | 14        |
| BurglaryBreaking                      |      |          |      |       |   |        |       |                      |               |           |
| or Entering                           | 241  | 71       | 340  | 652   |   | 206    | 94    | 1                    | 1             | 350       |
| LarcenyTheft                          |      |          |      |       |   |        |       |                      |               |           |
| Ex Purse snatching, pick pocketing    | 419  | 216      | 290  | 925   |   | 424    | 172   | 0                    | 18            | 311       |
| Motor Vehicle Theft                   | 86   | 52       | 131  | 269   |   | 107    | 28    | 0                    | 1             | 133       |
| Other Assaults                        | 577  | 322      | 10   | 909   |   | 684    | 158   | 4                    | 42            | 21        |
| Arson                                 | 0    | 0        | 0    | 0     |   | 0      | 0     | 0                    | 0             | 0         |
| Forgery & Counterfeiting              | 79   | 70       | 40   | 189   |   | 96     | 36    | 1                    | 4             | 52        |
| Fraud / Exploitation                  | 129  | 103      | 89   | 321   |   | 145    | 26    | 0                    | 11            | 139       |
| Neglect                               | 31   | 41       | 16   | 88    |   | 47     | 7     | 0                    | 9             | 25        |
| Isolation                             | 0    | 0        | 0    | 0     |   | 0      | 0     | 0                    | 0             | 0         |
| Vandalism                             | 124  | 35       | 122  | 281   |   | 118    | 32    | 0                    | 5             | 126       |
| Sex Offenses (except Forcible Rape)   | 24   | 2        | 5    | 31    |   | 20     | 2     | 0                    | 2             | 7         |
| All Oil as Officers                   | 0.40 | 475      | 0.4  | 004   |   | 000    | 70    |                      | 40            | 100       |
| All Other Offenses                    | 342  | 175      | 84   | 601   |   | 398    | 79    | 0                    | 16            | 108       |
| GRAND TOTAL                           | 2512 | 1211     | 1164 | 4887  |   | 2603   | 829   | 8                    | 134           | 1313      |

#### Time of Day

| 0000-0259 | 1712 |
|-----------|------|
| 0300-0559 | 329  |
| 0600-0859 | 652  |
| 0900-1159 | 1100 |
| 1200-1459 | 1254 |
| 1500-1759 | 1202 |
| 1800-2059 | 1017 |
| 2100-2359 | 917  |
| Unknown   | 237  |
| TOTAL     | 8420 |

| Known Associate          | 631  |
|--------------------------|------|
| Care taker/Medical Staff | 53   |
| Family                   | 448  |
| Stranger                 | 4714 |
| Unknown                  | 3079 |
|                          |      |
| TOTAL                    | 8925 |

#### **Clark County**

### Crimes Committed against the Elderly (Victim Info)

| 2010 Totals   |      |           |    | RACE  |   |          |       |           |          |         |
|---|------|-----------|----|-------|---|----------|-------|-----------|----------|---------|
|   |      |           |    |       |   |          |       | American  | Asian    |         |
| 01 4001510471011 05 055511050                                   | V    | ictim Tot | al |       | ì |          |       | Indian or | or       |         |
| CLASSIFICATION OF OFFENSES                                      |      | _         |    |       |   | \A/I=:4= | DII-  | Alaskan   | Pacific  | l       |
| Committed Against Persons 60 or older  Murder and Non negligent | М    | F         | U  | Total |   | White    | Black | Native    | Islander | Unknown |
| Manslaughter  | 4    | 3         | 0  | 7     |   | 5        | 1     | 0         | 1        | 0       |
| Manslaughter by   |      | Ŭ         |    | -     |   | Ť        |       | Ť         | <u> </u> |         |
| Negligence  | 0    | 0         | 0  | 0     |   | 0        | 0     | 0         | 0        | 0       |
| Forcible Rape   | 0    | 9         | 0  | 9     |   | 7        | 2     | 0         | 0        | 0       |
| Robbery   | 163  | 112       | 2  | 277   |   | 215      | 31    | 1         | 24       | 6       |
| Aggravated Assault  | 400  | 140       | _  | 005   |   | 000      | 50    |           | -00      | -       |
| BurglaryBreaking  | 190  | 140       | 5  | 335   |   | 239      | 58    | 1         | 30       | 7       |
| or Entering   | 1109 | 947       | 10 | 2066  |   | 1662     | 199   | 12        | 161      | 36      |
| LarcenyTheft  |      |           |    |       |   |          |       |           |          |         |
| Ex Purse snatching, pick pocketing                              | 1173 | 889       | 26 | 2088  |   | 1724     | 191   | 5         | 100      | 68      |
| Motor Vehicle Theft   | 488  | 264       | 2  | 754   |   | 606      | 88    | 2         | 48       | 10      |
| Other Assaults  | 510  | 474       | 1  | 985   |   | 780      | 134   | 2         | 56       | 13      |
| Arson   | 0    | 1         | 1  | 2     |   | 1        | 0     | 0         | 0        | 1       |
| Forgery & Counterfeiting  | 255  | 297       | 1  | 553   |   | 465      | 47    | 1         | 21       | 19      |
| Fraud / Exploitation  | 287  | 346       | 12 | 645   |   | 497      | 71    | 1         | 23       | 53      |
| Neglect   | 32   | 59        | 10 | 101   |   | 65       | 8     | 1         | 4        | 23      |
| Isolation   | 0    | 0         | 0  | 0     |   | 0        | 0     | 0         | 0        | 0       |
| Vandalism   | 403  | 306       | 6  | 715   |   | 543      | 105   | 3         | 44       | 20      |
| Sex Offenses (except Forcible Rape)                             | 19   | 27        | 0  | 46    |   | 30       | 12    | 0         | 3        | 1       |
| All Other Offenses  | 348  | 365       | 3  | 716   |   | 590      | 62    | 1         | 42       | 21      |
|   |      | i e       |    |       |   |          |       |           |          |         |
| GRAND TOTAL   | 4981 | 4239      | 79 | 9299  |   | 7429     | 1009  | 30        | 557      | 278     |

#### FEMALE VICTIMS

| Age           | Total | Race      | Total |
|---------------|-------|-----------|-------|
| 60-69         | 2604  | White     | 3350  |
| 70-79         | 1113  | Black     | 493   |
| 80-89         | 458   | Am Indian | 10    |
| 90-99         | 67    | Asian     | 283   |
| 100 and older | 0     | Unknown   | 104   |
|               |       |           |       |
|               |       | Ethnicity |       |
|               |       | Hispanic  | 13    |
| TOTAL         | 4242  | ·         | 4240  |

| Age           | Total | Race      | Total |
|---------------|-------|-----------|-------|
| 60-69         | 3282  | White     | 4082  |
| 70-79         | 1249  | Black     | 511   |
| 80-89         | 397   | Am Indian | 20    |
| 90-99         | 51    | Asian     | 274   |
| 100 and older | 0     | Unknown   | 105   |
|               |       |           |       |
|               |       | Ethnicity |       |
|               |       | Hispanic  | 28    |
| TOTAL         | 4979  |           | 4992  |

#### **Douglas County**

### Crimes Committed against the Elderly (Offender Info)

| 2010 Totals                           |     |          | RACE |       |   |        |                       |         |               |            |
|---------------------------------------|-----|----------|------|-------|---|--------|-----------------------|---------|---------------|------------|
| Offender Total                        |     |          |      |       |   |        | American<br>Indian or | Asian   |               |            |
| CLASSIFICATION OF OFFENSES            | I   | render 1 | otai |       | ì |        |                       | Alaskan | or<br>Pacific |            |
| Committed Against Persons 60 or older | м   | F        | U    | Total |   | White  | Black                 | Native  |               | Unknown    |
| Murder and Non negligent              | IVI | Г        | 0    | TOTAL |   | vvnite | ыаск                  | ivalive | isiariuei     | UTIKITUWIT |
| Manslaughter                          | 0   | 0        | 0    | 0     |   | 0      | 0                     | 0       | 0             | 0          |
| Manslaughter by                       | Ť   | ,        |      |       |   |        |                       | ·       | ·             |            |
| Negligence                            | 0   | 0        | 0    | 0     |   | 0      | 0                     | 0       | 0             | 0          |
| Forcible Rape                         | 0   | 0        | 0    | 0     |   | 0      | 0                     | 0       | 0             | 0          |
| Robbery                               | 0   | 0        | 0    | 0     |   | 0      | 0                     | 0       | 0             | 0          |
| Aggravated Assault                    | 0   | 0        | 0    | 0     |   | 0      | 0                     | 0       | 0             | 0          |
| BurglaryBreaking                      | Ť   | Ŭ        |      |       |   |        | Ů                     | Ů       | Ŭ             | Ů          |
| or Entering                           | 0   | 0        | 0    | 0     |   | 0      | 0                     | 0       | 0             | 0          |
| LarcenyTheft                          |     |          |      |       |   |        |                       |         |               |            |
| Ex Purse snatching, pick pocketing    | 0   | 0        | 0    | 0     |   | 0      | 0                     | 0       | 0             | 0          |
| Motor Vehicle Theft                   | 0   | 0        | 0    | 0     |   | 0      | 0                     | 0       | 0             | 0          |
| Other Assaults                        | 0   | 0        | 0    | 0     |   | 0      | 0                     | 0       | 0             | 0          |
| Arson                                 | 0   | 0        | 0    | 0     |   | 0      | 0                     | 0       | 0             | 0          |
| Forgery & Counterfeiting              | 0   | 0        | 0    | 0     |   | 0      | 0                     | 0       | 0             | 0          |
| Fraud / Exploitation                  | 1   | 0        | 0    | 1     |   | 1      | 0                     | 0       | 0             | 0          |
| Neglect                               | 0   | 0        | 0    | 0     |   | 0      | 0                     | 0       | 0             | 0          |
| Isolation                             | 0   | 0        | 0    | 0     |   | 0      | 0                     | 0       | 0             | 0          |
| Vandalism                             | 0   | 0        | 0    | 0     |   | 0      | 0                     | 0       | 0             | 0          |
| Sex Offenses (except Forcible Rape)   | 0   | 0        | 0    | 0     |   | 0      | 0                     | 0       | 0             | 0          |
| Con Charles (Ondopri Grapo)           | Ť   | <u> </u> | Ŭ    | Ŭ     |   | Ŭ      | Ŭ                     | Ŭ       | Ť             | Ť          |
| All Other Offenses                    | 0   | 0        | 0    | 0     |   | 0      | 0                     | 0       | 0             | 0          |
| GRAND TOTAL                           | 1   | 0        | 0    | 1     |   | 1      | 0                     | 0       | 0             | 0          |

#### Time of Day

| 0000-0259 | 0 |
|-----------|---|
| 0300-0559 | 0 |
| 0600-0859 | 0 |
| 0900-1159 | 0 |
| 1200-1459 | 0 |
| 1500-1759 | 0 |
| 1800-2059 | 0 |
| 2100-2359 | 0 |
| Unknown   | 1 |
| TOTAL     | 1 |

| Known Associate          | 0 |
|--------------------------|---|
| Care taker/Medical Staff | 0 |
| Family                   | 0 |
| Stranger                 | 0 |
| Unknown                  | 1 |
|                          |   |
| TOTAL                    | 1 |

#### **Douglas County**

### Crimes Committed against the Elderly (Victim Info)

| 2010 Totals                              |   |           |    |       | RACE |       |       |           |          |         |
|--|---|-----------|----|-------|------|-------|-------|-----------|----------|---------|
|  |   |           |    |       |      |       |       | American  | Asian    |         |
| 01.4001510.4710.1.05.05551050            | ٧ | ictim Tot | al |       | Y    |       |       | Indian or | or       |         |
| CLASSIFICATION OF OFFENSES               |   |           |    |       |      |       |       | Alaskan   | Pacific  |         |
| Committed Against Persons 60 or older    | М | F         | U  | Total |      | White | Black | Native    | Islander | Unknown |
| Murder and Non negligent<br>Manslaughter | 0 | 0         | 0  | 0     |      | 0     | 0     | 0         | 0        | 0       |
| Manslaughter by                          | U | U         | U  | U     |      | 0     | U     | U         | U        | U       |
| Negligence                               | 0 | 0         | 0  | 0     |      | 0     | 0     | 0         | 0        | 0       |
| Forcible Rape                            | 0 | 0         | 0  | 0     |      | 0     | 0     | 0         | 0        | 0       |
| Robbery                                  | 0 | 0         | 0  | 0     |      | 0     | 0     | 0         | 0        | 0       |
| Aggravated Assault                       |   |           |    |       |      | _     |       |           |          |         |
| BurglaryBreaking                         | 0 | 0         | 0  | 0     |      | 0     | 0     | 0         | 0        | 0       |
| or Entering                              | 0 | 0         | 0  | 0     |      | 0     | 0     | 0         | 0        | 0       |
| LarcenyTheft                             | Ť | Ů         | Ů  | Ů     |      | Ť     | Ů     | Ů         | Ů        | Ů       |
| Ex Purse snatching, pick pocketing       | 0 | 0         | 0  | 0     |      | 0     | 0     | 0         | 0        | 0       |
| Motor Vehicle Theft                      | 0 | 0         | 0  | 0     |      | 0     | 0     | 0         | 0        | 0       |
| Other Assaults                           | 0 | 0         | 0  | 0     |      | 0     | 0     | 0         | 0        | 0       |
| Arson                                    | 0 | 0         | 0  | 0     |      | 0     | 0     | 0         | 0        | 0       |
| Forgery & Counterfeiting                 | 0 | 0         | 0  | 0     |      | 0     | 0     | 0         | 0        | 0       |
| Fraud / Exploitation                     | 1 | 0         | 0  | 1     |      | 1     | 0     | 0         | 0        | 0       |
| Neglect                                  | 0 | 0         | 0  | 0     |      | 0     | 0     | 0         | 0        | 0       |
| Isolation                                | 0 | 0         | 0  | 0     |      | 0     | 0     | 0         | 0        | 0       |
| Vandalism                                | 0 | 0         | 0  | 0     |      | 0     | 0     | 0         | 0        | 0       |
| Sex Offenses (except Forcible Rape)      | 0 | 0         | 0  | 0     |      | 0     | 0     | 0         | 0        | 0       |
| All Other Offenses                       | 0 | 0         | 0  | 0     |      | 0     | 0     | 0         | 0        | 0       |
| GRAND TOTAL                              | 1 | 0         | 0  | 1     |      | 1     | 0     | 0         | 0        | 0       |

#### FEMALE VICTIMS

| Age           | Total | Race      | Total |
|---------------|-------|-----------|-------|
| 60-69         | 0     | White     | 0     |
| 70-79         | 0     | Black     | 0     |
| 80-89         | 0     | Am Indian | 0     |
| 90-99         | 0     | Asian     | 0     |
| 100 and older | 0     | Unknown   | 0     |
|               |       |           |       |
|               |       | Ethnicity |       |
|               |       | Hispanic  | 0     |
| TOTAL         | 0     |           | 0     |

| Age           | Total | Race      | Total |
|---------------|-------|-----------|-------|
| 60-69         | 0     | White     | 1     |
| 70-79         | 0     | Black     | 0     |
| 80-89         | 1     | Am Indian | 0     |
| 90-99         | 0     | Asian     | 0     |
| 100 and older | 0     | Unknown   | 0     |
|               |       |           |       |
|               |       | Ethnicity |       |
|               |       | Hispanic  | 0     |
| TOTAL         | 1     |           | 1     |

### Crimes Committed against the Elderly (Offender Info)

#### **Elko County**

| 2010 Totals                           |                |          |     |        |   | RACE   |       |                       |             |              |
|---------------------------------------|----------------|----------|-----|--------|---|--------|-------|-----------------------|-------------|--------------|
|                                       | Offender Total |          |     |        |   |        |       | American<br>Indian or | Asian<br>or |              |
| CLASSIFICATION OF OFFENSES            | Oil            | ender 10 | nai |        | 1 |        |       | Alaskan               | Pacific     |              |
| Committed Against Persons 60 or older | м              | F        | U   | Total  |   | White  | Black | Native                |             | Unknown      |
| Murder and Non negligent              |                | ·        |     | . ota. |   | VVIIIC | Diack | 71070                 | 101011001   | 011111111111 |
| Manslaughter                          | 0              | 0        | 0   | 0      |   | 0      | 0     | 0                     | 0           | 0            |
| Manslaughter by                       |                |          |     |        |   |        |       |                       |             |              |
| Negligence                            | 0              | 0        | 0   | 0      |   | 0      | 0     | 0                     | 0           | 0            |
| Forcible Rape                         | 0              | 0        | 0   | 0      |   | 0      | 0     | 0                     | 0           | 0            |
| Robbery                               | 1              | 0        | 0   | 1      |   | 1      | 0     | 0                     | 0           | 0            |
| Aggravated Assault                    | 1              | 0        | 0   | 1      |   | 1      | 0     | 0                     | 0           | 0            |
| BurglaryBreaking                      |                |          |     |        |   |        |       |                       |             |              |
| or Entering                           | 0              | 2        | 28  | 30     |   | 1      | 0     | 0                     | 0           | 29           |
| LarcenyTheft                          |                |          |     |        |   |        |       |                       |             |              |
| Ex Purse snatching, pick pocketing    | 10             | 5        | 25  | 40     |   | 10     | 2     | 0                     | 3           | 25           |
| Motor Vehicle Theft                   | 0              | 1        | 3   | 4      |   | 1      | 0     | 0                     | 0           | 3            |
| Other Assaults                        | 6              | 0        | 1   | 7      |   | 5      | 0     | 0                     | 0           | 2            |
| Arson                                 | 0              | 0        | 0   | 0      |   | 0      | 0     | 0                     | 0           | 0            |
| Forgery & Counterfeiting              | 0              | 2        | 2   | 4      |   | 2      | 0     | 0                     | 0           | 2            |
| Fraud / Exploitation                  | 0              | 0        | 8   | 8      |   | 0      | 0     | 0                     | 0           | 8            |
| Neglect                               | 0              | 0        | 0   | 0      |   | 0      | 0     | 0                     | 0           | 0            |
| Isolation                             | 0              | 0        | 0   | 0      |   | 0      | 0     | 0                     | 0           | 0            |
| Vandalism                             | 1              | 0        | 14  | 15     |   | 1      | 0     | 0                     | 0           | 14           |
| Sex Offenses (except Forcible Rape)   | 1              | 0        | 0   | 1      |   | 1      | 0     | 0                     | 0           | 0            |
| All Other Offenses                    | 11             | 3        | 4   | 18     |   | 14     | 0     | 0                     | 0           | 4            |
|                                       |                |          |     |        |   |        |       |                       |             |              |
| GRAND TOTAL                           | 31             | 13       | 85  | 129    |   | 37     | 2     | 0                     | 3           | 87           |

#### Time of Day

| 0000-0259 | 4   |
|-----------|-----|
| 0300-0559 | 4   |
| 0600-0859 | 6   |
| 0900-1159 | 17  |
| 1200-1459 | 20  |
| 1500-1759 | 12  |
| 1800-2059 | 9   |
| 2100-2359 | 8   |
| Unknown   | 42  |
| TOTAL     | 122 |

| Known Associate          | 10  |
|--------------------------|-----|
| Care taker/Medical Staff | 0   |
| Family                   | 3   |
| Stranger                 | 26  |
| Unknown                  | 83  |
|                          |     |
| TOTAL                    | 122 |

### Crimes Committed against the Elderly (Victim Info)

#### **Elko County**

| 2010 Totals                           |   |           |     |       |   | RACE  |          |           |          |         |
|---------------------------------------|---|-----------|-----|-------|---|-------|----------|-----------|----------|---------|
| Γ                                     |   |           |     |       |   |       | American | Asian     |          |         |
|                                       | V | ictim Tot | al  |       |   |       |          | Indian or | or       |         |
| CLASSIFICATION OF OFFENSES            |   |           |     |       |   |       |          | Alaskan   | Pacific  |         |
| Committed Against Persons 60 or older | M | F         | U   | Total |   | White | Black    | Native    | Islander | Unknown |
| Murder and Non negligent              |   |           |     |       |   |       |          |           |          |         |
| Manslaughter                          | 0 | 0         | 0   | 0     |   | 0     | 0        | 0         | 0        | 0       |
| Manslaughter by<br>Negligence         | 0 | 0         | 0   | 0     |   | 0     | 0        | 0         | 0        | 0       |
| Negligerice                           | U | 0         | - 0 | 0     | 1 | 0     | - 0      | 0         | 0        | - 0     |
| Forcible Rape                         | 0 | 0         | 0   | 0     |   | 0     | 0        | 0         | 0        | 0       |
| Robbery                               | 0 | 0         | 0   | 0     |   | 0     | 0        | 0         | 0        | 0       |
| Aggravated Assault                    |   |           |     |       | 1 |       |          |           |          |         |
|                                       | 0 | 1         | 0   | 1     |   | 1     | 0        | 0         | 0        | 0       |
| BurglaryBreaking                      |   |           |     |       | 1 |       |          |           |          |         |
| or Entering                           | 1 | 0         | 0   | 1     |   | 1     | 0        | 0         | 0        | 0       |
| LarcenyTheft                          |   |           |     |       | 1 |       |          |           |          |         |
| Ex Purse snatching, pick pocketing    | 2 | 3         | 3   | 8     |   | 5     | 0        | 0         | 0        | 3       |
| Motor Vehicle Theft                   | 0 | 0         | 0   | 0     |   | 0     | 0        | 0         | 0        | 0       |
| Other Assaults                        | 1 | 0         | 0   | 1     |   | 0     | 0        | 1         | 0        | 0       |
| Arson                                 | 0 | 0         | 0   | 0     |   | 0     | 0        | 0         | 0        | 0       |
|                                       |   |           |     |       |   |       |          |           |          |         |
| Forgery & Counterfeiting              | 0 | 0         | 0   | 0     |   | 0     | 0        | 0         | 0        | 0       |
| Fraud / Exploitation                  | 0 | 0         | 0   | 0     |   | 0     | 0        | 0         | 0        | 0       |
| Neglect                               | 0 | 0         | 0   | 0     |   | 0     | 0        | 0         | 0        | 0       |
| Isolation                             | 0 | 0         | 0   | 0     |   | 0     | 0        | 0         | 0        | 0       |
|                                       | Ť | _         | Ť   | Ť     |   | Ť     | _        | Ť         | Ť        | Ŭ       |
| Vandalism                             | 0 | 0         | 0   | 0     |   | 0     | 0        | 0         | 0        | 0       |
| Sex Offenses (except Forcible Rape)   | 0 | 0         | 0   | 0     |   | 0     | 0        | 0         | 0        | 0       |
| All Other Offenses                    | 0 | 0         | 0   | 0     |   | 0     | 0        | 0         | 0        | 0       |
| GRAND TOTAL                           | 4 | 4         | 3   | 11    |   | 7     | 0        | 1         | 0        | 3       |

#### FEMALE VICTIMS

| Age           | Total | Race      | Total |
|---------------|-------|-----------|-------|
| 60-69         | 3     | White     | 4     |
| 70-79         | 1     | Black     | 0     |
| 80-89         | 0     | Am Indian | 0     |
| 90-99         | 0     | Asian     | 0     |
| 100 and older | 0     | Unknown   | 0     |
|               |       |           |       |
|               |       | Ethnicity |       |
|               |       | Hispanic  | 0     |
| TOTAL         | 4     |           | 4     |

| Age           | Total | Race      | Total |
|---------------|-------|-----------|-------|
| 60-69         | 3     | White     | 3     |
| 70-79         | 1     | Black     | 0     |
| 80-89         | 0     | Am Indian | 1     |
| 90-99         | 0     | Asian     | 0     |
| 100 and older | 0     | Unknown   | 0     |
|               |       |           |       |
|               |       | Ethnicity |       |
|               |       | Hispanic  | 0     |
| TOTAL         | 4     |           | 4     |

#### **Esmeralda County**

### Crimes Committed against the Elderly (Offender Info)

| 2010 Totals                           |     |           |      |       | RACE |        |                       |             |          |           |
|---------------------------------------|-----|-----------|------|-------|------|--------|-----------------------|-------------|----------|-----------|
| Offender Total                        |     |           |      |       |      |        | American<br>Indian or | Asian<br>or |          |           |
| CLASSIFICATION OF OFFENSES            | 1   | lender ro | Jiai |       | ì    |        |                       | Alaskan     | Pacific  |           |
| Committed Against Persons 60 or older | М   | F         | U    | Total |      | White  | Black                 | Native      |          | Unknown   |
| Murder and Non negligent              | IVI |           |      | Total |      | vviile | DIACK                 | IVALIVO     | isianaci | OTIKHOWIT |
| Manslaughter                          | 0   | 0         | 0    | 0     |      | 0      | 0                     | 0           | 0        | 0         |
| Manslaughter by                       |     |           |      |       |      |        |                       |             |          |           |
| Negligence                            | 0   | 0         | 0    | 0     |      | 0      | 0                     | 0           | 0        | 0         |
| Forcible Rape                         | 0   | 0         | 0    | 0     |      | 0      | 0                     | 0           | 0        | 0         |
| Robbery                               | 0   | 0         | 0    | 0     |      | 0      | 0                     | 0           | 0        | 0         |
| Aggravated Assault                    | 0   | 0         | 0    | 0     |      | 0      | 0                     | 0           | 0        | 0         |
| BurglaryBreaking                      | - 0 | 0         | U    | U     |      | U      | 0                     | 0           | 0        | 0         |
| or Entering                           | 0   | 0         | 0    | 0     |      | 0      | 0                     | 0           | 0        | 0         |
| LarcenyTheft                          |     |           |      |       |      |        |                       |             |          |           |
| Ex Purse snatching, pick pocketing    | 0   | 0         | 0    | 0     |      | 0      | 0                     | 0           | 0        | 0         |
| Motor Vehicle Theft                   | 0   | 0         | 0    | 0     |      | 0      | 0                     | 0           | 0        | 0         |
| Other Assaults                        | 0   | 0         | 0    | 0     |      | 0      | 0                     | 0           | 0        | 0         |
| Arson                                 | 0   | 0         | 0    | 0     |      | 0      | 0                     | 0           | 0        | 0         |
| Forgery & Counterfeiting              | 0   | 0         | 0    | 0     |      | 0      | 0                     | 0           | 0        | 0         |
| Fraud / Exploitation                  | 0   | 0         | 0    | 0     |      | 0      | 0                     | 0           | 0        | 0         |
| Neglect                               | 0   | 0         | 0    | 0     |      | 0      | 0                     | 0           | 0        | 0         |
| Isolation                             | 0   | 0         | 0    | 0     |      | 0      | 0                     | 0           | 0        | 0         |
| Vandalism                             | 0   | 0         | 0    | 0     |      | 0      | 0                     | 0           | 0        | 0         |
| Sex Offenses (except Forcible Rape)   | 0   | 0         | 0    | 0     |      | 0      | 0                     | 0           | 0        | 0         |
| All Other Offenses                    | 0   | 0         | 0    | 0     |      | 0      | 0                     | 0           | 0        | 0         |
|                                       |     |           |      |       |      |        |                       |             |          |           |
| GRAND TOTAL                           | 0   | 0         | 0    | 0     |      | 0      | 0                     | 0           | 0        | 0         |

#### Time of Day

| 0000-0259 | 0 |
|-----------|---|
| 0300-0559 | 0 |
| 0600-0859 | 0 |
| 0900-1159 | 0 |
| 1200-1459 | 0 |
| 1500-1759 | 0 |
| 1800-2059 | 0 |
| 2100-2359 | 0 |
| Unknown   | 0 |
| TOTAL     | 0 |

| Known Associate          | 0 |
|--------------------------|---|
| Care taker/Medical Staff | 0 |
| Family                   | 0 |
| Stranger                 | 0 |
| Unknown                  | 0 |
|                          |   |
| TOTAL                    | 0 |

#### **Esmeralda County**

### Crimes Committed against the Elderly (Victim Info)

| 2010 Totals                              |   |           |    | RACE  |   |       |       |           |          |         |
|--|---|-----------|----|-------|---|-------|-------|-----------|----------|---------|
|  |   |           |    |       |   |       |       | American  | Asian    |         |
| OL ACCIDIO ATION OF OFFINERS             | ٧ | ictim Tot | al |       | 1 |       |       | Indian or | or       |         |
| CLASSIFICATION OF OFFENSES               |   |           |    |       |   |       |       | Alaskan   | Pacific  |         |
| Committed Against Persons 60 or older    | М | F         | U  | Total |   | White | Black | Native    | Islander | Unknown |
| Murder and Non negligent<br>Manslaughter | 0 | 0         | 0  | 0     |   | 0     | 0     | 0         | 0        | 0       |
| Manslaughter by                          | U | U         | U  | U     |   | 0     | U     | U         | U        | U       |
| Negligence                               | 0 | 0         | 0  | 0     |   | 0     | 0     | 0         | 0        | 0       |
| Forcible Rape                            | 0 | 0         | 0  | 0     |   | 0     | 0     | 0         | 0        | 0       |
| Robbery                                  | 0 | 0         | 0  | 0     |   | 0     | 0     | 0         | 0        | 0       |
| Aggravated Assault                       |   |           |    |       |   | _     |       |           |          |         |
| BurglaryBreaking                         | 0 | 0         | 0  | 0     |   | 0     | 0     | 0         | 0        | 0       |
| or Entering                              | 0 | 0         | 0  | 0     |   | 0     | 0     | 0         | 0        | 0       |
| LarcenyTheft                             | Ť | Ť         | Ť  | Ť     | 1 | Ť     | Ť     | Ů         | Ť        | Ť       |
| Ex Purse snatching, pick pocketing       | 0 | 0         | 0  | 0     |   | 0     | 0     | 0         | 0        | 0       |
| Motor Vehicle Theft                      | 0 | 0         | 0  | 0     |   | 0     | 0     | 0         | 0        | 0       |
| Other Assaults                           | 0 | 0         | 0  | 0     |   | 0     | 0     | 0         | 0        | 0       |
| Arson                                    | 0 | 0         | 0  | 0     |   | 0     | 0     | 0         | 0        | 0       |
| Forgery & Counterfeiting                 | 0 | 0         | 0  | 0     |   | 0     | 0     | 0         | 0        | 0       |
| Fraud / Exploitation                     | 0 | 0         | 0  | 0     |   | 0     | 0     | 0         | 0        | 0       |
| Neglect                                  | 0 | 0         | 0  | 0     |   | 0     | 0     | 0         | 0        | 0       |
| Isolation                                | 0 | 0         | 0  | 0     |   | 0     | 0     | 0         | 0        | 0       |
| Vandalism                                | 0 | 0         | 0  | 0     |   | 0     | 0     | 0         | 0        | 0       |
| Sex Offenses (except Forcible Rape)      | 0 | 0         | 0  | 0     |   | 0     | 0     | 0         | 0        | 0       |
| All Other Offenses                       | 0 | 0         | 0  | 0     |   | 0     | 0     | 0         | 0        | 0       |
| GRAND TOTAL                              | 0 | 0         | 0  | 0     |   | 0     | 0     | 0         | 0        | 0       |

#### FEMALE VICTIMS

| Age           | Total | Race      | Total |
|---------------|-------|-----------|-------|
| 60-69         | 0     | White     | 0     |
| 70-79         | 0     | Black     | 0     |
| 80-89         | 0     | Am Indian | 0     |
| 90-99         | 0     | Asian     | 0     |
| 100 and older | 0     | Unknown   | 0     |
|               |       |           |       |
|               |       | Ethnicity |       |
|               |       | Hispanic  | 0     |
| TOTAL         | 0     |           | 0     |

| Age           | Total | Race      | Total |
|---------------|-------|-----------|-------|
| 60-69         | 0     | White     | 0     |
| 70-79         | 0     | Black     | 0     |
| 80-89         | 0     | Am Indian | 0     |
| 90-99         | 0     | Asian     | 0     |
| 100 and older | 0     | Unknown   | 0     |
|               |       |           |       |
|               |       | Ethnicity |       |
|               |       | Hispanic  | 0     |
| TOTAL         | 0     |           | 0     |

### Crimes Committed against the Elderly (Offender Info)

#### **Eureka County**

| CLASSIFICATION OF OFFENSES   Committed Against Persons 60 or older   M   | 2010 Totals                         |                  |           |      |        |   |        |       | RACE |           |              |
|--|-------------------------------------|------------------|-----------|------|--------|---|--------|-------|------|-----------|--------------|
| CLASSIFICATION OF OFFENSES<br>Committed Against Persons 60 or older         M         F         U         Total         White Black         Alaskan Native Islander Unknow           Murder and Non negligent<br>Manslaughter by<br>Negligence         0 <td></td> <td colspan="5">Office des Total</td> <td></td> <td></td> <td></td> <td></td> <td></td> |                                     | Office des Total |           |      |        |   |        |       |      |           |              |
| Committed Against Persons 60 or older         M         F         U         Total         White         Black         Native         Islander Unknow           Murder and Non negligent         0  | CLASSIFICATION OF OFFENSES          | Oil              | lender 10 | Jiai |        | ľ |        |       |      |           |              |
| Murder and Non negligent         0 <td></td> <td>м</td> <td>F</td> <td>U</td> <td>Total</td> <td></td> <td>White</td> <td>Black</td> <td></td> <td></td> <td>Unknown</td>                            |                                     | м                | F         | U    | Total  |   | White  | Black |      |           | Unknown      |
| Manslaughter by Negligence         0 </td <td></td> <td></td> <td></td> <td></td> <td>. ota.</td> <td></td> <td>VVIIIC</td> <td>Diack</td> <td></td> <td>101011001</td> <td>011111111111</td>        |                                     |                  |           |      | . ota. |   | VVIIIC | Diack |      | 101011001 | 011111111111 |
| Negligence   |                                     | 0                | 0         | 0    | 0      |   | 0      | 0     | 0    | 0         | 0            |
| Forcible Rape  |                                     |                  |           |      |        |   |        |       |      |           |              |
| Robbery         0 </td <td>Negligence</td> <td>0</td> <td>0</td> <td>0</td> <td>0</td> <td></td> <td>0</td> <td>0</td> <td>0</td> <td>0</td> <td>0</td>                                    | Negligence                          | 0                | 0         | 0    | 0      |   | 0      | 0     | 0    | 0         | 0            |
| Aggravated Assault         0   | Forcible Rape                       | 0                | 0         | 0    | 0      |   | 0      | 0     | 0    | 0         | 0            |
| O   O   O   O   O   O   O   O   O   O  |                                     | 0                | 0         | 0    | 0      |   | 0      | 0     | 0    | 0         | 0            |
| or Entering         0 <td< td=""><td></td><td>0</td><td>0</td><td>0</td><td>0</td><td></td><td>0</td><td>0</td><td>0</td><td>0</td><td>0</td></td<>  |                                     | 0                | 0         | 0    | 0      |   | 0      | 0     | 0    | 0         | 0            |
| LarcenyTheft         0   |                                     |                  |           |      |        |   |        |       |      |           |              |
| Ex Purse snatching, pick pocketing         0   |                                     | 0                | 0         | 0    | 0      |   | 0      | 0     | 0    | 0         | 0            |
| Motor Vehicle Theft         0         0         0         0         0         0         0         0           Other Assaults         0         <   | ,                                   |                  |           |      |        |   |        |       |      |           |              |
| Other Assaults         0   | Ex Purse snatching, pick pocketing  | 0                | 0         | 0    | 0      |   | 0      | 0     | 0    | 0         | 0            |
| Arson         0         0         0         0         0         0         0         0           Forgery & Counterfeiting         0   | Motor Vehicle Theft                 | 0                | 0         | 0    | 0      |   | 0      | 0     | 0    | 0         | 0            |
| Forgery & Counterfeiting 0 0 0 0 0 0 0 0 0 0 0 0 0 0 0 0 0 0 0   | Other Assaults                      | 0                | 0         | 0    | 0      |   | 0      | 0     | 0    | 0         | 0            |
| Fraud / Exploitation 0 0 0 0 0 0 0 0   | Arson                               | 0                | 0         | 0    | 0      |   | 0      | 0     | 0    | 0         | 0            |
|  | Forgery & Counterfeiting            | 0                | 0         | 0    | 0      |   | 0      | 0     | 0    | 0         | 0            |
|  | Fraud / Exploitation                | 0                | 0         | 0    | 0      |   | 0      | 0     | 0    | 0         | 0            |
| Neglect 0 0 0 0 0 0 0 0 0 0 0  | Neglect                             | 0                | 0         | 0    | 0      |   | 0      | 0     | 0    | 0         | 0            |
| Isolation  | Isolation                           | 0                | 0         | 0    | 0      |   | 0      | 0     | 0    | 0         | 0            |
| Vandalism 0 0 0 0 0 0 0 0 0 0  | Vandalism                           | 0                | 0         | 0    | 0      |   | 0      | 0     | 0    | 0         | 0            |
| Sex Offenses (except Forcible Rape)         0         0         0         0         0         0         0         0  | Sex Offenses (except Forcible Rape) | 0                | 0         | 0    | 0      |   | 0      | 0     | 0    | 0         | 0            |
| All Other Offenses 0 0 0 0 0 0 0 0 0 0   | All Other Offenses                  | 0                | 0         | 0    | 0      |   | 0      | 0     | 0    | 0         | 0            |
|  |                                     |                  |           |      |        |   |        |       |      |           | 0            |

#### Time of Day

| 0000-0259 | 0 |
|-----------|---|
| 0300-0559 | 0 |
| 0600-0859 | 0 |
| 0900-1159 | 0 |
| 1200-1459 | 0 |
| 1500-1759 | 0 |
| 1800-2059 | 0 |
| 2100-2359 | 0 |
| Unknown   | 0 |
| TOTAL     | 0 |

| Known Associate          | 0 |
|--------------------------|---|
| Care taker/Medical Staff | 0 |
| Family                   | 0 |
| Stranger                 | 0 |
| Unknown                  | 0 |
|                          |   |
| TOTAL                    | 0 |

### Crimes Committed against the Elderly (Victim Info)

#### **Eureka County**

| 2010 Totals                           |   |           |    |       |   | RACE  |       |           |          |         |
|---------------------------------------|---|-----------|----|-------|---|-------|-------|-----------|----------|---------|
|                                       |   |           |    |       |   |       |       | American  | Asian    |         |
|                                       | V | ictim Tot | al |       | ı |       |       | Indian or | or       |         |
| CLASSIFICATION OF OFFENSES            |   |           |    |       |   |       |       | Alaskan   | Pacific  |         |
| Committed Against Persons 60 or older | M | F         | U  | Total |   | White | Black | Native    | Islander | Unknown |
| Murder and Non negligent              | _ | _         | _  | _     |   | _     | _     | _         | _        | _       |
| Manslaughter<br>Manslaughter by       | 0 | 0         | 0  | 0     |   | 0     | 0     | 0         | 0        | 0       |
| Negligence                            | 0 | 0         | 0  | 0     |   | 0     | 0     | 0         | 0        | 0       |
| regingence                            | Ū |           |    | Ŭ     |   | Ŭ     |       | Ŭ         | Ū        |         |
| Forcible Rape                         | 0 | 0         | 0  | 0     |   | 0     | 0     | 0         | 0        | 0       |
| ·                                     |   |           |    |       |   |       |       |           |          |         |
| Robbery                               | 0 | 0         | 0  | 0     |   | 0     | 0     | 0         | 0        | 0       |
| Aggravated Assault                    |   |           |    |       |   |       |       |           |          |         |
|                                       | 0 | 0         | 0  | 0     |   | 0     | 0     | 0         | 0        | 0       |
| BurglaryBreaking                      |   |           |    |       |   |       |       |           |          |         |
| or Entering                           | 0 | 0         | 0  | 0     |   | 0     | 0     | 0         | 0        | 0       |
| LarcenyTheft                          | 0 |           |    |       |   |       |       | _         | 0        |         |
| Ex Purse snatching, pick pocketing    | 0 | 0         | 0  | 0     |   | 0     | 0     | 0         | 0        | 0       |
| Motor Vehicle Theft                   | 0 | 0         | 0  | 0     |   | 0     | 0     | 0         | 0        | 0       |
| Other Assaults                        | 0 | 0         | 0  | 0     |   | 0     | 0     | 0         | 0        | 0       |
|                                       |   |           |    |       |   |       |       |           |          |         |
| Arson                                 | 0 | 0         | 0  | 0     |   | 0     | 0     | 0         | 0        | 0       |
| Forgery & Counterfeiting              | 0 | 0         | 0  | 0     |   | 0     | 0     | 0         | 0        | 0       |
| Fraud / Exploitation                  | 0 | 0         | 0  | 0     |   | 0     | 0     | 0         | 0        | 0       |
| Neglect                               | 0 | 0         | 0  | 0     |   | 0     | 0     | 0         | 0        | 0       |
|                                       | Ť | _         |    | Ť     |   | Ť     | Ť     | Ť         | Ŭ        | Ŭ       |
| Isolation                             | 0 | 0         | 0  | 0     |   | 0     | 0     | 0         | 0        | 0       |
| Vandalism                             | 0 | 0         | 0  | 0     |   | 0     | 0     | 0         | 0        | 0       |
| Sex Offenses (except Forcible Rape)   | 0 | 0         | 0  | 0     |   | 0     | 0     | 0         | 0        | 0       |
| All Other Offenses                    | 0 | 0         | 0  | 0     |   | 0     | 0     | 0         | 0        | 0       |
| GRAND TOTAL                           | 0 | 0         | 0  | 0     |   | 0     | 0     | 0         | 0        | 0       |

#### FEMALE VICTIMS

| Age           | Total | Race      | Total |
|---------------|-------|-----------|-------|
| 60-69         | 0     | White     | 0     |
| 70-79         | 0     | Black     | 0     |
| 80-89         | 0     | Am Indian | 0     |
| 90-99         | 0     | Asian     | 0     |
| 100 and older | 0     | Unknown   | 0     |
|               |       | Ethnicity |       |
|               |       | Hispanic  | 0     |
| TOTAL         | 0     |           | 0     |

| Age           | Total | Race      | Total |
|---------------|-------|-----------|-------|
| 60-69         | 0     | White     | 0     |
| 70-79         | 0     | Black     | 0     |
| 80-89         | 0     | Am Indian | 0     |
| 90-99         | 0     | Asian     | 0     |
| 100 and older | 0     | Unknown   | 0     |
|               |       |           |       |
|               |       | Ethnicity |       |
|               |       | Hispanic  | 0     |
| TOTAL         | 0     |           | 0     |

#### **Humboldt County**

### Crimes Committed against the Elderly (Offender Info)

| 2010 Totals                           |     |           |      |       |  |       |          | RACE      |          |         |
|---------------------------------------|-----|-----------|------|-------|--|-------|----------|-----------|----------|---------|
|                                       |     |           |      |       |  |       | American | Asian     |          |         |
|                                       | Of  | fender To | otal |       |  |       |          | Indian or | or       |         |
| CLASSIFICATION OF OFFENSES            |     |           |      |       |  |       |          | Alaskan   | Pacific  |         |
| Committed Against Persons 60 or older | М   | F         | U    | Total |  | White | Black    | Native    | Islander | Unknown |
| Murder and Non negligent              |     |           |      |       |  |       |          |           |          |         |
| Manslaughter                          | 0   | 0         | 0    | 0     |  | 0     | 0        | 0         | 0        | 0       |
| Manslaughter by                       | _   | _         | _    | _     |  | _     | _        | _         | _        | _       |
| Negligence                            | 0   | 0         | 0    | 0     |  | 0     | 0        | 0         | 0        | 0       |
| Forcible Rape                         | 0   | 0         | 0    | 0     |  | 0     | 0        | 0         | 0        | 0       |
| Robbery                               | 0   | 0         | 0    | 0     |  | 0     | 0        | 0         | 0        | 0       |
| Aggravated Assault                    | 0   | 0         | 0    | 0     |  | 0     | 0        | 0         | 0        | 0       |
| BurglaryBreaking                      | Ť   | Ť         | Ť    | Ů     |  | Ů     | _ ŭ      | Ť         | Ť        |         |
| or Entering                           | 0   | 0         | 0    | 0     |  | 0     | 0        | 0         | 0        | 0       |
| LarcenyTheft                          |     |           |      |       |  |       |          | Ť         | Ť        |         |
| Ex Purse snatching, pick pocketing    | 0   | 0         | 0    | 0     |  | 0     | 0        | 0         | 0        | 0       |
| Motor Vehicle Theft                   | 0   | 0         | 0    | 0     |  | 0     | 0        | 0         | 0        | 0       |
| Other Assaults                        | 2   | 0         | 0    | 2     |  | 2     | 0        | 0         | 0        | 0       |
| Arson                                 | 0   | 0         | 0    | 0     |  | 0     | 0        | 0         | 0        | 0       |
| Forgery & Counterfeiting              | 0   | 0         | 0    | 0     |  | 0     | 0        | 0         | 0        | 0       |
| Fraud / Exploitation                  | 0   | 0         | 0    | 0     |  | 0     | 0        | 0         | 0        | 0       |
| Neglect                               | 0   | 0         | 0    | 0     |  | 0     | 0        | 0         | 0        | 0       |
| Isolation                             | 0   | 0         | 0    | 0     |  | 0     | 0        | 0         | 0        | 0       |
| iooidion                              | T . | Ŭ         | Ŭ    | Ŭ     |  | - J   | U        | Ŭ         | Ŭ        | Ü       |
| Vandalism                             | 0   | 0         | 0    | 0     |  | 0     | 0        | 0         | 0        | 0       |
| Sex Offenses (except Forcible Rape)   | 0   | 0         | 0    | 0     |  | 0     | 0        | 0         | 0        | 0       |
| All Other Offenses                    | 0   | 0         | 0    | 0     |  | 0     | 0        | 0         | 0        | 0       |
| GRAND TOTAL                           | 2   | 0         | 0    | 2     |  | 2     | 0        | 0         | 0        | 0       |

#### Time of Day

| 0000-0259 | 0 |
|-----------|---|
| 0300-0559 | 0 |
| 0600-0859 | 0 |
| 0900-1159 | 0 |
| 1200-1459 | 1 |
| 1500-1759 | 0 |
| 1800-2059 | 1 |
| 2100-2359 | 0 |
| Unknown   | 0 |
| TOTAL     | 2 |

| Known Associate          | 1 |
|--------------------------|---|
| Care taker/Medical Staff | 1 |
| Family                   | 0 |
| Stranger                 | 0 |
| Unknown                  | 0 |
|                          |   |
| TOTAL                    | 2 |

#### **Humboldt County**

### Crimes Committed against the Elderly (Victim Info)

| 2010 Totals                              |   |           |    |       |   |       |       | RACE      |          |         |
|--|---|-----------|----|-------|---|-------|-------|-----------|----------|---------|
|  |   |           |    |       |   |       |       | American  | Asian    |         |
| OL ACCIDIO ATION OF OFFINES              | ٧ | ictim Tot | al |       | Y |       |       | Indian or | or       |         |
| CLASSIFICATION OF OFFENSES               |   |           |    |       |   |       |       | Alaskan   | Pacific  |         |
| Committed Against Persons 60 or older    | М | F         | U  | Total |   | White | Black | Native    | Islander | Unknown |
| Murder and Non negligent<br>Manslaughter | 0 | 0         | 0  | 0     |   | 0     | 0     | 0         | 0        | 0       |
| Manslaughter by                          | U | U         | U  | U     |   | 0     | U     | U         | U        | U       |
| Negligence                               | 0 | 0         | 0  | 0     |   | 0     | 0     | 0         | 0        | 0       |
| Forcible Rape                            | 0 | 0         | 0  | 0     |   | 0     | 0     | 0         | 0        | 0       |
| Robbery                                  | 0 | 0         | 0  | 0     |   | 0     | 0     | 0         | 0        | 0       |
| Aggravated Assault                       |   |           |    |       |   | _     |       |           |          | _       |
| BurglaryBreaking                         | 0 | 0         | 0  | 0     |   | 0     | 0     | 0         | 0        | 0       |
| or Entering                              | 0 | 0         | 0  | 0     |   | 0     | 0     | 0         | 0        | 0       |
| LarcenyTheft                             | Ť | Ť         | Ť  | Ť     |   | Ť     | Ť     | Ů         | Ť        | Ů       |
| Ex Purse snatching, pick pocketing       | 0 | 0         | 0  | 0     |   | 0     | 0     | 0         | 0        | 0       |
| Motor Vehicle Theft                      | 0 | 0         | 0  | 0     |   | 0     | 0     | 0         | 0        | 0       |
| Other Assaults                           | 2 | 0         | 0  | 2     |   | 2     | 0     | 0         | 0        | 0       |
| Arson                                    | 0 | 0         | 0  | 0     |   | 0     | 0     | 0         | 0        | 0       |
| Forgery & Counterfeiting                 | 0 | 0         | 0  | 0     |   | 0     | 0     | 0         | 0        | 0       |
| Fraud / Exploitation                     | 0 | 0         | 0  | 0     |   | 0     | 0     | 0         | 0        | 0       |
| Neglect                                  | 0 | 0         | 0  | 0     |   | 0     | 0     | 0         | 0        | 0       |
| Isolation                                | 0 | 0         | 0  | 0     |   | 0     | 0     | 0         | 0        | 0       |
| Vandalism                                | 0 | 0         | 0  | 0     |   | 0     | 0     | 0         | 0        | 0       |
| Sex Offenses (except Forcible Rape)      | 0 | 0         | 0  | 0     |   | 0     | 0     | 0         | 0        | 0       |
| All Other Offenses                       | 0 | 0         | 0  | 0     |   | 0     | 0     | 0         | 0        | 0       |
| GRAND TOTAL                              | 2 | 0         | 0  | 2     |   | 2     | 0     | 0         | 0        | 0       |

#### FEMALE VICTIMS

| Age           | Total | Race      | Total |
|---------------|-------|-----------|-------|
| 60-69         | 0     | White     | 0     |
| 70-79         | 0     | Black     | 0     |
| 80-89         | 0     | Am Indian | 0     |
| 90-99         | 0     | Asian     | 0     |
| 100 and older | 0     | Unknown   | 0     |
|               |       |           |       |
|               |       | Ethnicity |       |
|               |       | Hispanic  | 0     |
| TOTAL         | 0     |           | 0     |

| Age           | Total | Race      | Total |
|---------------|-------|-----------|-------|
| 60-69         | 2     | White     | 2     |
| 70-79         | 0     | Black     | 0     |
| 80-89         | 0     | Am Indian | 0     |
| 90-99         | 0     | Asian     | 0     |
| 100 and older | 0     | Unknown   | 0     |
|               |       |           |       |
|               |       | Ethnicity |       |
|               |       | Hispanic  | 0     |
| TOTAL         | 2     |           | 2     |

#### **Lander County**

## Crimes Committed against the Elderly (Offender Info)

| 2010 Totals                           |     |           |      |       | RACE |        |                       |             |          |           |
|---------------------------------------|-----|-----------|------|-------|------|--------|-----------------------|-------------|----------|-----------|
| Offender Total                        |     |           |      |       |      |        | American<br>Indian or | Asian<br>or |          |           |
| CLASSIFICATION OF OFFENSES            | 1   | lender ro | Jiai |       | ì    |        |                       | Alaskan     | Pacific  |           |
| Committed Against Persons 60 or older | М   | F         | U    | Total |      | White  | Black                 | Native      |          | Unknown   |
| Murder and Non negligent              | IVI |           |      | Total |      | vviile | DIACK                 | IVALIVO     | isianaci | OTIKHOWIT |
| Manslaughter                          | 0   | 0         | 0    | 0     |      | 0      | 0                     | 0           | 0        | 0         |
| Manslaughter by                       |     |           |      |       |      |        |                       |             |          |           |
| Negligence                            | 0   | 0         | 0    | 0     |      | 0      | 0                     | 0           | 0        | 0         |
| Forcible Rape                         | 0   | 0         | 0    | 0     |      | 0      | 0                     | 0           | 0        | 0         |
| Robbery                               | 0   | 0         | 0    | 0     |      | 0      | 0                     | 0           | 0        | 0         |
| Aggravated Assault                    | 0   | 0         | 0    | 0     |      | 0      | 0                     | 0           | 0        | 0         |
| BurglaryBreaking                      | - 0 | 0         | U    | U     |      | U      | 0                     | 0           | 0        | 0         |
| or Entering                           | 0   | 0         | 0    | 0     |      | 0      | 0                     | 0           | 0        | 0         |
| LarcenyTheft                          |     |           |      |       |      |        |                       |             |          |           |
| Ex Purse snatching, pick pocketing    | 0   | 0         | 0    | 0     |      | 0      | 0                     | 0           | 0        | 0         |
| Motor Vehicle Theft                   | 0   | 0         | 0    | 0     |      | 0      | 0                     | 0           | 0        | 0         |
| Other Assaults                        | 0   | 0         | 0    | 0     |      | 0      | 0                     | 0           | 0        | 0         |
| Arson                                 | 0   | 0         | 0    | 0     |      | 0      | 0                     | 0           | 0        | 0         |
| Forgery & Counterfeiting              | 0   | 0         | 0    | 0     |      | 0      | 0                     | 0           | 0        | 0         |
| Fraud / Exploitation                  | 0   | 0         | 0    | 0     |      | 0      | 0                     | 0           | 0        | 0         |
| Neglect                               | 0   | 0         | 0    | 0     |      | 0      | 0                     | 0           | 0        | 0         |
| Isolation                             | 0   | 0         | 0    | 0     |      | 0      | 0                     | 0           | 0        | 0         |
| Vandalism                             | 0   | 0         | 0    | 0     |      | 0      | 0                     | 0           | 0        | 0         |
| Sex Offenses (except Forcible Rape)   | 0   | 0         | 0    | 0     |      | 0      | 0                     | 0           | 0        | 0         |
| All Other Offenses                    | 0   | 0         | 0    | 0     |      | 0      | 0                     | 0           | 0        | 0         |
|                                       |     |           |      |       |      |        |                       |             |          |           |
| GRAND TOTAL                           | 0   | 0         | 0    | 0     |      | 0      | 0                     | 0           | 0        | 0         |

#### Time of Day

| 0000-0259 | 0 |
|-----------|---|
| 0300-0559 | 0 |
| 0600-0859 | 0 |
| 0900-1159 | 0 |
| 1200-1459 | 0 |
| 1500-1759 | 0 |
| 1800-2059 | 0 |
| 2100-2359 | 0 |
| Unknown   | 0 |
| TOTAL     | 0 |

| Known Associate          | 0 |
|--------------------------|---|
| Care taker/Medical Staff | 0 |
| Family                   | 0 |
| Stranger                 | 0 |
| Unknown                  | 0 |
|                          |   |
| TOTAL                    | 0 |

#### **Lander County**

## Crimes Committed against the Elderly (Victim Info)

| 2010 Totals                              |        |           |    |       | RACE |       |       |           |          |         |
|--|--------|-----------|----|-------|------|-------|-------|-----------|----------|---------|
|  |        |           |    |       |      |       |       | American  | Asian    |         |
| OL ACCIDIO ATION OF OFFINERS             | \<br>\ | ictim Tot | al |       | 1    |       |       | Indian or | or       |         |
| CLASSIFICATION OF OFFENSES               |        |           |    |       |      |       |       | Alaskan   | Pacific  |         |
| Committed Against Persons 60 or older    | М      | F         | U  | Total |      | White | Black | Native    | Islander | Unknown |
| Murder and Non negligent<br>Manslaughter | 0      | 0         | 0  | 0     |      | 0     | 0     | 0         | 0        | 0       |
| Manslaughter by                          | U      | U         | U  | U     |      | 0     | U     | U         | U        | U       |
| Negligence                               | 0      | 0         | 0  | 0     |      | 0     | 0     | 0         | 0        | 0       |
| Forcible Rape                            | 0      | 0         | 0  | 0     |      | 0     | 0     | 0         | 0        | 0       |
| Robbery                                  | 0      | 0         | 0  | 0     |      | 0     | 0     | 0         | 0        | 0       |
| Aggravated Assault                       |        |           |    |       |      | _     |       |           |          |         |
| BurglaryBreaking                         | 0      | 0         | 0  | 0     |      | 0     | 0     | 0         | 0        | 0       |
| or Entering                              | 0      | 0         | 0  | 0     |      | 0     | 0     | 0         | 0        | 0       |
| LarcenyTheft                             | Ť      | Ť         | Ť  | Ť     | 1    | Ť     | Ť     | Ů         | Ť        | Ť       |
| Ex Purse snatching, pick pocketing       | 0      | 0         | 0  | 0     |      | 0     | 0     | 0         | 0        | 0       |
| Motor Vehicle Theft                      | 0      | 0         | 0  | 0     |      | 0     | 0     | 0         | 0        | 0       |
| Other Assaults                           | 0      | 0         | 0  | 0     |      | 0     | 0     | 0         | 0        | 0       |
| Arson                                    | 0      | 0         | 0  | 0     |      | 0     | 0     | 0         | 0        | 0       |
| Forgery & Counterfeiting                 | 0      | 0         | 0  | 0     |      | 0     | 0     | 0         | 0        | 0       |
| Fraud / Exploitation                     | 0      | 0         | 0  | 0     |      | 0     | 0     | 0         | 0        | 0       |
| Neglect                                  | 0      | 0         | 0  | 0     |      | 0     | 0     | 0         | 0        | 0       |
| Isolation                                | 0      | 0         | 0  | 0     |      | 0     | 0     | 0         | 0        | 0       |
| Vandalism                                | 0      | 0         | 0  | 0     |      | 0     | 0     | 0         | 0        | 0       |
| Sex Offenses (except Forcible Rape)      | 0      | 0         | 0  | 0     |      | 0     | 0     | 0         | 0        | 0       |
| All Other Offenses                       | 0      | 0         | 0  | 0     |      | 0     | 0     | 0         | 0        | 0       |
| GRAND TOTAL                              | 0      | 0         | 0  | 0     |      | 0     | 0     | 0         | 0        | 0       |

#### FEMALE VICTIMS

| Age           | Total | Race      | Total |
|---------------|-------|-----------|-------|
| 60-69         | 0     | White     | 0     |
| 70-79         | 0     | Black     | 0     |
| 80-89         | 0     | Am Indian | 0     |
| 90-99         | 0     | Asian     | 0     |
| 100 and older | 0     | Unknown   | 0     |
|               |       | Ethnicity |       |
|               |       | Hispanic  | 0     |
| TOTAL         | 0     |           | 0     |

| Age           | Total | Race      | Total |
|---------------|-------|-----------|-------|
| 60-69         | 0     | White     | 0     |
| 70-79         | 0     | Black     | 0     |
| 80-89         | 0     | Am Indian | 0     |
| 90-99         | 0     | Asian     | 0     |
| 100 and older | 0     | Unknown   | 0     |
|               |       |           |       |
|               |       | Ethnicity |       |
|               |       | Hispanic  | 0     |
| TOTAL         | 0     |           | 0     |

#### **Lincoln County**

## Crimes Committed against the Elderly (Offender Info)

| 2010 Totals                            |    |           |      |       | RACE |       |          |           |          |         |
|--|----|-----------|------|-------|------|-------|----------|-----------|----------|---------|
|  |    |           |      |       |      |       | American | Asian     |          |         |
|  | Of | fender To | otal |       |      |       |          | Indian or |          |         |
| CLASSIFICATION OF OFFENSES             |    |           |      |       |      |       |          | Alaskan   | Pacific  |         |
| Committed Against Persons 60 or older  | М  | F         | U    | Total |      | White | Black    | Native    | Islander | Unknown |
| Murder and Non negligent               |    |           |      |       |      |       |          |           |          |         |
| Manslaughter                           | 0  | 0         | 0    | 0     | Į.   | 0     | 0        | 0         | 0        | 0       |
| Manslaughter by<br>Negligence          | 0  | 0         | 0    | 0     |      | 0     | 0        | 0         | 0        | 0       |
| Negligerice                            | -  | U         | U    | U     |      |       | U        | U         | U        | U       |
| Forcible Rape                          | 0  | 0         | 0    | 0     |      | 0     | 0        | 0         | 0        | 0       |
| Robbery                                | 0  | 0         | 0    | 0     |      | 0     | 0        | 0         | 0        | 0       |
| Aggravated Assault                     | 0  | 0         | 0    | 0     |      | 0     | 0        | 0         | 0        | 0       |
| BurglaryBreaking                       | Ť  | Ť         | Ť    | Ť     | 1    | Ů     | _ ŭ      | Ť         | Ť        | - ŭ     |
| or Entering                            | 0  | 0         | 0    | 0     |      | 0     | 0        | 0         | 0        | 0       |
| LarcenyTheft                           |    | Ť         | Ť    |       | 1    |       |          | ·         |          |         |
| Ex Purse snatching, pick pocketing     | 0  | 0         | 0    | 0     |      | 0     | 0        | 0         | 0        | 0       |
| Motor Vehicle Theft                    | 0  | 0         | 0    | 0     |      | 0     | 0        | 0         | 0        | 0       |
| Other Assaults                         | 0  | 0         | 0    | 0     |      | 0     | 0        | 0         | 0        | 0       |
| Arson                                  | 0  | 0         | 0    | 0     |      | 0     | 0        | 0         | 0        | 0       |
| Forgery & Counterfeiting               | 0  | 0         | 0    | 0     |      | 0     | 0        | 0         | 0        | 0       |
| Fraud / Exploitation                   | 0  | 0         | 0    | 0     |      | 0     | 0        | 0         | 0        | 0       |
| Neglect                                | 0  | 0         | 0    | 0     |      | 0     | 0        | 0         | 0        | 0       |
| Isolation                              | 0  | 0         | 0    | 0     |      | 0     | 0        | 0         | 0        | 0       |
| Vandalism                              | 0  | 0         | 0    | 0     |      | 0     | 0        | 0         | 0        | 0       |
| Sex Offenses (except Forcible Rape)    | 0  | 0         | 0    | 0     |      | 0     | 0        | 0         | 0        | 0       |
| (* * * * * * * * * * * * * * * * * * * |    |           |      |       |      |       |          |           |          |         |
| All Other Offenses                     | 0  | 0         | 0    | 0     |      | 0     | 0        | 0         | 0        | 0       |
| GRAND TOTAL                            | 0  | 0         | 0    | 0     |      | 0     | 0        | 0         | 0        | 0       |

#### Time of Day

| 0000-0259 | 0 |
|-----------|---|
| 0300-0559 | 0 |
| 0600-0859 | 0 |
| 0900-1159 | 0 |
| 1200-1459 | 0 |
| 1500-1759 | 0 |
| 1800-2059 | 0 |
| 2100-2359 | 0 |
| Unknown   | 0 |
| TOTAL     | 0 |

| Known Associate          | 0 |
|--------------------------|---|
| Care taker/Medical Staff | 0 |
| Family                   | 0 |
| Stranger                 | 0 |
| Unknown                  | 0 |
|                          |   |
| TOTAL                    | 0 |

#### **Lincoln County**

## Crimes Committed against the Elderly (Victim Info)

| 2010 Totals                              |        |           |    |       | RACE |       |       |           |          |         |
|--|--------|-----------|----|-------|------|-------|-------|-----------|----------|---------|
|  |        |           |    |       |      |       |       | American  | Asian    |         |
| OL ACCIDIO ATION OF OFFINERS             | \<br>\ | ictim Tot | al |       | 1    |       |       | Indian or | or       |         |
| CLASSIFICATION OF OFFENSES               |        |           |    |       |      |       |       | Alaskan   | Pacific  |         |
| Committed Against Persons 60 or older    | M      | F         | U  | Total |      | White | Black | Native    | Islander | Unknown |
| Murder and Non negligent<br>Manslaughter | 0      | 0         | 0  | 0     |      | 0     | 0     | 0         | 0        | 0       |
| Manslaughter by                          | U      | U         | U  | U     |      | - 0   | U     | U         | U        | U       |
| Negligence                               | 0      | 0         | 0  | 0     |      | 0     | 0     | 0         | 0        | 0       |
| Forcible Rape                            | 0      | 0         | 0  | 0     |      | 0     | 0     | 0         | 0        | 0       |
| Robbery                                  | 0      | 0         | 0  | 0     |      | 0     | 0     | 0         | 0        | 0       |
| Aggravated Assault                       |        |           |    |       |      | _     |       |           |          |         |
| BurglaryBreaking                         | 0      | 0         | 0  | 0     |      | 0     | 0     | 0         | 0        | 0       |
| or Entering                              | 0      | 0         | 0  | 0     |      | 0     | 0     | 0         | 0        | 0       |
| LarcenyTheft                             | Ť      | Ť         | Ť  | Ť     | 1    | Ť     | Ť     | Ů         | Ť        | Ť       |
| Ex Purse snatching, pick pocketing       | 0      | 0         | 0  | 0     |      | 0     | 0     | 0         | 0        | 0       |
| Motor Vehicle Theft                      | 0      | 0         | 0  | 0     |      | 0     | 0     | 0         | 0        | 0       |
| Other Assaults                           | 0      | 0         | 0  | 0     |      | 0     | 0     | 0         | 0        | 0       |
| Arson                                    | 0      | 0         | 0  | 0     |      | 0     | 0     | 0         | 0        | 0       |
| Forgery & Counterfeiting                 | 0      | 0         | 0  | 0     |      | 0     | 0     | 0         | 0        | 0       |
| Fraud / Exploitation                     | 0      | 0         | 0  | 0     |      | 0     | 0     | 0         | 0        | 0       |
| Neglect                                  | 0      | 0         | 0  | 0     |      | 0     | 0     | 0         | 0        | 0       |
| Isolation                                | 0      | 0         | 0  | 0     |      | 0     | 0     | 0         | 0        | 0       |
| Vandalism                                | 0      | 0         | 0  | 0     |      | 0     | 0     | 0         | 0        | 0       |
| Sex Offenses (except Forcible Rape)      | 0      | 0         | 0  | 0     |      | 0     | 0     | 0         | 0        | 0       |
| All Other Offenses                       | 0      | 0         | 0  | 0     |      | 0     | 0     | 0         | 0        | 0       |
| GRAND TOTAL                              | 0      | 0         | 0  | 0     |      | 0     | 0     | 0         | 0        | 0       |

#### FEMALE VICTIMS

| Age           | Total | Race      | Total |
|---------------|-------|-----------|-------|
| 60-69         | 0     | White     | 0     |
| 70-79         | 0     | Black     | 0     |
| 80-89         | 0     | Am Indian | 0     |
| 90-99         | 0     | Asian     | 0     |
| 100 and older | 0     | Unknown   | 0     |
|               |       | Ethnicity |       |
|               |       | Hispanic  | 0     |
| TOTAL         | 0     |           | 0     |

| Age           | Total | Race      | Total |
|---------------|-------|-----------|-------|
| 60-69         | 0     | White     | 0     |
| 70-79         | 0     | Black     | 0     |
| 80-89         | 0     | Am Indian | 0     |
| 90-99         | 0     | Asian     | 0     |
| 100 and older | 0     | Unknown   | 0     |
|               |       |           |       |
|               |       | Ethnicity |       |
|               |       | Hispanic  | 0     |
| TOTAL         | 0     |           | 0     |

#### **Lyon County**

## Crimes Committed against the Elderly (Offender Info)

| 2010 Totals  |          |           |      |       | RACE |       |          |           |          |         |
|--|----------|-----------|------|-------|------|-------|----------|-----------|----------|---------|
| The state of the s |          |           |      |       |      |       | American | Asian     |          |         |
|  | Of       | fender To | otal |       |      |       |          | Indian or | or       |         |
| CLASSIFICATION OF OFFENSES   |          |           |      |       |      |       |          | Alaskan   | Pacific  |         |
| Committed Against Persons 60 or older  | M        | F         | U    | Total |      | White | Black    | Native    | Islander | Unknown |
| Murder and Non negligent   | _        | _         | _    | _     |      | _     | _        | _         | _        | _       |
| Manslaughter   | 0        | 0         | 0    | 0     |      | 0     | 0        | 0         | 0        | 0       |
| Manslaughter by<br>Negligence  | 0        | 0         | 0    | 0     |      | 0     | 0        | 0         | 0        | 0       |
| Negligence   | -        | 0         | - 0  | - 0   |      |       | - 0      | 0         | 0        | - 0     |
| Forcible Rape  | 0        | 0         | 0    | 0     |      | 0     | 0        | 0         | 0        | 0       |
| Robbery  | 0        | 0         | 0    | 0     |      | 0     | 0        | 0         | 0        | 0       |
| Aggravated Assault   | 0        | 0         | 0    | 0     |      | 0     | 0        | 0         | 0        | 0       |
| BurglaryBreaking   | 0        | U         | U    | U     |      | - 0   | - 0      | 0         | 0        | 0       |
| or Entering  | 0        | 0         | 0    | 0     |      | 0     | 0        | 0         | 0        | 0       |
| LarcenyTheft   | <u> </u> | Ů         |      |       |      | Ů     |          | Ť         |          |         |
| Ex Purse snatching, pick pocketing   | 0        | 0         | 0    | 0     |      | 0     | 0        | 0         | 0        | 0       |
| Motor Vehicle Theft  | 0        | 0         | 0    | 0     |      | 0     | 0        | 0         | 0        | 0       |
| Other Assaults   | 1        | 1         | 0    | 2     |      | 2     | 0        | 0         | 0        | 0       |
| Arson  | 0        | 0         | 0    | 0     |      | 0     | 0        | 0         | 0        | 0       |
| Forgery & Counterfeiting   | 0        | 0         | 0    | 0     |      | 0     | 0        | 0         | 0        | 0       |
| Fraud / Exploitation   | 1        | 1         | 0    | 2     |      | 2     | 0        | 0         | 0        | 0       |
| Neglect  | 0        | 0         | 0    | 0     |      | 0     | 0        | 0         | 0        | 0       |
| Isolation  | 0        | 0         | 0    | 0     |      | 0     | 0        | 0         | 0        | 0       |
| Vandalism  | 0        | 0         | 0    | 0     |      | 0     | 0        | 0         | 0        | 0       |
| Sex Offenses (except Forcible Rape)  | 0        | 0         | 0    | 0     |      | 0     | 0        | 0         | 0        | 0       |
|  |          |           |      |       |      |       |          |           |          |         |
| All Other Offenses   | 0        | 0         | 0    | 0     |      | 0     | 0        | 0         | 0        | 0       |
| GRAND TOTAL  | 2        | 2         | 0    | 4     |      | 4     | 0        | 0         | 0        | 0       |

#### Time of Day

| 0000-0259 | 0 |
|-----------|---|
| 0300-0559 | 0 |
| 0600-0859 | 0 |
| 0900-1159 | 3 |
| 1200-1459 | 0 |
| 1500-1759 | 0 |
| 1800-2059 | 0 |
| 2100-2359 | 1 |
| Unknown   | 0 |
| TOTAL     | 4 |

| Known Associate          | 0 |
|--------------------------|---|
| Care taker/Medical Staff | 2 |
| Family                   | 3 |
| Stranger                 | 0 |
| Unknown                  | 0 |
|                          |   |
| TOTAL                    | 5 |

#### **Lyon County**

## Crimes Committed against the Elderly (Victim Info)

| 2010 Totals                              |   |           |    |       | RACE |       |          |           |          |         |
|--|---|-----------|----|-------|------|-------|----------|-----------|----------|---------|
|  |   |           |    |       |      |       | American | Asian     |          |         |
| CLASSIFICATION OF OFFENSES               | V | ictim Tot | al | ı     | ì    |       |          | Indian or | or       |         |
|  |   | _         |    |       |      |       | 5        | Alaskan   | Pacific  |         |
| Committed Against Persons 60 or older    | М | F         | U  | Total |      | White | Black    | Native    | Islander | Unknown |
| Murder and Non negligent<br>Manslaughter | 0 | 0         | 0  | 0     |      | 0     | 0        | 0         | 0        | 0       |
| Manslaughter by                          | U |           |    | Ŭ     |      | - Ŭ   |          | 0         |          |         |
| Negligence                               | 0 | 0         | 0  | 0     |      | 0     | 0        | 0         | 0        | 0       |
| Forcible Rape                            | 0 | 0         | 0  | 0     |      | 0     | 0        | 0         | 0        | 0       |
| Robbery                                  | 0 | 0         | 0  | 0     |      | 0     | 0        | 0         | 0        | 0       |
| Aggravated Assault                       | 0 | 0         | •  | _     |      |       | 0        | _         | •        |         |
| BurglaryBreaking                         | 0 | 0         | 0  | 0     |      | 0     | 0        | 0         | 0        | 0       |
| or Entering                              | 0 | 0         | 0  | 0     |      | 0     | 0        | 0         | 0        | 0       |
| LarcenyTheft                             |   |           |    |       |      |       |          |           |          |         |
| Ex Purse snatching, pick pocketing       | 0 | 0         | 0  | 0     |      | 0     | 0        | 0         | 0        | 0       |
| Motor Vehicle Theft                      | 0 | 0         | 0  | 0     |      | 0     | 0        | 0         | 0        | 0       |
| Other Assaults                           | 1 | 2         | 0  | 3     |      | 3     | 0        | 0         | 0        | 0       |
| Arson                                    | 0 | 0         | 0  | 0     |      | 0     | 0        | 0         | 0        | 0       |
| Forgery & Counterfeiting                 | 0 | 0         | 0  | 0     |      | 0     | 0        | 0         | 0        | 0       |
| Fraud / Exploitation                     | 1 | 1         | 0  | 2     |      | 2     | 0        | 0         | 0        | 0       |
| Neglect                                  | 0 | 0         | 0  | 0     |      | 0     | 0        | 0         | 0        | 0       |
| Isolation                                | 0 | 0         | 0  | 0     |      | 0     | 0        | 0         | 0        | 0       |
| Vandalism                                | 0 | 0         | 0  | 0     |      | 0     | 0        | 0         | 0        | 0       |
| Sex Offenses (except Forcible Rape)      | 0 | 0         | 0  | 0     |      | 0     | 0        | 0         | 0        | 0       |
| All Other Offenses                       | 0 | 0         | 0  | 0     |      | 0     | 0        | 0         | 0        | 0       |
| GRAND TOTAL                              | 2 | 3         | 0  | 5     |      | 5     | 0        | 0         | 0        | 0       |

#### FEMALE VICTIMS

| Age           | Total | Race      | Total |
|---------------|-------|-----------|-------|
| 60-69         | 0     | White     | 3     |
| 70-79         | 3     | Black     | 0     |
| 80-89         | 0     | Am Indian | 0     |
| 90-99         | 0     | Asian     | 0     |
| 100 and older | 0     | Unknown   | 0     |
|               |       |           |       |
|               |       | Ethnicity |       |
|               |       | Hispanic  | 0     |
| TOTAL         | 3     | ·         | 3     |

| Age           | Total | Race      | Total |
|---------------|-------|-----------|-------|
| 60-69         | 0     | White     | 2     |
| 70-79         | 1     | Black     | 0     |
| 80-89         | 1     | Am Indian | 0     |
| 90-99         | 0     | Asian     | 0     |
| 100 and older | 0     | Unknown   | 0     |
|               |       |           |       |
|               |       | Ethnicity |       |
|               |       | Hispanic  | 0     |
| TOTAL         | 2     |           | 2     |

#### **Mineral County**

## Crimes Committed against the Elderly (Offender Info)

| 2010 Totals                           |          |           |      |       | RACE |       |          |           |          |         |
|---------------------------------------|----------|-----------|------|-------|------|-------|----------|-----------|----------|---------|
|                                       |          |           |      |       |      |       | American | Asian     |          |         |
|                                       | Of       | fender To | otal |       |      |       |          | Indian or | or       |         |
| CLASSIFICATION OF OFFENSES            |          |           |      |       |      |       |          | Alaskan   | Pacific  |         |
| Committed Against Persons 60 or older | M        | F         | U    | Total |      | White | Black    | Native    | Islander | Unknown |
| Murder and Non negligent              | _        | _         | _    | _     |      | _     | _        | _         | _        | _       |
| Manslaughter                          | 0        | 0         | 0    | 0     |      | 0     | 0        | 0         | 0        | 0       |
| Manslaughter by<br>Negligence         | 0        | 0         | 0    | 0     |      | 0     | 0        | 0         | 0        | 0       |
| Negligence                            | <u> </u> | 0         | 0    | - 0   |      |       | - 0      | 0         | 0        | 0       |
| Forcible Rape                         | 0        | 0         | 0    | 0     |      | 0     | 0        | 0         | 0        | 0       |
| Robbery                               | 0        | 0         | 0    | 0     |      | 0     | 0        | 0         | 0        | 0       |
| Aggravated Assault                    | 0        | 0         | 0    | 0     |      | 0     | 0        | 0         | 0        | 0       |
| BurglaryBreaking                      |          |           |      |       |      |       |          |           |          |         |
| or Entering                           | 0        | 0         | 0    | 0     |      | 0     | 0        | 0         | 0        | 0       |
| LarcenyTheft                          |          |           |      |       |      |       |          |           |          |         |
| Ex Purse snatching, pick pocketing    | 0        | 0         | 0    | 0     |      | 0     | 0        | 0         | 0        | 0       |
| Motor Vehicle Theft                   | 0        | 0         | 0    | 0     |      | 0     | 0        | 0         | 0        | 0       |
| Other Assaults                        | 0        | 0         | 0    | 0     |      | 0     | 0        | 0         | 0        | 0       |
| Arson                                 | 0        | 0         | 0    | 0     |      | 0     | 0        | 0         | 0        | 0       |
| Forgery & Counterfeiting              | 0        | 0         | 0    | 0     |      | 0     | 0        | 0         | 0        | 0       |
| Fraud / Exploitation                  | 0        | 0         | 0    | 0     |      | 0     | 0        | 0         | 0        | 0       |
| Neglect                               | 0        | 0         | 0    | 0     |      | 0     | 0        | 0         | 0        | 0       |
| Isolation                             | 0        | 0         | 0    | 0     |      | 0     | 0        | 0         | 0        | 0       |
| Vandalism                             | 0        | 0         | 0    | 0     |      | 0     | 0        | 0         | 0        | 0       |
| Sex Offenses (except Forcible Rape)   | 0        | 0         | 0    | 0     |      | 0     | 0        | 0         | 0        | 0       |
|                                       |          |           |      |       |      |       |          |           |          |         |
| All Other Offenses                    | 0        | 0         | 0    | 0     |      | 0     | 0        | 0         | 0        | 0       |
| GRAND TOTAL                           | 0        | 0         | 0    | 0     |      | 0     | 0        | 0         | 0        | 0       |

#### Time of Day

| 0000-0259 | 0 |
|-----------|---|
| 0300-0559 | 0 |
| 0600-0859 | 0 |
| 0900-1159 | 0 |
| 1200-1459 | 0 |
| 1500-1759 | 0 |
| 1800-2059 | 0 |
| 2100-2359 | 0 |
| Unknown   | 0 |
| TOTAL     | 0 |

| Known Associate          | 0 |
|--------------------------|---|
| Care taker/Medical Staff | 0 |
| Family                   | 0 |
| Stranger                 | 0 |
| Unknown                  | 0 |
|                          |   |
| TOTAL                    | 0 |

#### **Mineral County**

## Crimes Committed against the Elderly (Victim Info)

| 2010 Totals                              |        |           |    |       | RACE |       |       |           |          |         |
|--|--------|-----------|----|-------|------|-------|-------|-----------|----------|---------|
|  |        |           |    |       |      |       |       | American  | Asian    |         |
| OL ACCIDIO ATION OF OFFINERS             | \<br>\ | ictim Tot | al |       | 1    |       |       | Indian or | or       |         |
| CLASSIFICATION OF OFFENSES               |        |           |    |       |      |       |       | Alaskan   | Pacific  |         |
| Committed Against Persons 60 or older    | M      | F         | U  | Total |      | White | Black | Native    | Islander | Unknown |
| Murder and Non negligent<br>Manslaughter | 0      | 0         | 0  | 0     |      | 0     | 0     | 0         | 0        | 0       |
| Manslaughter by                          | U      | U         | U  | U     |      |       | U     | U         | U        | U       |
| Negligence                               | 0      | 0         | 0  | 0     |      | 0     | 0     | 0         | 0        | 0       |
| Forcible Rape                            | 0      | 0         | 0  | 0     |      | 0     | 0     | 0         | 0        | 0       |
| Robbery                                  | 0      | 0         | 0  | 0     |      | 0     | 0     | 0         | 0        | 0       |
| Aggravated Assault                       |        |           |    |       |      | _     |       |           |          |         |
| BurglaryBreaking                         | 0      | 0         | 0  | 0     |      | 0     | 0     | 0         | 0        | 0       |
| or Entering                              | 0      | 0         | 0  | 0     |      | 0     | 0     | 0         | 0        | 0       |
| LarcenyTheft                             | Ť      | Ť         | Ť  | Ť     | 1    | Ť     | Ť     | Ů         | Ť        | Ů       |
| Ex Purse snatching, pick pocketing       | 0      | 0         | 0  | 0     |      | 0     | 0     | 0         | 0        | 0       |
| Motor Vehicle Theft                      | 0      | 0         | 0  | 0     |      | 0     | 0     | 0         | 0        | 0       |
| Other Assaults                           | 0      | 0         | 0  | 0     |      | 0     | 0     | 0         | 0        | 0       |
| Arson                                    | 0      | 0         | 0  | 0     |      | 0     | 0     | 0         | 0        | 0       |
| Forgery & Counterfeiting                 | 0      | 0         | 0  | 0     |      | 0     | 0     | 0         | 0        | 0       |
| Fraud / Exploitation                     | 0      | 0         | 0  | 0     |      | 0     | 0     | 0         | 0        | 0       |
| Neglect                                  | 0      | 0         | 0  | 0     |      | 0     | 0     | 0         | 0        | 0       |
| Isolation                                | 0      | 0         | 0  | 0     |      | 0     | 0     | 0         | 0        | 0       |
| Vandalism                                | 0      | 0         | 0  | 0     |      | 0     | 0     | 0         | 0        | 0       |
| Sex Offenses (except Forcible Rape)      | 0      | 0         | 0  | 0     |      | 0     | 0     | 0         | 0        | 0       |
| All Other Offenses                       | 0      | 0         | 0  | 0     |      | 0     | 0     | 0         | 0        | 0       |
| GRAND TOTAL                              | 0      | 0         | 0  | 0     |      | 0     | 0     | 0         | 0        | 0       |

#### FEMALE VICTIMS

| Age           | Total | Race      | Total |
|---------------|-------|-----------|-------|
| 60-69         | 0     | White     | 0     |
| 70-79         | 0     | Black     | 0     |
| 80-89         | 0     | Am Indian | 0     |
| 90-99         | 0     | Asian     | 0     |
| 100 and older | 0     | Unknown   | 0     |
|               |       |           |       |
|               |       | Ethnicity |       |
|               |       | Hispanic  | 0     |
| TOTAL         | 0     |           | 0     |

| Age           | Total | Race      | Total |
|---------------|-------|-----------|-------|
| 60-69         | 0     | White     | 0     |
| 70-79         | 0     | Black     | 0     |
| 80-89         | 0     | Am Indian | 0     |
| 90-99         | 0     | Asian     | 0     |
| 100 and older | 0     | Unknown   | 0     |
|               |       |           |       |
|               |       | Ethnicity |       |
|               |       | Hispanic  | 0     |
| TOTAL         | 0     |           | 0     |

## Crimes Committed against the Elderly (Offender Info)

#### Nye County

| 2010 Totals                           |     |          |      |       | RACE |        |          |                      |               |           |
|---------------------------------------|-----|----------|------|-------|------|--------|----------|----------------------|---------------|-----------|
| Offender Total                        |     |          |      |       |      |        | American | Asian                |               |           |
| CLASSIFICATION OF OFFENSES            | On  | ender 10 | otai |       | 1    |        |          | Indian or<br>Alaskan | or<br>Pacific |           |
| Committed Against Persons 60 or older | м   | F        | U    | Total |      | White  | Black    | Native               |               | Unknown   |
| Murder and Non negligent              | 141 | ·        |      | rotai |      | vviile | Diack    | 1400140              | ioiariaor     | OTHEROWIT |
| Manslaughter                          | 0   | 0        | 0    | 0     |      | 0      | 0        | 0                    | 0             | 0         |
| Manslaughter by                       |     |          |      |       |      |        |          |                      |               |           |
| Negligence                            | 0   | 0        | 0    | 0     |      | 0      | 0        | 0                    | 0             | 0         |
| Forcible Rape                         | 1   | 0        | 0    | 1     |      | 1      | 0        | 0                    | 0             | 0         |
| Robbery                               | 0   | 0        | 0    | 0     |      | 0      | 0        | 0                    | 0             | 0         |
| Aggravated Assault                    | 8   | 0        | 1    | 9     |      | 7      | 1        | 0                    | 0             | 1         |
| BurglaryBreaking                      |     |          |      |       |      |        |          |                      |               |           |
| or Entering                           | 5   | 2        | 58   | 65    |      | 7      | 0        | 0                    | 0             | 58        |
| LarcenyTheft                          |     |          |      |       |      |        |          |                      |               |           |
| Ex Purse snatching, pick pocketing    | 9   | 8        | 62   | 79    |      | 16     | 0        | 0                    | 1             | 64        |
| Motor Vehicle Theft                   | 3   | 2        | 10   | 15    |      | 5      | 0        | 0                    | 0             | 10        |
| Other Assaults                        | 12  | 7        | 0    | 19    |      | 18     | 1        | 0                    | 0             | 0         |
| Arson                                 | 0   | 0        | 0    | 0     |      | 0      | 0        | 0                    | 0             | 0         |
| Forgery & Counterfeiting              | 1   | 1        | 2    | 4     |      | 2      | 0        | 0                    | 0             | 2         |
| Fraud / Exploitation                  | 14  | 3        | 25   | 42    |      | 17     | 0        | 0                    | 0             | 25        |
| Neglect                               | 2   | 3        | 1    | 6     |      | 5      | 0        | 0                    | 0             | 1         |
| Isolation                             | 0   | 0        | 0    | 0     |      | 0      | 0        | 0                    | 0             | 0         |
| Vandalism                             | 3   | 0        | 47   | 50    |      | 4      | 0        | 0                    | 0             | 46        |
| Sex Offenses (except Forcible Rape)   | 0   | 0        | 0    | 0     |      | 0      | 0        | 0                    | 0             | 0         |
| All Other Offenses                    | 6   | 7        | 7    | 20    |      | 14     | 0        | 0                    | 0             | 6         |
|                                       | 64  | 33       |      | 310   |      | 96     | 2        | 0                    | 1             |           |
| GRAND TOTAL                           | 64  | 33       | 213  | 310   |      | 96     | 2        | 0                    | 1             | 213       |

#### Time of Day

| 0000-0259 | 5   |
|-----------|-----|
| 0300-0559 | 7   |
| 0600-0859 | 7   |
| 0900-1159 | 29  |
| 1200-1459 | 24  |
| 1500-1759 | 28  |
| 1800-2059 | 21  |
| 2100-2359 | 8   |
| Unknown   | 178 |
| TOTAL     | 307 |

| Known Associate          | 45  |
|--------------------------|-----|
| Care taker/Medical Staff | 5   |
| Family                   | 21  |
| Stranger                 | 16  |
| Unknown                  | 220 |
|                          |     |
| TOTAL                    | 307 |

### Crimes Committed against the Elderly (Victim Info)

#### Nye County

| 2010 Totals                           |     |           |    |       | RACE |       |          |           |          |         |
|---------------------------------------|-----|-----------|----|-------|------|-------|----------|-----------|----------|---------|
|                                       |     |           |    |       |      |       | American | Asian     |          |         |
|                                       | V   | ictim Tot | al |       |      |       |          | Indian or | or       | ĺ       |
| CLASSIFICATION OF OFFENSES            |     |           |    |       | 1    |       |          | Alaskan   | Pacific  | ĺ       |
| Committed Against Persons 60 or older | М   | F         | U  | Total |      | White | Black    | Native    | Islander | Unknown |
| Murder and Non negligent              |     |           |    |       |      |       |          |           |          |         |
| Manslaughter                          | 0   | 0         | 0  | 0     |      | 0     | 0        | 0         | 0        | 0       |
| Manslaughter by                       | 0   | 0         | 0  | 0     |      | 0     | 0        | 0         | 0        | 0       |
| Negligence                            | U   | U         | U  | U     | -    | U     | U        | U         | U        |         |
| Forcible Rape                         | 0   | 1         | 0  | 1     |      | 1     | 0        | 0         | 0        | 0       |
| Robbery                               | 0   | 0         | 0  | 0     |      | 0     | 0        | 0         | 0        | 0       |
| Aggravated Assault                    | 6   | 2         | 0  | 8     |      | 7     | 1        | 0         | 0        | 0       |
| BurglaryBreaking                      | Ů   | _         | Ů  | Ŭ     |      |       | ·        | Ů         | , i      | _ ĭ     |
| or Entering                           | 43  | 21        | 0  | 64    |      | 63    | 0        | 0         | 1        | 0       |
| LarcenyTheft                          |     |           |    |       |      |       |          |           |          |         |
| Ex Purse snatching, pick pocketing    | 50  | 29        | 0  | 79    |      | 78    | 0        | 0         | 1        | 0       |
| Motor Vehicle Theft                   | 10  | 5         | 0  | 15    |      | 15    | 0        | 0         | 0        | 0       |
| Other Assaults                        | 11  | 8         | 0  | 19    |      | 18    | 1        | 0         | 0        | 0       |
| Arson                                 | 0   | 0         | 0  | 0     |      | 0     | 0        | 0         | 0        | 0       |
| Forgery & Counterfeiting              | 3   | 1         | 0  | 4     |      | 4     | 0        | 0         | 0        | 0       |
| Fraud / Exploitation                  | 22  | 22        | 0  | 44    |      | 44    | 0        | 0         | 0        | 0       |
| Neglect                               | 2   | 4         | 0  | 6     |      | 6     | 0        | 0         | 0        | 0       |
| Isolation                             | 0   | 0         | 0  | 0     |      | 0     | 0        | 0         | 0        | 0       |
| Vandalism                             | 38  | 13        | 0  | 51    |      | 51    | 0        | 0         | 0        | 0       |
| Sex Offenses (except Forcible Rape)   | 0   | 0         | 0  | 0     |      | 0     | 0        | 0         | 0        | 0       |
| All Other Offenses                    | 10  | 9         | 0  | 19    |      | 19    | 0        | 0         | 0        | 0       |
| GRAND TOTAL                           | 195 | 115       | 0  | 310   |      | 306   | 2        | 0         | 2        | 0       |

#### FEMALE VICTIMS

| Age           | Total | Race      | Total |
|---------------|-------|-----------|-------|
| 60-69         | 59    | White     | 111   |
| 70-79         | 34    | Black     | 2     |
| 80-89         | 17    | Am Indian | 0     |
| 90-99         | 3     | Asian     | 0     |
| 100 and older | 0     | Unknown   | 0     |
|               |       |           |       |
|               |       | Ethnicity |       |
|               |       | Hispanic  | 1     |
| TOTAL         | 113   |           | 113   |

| Age           | Total | Race      | Total |
|---------------|-------|-----------|-------|
| 60-69         | 106   | White     | 194   |
| 70-79         | 69    | Black     | 1     |
| 80-89         | 21    | Am Indian | 0     |
| 90-99         | 1     | Asian     | 2     |
| 100 and older | 0     | Unknown   | 0     |
|               |       |           |       |
|               |       | Ethnicity |       |
|               |       | Hispanic  | 10    |
| TOTAL         | 197   |           | 197   |

#### **Pershing County**

## Crimes Committed against the Elderly (Offender Info)

| 2010 Totals                           |     |           |      |       | RACE |             |                       |             |          |            |
|---------------------------------------|-----|-----------|------|-------|------|-------------|-----------------------|-------------|----------|------------|
| Offender Total                        |     |           |      |       |      |             | American<br>Indian or | Asian<br>or |          |            |
| CLASSIFICATION OF OFFENSES            | Or  | render 10 | otai |       | ì    |             |                       | Alaskan     | Pacific  |            |
| Committed Against Persons 60 or older | М   | F         | U    | Total |      | NA (1 - 1 - | Division              | Native      |          | Unknown    |
| Murder and Non negligent              | IVI | Г         | U    | Total |      | White       | Black                 | ivalive     | isianuei | UTIKTIOWIT |
| Manslaughter                          | 0   | 0         | 0    | 0     |      | 0           | 0                     | 0           | 0        | 0          |
| Manslaughter by                       | Ť   | Ť         | _    | _     |      | Ů           |                       | Ť           | Ŭ        | Ť          |
| Negligence                            | 0   | 0         | 0    | 0     |      | 0           | 0                     | 0           | 0        | 0          |
| Forcible Rape                         | 0   | 0         | 0    | 0     |      | 0           | 0                     | 0           | 0        | 0          |
| Robbery                               | 0   | 0         | 0    | 0     |      | 0           | 0                     | 0           | 0        | 0          |
| Aggravated Assault                    | 0   | 0         | 0    | 0     |      | 0           | 0                     | 0           | 0        | 0          |
| BurglaryBreaking                      |     | 0         | - 0  | - 0   |      | 0           | - 0                   | 0           | 0        | 0          |
| or Entering                           | 0   | 0         | 0    | 0     |      | 0           | 0                     | 0           | 0        | 0          |
| LarcenyTheft                          |     |           |      |       |      |             |                       |             |          |            |
| Ex Purse snatching, pick pocketing    | 0   | 0         | 0    | 0     |      | 0           | 0                     | 0           | 0        | 0          |
| Motor Vehicle Theft                   | 0   | 0         | 0    | 0     |      | 0           | 0                     | 0           | 0        | 0          |
| Other Assaults                        | 0   | 0         | 0    | 0     |      | 0           | 0                     | 0           | 0        | 0          |
| Arson                                 | 0   | 0         | 0    | 0     |      | 0           | 0                     | 0           | 0        | 0          |
| Forgery & Counterfeiting              | 0   | 0         | 0    | 0     |      | 0           | 0                     | 0           | 0        | 0          |
| Fraud / Exploitation                  | 0   | 0         | 0    | 0     |      | 0           | 0                     | 0           | 0        | 0          |
| Neglect                               | 0   | 0         | 0    | 0     |      | 0           | 0                     | 0           | 0        | 0          |
| Isolation                             | 0   | 0         | 0    | 0     |      | 0           | 0                     | 0           | 0        | 0          |
| Vandalism                             | 0   | 0         | 0    | 0     |      | 0           | 0                     | 0           | 0        | 0          |
| Sex Offenses (except Forcible Rape)   | 0   | 0         | 0    | 0     |      | 0           | 0                     | 0           | 0        | 0          |
| Con Charles (Ondopri Grapo)           | Ť   | Ŭ         | Ŭ    | Ŭ     |      | Ŭ           | Ŭ                     | Ŭ           | Ť        | Ť          |
| All Other Offenses                    | 0   | 0         | 0    | 0     |      | 0           | 0                     | 0           | 0        | 0          |
| GRAND TOTAL                           | 0   | 0         | 0    | 0     |      | 0           | 0                     | 0           | 0        | 0          |

#### Time of Day

| 0000-0259 | 0 |
|-----------|---|
| 0300-0559 | 0 |
| 0600-0859 | 0 |
| 0900-1159 | 0 |
| 1200-1459 | 0 |
| 1500-1759 | 0 |
| 1800-2059 | 0 |
| 2100-2359 | 0 |
| Unknown   | 0 |
| TOTAL     | 0 |

| Known Associate          | 0 |
|--------------------------|---|
| Care taker/Medical Staff | 0 |
| Family                   | 0 |
| Stranger                 | 0 |
| Unknown                  | 0 |
|                          |   |
| TOTAL                    | 0 |

#### **Pershing County**

## Crimes Committed against the Elderly (Victim Info)

| 2010 Totals                              |        |           |    |       | RACE |       |          |           |          |         |
|--|--------|-----------|----|-------|------|-------|----------|-----------|----------|---------|
|  |        |           |    |       |      |       | American | Asian     |          |         |
| OL ACCIDIO ATION OF OFFINERS             | \<br>\ | ictim Tot | al |       | 1    |       |          | Indian or | or       |         |
| CLASSIFICATION OF OFFENSES               |        |           |    |       |      |       |          | Alaskan   | Pacific  |         |
| Committed Against Persons 60 or older    | M      | F         | U  | Total |      | White | Black    | Native    | Islander | Unknown |
| Murder and Non negligent<br>Manslaughter | 0      | 0         | 0  | 0     |      | 0     | 0        | 0         | 0        | 0       |
| Manslaughter by                          | U      | U         | U  | U     |      | 0     | U        | U         | U        | U       |
| Negligence                               | 0      | 0         | 0  | 0     |      | 0     | 0        | 0         | 0        | 0       |
| Forcible Rape                            | 0      | 0         | 0  | 0     |      | 0     | 0        | 0         | 0        | 0       |
| Robbery                                  | 0      | 0         | 0  | 0     |      | 0     | 0        | 0         | 0        | 0       |
| Aggravated Assault                       |        |           |    |       |      | _     |          |           |          |         |
| BurglaryBreaking                         | 0      | 0         | 0  | 0     |      | 0     | 0        | 0         | 0        | 0       |
| or Entering                              | 0      | 0         | 0  | 0     |      | 0     | 0        | 0         | 0        | 0       |
| LarcenyTheft                             | Ť      | Ť         | Ť  | Ť     | 1    | Ť     | Ť        |           | Ť        | Ů       |
| Ex Purse snatching, pick pocketing       | 0      | 0         | 0  | 0     |      | 0     | 0        | 0         | 0        | 0       |
| Motor Vehicle Theft                      | 0      | 0         | 0  | 0     |      | 0     | 0        | 0         | 0        | 0       |
| Other Assaults                           | 0      | 0         | 0  | 0     |      | 0     | 0        | 0         | 0        | 0       |
| Arson                                    | 0      | 0         | 0  | 0     |      | 0     | 0        | 0         | 0        | 0       |
| Forgery & Counterfeiting                 | 0      | 0         | 0  | 0     |      | 0     | 0        | 0         | 0        | 0       |
| Fraud / Exploitation                     | 0      | 0         | 0  | 0     |      | 0     | 0        | 0         | 0        | 0       |
| Neglect                                  | 0      | 0         | 0  | 0     |      | 0     | 0        | 0         | 0        | 0       |
| Isolation                                | 0      | 0         | 0  | 0     |      | 0     | 0        | 0         | 0        | 0       |
| Vandalism                                | 0      | 0         | 0  | 0     |      | 0     | 0        | 0         | 0        | 0       |
| Sex Offenses (except Forcible Rape)      | 0      | 0         | 0  | 0     |      | 0     | 0        | 0         | 0        | 0       |
| All Other Offenses                       | 0      | 0         | 0  | 0     |      | 0     | 0        | 0         | 0        | 0       |
| GRAND TOTAL                              | 0      | 0         | 0  | 0     |      | 0     | 0        | 0         | 0        | 0       |

#### FEMALE VICTIMS

| Age           | Total | Race      | Total |
|---------------|-------|-----------|-------|
| 60-69         | 0     | White     | 0     |
| 70-79         | 0     | Black     | 0     |
| 80-89         | 0     | Am Indian | 0     |
| 90-99         | 0     | Asian     | 0     |
| 100 and older | 0     | Unknown   | 0     |
|               |       |           |       |
|               |       | Ethnicity |       |
|               |       | Hispanic  | 0     |
| TOTAL         | 0     |           | 0     |

| Age           | Total | Race      | Total |
|---------------|-------|-----------|-------|
| 60-69         | 0     | White     | 0     |
| 70-79         | 0     | Black     | 0     |
| 80-89         | 0     | Am Indian | 0     |
| 90-99         | 0     | Asian     | 0     |
| 100 and older | 0     | Unknown   | 0     |
|               |       |           |       |
|               |       | Ethnicity |       |
|               |       | Hispanic  | 0     |
| TOTAL         | 0     |           | 0     |

#### **Storey County**

## Crimes Committed against the Elderly (Offender Info)

| 2010 Totals                           |     |           |      |       | RACE |             |                       |             |          |            |
|---------------------------------------|-----|-----------|------|-------|------|-------------|-----------------------|-------------|----------|------------|
| Offender Total                        |     |           |      |       |      |             | American<br>Indian or | Asian<br>or |          |            |
| CLASSIFICATION OF OFFENSES            | Or  | render 10 | otai |       | ì    |             |                       | Alaskan     | Pacific  |            |
| Committed Against Persons 60 or older | М   | F         | U    | Total |      | NA (1 - 1 - | Division              | Native      |          | Unknown    |
| Murder and Non negligent              | IVI | Г         | U    | Total |      | White       | Black                 | ivalive     | isianuei | UTIKTIOWIT |
| Manslaughter                          | 0   | 0         | 0    | 0     |      | 0           | 0                     | 0           | 0        | 0          |
| Manslaughter by                       | Ť   | Ť         | _    | _     |      | -           |                       | Ť           | Ŭ        | Ť          |
| Negligence                            | 0   | 0         | 0    | 0     |      | 0           | 0                     | 0           | 0        | 0          |
| Forcible Rape                         | 0   | 0         | 0    | 0     |      | 0           | 0                     | 0           | 0        | 0          |
| Robbery                               | 0   | 0         | 0    | 0     |      | 0           | 0                     | 0           | 0        | 0          |
| Aggravated Assault                    | 0   | 0         | 0    | 0     |      | 0           | 0                     | 0           | 0        | 0          |
| BurglaryBreaking                      |     | 0         | - 0  | - 0   |      | 0           | - 0                   | 0           | 0        | 0          |
| or Entering                           | 0   | 0         | 0    | 0     |      | 0           | 0                     | 0           | 0        | 0          |
| LarcenyTheft                          |     |           |      |       |      |             |                       |             |          |            |
| Ex Purse snatching, pick pocketing    | 0   | 0         | 0    | 0     |      | 0           | 0                     | 0           | 0        | 0          |
| Motor Vehicle Theft                   | 0   | 0         | 0    | 0     |      | 0           | 0                     | 0           | 0        | 0          |
| Other Assaults                        | 0   | 0         | 0    | 0     |      | 0           | 0                     | 0           | 0        | 0          |
| Arson                                 | 0   | 0         | 0    | 0     |      | 0           | 0                     | 0           | 0        | 0          |
| Forgery & Counterfeiting              | 0   | 0         | 0    | 0     |      | 0           | 0                     | 0           | 0        | 0          |
| Fraud / Exploitation                  | 0   | 0         | 0    | 0     |      | 0           | 0                     | 0           | 0        | 0          |
| Neglect                               | 0   | 0         | 0    | 0     |      | 0           | 0                     | 0           | 0        | 0          |
| Isolation                             | 0   | 0         | 0    | 0     |      | 0           | 0                     | 0           | 0        | 0          |
| Vandalism                             | 0   | 0         | 0    | 0     |      | 0           | 0                     | 0           | 0        | 0          |
| Sex Offenses (except Forcible Rape)   | 0   | 0         | 0    | 0     |      | 0           | 0                     | 0           | 0        | 0          |
| Con Charles (Ondopri Grapo)           | Ť   | Ŭ         | Ŭ    | Ŭ     |      | Ŭ           | Ŭ                     | Ŭ           | Ť        | Ť          |
| All Other Offenses                    | 0   | 0         | 0    | 0     |      | 0           | 0                     | 0           | 0        | 0          |
| GRAND TOTAL                           | 0   | 0         | 0    | 0     |      | 0           | 0                     | 0           | 0        | 0          |

#### Time of Day

| 0000-0259 | 0 |
|-----------|---|
| 0300-0559 | 0 |
| 0600-0859 | 0 |
| 0900-1159 | 0 |
| 1200-1459 | 0 |
| 1500-1759 | 0 |
| 1800-2059 | 0 |
| 2100-2359 | 0 |
| Unknown   | 0 |
| TOTAL     | 0 |

| Known Associate          | 0 |
|--------------------------|---|
| Care taker/Medical Staff | 0 |
| Family                   | 0 |
| Stranger                 | 0 |
| Unknown                  | 0 |
|                          |   |
| TOTAL                    | 0 |

#### **Storey County**

## Crimes Committed against the Elderly (Victim Info)

| 2010 Totals                              |   |   |   |       | RACE |          |           |          |          |         |
|--|---|---|---|-------|------|----------|-----------|----------|----------|---------|
|  |   |   |   |       |      |          |           | American | Asian    |         |
| Victim Total                             |   |   |   |       |      |          | Indian or | or       |          |         |
| CLASSIFICATION OF OFFENSES               |   |   |   |       |      |          |           | Alaskan  | Pacific  |         |
| Committed Against Persons 60 or older    | М | F | U | Total |      | White    | Black     | Native   | Islander | Unknown |
| Murder and Non negligent<br>Manslaughter | 0 | 0 | 0 | 0     |      | 0        | 0         | 0        | 0        | 0       |
| Manslaughter by                          | U | U | U | U     |      |          | U         | U        | U        | U       |
| Negligence                               | 0 | 0 | 0 | 0     |      | 0        | 0         | 0        | 0        | 0       |
| Forcible Rape                            | 0 | 0 | 0 | 0     |      | 0        | 0         | 0        | 0        | 0       |
| Robbery                                  | 0 | 0 | 0 | 0     |      | 0        | 0         | 0        | 0        | 0       |
| Aggravated Assault                       |   | _ | _ |       |      | _        |           |          |          |         |
| BurglaryBreaking                         | 0 | 0 | 0 | 0     |      | 0        | 0         | 0        | 0        | 0       |
| or Entering                              | 2 | 0 | 0 | 2     |      | 1        | 0         | 0        | 0        | 1       |
| LarcenyTheft                             | _ | Ů | Ů | _     |      | <u> </u> | Ů         | Ů        | Ů        | ·       |
| Ex Purse snatching, pick pocketing       | 4 | 1 | 0 | 5     |      | 4        | 0         | 0        | 0        | 1       |
| Motor Vehicle Theft                      | 0 | 0 | 0 | 0     |      | 0        | 0         | 0        | 0        | 0       |
| Other Assaults                           | 2 | 1 | 0 | 3     |      | 3        | 0         | 0        | 0        | 0       |
| Arson                                    | 0 | 0 | 0 | 0     |      | 0        | 0         | 0        | 0        | 0       |
| Forgery & Counterfeiting                 | 0 | 0 | 0 | 0     |      | 0        | 0         | 0        | 0        | 0       |
| Fraud / Exploitation                     | 0 | 0 | 0 | 0     |      | 0        | 0         | 0        | 0        | 0       |
| Neglect                                  | 0 | 0 | 0 | 0     |      | 0        | 0         | 0        | 0        | 0       |
| Isolation                                | 0 | 0 | 0 | 0     |      | 0        | 0         | 0        | 0        | 0       |
| Vandalism                                | 0 | 0 | 0 | 0     |      | 0        | 0         | 0        | 0        | 0       |
| Sex Offenses (except Forcible Rape)      | 0 | 0 | 0 | 0     |      | 0        | 0         | 0        | 0        | 0       |
| All Other Offenses                       | 0 | 0 | 0 | 0     |      | 0        | 0         | 0        | 0        | 0       |
| GRAND TOTAL                              | 8 | 2 | 0 | 10    |      | 8        | 0         | 0        | 0        | 2       |

#### FEMALE VICTIMS

| Age           | Total | Race      | Total |
|---------------|-------|-----------|-------|
| 60-69         | 2     | White     | 2     |
| 70-79         | 1     | Black     | 0     |
| 80-89         | 0     | Am Indian | 0     |
| 90-99         | 0     | Asian     | 0     |
| 100 and older | 0     | Unknown   | 1     |
|               |       | Ethnicity |       |
|               |       | Hispanic  | 0     |
| TOTAL         | 3     |           | 3     |

| Age           | Total | Race      | Total |
|---------------|-------|-----------|-------|
| 60-69         | 5     | White     | 6     |
| 70-79         | 2     | Black     | 0     |
| 80-89         | 0     | Am Indian | 0     |
| 90-99         | 0     | Asian     | 0     |
| 100 and older | 0     | Unknown   | 1     |
|               |       |           |       |
|               |       | Ethnicity |       |
|               |       | Hispanic  | 0     |
| TOTAL         | 7     |           | 7     |

#### **Washoe County**

## Crimes Committed against the Elderly (Offender Info)

| 2010 Totals                           |  |          |          |       | RACE |       |          |           |          |         |
|---------------------------------------|--|----------|----------|-------|------|-------|----------|-----------|----------|---------|
|                                       |  |          |          |       |      |       | American | Asian     |          |         |
|                                       | Offender Total                                   |          |          |       |      |       |          | Indian or | or       |         |
| CLASSIFICATION OF OFFENSES            |  |          |          |       |      |       |          | Alaskan   | Pacific  |         |
| Committed Against Persons 60 or older | М  | F        | U        | Total |      | White | Black    | Native    | Islander | Unknown |
| Murder and Non negligent              |  |          |          |       |      | ١.    |          |           |          |         |
| Manslaughter                          | 0  | 1        | 0        | 1     | Į.   | 1     | 0        | 0         | 0        | 0       |
| Manslaughter by<br>Negligence         | 0  | 0        | 0        | 0     |      | 0     | 0        | 0         | 0        | 0       |
| rvegilgerice                          | <del>                                     </del> | U        | 0        | 0     |      |       | - 0      | 0         | 0        | U       |
| Forcible Rape                         | 0  | 0        | 0        | 0     |      | 0     | 0        | 0         | 0        | 0       |
| Robbery                               | 11   | 2        | 0        | 13    |      | 7     | 5        | 0         | 0        | 1       |
| Aggravated Assault                    | 2  | 1        | 1        | 4     |      | 1     | 2        | 0         | 0        | 1       |
| BurglaryBreaking                      |  | <u> </u> | <u>'</u> | 7     |      |       |          |           |          |         |
| or Entering                           | 3  | 0        | 0        | 3     |      | 3     | 0        | 0         | 0        | 0       |
| LarcenyTheft                          | Ť  | Ť        | Ť        | Ŭ     |      | Ť     | Ů        |           |          | Ť       |
| Ex Purse snatching, pick pocketing    | 0  | 0        | 0        | 0     |      | 0     | 0        | 0         | 0        | 0       |
| Motor Vehicle Theft                   | 0  | 0        | 0        | 0     |      | 0     | 0        | 0         | 0        | 0       |
| Other Assaults                        | 0  | 1        | 0        | 1     |      | 1     | 0        | 0         | 0        | 0       |
| Arson                                 | 0  | 0        | 0        | 0     |      | 0     | 0        | 0         | 0        | 0       |
| Forgery & Counterfeiting              | 0  | 0        | 0        | 0     |      | 0     | 0        | 0         | 0        | 0       |
| Fraud / Exploitation                  | 0  | 0        | 0        | 0     |      | 0     | 0        | 0         | 0        | 0       |
| Neglect                               | 0  | 0        | 0        | 0     |      | 0     | 0        | 0         | 0        | 0       |
| Isolation                             | 0  | 0        | 0        | 0     |      | 0     | 0        | 0         | 0        | 0       |
| Vandalism                             | 0  | 0        | 0        | 0     |      | 0     | 0        | 0         | 0        | 0       |
| Sex Offenses (except Forcible Rape)   | 0  | 0        | 0        | 0     |      | 0     | 0        | 0         | 0        | 0       |
|                                       |  |          |          |       |      |       |          |           |          |         |
| All Other Offenses                    | 0  | 0        | 0        | 0     |      | 0     | 0        | 0         | 0        | 0       |
| GRAND TOTAL                           | 16   | 5        | 1        | 22    |      | 13    | 7        | 0         | 0        | 2       |

#### Time of Day

| 0000-0259 | 1  |
|-----------|----|
| 0300-0559 | 0  |
| 0600-0859 | 1  |
| 0900-1159 | 1  |
| 1200-1459 | 1  |
| 1500-1759 | 6  |
| 1800-2059 | 1  |
| 2100-2359 | 5  |
| Unknown   | 0  |
| TOTAL     | 16 |

| Known Associate          | 0  |
|--------------------------|----|
| Care taker/Medical Staff | 0  |
| Family                   | 4  |
| Stranger                 | 9  |
| Unknown                  | 7  |
|                          |    |
| TOTAL                    | 20 |

#### **Washoe County**

## Crimes Committed against the Elderly (Victim Info)

| 2010 Totals                           |   |           |    |       | RACE |       |       |           |          |         |
|---------------------------------------|---|-----------|----|-------|------|-------|-------|-----------|----------|---------|
|                                       |   |           |    |       |      |       |       | American  | Asian    |         |
| O: ACCITICATION OF OFFINERS           | V | ictim Tot | al | 1     | ì    |       |       | Indian or | or       |         |
| CLASSIFICATION OF OFFENSES            |   |           |    |       |      | l     |       | Alaskan   | Pacific  |         |
| Committed Against Persons 60 or older | M | F         | U  | Total |      | White | Black | Native    | Islander | Unknown |
| Murder and Non negligent              |   |           |    |       |      |       |       |           |          |         |
| Manslaughter                          | 0 | 1         | 0  | 1     |      | 1     | 0     | 0         | 0        | 0       |
| Manslaughter by                       |   | _         |    |       |      | _     |       | 0         | _        | _       |
| Negligence                            | 0 | 0         | 0  | 0     |      | 0     | 0     | 0         | 0        | 0       |
| Forcible Rape                         | 1 | 0         | 0  | 1     |      | 1     | 0     | 0         | 0        | 0       |
| Robbery                               | 3 | 1         | 0  | 4     |      | 4     | 0     | 0         | 0        | 0       |
| Aggravated Assault                    |   |           |    |       |      |       |       |           |          |         |
|                                       | 3 | 0         | 0  | 3     |      | 3     | 0     | 0         | 0        | 0       |
| BurglaryBreaking                      |   |           |    |       |      |       |       |           |          |         |
| or Entering                           | 0 | 0         | 0  | 0     |      | 0     | 0     | 0         | 0        | 0       |
| LarcenyTheft                          |   |           |    |       |      |       |       |           |          |         |
| Ex Purse snatching, pick pocketing    | 0 | 0         | 0  | 0     |      | 0     | 0     | 0         | 0        | 0       |
| Motor Vehicle Theft                   | 0 | 0         | 0  | 0     |      | 0     | 0     | 0         | 0        | 0       |
| Other Assaults                        | 0 | 1         | 0  | 1     |      | 1     | 0     | 0         | 0        | 0       |
| Arson                                 | 0 | 0         | 0  | 0     |      | 0     | 0     | 0         | 0        | 0       |
| Forgery & Counterfeiting              | 0 | 0         | 0  | 0     |      | 0     | 0     | 0         | 0        | 0       |
| Fraud / Exploitation                  | 0 | 0         | 0  | 0     |      | 0     | 0     | 0         | 0        | 0       |
| Neglect                               | 0 | 0         | 0  | 0     |      | 0     | 0     | 0         | 0        | 0       |
| Isolation                             | 0 | 0         | 0  | 0     |      | 0     | 0     | 0         | 0        | 0       |
| Vandalism                             | 0 | 0         | 0  | 0     |      | 0     | 0     | 0         | 0        | 0       |
| Sex Offenses (except Forcible Rape)   | 0 | 0         | 0  | 0     |      | 0     | 0     | 0         | 0        | 0       |
| All Other Offenses                    | 0 | 0         | 0  | 0     |      | 0     | 0     | 0         | 0        | 0       |
| GRAND TOTAL                           | 7 | 3         | 0  | 10    |      | 10    | 0     | 0         | 0        | 0       |

#### FEMALE VICTIMS

| Age           | Total | Race      | Total |
|---------------|-------|-----------|-------|
| 60-69         | 1     | White     | 2     |
| 70-79         | 1     | Black     | 0     |
| 80-89         | 0     | Am Indian | 0     |
| 90-99         | 0     | Asian     | 0     |
| 100 and older | 0     | Unknown   | 0     |
|               |       |           |       |
|               |       | Ethnicity |       |
|               |       | Hispanic  | 0     |
| TOTAL         | 2     |           | 2     |

| Age           | Total | Race      | Total |
|---------------|-------|-----------|-------|
| 60-69         | 5     | White     | 8     |
| 70-79         | 1     | Black     | 0     |
| 80-89         | 1     | Am Indian | 0     |
| 90-99         | 1     | Asian     | 0     |
| 100 and older | 0     | Unknown   | 0     |
|               |       |           |       |
|               |       | Ethnicity |       |
|               |       | Hispanic  | 0     |
| TOTAL         | 8     |           | 8     |

#### **White Pine County**

## Crimes Committed against the Elderly (Offender Info)

| 2010 Totals                           |                |   |   |       |  |       | RACE  |          |          |         |
|---------------------------------------|----------------|---|---|-------|--|-------|-------|----------|----------|---------|
|                                       |                |   |   |       |  |       |       | American | Asian    |         |
|                                       | Offender Total |   |   |       |  |       |       |          | or       |         |
| CLASSIFICATION OF OFFENSES            |                |   |   |       |  |       |       | Alaskan  | Pacific  |         |
| Committed Against Persons 60 or older | М              | F | U | Total |  | White | Black | Native   | Islander | Unknown |
| Murder and Non negligent              |                |   |   |       |  |       |       |          |          |         |
| Manslaughter                          | 1              | 0 | 0 | 1     |  | 1     | 0     | 0        | 0        | 0       |
| Manslaughter by<br>Negligence         | 0              | 0 | 0 | 0     |  | 0     | 0     | 0        | 0        | 0       |
| rvegilgence                           | 0              | U | 0 | 0     |  |       | - 0   | 0        | U        | U       |
| Forcible Rape                         | 0              | 0 | 0 | 0     |  | 0     | 0     | 0        | 0        | 0       |
| Robbery                               | 0              | 0 | 0 | 0     |  | 0     | 0     | 0        | 0        | 0       |
| Aggravated Assault                    | 0              | 0 | 0 | 0     |  | 0     | 0     | 0        | 0        | 0       |
| BurglaryBreaking                      |                | Ů |   |       |  | Ť     |       | Ů        |          | ·       |
| or Entering                           | 9              | 0 | 2 | 11    |  | 8     | 0     | 1        | 0        | 2       |
| LarcenyTheft                          | Ť              | Ť | _ |       |  | Ť     | - ŭ   | ·        | Ť        | _       |
| Ex Purse snatching, pick pocketing    | 2              | 2 | 0 | 4     |  | 3     | 1     | 0        | 0        | 0       |
| Motor Vehicle Theft                   | 0              | 0 | 0 | 0     |  | 0     | 0     | 0        | 0        | 0       |
| Other Assaults                        | 3              | 2 | 0 | 5     |  | 5     | 0     | 0        | 0        | 0       |
| Arson                                 | 0              | 0 | 0 | 0     |  | 0     | 0     | 0        | 0        | 0       |
| Forgery & Counterfeiting              | 0              | 0 | 0 | 0     |  | 0     | 0     | 0        | 0        | 0       |
| Fraud / Exploitation                  | 1              | 1 | 0 | 2     |  | 2     | 0     | 0        | 0        | 0       |
| Neglect                               | 0              | 0 | 0 | 0     |  | 0     | 0     | 0        | 0        | 0       |
| Isolation                             | 0              | 0 | 0 | 0     |  | 0     | 0     | 0        | 0        | 0       |
| Vandalism                             | 1              | 0 | 0 | 1     |  | 1     | 0     | 0        | 0        | 0       |
| Sex Offenses (except Forcible Rape)   | 0              | 0 | 0 | 0     |  | 0     | 0     | 0        | 0        | 0       |
| 1                                     |                |   |   |       |  |       |       |          |          |         |
| All Other Offenses                    | 2              | 0 | 1 | 3     |  | 2     | 0     | 0        | 0        | 1       |
| GRAND TOTAL                           | 19             | 5 | 3 | 27    |  | 22    | 1     | 1        | 0        | 3       |

#### Time of Day

| 0000-0259 | 2  |
|-----------|----|
| 0300-0559 | 1  |
| 0600-0859 | 3  |
| 0900-1159 | 5  |
| 1200-1459 | 5  |
| 1500-1759 | 1  |
| 1800-2059 | 0  |
| 2100-2359 | 2  |
| Unknown   | 7  |
| TOTAL     | 26 |

| Known Associate          | 7  |
|--------------------------|----|
| Care taker/Medical Staff | 0  |
| Family                   | 8  |
| Stranger                 | 9  |
| Unknown                  | 3  |
|                          |    |
| TOTAL                    | 27 |

#### **White Pine County**

## Crimes Committed against the Elderly (Victim Info)

| 2010 Totals                              |       |           |    |       |   |             | RACE  |           |          |         |  |
|--|-------|-----------|----|-------|---|-------------|-------|-----------|----------|---------|--|
|  |       |           |    |       |   |             |       | American  | Asian    |         |  |
| CLASSIFICATION OF OFFENSES               | \<br> | ictim Tot | al | 1     | 1 |             |       | Indian or | or       |         |  |
|  |       | _         |    |       |   | NA (1 - 1 - | Di i  | Alaskan   | Pacific  |         |  |
| Committed Against Persons 60 or older    | M     | F         | U  | Total |   | White       | Black | Native    | Islander | Unknown |  |
| Murder and Non negligent<br>Manslaughter | 0     | 1         | 0  | 1     |   | 1           | 0     | 0         | 0        | 0       |  |
| Manslaughter by                          | U     | -         | U  | -     |   | -           | U     | U         | U        | U       |  |
| Negligence                               | 0     | 0         | 0  | 0     |   | 0           | 0     | 0         | 0        | 0       |  |
| Forcible Rape                            | 0     | 0         | 0  | 0     |   | 0           | 0     | 0         | 0        | 0       |  |
| Robbery                                  | 0     | 0         | 0  | 0     |   | 0           | 0     | 0         | 0        | 0       |  |
| Aggravated Assault                       |       |           |    |       |   |             |       |           |          | _       |  |
| BurglaryBreaking                         | 0     | 0         | 0  | 0     |   | 0           | 0     | 0         | 0        | 0       |  |
| or Entering                              | 7     | 3         | 0  | 10    |   | 10          | 0     | 0         | 0        | 0       |  |
| _arcenyTheft                             |       |           |    |       |   |             |       |           |          |         |  |
| Ex Purse snatching, pick pocketing       | 2     | 1         | 0  | 3     |   | 3           | 0     | 0         | 0        | 0       |  |
| Motor Vehicle Theft                      | 0     | 0         | 0  | 0     |   | 0           | 0     | 0         | 0        | 0       |  |
| Other Assaults                           | 4     | 1         | 0  | 5     |   | 5           | 0     | 0         | 0        | 0       |  |
| Arson                                    | 0     | 0         | 0  | 0     |   | 0           | 0     | 0         | 0        | 0       |  |
| Forgery & Counterfeiting                 | 0     | 0         | 0  | 0     |   | 0           | 0     | 0         | 0        | 0       |  |
| Fraud / Exploitation                     | 2     | 1         | 0  | 3     |   | 3           | 0     | 0         | 0        | 0       |  |
| Neglect                                  | 0     | 0         | 0  | 0     |   | 0           | 0     | 0         | 0        | 0       |  |
| solation                                 | 0     | 0         | 0  | 0     |   | 0           | 0     | 0         | 0        | 0       |  |
| √andalism                                | 1     | 0         | 0  | 1     |   | 1           | 0     | 0         | 0        | 0       |  |
| Sex Offenses (except Forcible Rape)      | 0     | 0         | 0  | 0     |   | 0           | 0     | 0         | 0        | 0       |  |
| All Other Offenses                       | 2     | 1         | 0  | 3     |   | 3           | 0     | 0         | 0        | 0       |  |
|  | 18    | i         |    | 26    |   |             |       |           |          |         |  |

#### FEMALE VICTIMS

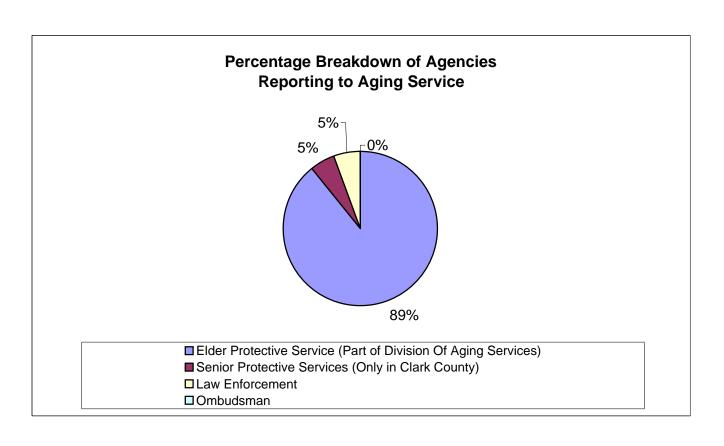
| Age           | Total | Race      | Total |
|---------------|-------|-----------|-------|
| 60-69         | 6     | White     | 8     |
| 70-79         | 1     | Black     | 0     |
| 80-89         | 1     | Am Indian | 0     |
| 90-99         | 0     | Asian     | 0     |
| 100 and older | 0     | Unknown   | 0     |
|               |       |           |       |
|               |       | Ethnicity |       |
|               |       | Hispanic  | 0     |
| TOTAL         | 8     |           | 8     |

| Age           | Total | Race      | Total |
|---------------|-------|-----------|-------|
| 60-69         | 9     | White     | 18    |
| 70-79         | 6     | Black     | 0     |
| 80-89         | 2     | Am Indian | 0     |
| 90-99         | 1     | Asian     | 0     |
| 100 and older | 0     | Unknown   | 0     |
|               |       |           |       |
|               |       | Ethnicity |       |
|               |       | Hispanic  | 0     |
| TOTAL         | 18    |           | 18    |

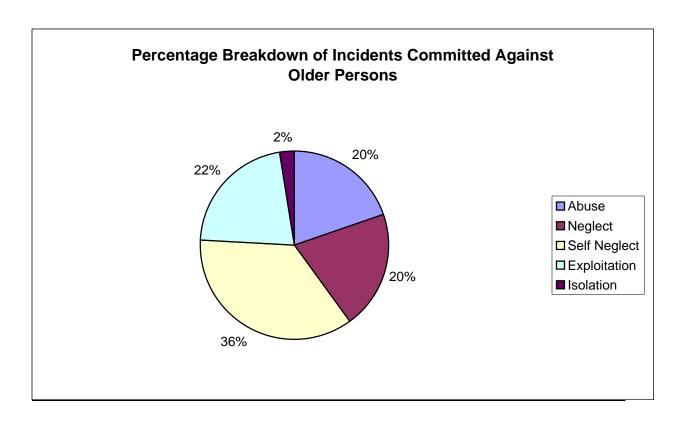
### **Elder Abuse in 2010 Continued**

The following information is comprised of data submitted by the Nevada Division of Aging Services

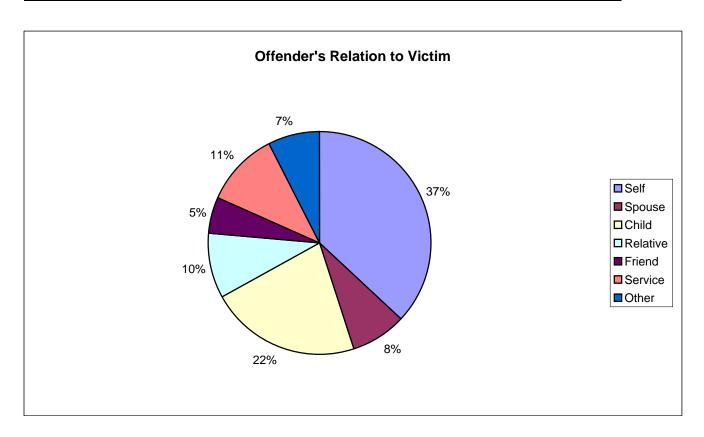
| _               | Elder              | Senior              | Law         |           |       |
|-----------------|--------------------|---------------------|-------------|-----------|-------|
| County          | Protective Service | Protective Services | Enforcement | Ombudsman | Total |
| Carson City     | 180                | 0                   | 2           | 0         | 182   |
| Churchill       | 74                 | 0                   | 1           | 0         | 75    |
| Clark           | 2,139              | 241                 | 233         | 0         | 2,613 |
| Douglas         | 93                 | 0                   | 2           | 0         | 95    |
| Elko            | 74                 | 0                   | 0           | 0         | 74    |
| Esmeralda       | 2                  | 0                   | 0           | 0         | 2     |
| Eureka          | 7                  | 0                   | 0           | 0         | 7     |
| Humboldt        | 20                 | 0                   | 0           | 0         | 20    |
| Lander          | 4                  | 0                   | 0           | 0         | 4     |
| Lincoln         | 5                  | 0                   | 0           | 0         | 5     |
| Lyon            | 165                | 0                   | 0           | 0         | 165   |
| Mineral         | 20                 | 0                   | 0           | 0         | 20    |
| Nye             | 102                | 0                   | 1           | 0         | 103   |
| Pershing        | 14                 | 0                   | 0           | 0         | 14    |
| Storey          | 3                  | 0                   | 0           | 0         | 3     |
| Washoe          | 1,043              | 0                   | 2           | 0         | 1,045 |
| White Pine      | 17                 | 0                   | 0           | 0         | 17    |
| Statewide Total | 3,962              | 241                 | 241         | 0         | 4,444 |

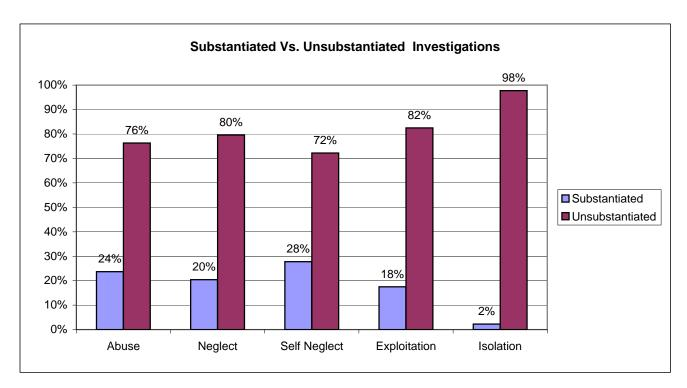


| County          | Abuse | Neglect | Self Neglect | <b>Exploitation</b> | Isolation | Total |
|-----------------|-------|---------|--------------|---------------------|-----------|-------|
| Carson City     | 33    | 37      | 100          | 44                  | 3         | 217   |
| Churchill       | 16    | 17      | 33           | 20                  | 0         | 86    |
| Clark           | 691   | 646     | 919          | 719                 | 79        | 3,054 |
| Douglas         | 22    | 29      | 41           | 31                  | 2         | 125   |
| Elko            | 7     | 20      | 51           | 16                  | 4         | 98    |
| Esmeralda       | 0     | 0       | 1            | 2                   | 0         | 3     |
| Eureka          | 3     | 3       | 4            | 0                   | 0         | 10    |
| Humboldt        | 1     | 5       | 12           | 2                   | 1         | 21    |
| Lander          | 0     | 1       | 4            | 0                   | 0         | 5     |
| Lincoln         | 2     | 0       | 2            | 1                   | 1         | 6     |
| Lyon            | 28    | 35      | 96           | 48                  | 5         | 212   |
| Mineral         | 3     | 6       | 9            | 8                   | 0         | 26    |
| Nye             | 21    | 21      | 50           | 20                  | 5         | 117   |
| Pershing        | 2     | 2       | 3            | 6                   | 2         | 15    |
| Storey          | 1     | 2       | 1            | 0                   | 0         | 4     |
| Washoe          | 230   | 255     | 579          | 252                 | 30        | 1,346 |
| White Pine      | 3     | 6       | 7            | 1                   | 0         | 17    |
| Statewide Total | 1,063 | 1,085   | 1,912        | 1,170               | 132       | 5,362 |



| County          | Self  | Spouse | Child | Relative | Friend | Service | Other | Total |
|-----------------|-------|--------|-------|----------|--------|---------|-------|-------|
| Carson City     | 96    | 9      | 45    | 17       | 3      | 17      | 11    | 198   |
| Churchill       | 32    | 8      | 15    | 10       | 2      | 11      | 6     | 84    |
| Clark           | 891   | 213    | 692   | 290      | 182    | 385     | 194   | 2,847 |
| Douglas         | 41    | 14     | 22    | 20       | 1      | 3       | 14    | 115   |
| Elko            | 48    | 6      | 13    | 9        | 3      | 6       | 3     | 88    |
| Esmeralda       | 0     | 0      | 0     | 0        | 2      | 1       | 0     | 3     |
| Eureka          | 4     | 1      | 1     | 3        | 0      | 0       | 0     | 9     |
| Humboldt        | 13    | 0      | 3     | 4        | 0      | 0       | 1     | 21    |
| Lander          | 4     | 0      | 0     | 1        | 0      | 0       | 0     | 5     |
| Lincoln         | 2     | 0      | 0     | 1        | 0      | 1       | 1     | 5     |
| Lyon            | 92    | 20     | 36    | 12       | 10     | 9       | 15    | 194   |
| Mineral         | 8     | 0      | 6     | 1        | 1      | 4       | 2     | 22    |
| Nye             | 48    | 14     | 20    | 3        | 7      | 13      | 7     | 112   |
| Pershing        | 3     | 1      | 2     | 3        | 0      | 2       | 4     | 15    |
| Storey          | 1     | 0      | 1     | 1        | 0      | 1       | 0     | 4     |
| Washoe          | 544   | 105    | 226   | 100      | 47     | 86      | 105   | 1,213 |
| White Pine      | 7     | 2      | 3     | 2        | 1      | 0       | 2     | 17    |
| Statewide Total | 1,834 | 393    | 1,085 | 477      | 259    | 539     | 365   | 4,952 |

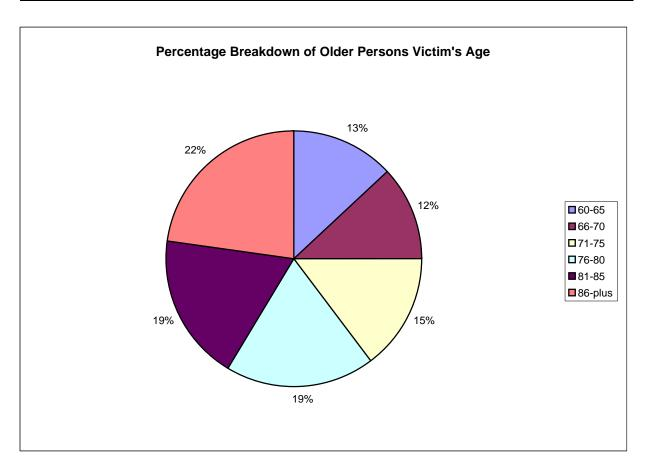




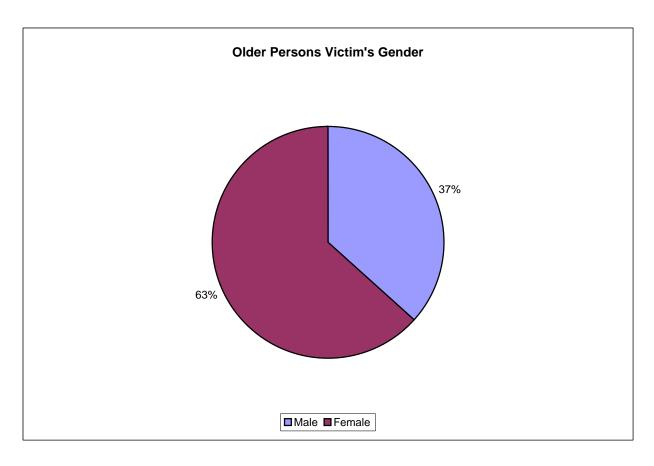
| County          | Abuse | Neglect | Self Neglect | Exploitation | Isolation | Total | %    |
|-----------------|-------|---------|--------------|--------------|-----------|-------|------|
| Carson City     | 33    | 37      | 100          | 44           | 3         | 217   |      |
| Substantiated   | 14    | 19      | 33           | 14           | 0         | 80    | 37%  |
| Unsubstantiated | 19    | 18      | 67           | 30           | 3         | 137   | 63%  |
| Churchill       | 16    | 17      | 33           | 20           | 0         | 86    |      |
| Substantiated   | 6     | 6       | 8            | 5            | 0         | 25    | 29%  |
| Unsubstantiated | 10    | 11      | 25           | 15           | 0         | 61    | 71%  |
| Clark           | 692   | 644     | 921          | 719          | 79        | 3,055 |      |
| Substantiated   | 131   | 103     | 165          | 84           | 2         | 485   | 16%  |
| Unsubstantiated | 561   | 541     | 756          | 635          | 77        | 2,570 | 84%  |
| Douglas         | 23    | 28      | 41           | 31           | 2         | 125   |      |
| Substantiated   | 7     | 5       | 12           | 5            | 0         | 29    | 23%  |
| Unsubstantiated | 16    | 23      | 29           | 26           | 2         | 96    | 77%  |
| Elko            | 7     | 20      | 51           | 16           | 4         | 98    |      |
| Substantiated   | 2     | 4       | 14           | 1            | 0         | 21    | 21%  |
| Unsubstantiated | 5     | 16      | 37           | 15           | 4         | 77    | 79%  |
| Esmeralda       | 0     | 0       | 0            | 2            | 0         | 2     |      |
| Substantiated   | 0     | 0       | 0            | 0            | 0         | 0     | 0%   |
| Unsubstantiated | 0     | 0       | 0            | 2            | 0         | 2     | 0%   |
| Eureka          | 3     | 3       | 4            | 0            | 0         | 10    |      |
| Substantiated   | 0     | 0       | 0            | 0            | 0         | 0     | 0%   |
| Unsubstantiated | 3     | 3       | 4            | 0            | 0         | 10    | 100% |
|                 |       |         |              |              |           |       |      |
|                 |       |         |              |              |           |       |      |

| County          |       |         |              |              |           |       | %    |
|-----------------|-------|---------|--------------|--------------|-----------|-------|------|
| Humboldt        | 1     | 5       | 12           | 2            | 1         | 21    |      |
| Substantiated   | 0     | 2       | 3            | 0            | 0         | 5     | 24%  |
| Unsubstantiated | 1     | 3       | 9            | 2            | 1         | 16    | 76%  |
| Lander          | 0     | 1       | 4            | 0            | 0         | 5     |      |
| Substantiated   | 0     | 0       | 0            | 0            | 0         | 0     | 0%   |
| Unsubstantiated | 0     | 1       | 4            | 0            | 0         | 5     | 100% |
| Lincoln         | 1     | 0       | 2            | 1            | 1         | 5     |      |
| Substantiated   | 0     | 0       | 1            | 0            | 0         | 1     | 20%  |
| Unsubstantiated | 1     | 0       | 1            | 1            | 1         | 4     | 80%  |
| Lyon            | 28    | 35      | 96           | 48           | 5         | 212   |      |
| Substantiated   | 11    | 10      | 38           | 16           | 0         | 75    | 35%  |
| Unsubstantiated | 17    | 25      | 58           | 32           | 5         | 137   | 65%  |
| Mineral         | 3     | 6       | 9            | 8            | 0         | 26    |      |
| Substantiated   | 3     | 1       | 3            | 2            | 0         | 9     | 35%  |
| Unsubstantiated | 0     | 5       | 6            | 6            | 0         | 17    | 65%  |
| Nye             | 21    | 21      | 50           | 20           | 5         | 117   |      |
| Substantiated   | 1     | 4       | 6            | 2            | 0         | 13    | 11%  |
| Unsubstantiated | 20    | 17      | 44           | 18           | 5         | 104   | 89%  |
| Pershing        | 2     | 2       | 3            | 6            | 2         | 15    |      |
| Substantiated   | 0     | 0       | 1            | 2            | 0         | 3     | 20%  |
| Unsubstantiated | 2     | 2       | 2            | 4            | 2         | 12    | 80%  |
| Storey          | 1     | 2       | 1            | 0            | 0         | 4     |      |
| Substantiated   | 1     | 0       | 1            | 0            | 0         | 2     | 50%  |
| Unsubstantiated | 0     | 2       | 0            | 0            | 0         | 2     | 50%  |
| Washoe          | 229   | 256     | 579          | 252          | 30        | 1,346 |      |
| Substantiated   | 76    | 65      | 246          | 74           | 1         | 462   | 34%  |
| Unsubstantiated | 153   | 191     | 333          | 178          | 29        | 884   | 66%  |
| White Pine      | 3     | 6       | 7            | 1            | 0         | 17    |      |
| Substantiated   | 0     | 2       | 0            | 0            | 0         | 2     | 12%  |
| Unsubstantiated | 3     | 4       | 7            | 1            | 0         | 15    | 88%  |
| Statewide Total | 1,064 | 1,083   | 1,912        | 1,170        | 132       | 5,361 |      |
| Substantiated   | 252   | 221     | 531          | 205          | 3         | 1,212 | 23%  |
| Unsubstantiated | 812   | 862     | 1,381        | 965          | 129       | 4,149 | 77%  |
|                 |       |         |              |              |           |       |      |
| Total Breakdown | Abuse | Neglect | Self Neglect | Exploitation | Isolation | Total |      |
| Substantiated   | 24%   | 20%     | 28%          | 18%          | 2%        | 23%   |      |
| Unsubstantiated | 76%   | 80%     | 72%          | 82%          | 98%       | 77%   |      |

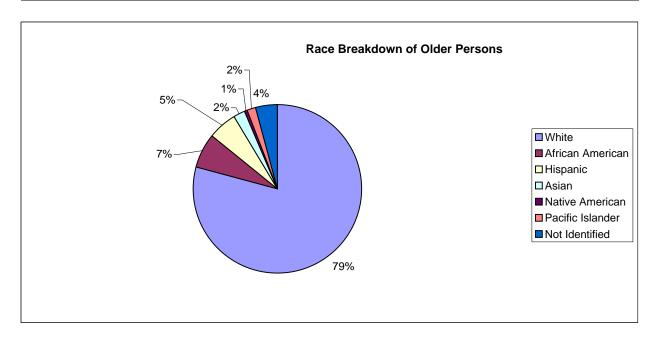
| County          | 60-65 | 66-70 | 71-75 | 76-80 | 81-85 | 86-plus | Total |
|-----------------|-------|-------|-------|-------|-------|---------|-------|
| Carson City     | 18    | 27    | 22    | 30    | 44    | 41      | 182   |
| Churchill       | 5     | 9     | 14    | 14    | 18    | 15      | 75    |
| Clark           | 341   | 324   | 372   | 511   | 484   | 581     | 2,613 |
| Douglas         | 6     | 5     | 17    | 16    | 20    | 31      | 95    |
| Elko            | 9     | 8     | 8     | 16    | 15    | 18      | 74    |
| Esmeralda       | 0     | 0     | 0     | 0     | 0     | 2       | 2     |
| Eureka          | 1     | 1     | 1     | 1     | 0     | 3       | 7     |
| Humboldt        | 4     | 1     | 3     | 4     | 5     | 3       | 20    |
| Lander          | 1     | 0     | 1     | 1     | 1     | 0       | 4     |
| Lincoln         | 0     | 3     | 0     | 0     | 1     | 1       | 5     |
| Lyon            | 16    | 14    | 27    | 34    | 38    | 36      | 165   |
| Mineral         | 0     | 3     | 6     | 1     | 3     | 7       | 20    |
| Nye             | 18    | 10    | 18    | 20    | 20    | 17      | 103   |
| Pershing        | 1     | 0     | 1     | 6     | 1     | 5       | 14    |
| Storey          | 0     | 0     | 1     | 1     | 0     | 1       | 3     |
| Washoe          | 153   | 124   | 167   | 175   | 179   | 247     | 1,045 |
| White Pine      | 4     | 2     | 2     | 3     | 2     | 4       | 17    |
| Statewide Total | 577   | 531   | 660   | 833   | 831   | 1,012   | 4,444 |



| County          | Male  | Female | Total |
|-----------------|-------|--------|-------|
| Carson City     | 51    | 132    | 183   |
| Churchill       | 32    | 43     | 75    |
| Clark           | 943   | 1,670  | 2,613 |
| Douglas         | 37    | 57     | 94    |
| Elko            | 27    | 47     | 74    |
| Esmeralda       | 1     | 1      | 2     |
| Eureka          | 2     | 5      | 7     |
| Humboldt        | 10    | 10     | 20    |
| Lander          | 3     | 1      | 4     |
| Lincoln         | 1     | 4      | 5     |
| Lyon            | 63    | 102    | 165   |
| Mineral         | 7     | 13     | 20    |
| Nye             | 50    | 53     | 103   |
| Pershing        | 2     | 12     | 14    |
| Storey          | 1     | 2      | 3     |
| Washoe          | 392   | 653    | 1,045 |
| White Pine      | 3     | 14     | 17    |
| Statewide Total | 1,625 | 2,819  | 4,444 |




| County          | White | African American | Hispanic | Asian | Native American | Pacific Islander | Not Identified | Total |
|-----------------|-------|------------------|----------|-------|-----------------|------------------|----------------|-------|
| Carson City     | 163   | 1                | 1        | 0     | 0               | 0                | 17             | 182   |
| Churchill       | 71    | 0                | 0        | 0     | 2               | 0                | 2              | 75    |
| Clark           | 1,901 | 260              | 189      | 85    | 8               | 55               | 115            | 2,613 |
| Douglas         | 88    | 0                | 0        | 0     | 0               | 1                | 6              | 95    |
| Elko            | 66    | 0                | 1        | 0     | 4               | 0                | 3              | 74    |
| Esmeralda       | 2     | 0                | 0        | 0     | 0               | 0                | 0              | 2     |
| Eureka          | 5     | 1                | 0        | 0     | 1               | 0                | 0              | 7     |
| Humboldt        | 19    | 0                | 1        | 0     | 0               | 0                | 0              | 20    |
| Lander          | 3     | 0                | 0        | 0     | 1               | 0                | 0              | 4     |
| Lincoln         | 5     | 0                | 0        | 0     | 0               | 0                | 0              | 5     |
| Lyon            | 154   | 1                | 1        | 0     | 1               | 1                | 7              | 165   |
| Mineral         | 16    | 1                | 2        | 0     | 0               | 1                | 0              | 20    |
| Nye             | 94    | 2                | 5        | 0     | 0               | 1                | 1              | 103   |
| Pershing        | 12    | 0                | 0        | 0     | 2               | 0                | 0              | 14    |
| Storey          | 3     | 0                | 0        | 0     | 0               | 0                | 0              | 3     |
| Washoe          | 907   | 30               | 36       | 12    | 10              | 11               | 39             | 1,045 |
| White Pine      | 15    | 0                | 0        | 1     | 0               | 0                | 1              | 17    |
| Statewide Total | 3,524 | 296              | 236      | 98    | 29              | 70               | 191            | 4,444 |



# CRIMINAL FINGERPRINT SUBMISSIONS

### JACKRABBIT Lincoln County



Originally called Royal City, Jackrabbit in Lincoln County was discovered in 1876. It had a store, boarding house, saloon, and a blacksmith shop. The Post Office opened in 1878. The town became known as Jackrabbit in 1891.

### BARCLAY



Mormons settled in late 1860's with P.O. established 1871-1877. April 1899, Post Office at Barclay in Lincoln County, a siding for the San Pedro, Los Angeles and Salt Lake Railroad (now Union Pacific) was established. Farms, Livestock, Wildlife and recently restored Barclay school house to see.

#### STATE OF NEVADA

#### CRIMINAL FINGERPRINTS SUBMISSIONS BY

#### ARRESTING AGENCY/OFFENSE CLASS 2010

| Agency:   | Felony | Gross<br>Misdemeanor | Misdemeanor | Total   |
|---|--------|----------------------|-------------|---------|
| Adult Parole/Probation-Fallon                   | 7      |                      |             | 7       |
| Attorney General's Office-Reno                  | 3      |                      |             | 3       |
| BIA, Law Enforcement Services                   | 6      |                      | 29          | 35      |
| Boulder City Police Department                  | 44     | 9                    | 199         | 252     |
| Bureau of Indian Affairs                        | 1      |                      | 12          | 13      |
| Carlin Police Department                        | 24     | 2                    | 104         | 130     |
| Carson City Sheriffs Office                     | 698    | 154                  | 1,758       | 2,610   |
| Churchill County Juv Probation Office           |        |                      | 1           | 1       |
| Churchill County Sheriffs Office                | 101    | 15                   | 260         | 376     |
| City of LV Detention/Enforcement                |        |                      | 247         | 247     |
| Clark County School Police Department           |        |                      | 7           | 7       |
| Clark County Detention Center                   | 1      | 1                    | 1,178       | 1,180   |
| Department of Agriculture                       |        |                      |             | 0       |
| DMV Compliance Division                         | 2      |                      | 1           | 3       |
| DMV Field Services                              | 8      |                      | 1           | 9       |
| Douglas County Sheriffs Office                  | 453    | 79                   | 1,459       | 1,991   |
| DPS Investigaton Divison                        | 277    | 18                   | 134         | 429     |
| Elko County Sheriffs Office                     | 219    | 22                   | 458         | 699     |
| Elko Police Department                          | 288    | 38                   | 814         | 1,140   |
| Esmeralda County Sheriffs Office                | 8      | 4                    | 21          | 33      |
| Eureka County Sheriffs Office                   | 14     | 7                    | 19          | 40      |
| Fallon Paiute Shoshone Tribal Police Department | 2      |                      | 17          | 19      |
| Fallon Police Department                        | 57     | 18                   | 259         | 334     |
| Gaming Control Board                            | 23     | 2                    | 4           | 29      |
| Henderson Police Department                     | 2,523  | 559                  | 6,483       | 9,565   |
| Humboldt County School District Camp            |        |                      | 1           | 1       |
| Humboldt County Sheriffs Office                 | 162    | 12                   | 202         | 376     |
| Incline Village Township Justice Court          |        |                      | 1           | 1       |
| Lander County Sheriffs Office                   | 100    | 13                   | 278         | 391     |
| Las Vegas Metropolitan Police Department        | 37,784 | 5,770                | 60,891      | 104,445 |
| Las Vegas Municipal Court                       |        |                      | 845         | 845     |

### STATE OF NEVADA

#### CRIMINAL FINGERPRINTS SUBMISSIONS BY

### ARRESTING AGENCY/OFFENSE CLASS 2010

| Agency:                                      | Felony | Gross<br>Misdemeanor | Misdemeanor | Total  |
|--|--------|----------------------|-------------|--------|
| Lincoln County Sheriffs Office               | 43     | 8                    | 98          | 149    |
| Lovelock Police Department                   | 27     | 3                    | 56          | 86     |
| Lyon County Sheriffs Office / Communications | 381    | 44                   | 720         | 1,145  |
| Mesquite Police Department                   |        | 1                    | 418         | 419    |
| Mineral County Sheriffs Department           | 233    | 26                   | 381         | 640    |
| Nevada Department of Prisons                 | 7      |                      | 5           | 12     |
| Nevada DMVPS Parole and Probation            | 49     | 5                    | 29          | 83     |
| Nevada Gaming Control Board                  | 3      |                      |             | 3      |
| Nevada Highway Patrol-Elko                   | 140    | 13                   | 521         | 674    |
| Nevada Highway Patrol-Las Vegas              | 38     | 4                    | 292         | 334    |
| Nevada Highway Patrol-Reno                   | 328    | 49                   | 2,369       | 2,746  |
| Nevada State Attorney General                |        |                      |             | 0      |
| Nevada State Park Service                    | 8      | 3                    | 17          | 28     |
| Nevada Taxi Cab Authority                    |        |                      | 4           | 4      |
| North Las Vegas Municipal Court              |        |                      | 10          | 10     |
| North Las Vegas Police Department            | 2,967  | 574                  | 6,870       | 10,411 |
| Nevada Department of Parole and Probation    | 4      | 3                    | 2           | 9      |
| Nevada Division of Wildlife Law Enforcement  |        |                      |             | 0      |
| Nye County Sheriffs Office                   | 1285   | 192                  | 587         | 2,064  |
| Parole and Probation Las Vegas Office        | 52     | 6                    | 5           | 63     |
| Pershing County Sheriffs Office              | 78     | 10                   | 89          | 177    |
| Pyramid Lake Tribal Police Department        | 4      |                      | 38          | 42     |
| Reno Municipal Court                         | 46     | 5                    | 582         | 633    |
| Reno Police Department-Records               | 3,931  | 590                  | 6,276       | 10,797 |
| Reno Township Justice Court                  | 30     | 1                    | 14          | 45     |
| Reno-Tahoe Airport Authority                 | 1      | 1                    | 8           | 10     |
| Second Judicial District Court               | 3      |                      | 7           | 10     |
| Sparks Justice Court                         | 12     | 2                    | 11          | 25     |
| Sparks Municipal Court                       | 7      | 2                    | 59          | 68     |
| Sparks Police Department-Communications      | 1,414  | 264                  | 2,357       | 4,035  |
| Storey County Sheriffs Department            | 26     | 6                    | 123         | 155    |
| Truckee Meadows Community College            | 2      |                      | 4           | 6      |
| U S Drug Enforcement Administration          | 41     |                      |             | 41     |

### **STATE OF NEVADA**

### CRIMINAL FINGERPRINTS SUBMISSIONS BY

### ARRESTING AGENCY/OFFENSE CLASS 2010

| Agency:   | Felony | Gross<br>Misdemeanor | Misdemeanor | Total   |
|---|--------|----------------------|-------------|---------|
| Union Pacific Railroad                          |        |                      | 1           | 1       |
| University of Nevada Police Department          | 41     | 11                   | 91          | 143     |
| US DOJ/US Marshal's Service                     | 17     |                      |             | 17      |
| Wadsworth Township Justice Court                | 1      |                      |             | 1       |
| Walker River Justice Court                      | 3      |                      |             | 3       |
| Walker River Tribal Police Department           | 2      |                      | 5           | 7       |
| Washoe County Department of Juvenile Service    |        |                      |             | 0       |
| Washoe County School District Police Department | 28     | 16                   | 41          | 85      |
| Washoe County Alternative Sentence              |        |                      |             | 0       |
| Washoe County District Attorney                 | 1      | 1                    | 4           | 6       |
| Washoe County Sheriffs Office                   | 1,751  | 385                  | 2,975       | 5,111   |
| Washoe Tribe                                    | 2      |                      | 23          | 25      |
| West Wendover Police Department                 | 124    | 11                   | 231         | 366     |
| White Pine County Sheriffs Department           | 117    | 36                   | 122         | 275     |
| Winnemucca Police Department                    | 65     | 15                   | 142         | 222     |
| Yerington Paiute Tribal Police Department       |        |                      | 1           | 1       |
| Yerington Police Department                     | 16     | 3                    | 60          | 79      |
| Grand Total                                     |        |                      |             | 166,477 |







This concludes our publication.

Thank you for taking the time to read *Crime in Nevada*. If you require further information you can contact us at:

Nevada Department of Public Safety Records and Technology Division 333 West Nye Lane Suite 100 Carson City, NV 89706 (775) 684-6262

http://www.nvrepository.state.nv.us