# 2002 Crime & Justice in Nevada



State of Nevada Department of Public Safety

## CRIME AND JUSTICE IN NEVADA ACKNOWLEDGMENTS

The Nevada Department of Public Safety, Nevada Highway Patrol, would like to express its appreciation to the following personnel for their involvement with the Nevada UCR Program:

#### **NEVADA STATE UCR PROGRAM**

#### **UCR Advisory Committee Members**

David Hosmer, Chairman Department of Public Safety

Judge Edward R. Johnson Justice and Municipal Court Judges Association

Dick McKee, Deputy Chief Las Vegas Metropolitan Police Department

> Dr. Ken Peak University of Nevada, Reno Criminal Justice Department

Judge Connie J. Steinheimer District Court Judges Association

Sheriff Neil B. Harris Elko County Sheriff's Office

Noel S. Waters District Attorney's Association

Director Ron Titus Administrative Office of the Courts

#### **UCR Technical Subcommittee**

Ms. Kathie Heath, Chairman Carson City Sheriff's Department

Ms. Tracy Lang, Co-Chairman Las Vegas Metropolitan Police Department

> Ms. Debbie Thompson Reno Police Department

Ms. Cindy Aguilar Henderson Police Department Ms. Peggy Stewart Elko County Sheriff's Office

Ms. Janice Giacometto Humboldt County Sheriff's Office

Ms. Barbara J. Telles North Las Vegas Police Department

Tisha Johnson, Program Manager Tenna Herman, UCR Program Supervisor

### **AUTHORITY**

The sixty-sixth session of the Nevada Legislature voted to create a Uniform Crime Reporting Program within the Nevada Highway Patrol in 1991.

#### NRS 179A.078

Uniform program for reporting crimes; advisory committee to assist in establishing and carrying out program.

- 1. The director of the department shall establish within the central repository, a uniform program for reporting crimes which is designed to collect statistical data relating to crime or delinquency of children and to facilitate the collection and analysis of statistical data relating to crime at a central location.
- 2. To assist in establishing and carrying out the program required by subsection 1, the director shall establish an advisory committee consisting of eight members selected by the director. The committee must be composed of:
  - (a) One member who represents an association of district judges in this state;
  - (b) One member who represents an association of justices of the peace and judges of municipal courts in this state:
  - (c) One member who represents an association of district attorneys in this state;
  - (d) One member who represents a law enforcement agency located in a county whose population is less than 400,000;
  - (e) One member who represents a law enforcement agency located in a county whose population is 400,000 or more;
  - (f) One member who represents the Nevada highway patrol;
  - (g) One member who represents the University and Community College System of Nevada and has knowledge of the criminal justice system; and
  - (h) One member who represents the office of court administrator.
- 3. The members of the advisory committee are not entitled to receive compensation while engaged in the business of the advisory committee.
- 4. A member who is selected to fill a vacancy must possess the same general qualifications as his predecessor in office.



# STATE OF NEVADA DEPARTMENT OF PUBLIC SAFETY

Kenny C. Guinn, Governor

David A. Kieckbusch, Acting Director Department of Public Safety

> Colonel David Hosmer, Chief Nevada Highway Patrol

Daryl Riersgard, Manager Records and Identification Bureau Nevada Highway Patrol



#### **APPRECIATION**

The success of the Nevada Uniform Crime Reporting Program hinges on the complete, accurate and timely participation of all of Nevada's law enforcement agencies. The program was established with the support of criminal justice and law enforcement agencies statewide in July of 1991 (Nevada Revised Statute 179A.078).

Although responsibility for actual development and execution of the program was vested in the Nevada Highway Patrol, the individuals at the municipal, county and state levels who submit the raw data are the entities ultimately critical to its viability. Accordingly, we recognize the following dedicated people.

Sue Burkholder

Boulder City Police Department

Darla Hoadley

Carlin Police Department

Becky Neep

Carson City Sheriff's Office

LaRonda Atchison

Churchill County Sheriff's Office

Marthanna Freeman

Clark County School District PD

Linda Woolard

Douglas County Sheriff's Office

Peggy Stewart

Elko County Sheriff's Office

Kerry Edson

Elko Police Department

Sgt. Michelle Knight

Esmeralda County Sheriff's Office

Joyce Jeppersen

Eureka County Sheriff's Office

Glenda Dockery

Fallon Police Department

Cindy Aguilar

Henderson Police Department

Darlene Thon

Humboldt County Sheriff's Office

Linda Fisher

Lander County Sheriff's Office

Sgt. John Wilcock

Lincoln County Sheriff's Office

Laura Richardson

Lovelock Police Department

**Ben Hoge** 

Las Vegas Fire Department

**Charlene Johnson** 

Las Vegas Metropolitan PD

**Shelley Bristol** 

Lyon County Sheriff's Office

**Cheryl Hughes** 

Mesquite Police Department

Bryn Skvarna

Mineral County Sheriff's Office

Olga Garro

Nevada Division of Investigations

**Judy Lampshire** 

NHP Headquarters - Carson City

Lisa Angelone

NHP Region I - Las Vegas

Sue Merron

NHP Region II - Reno

George MacIntosh

NHP Region III - Elko

Elizabeth Puga

North Las Vegas Police Department

Georgiana Barnwell

Nye County Sheriff's Office

**Chad Odegaard** 

Pershing County Sheriff's Office

**Debbie Thompson** 

Reno Police Department

**Debbie Bartley** 

Sparks Police Department

Monique Wilson

Storey County Sheriff's Office

**Kaylene Brady** 

TMCC Police Department

**James Morrow** 

**UNLV** Police Department

Jeanne Ohlson

**UNR Police Department** 

Terry Bartek

Washoe County School District PD

**Denise Christie** 

Washoe County Sheriff's Office

**Bobbie Bostock** 

West Wendover Police Department

Sgt. Mike Francone & Sgt. Mike Stolk

White Pine County Sheriff's Office

**Nancy Johnson** 

Winnemucca Police Department

Helen Sturtevant

Yerington Police Department

# NEVADA



Kenny C. Guinn



David A Kieckbusch
Acting Director

Colonel David S. Hosmer

Chief Nevada Highway Patrol

Records and Identification 808 West Nye Lane Carson City, Nevada 89703 Telephone (775) 687-1600 www.nyrepository.state.ny.us

#### **FORWARD**

The Nevada Highway Patrol presents the ninth annual report of *Crime and Justice in Nevada 2002*. This year we chose the Department of Public Safety as our theme. There are many unsung heroes behind the scenes in the ongoing effort to protect the citizens of our state. The tabs in this publication show the many different divisions that make up this Department and reflect various functions they perform.

Due to the current national economic climate and the budgetary limitations suffered by public and private agencies we have all tried to find ways to do more with less resources. One of the resources that have been especially invaluable to our Department in this past year have been the individuals who volunteer their time and talents to help us achieve our agency goals. We have depended heavily on them and they have risen to the challenge. We would like to take this opportunity to publicly thank them for the great difference they have made in our Department.

As Vince Lombardi so aptly stated, "Individual commitment to a group effort – that is what makes a team work, a company work, a society work, a civilization work." This edition of Crime and Justice in Nevada is a group effort made up of the individual commitment of many. It is a compilation of uniform crime reporting data supplied by 37 different law enforcement agencies throughout the state. The individuals in these agencies are also impacted by current fiscal limitations and are attending to numerous additional responsibilities. We are especially grateful to them for their effort, their cooperation and their contribution to this publication.

If you have any questions or comments regarding this publication, please contact the Uniform Crime Reporting section of the Records and Identification Bureau, Division of the Nevada Highway Patrol, Department of Public Safety at (775) 687-1600. This publication will be available on-line at <a href="https://www.nyrepository.state.ny.us">www.nyrepository.state.ny.us</a>.

Colonel David S Hosmer, Chief Nevada Highway Patrol

### **TABLE OF CONTENTS**

Introduction	
Crime Factors	
Potential Uses of UCR Data	09
Reporting Procedure	10
Hierarchy Rule	12
Verification Procedure	12
Policy, Release of UCR Information	13
Profile, State of Nevada	14
2001 Highlights, Nevada Crime Clock	15
1999-2001 Nevada Index Crimes	18
Nevada Statewide Index Crimes, 1998-2001	19
2001 Crimes and Clearances Summary	24
Comparison of Crimes/Clearances	28
Index Crimes: Violent	31
Property	
Murder	33
Rape	37
Robbery	40
Aggravated Assault	44
Burglary	47
Larceny-Theft	51
Motor Vehicle Theft	55
Arson	59
Clearance Rates	63
Arrest Data	65
Hate Crimes	139
Arrest Data - Drug & Liquor Violations	142
Stolen and Recovered Property Values	147
Enforcement Personnel Employment Data	153
Enforcement Personnel Assaults	155
Classification of Offenses	157
Calculation of Rates	164
Domestic Violence Statistical Information	165

#### INTRODUCTION

The Uniform Crime Reporting (UCR) Program is a nationwide cooperative effort of over 17,000 city, county and state law enforcement agencies voluntarily reporting data on crime. The monthly contributions to Nevada's current program, with 37 local law enforcement agencies reporting full-time, represents a solid beginning in establishing an effective statewide criminal justice information system (CJIS). We invite remaining non-participating local law enforcement agencies to join their peers in this effort and participate in this important program.

#### Inquiries concerning Uniform Crime Reporting may be directed to:

Department of Public Safety Nevada Highway Patrol Uniform Crime Reporting 808 West Nye Lane Carson City, NV 89703 Tel (775) 687-1600 x235

Ideally, UCR data will eventually merge with that of the other major components of the criminal justice system (i.e., prosecutors, courts, and corrections) to form an integrated system for the exchange of vital management information. The availability of such data will enhance law enforcement's proactive response to crime and justice in Nevada. The Nevada Highway Patrol has administered the UCR Program as a statewide, standardized method of collecting statistics on crime as it is reported to law enforcement. The UCR Section also produces a reliable set of criminal statistics for use in law enforcement administration, operation and management. Additionally, Nevada's statistics are forwarded monthly to the Federal Bureau of Investigation for inclusion in its annual report, "Crime in the United States."

Over the years, we hope UCR data will be used as a leading social indicator. With this annual report, Nevada's citizens can look to UCR as the primary information source on the nature and extent of crime in Nevada. Criminologists, sociologists, legislators, state and local planners, the media and academicians can use the statistics for wide and varied research, planning and other applications.

#### CRIME FACTORS

Statistics gathered under the Uniform Crime Reporting Program are submitted by the law enforcement agencies of Nevada and represent a spectrum of crime on statewide, county and municipal levels. Awareness of the presence of unique variables is necessary if fair and equitable conclusions are to be drawn. These crime-influencing factors are present, to some degree, in every community and their presence affects, in varying degrees, the crime developments of the community. Comparison of crime figures between communities should not be made without first considering individual factors present in each community. Crime, as an outgrowth of society, remains a social problem of grave concern and the police are limited in their role as to its detection and suppression. As stated by the President's Commission on Law Enforcement and Administration of Criminal Justice in their report, "The Challenge of Crime in a Free Society," (1967-Page 92);

"But the fact that the police deal daily with crime does not mean that they have unlimited power to prevent it, or reduce it, or deter it. The police did not create and cannot resolve the social conditions that stimulate crime. They did not start and cannot stop the convulsive social changes that are taking place in America."

"They do not enact the laws that they are required to enforce, nor do they dispose of the criminals they arrest. The police are only one part of the criminal justice system; the government is only one part of society. Insofar as crime is a social phenomenon, crime prevention is the responsibility of every part of society. The criminal process is limited to case by case operations, one criminal or one crime at a time."

Set forth in the following are some of the conditions which will, by type and volume, affect crime that occurs from place to place:

- --Size and density of community population and the degree of urbanization in the surrounding area
- --Compositions of population with particular reference to youth concentration
- --Economic status of population, median income and job availability
- --Relative stability of population, including commuters, seasonal, and other transient types
- --Modes of transportation and area highway systems
- --Climate, including seasonal weather conditions
- --Cultural conditions such as educational, recreational, and religious characteristics
- --Standards governing appointments to the police force
- --Policies of prosecuting officials, the courts, correctional and parole/probation officials
- --Effective strength of law enforcement agencies
- --Attitude of the public toward reporting crime and participation in the prosecution of offenders
- --The administrative and investigative efficiency of local law enforcement agencies, including the degree of adherence to crime reporting standards
- --Organization and cooperation of adjoining and overlapping police jurisdictions

The primary goal of this program is to identify crime and related problems. Statistics in this publication should not be used to measure or evaluate workloads and results of individual contributing departments. While most police agencies are collectively viewed as crime-fighting units, considerable independent research shows only a small portion of the workload of many departments is spent fighting crime. Because of other assigned duties, the peculiar cycle of crime and clearances, and different community factors that normally affect crime statistics, no conclusions regarding individual departments should be made without consulting directly with the agency being analyzed.

Crime rates in this publication are based on the resident population of the state and its subdivisions as established and published by the Nevada Department of Taxation and Nevada State Demographer. Population estimates are revised annually. Seasonal population figures are too inaccurate and fluctuate too rapidly to be used in determination of crime rates. Most Nevada communities experience rather wide seasonal population fluctuations due to the nature of the state's major industry - gaming/tourism. Accordingly, actual crime rates per thousand reported here may appear higher than might be expected for a community of comparable size without substantial fluctuations. This should not deter police administrators from using the data for planning and administrative purposes. Local seasonal population data is available which can be utilized for further statistical refinements.

Additionally, readers are cautioned not to make direct comparisons between crime rates reported for Nevada communities and those of communities of similar size in other states without first carefully analyzing and applying local modifying factors.

#### POTENTIAL USES of UCR DATA

The Nevada program is unique among similar state programs as it is dedicated to doing more than just gathering statistics. The program is dedicated to providing statistical support services to its contributors and in producing a variety of reports, or crime profiles, on an as-needed basis. These crime profiles will set the stage for extensive use of the data by police administrators and other criminal justice agencies.

Persons reading this report may question, "How good are Uniform Crime Reports and how may they be used?" Initial responses that come to mind may be limited, but as the information is examined more closely, many and varied uses are discovered. Foremost is keeping the public informed as to the volume and nature of crime, that they may judge and act accordingly. In actuality, UCR is a multi-faceted vehicle of many uses. Here are a few, but by no means all, as they relate to different groups and agencies.

#### **Law Enforcement Contributors**

Administrative information relating to:

- 1. Budget need and justification
- 2. Staffing number needed as to state average number of employees vs. population and crime rate
- 3. Department composition Patrol, Administration, Jail, Laboratory, Detective Division, Juvenile
- 4. Identified problem crimes

- 5. Disbursement of personnel and shifts in accordance with the crime picture of individual communities with avoidance of duplication of services in cases of concurrent jurisdiction
- 6. Training according to crime problem prioritization
- 7. Equipment procurement by justified need
- 8. Selective enforcement by crime volume, particular times and seasons through UCR information
- 9. Crime Profiles identification of problems unique to individual communities
- 10. Long-range Planning as anticipated by crime trends

#### **Governor and Legislature**

- Broad, accurate picture of crime in Nevada by location, volume, type and rate, as derived from records of all reporting enforcement agencies
- 2. Guide to valid funding needs of special interest groups and their requests for same
- 3. Need for more or fewer specialized programs
- 4. Identification of crime trends and their relationship(s) to training, courts, corrections and other criminal justice agencies
- 5. Identification of various social problems relating to drugs, alcohol, juveniles and rehabilitation
- 6. Effectiveness of various social programs related to the above

#### **Courts - Prosecution**

- 1. Valuable general research information on crimes within the areas being served
- 2. Crime trend information
- 3. Identification of problem crimes to be considered in the prosecutorial and judicial processes

#### **Press**

A factual source for use in reporting crime and socially-related problems

#### **Social Agencies**

- 1. Identification of problem areas for concentration of remedial activities
- 2. Application for general evaluation of programs effectiveness

#### **Educational Institutions**

Educators at all levels can use UCR data for various studies, budget preparation and planning.

These are a few possible uses, undoubtedly many more exist. The larger the UCR database becomes, the clearer its value will become. Since effective problem solving begins with problem identification, UCR will continue to be meaningful for years to come.

Nevada UCR believes the data provided here can serve as a catalyst for some departments to establish modern record systems for the first time. With other agencies it may spur emplacement of needed system upgrades. This will enable administrators at the chief and sheriff levels to be able to take a renewed look at their departments, potentially effecting beneficial internal operational changes. Awareness by subordinate personnel that their reports and arrest information are being used, not just filed away, will result in better and more comprehensive reporting. Finally, the periodic release of crime information to the general public will keep the crime problem in its proper perspective.

#### REPORTING PROCEDURE

In Nevada's Uniform Crime Reporting Program, contributing law enforcement agencies are wholly responsible for compiling their own crime reports and submitting them to the Uniform Crime Reporting Section of the Highway Patrol in Carson City. The UCR Section, to maintain data quality and uniformity, furnishes to the contributing agencies continuous training and instruction in Uniform Crime Reporting procedures. All contributors are also given data submission guidelines, report forms and a State of Nevada UCR Guide that outlines, in detail, procedures to score and classify offenses. The guide illustrates and discusses the monthly and annual report forms.

A centralized record system is vital to the sound operation of any law enforcement agency. It is an essential element for crime reporting. Trained UCR personnel at the state level assist contributors in following established reporting procedures.

On a monthly basis, law enforcement agencies (state, county and municipal) report the number of offenses that become known to them in the following crime categories:

#### 1. Criminal Homicide

- a. Murder and Non-Negligent Manslaughter
- b. Manslaughter by Negligence (not an index crime)

#### 2. Forcible Rape

- a. Rape by Force
- b. Attempts to Commit Forcible Rape

#### 3. Robbery

- a. Firearm
- b. Knife or Cutting Instrument
- c. Other Dangerous Weapon
- d. Strong-Arm (Hands, Fists, Feet, etc.)

#### 4. Assault

- a. Firearm
- b. Knife or Cutting Instrument
- c. Other Dangerous Weapon
- d. Hands, Fists, Feet, etc, Aggravated
- e. Hands, Fists, Feet, Not Aggravated (not an index crime)

#### 5. Burglary

- a. Forcible Entry
- b. Unlawful Entry No Force
- c. Attempted Forcible Entry

#### 6. Larceny-Theft (except motor vehicle theft)

#### 7. Motor Vehicle Theft

- a. Autos
- b. Trucks and Buses
- c. Other Vehicles

#### 8. Arson

In addition, the agencies submit the number of arrests recorded, by sex and age, for twenty-one other "Part II" offenses. Descriptions of these offenses are provided under the offense classification section.

Another facet of the UCR Program involves the collection of "hate crimes". In 1990, the President of the United States signed into law the "Hate Crime Statistics Act of 1990". The data identifies crimes that manifest evidence of prejudice based on race, religion, sexual orientation, ethnicity and physical or mental disabilities.

Whenever complaints of crime are determined through investigation to be unfounded or false, they are subtracted from the actual count. The number of "actual offenses known" in these crime categories is reported to the Nevada UCR Section whether or not anyone is arrested for the crime; the stolen property is recovered; prosecution is undertaken; or any other restrictive consideration is in effect.

Other data configurations which contributing agencies tally through the UCR system:

- --Number of crimes cleared by arrest or exceptional means
- --Number of crimes cleared involving persons under age 18
- --Number of enforcement officers killed or assaulted
- --Type and value of property stolen and recovered

- --Number of arrests for all criminal acts (except traffic violations), broken out by arrestee age, sex and race
- --Number of sworn and civilian enforcement personnel employed by agency type
- --Number of "hate crimes"

#### **HEIRARCHY RULE**

The experience of law enforcement agencies handling UCR data shows that, for the most part, offenses of law occur singly as opposed to many being committed simultaneously. In these single-offense situations, it must be decided whether the crime was one of the Index offenses, and if so, it is scored accordingly. However, if several offenses are committed at the same time by a person or a group of persons, a different approach must be used in classifying and scoring. As a general rule, a multiple-offense situation requires classification of each of the offenses and identification of those that are Part I crimes. The Part I offenses involved must then be located within their ranked list, which goes from most to least priority. The offense, which is highest on the list, is scored. The other offenses involved in the incident are ignored. The Hierarchy Rule, which requires counting only the highest offense on the list and ignoring all others, applies only to crime reporting and does not affect the number of charges for which the defendant may be prosecuted in the courts.

#### VERIFICATION PROCEDURE

Data uniformity and accuracy is of primary concern under this program. With coverage of approximately 37 reporting jurisdictions within the State of Nevada, the problems with attaining uniformity are apparent. Issuance of instructions and training of personnel within contributing agencies does not complete the role of the UCR Section. It is standard operating procedure to examine each incoming report for mathematical accuracy and completeness, and perhaps of even greater importance, for reasonableness as a possible indication of error.

Clearance factors, recovery rates and other elements are scrutinized and changes are suggested to the contributors where needed. In the instance of minor mathematical corrections, the contributing agency is either contacted by phone or in-person visitations are made by qualified UCR program personnel.

The possibility of report duplication requires constant verification through internal consistency checks. If duplication is suspected, the contributing agency is immediately contacted and the matter is resolved in accordance with guidelines. Continual analysis of reports is maintained to assist contributors when needed and to maintain the quality necessary for a factual and successful program. In addition, quality assurance staff visits contributors to cooperatively assist in necessary revisions of records and reporting methods.

Regardless of the extent of the quality control process employed by the Uniform Crime Reporting Section, the accuracy of the data assembled under this program depends on the sincere effort exerted by each contributor to meet the necessary standards of reporting. We are especially grateful to the UCR support staff in each contributing agency for their diligence and persistence, and their constant attention to reporting policies and procedures.

#### STATEMENT OF POLICY FOR RELEASE OF UCR STATISTICAL INFORMATION

The following policies provide guidance concerning the release of UCR statistical information. All information to be released is approved by senior staff prior to being released.

- 1. Nevada UCR will publish annual and monthly reports, reflecting crime in the state. The annual report will be distributed without charge to the governor, members of the legislature, the attorney general, law enforcement agencies and any agency or committee dedicated to law enforcement or criminal justice work.
- 2. Published reports will be released to the above named entities prior to being released to individuals or agencies extraneous to the criminal justice community.
- 3. UCR statistical information concerning any individual agency will not be released to any entity or agency, without the written consent of the chief administrator of that agency, if the information has not previously been published. The Uniform Crime Reporting Section will maintain, for one year, a copy of the information released along with the request and the authority of release.
  - A. Information contained in the published annual report may be released via telephone, letter, etc., to any interested party.
  - B. All requests for unpublished information should be directed by letter to the Program Supervisor, UCR Section. These special requests will be honored only for the current reporting year and with the written consent of the agency whose statistics are requested.
  - C. Law enforcement agencies may receive interim, unpublished, specialized reports germane to their agency upon request.


#### PROFILE OF THE STATE OF NEVADA

This profile is presented to provide some general knowledge and facts about the State of Nevada. The information might assist users of this publication in understanding the environment in which reported crime incidence and arrest data occurred.

#### **NEVADA FACTS AND FIGURES**

- ---Nevada is the seventh largest state in the United States, covering 110,540 square miles. The state's long western border is shared with California, the most populous state in the union. On it's northern and eastern borders are the states of Oregon, Idaho, Utah and Arizona. The state's longest distance from the northwest corner to the southern tip is approximately 600 miles. At the widest point it is nearly 350 miles.
- ---Nevada consists of seventeen counties, ranging in size from 153 square miles for the state capitol of Carson City to over 18,000 square miles for Nye County, one of the largest counties in the United States.
- ---The geography of the state consists of rugged desert and mountain terrain, with the highest mountain peak (Boundary Peak in Esmeralda County) having an elevation of 13,146 feet above sea level and the lowest point on the Colorado River having an elevation of 490 feet.
- ---Nevada has a four-season climate, with wide variations between its northern and southern latitudes. Low temperatures in the north can go well below zero in the winter months, while high temperatures in the south can climb well over one hundred in the summer (degrees Fahrenheit). It is the most arid state in the country, receiving an annual average of less than ten inches of precipitation.
- ---Of Nevada's total land area, 85.3% is controlled by the federal government, state and local governments control .3% and 1.6% falls under the jurisdiction of 22 American Indian reservations. The United States military, which has a significant presence, has reserved very large areas.
- ---Nevada's population increased by over 54% between 1980 and 1990 (from 800,508 to 1,236,130) and by 60.0% from 1990 to 2000 (1,236,130 to 2,065,610). The state has experienced the fastest rate of growth in the nation for the past several years. Due to these tremendous long-term increases, several communities have been hard-pressed to provide necessary infrastructures. This trend is expected to continue, although possibly at a slightly lower rate. Despite this growth, Nevada remains one of the most sparsely populated states, with about 18 people per square mile. Fully 86% of the state's total population is located in the counties of Clark (1,549,657 70%) and Washoe (359,423 16%).
- ---The Nevada State Demographer-University of Nevada, Reno, estimated the following population composition for Nevada in 2002: White, 64.57%; Hispanic, 21.32%; African Americans, 6.91%; Asian, Pacific Islanders 5.84%, American Indians, Eskimo, Aluet 1.36%. Age 5 and under, 1.39%; Ages 6-18 17.95%, Ages 19-64 62.29% and ages 55 and over, 11.16%. Males 50.79%, and Females 49.21%.
- ---Tourism and gaming are the state's largest industries. The gaming industry generated taxable revenues of \$711,578 million in FY 2002. Approximately 47,909,258 million people visited in 2002. Of concern to Nevada is the rapid spread of gaming to other states and Indian reservations. The Las Vegas area has responded by expanding and building huge "destination" or "theme" resorts, catering to a broader spectrum of interests.
- --- A substantial ongoing effort has been successfully undertaken to diversify Nevada's economy. Hundreds of out-of-state firms have relocated to Nevada and thousands of new businesses have opened.
- ---Nevada is the largest gold producer in the United States and ranks in the top ten in the world. The bulk of this mining boom has occurred within the past ten years and has primarily taken place in the rural northern part of the state.

# Highlights



### **Nevada Office of Traffic Safety**

OTS Chief Chuck Abbott joins Governor Guinn and law enforcement representatives at a press conference promoting seat belt use.

### **NEVADA CRIME CLOCK - 2002 HIGHLIGHTS**

One INDEX CRIME OFFENSE every 5 minutes, 20 seconds

> One VIOLENT CRIME every 37 minutes, 55 seconds

One PROPERTY CRIME every 6 minutes, 13 seconds



One MURDER every 1 days, 23 hours One BURGLARY every 27 minutes, 44 seconds

One RAPE every 9 hours, 25 minutes One LARCENY every 11 minutes, 04 seconds

One ROBBERY every 1 hour, 42 minutes One MOTOR VEHICLE THEFT every 30 minutes, 04 seconds

One AGGRAVATED ASSAULT every 1 hour, 09 minutes One ARSON every 13 hours, 54 minutes

The crime clock should be viewed with care. Being the most aggregate representation of UCR data, it is designed to convey the annual reported crime experience by showing the relative frequency of occurrence of the Index Offenses. This mode of display should not be taken to imply regularity in the commission of the Offenses, rather, it represents the annual ratio of crime to fixed time intervals.

#### **CRIME IN NEVADA 2002 - HIGHLIGHTS**

#### **CRIME RATE**

The Nevada Crime Rate is based on the occurrence of an index offense per 1,000 residents of the state. Municipal and county rates are based on their individual populations. The state crime rate for 2002 was 44.60 per 1,000. The comparable rate for 2001 was 42.37. The state population utilized was 2,206,023, the latest available estimate for 2002 from the State Demographer, Bureau of Business and Economic Research, University of Nevada.

#### **INDEX OFFENSES**

There were 98,396 Index Offenses reported by enforcement during 2002--an increase of 8,037 offenses (9.1%) from the 90,359 offenses reported in 2001. Nevada's ten-year average for total index offenses (1993-2002) was 93,456.

#### VIOLENT CRIMES

Murder, rape, robbery and aggravated assault make the "violent crimes" category. Violent crimes as a group increased by 1,529 offenses from 2001 for a 12.4% increase. During 2002 violent crimes totaled 13,867. The 2001 total was 12,338. Violent crimes accounted for 14.1% of all reported index crimes (13.7% in 2001) and displayed a crime rate of 6.3 per 1,000 population. Nevada's ten-year average for violent crimes (1993-2002) was 12,572.

#### **PROPERTY CRIMES**

Property crimes, consisting of burglary, larceny, motor vehicle theft and arson increased in 2002 by 6,508 offenses (8.3%) from 2001. There were 84,529 offenses reported in 2002, with 78,021 experienced in 2001. Property crimes accounted for 85.9% of all index crimes in 2002, with a crime rate of 38.32 offenses per 1,000 population. Nevada's ten-year average for property crimes (1993-2002) was 80,061. Special Note: National arson data was not sufficient prior to 1994 and is not included in totals delineated here.

#### **MURDER**

There were 184 murders committed in Nevada during 2002, down by 2 (1.1%) from the 186 murders reported in 2001. Included in this total were four manslaughters by negligence. Law enforcement cleared 104 murders this year (56.5%). Nevada's ten-year average for homicide offenses (1993-2002) was 174.

#### **RAPE**

Forcible rapes increased by 47 during 2002. There were 930 offenses reported to enforcement in 2002, compared to 883 in 2001. Of the total, 744 were actual rapes, while 186 were classified as attempts. Nevada's ten-year average for rape offenses (1993-2002) was 915.

#### **ROBBERY**

Robberies increased by 187 offenses (3.8%) during 2002, from 4,932 in 2001 to 5,119. Nevada's ten-year average for robbery offenses (1993-2002) was 4,807.

#### AGGRAVATED ASSAULT

Nevada law enforcement reported 7,632 aggravated assaults during 2002, an increase of 1,295 (20.4%) from the 2001 figure of 6,337. In addition, there were 32,302 simple assaults in 2002. Nevada's ten-year average for aggravated assault offenses (1993-2002) was 6,676.

#### **BURGLARY**

Burglary offenses increased in 2002 by 1,243 (7.0%) from the 2001 total of 17,710. The 18,953 burglaries in 2002 resulted in property loss totaling \$43,908,037. Burglaries represented 18.0% of all reported index offenses. Nevada's ten-year average for burglary offenses (1993-2002) was 18,999.

#### LARCENY

The crime of larceny in Nevada for 2002 totaled 47,461, a 5.3% increase from the 2001 figure of 45,072. Thefts from buildings represented 34.1% of all larceny crimes reported. Nevada's tenyear average for larceny-theft offenses (1993-2002) was 48,367.

#### MOTOR VEHICLE THEFT

The number of motor vehicle thefts increased by 2,782 (18.9%) during 2002, from 14,703 in 2001 to 17,485. Nevada's ten-year average for motor vehicles stolen (1993-2002) was 12,106.

#### ARSON

Arson was added to the list of reportable index crimes in 1980. During 2002 there were 630 arsons reported in Nevada, compared to 536 in 2001. This represents an increase of 17.5%. Estimated property loss from these offenses totaled \$7,979,640.

#### STOLEN/RECOVERED PROPERTY

During 2002 law enforcement agencies recorded \$206,892,643 worth of property stolen during the commission of index crimes. They were able to recover \$54,621,926 (26.4%).

#### **CLEARANCE RATE**

Law enforcement agencies cleared 24.5% of all index crimes in Nevada in 2002 a decrease of 0.9% over 2001. Nationally, 19.6% were cleared in 2001.

#### ARRESTS

The total number of persons arrested, summoned or cited by enforcement in 2002, including juveniles and adults, was 153,065 or 0.98% over the 2001 total of 149,893. Drug arrests for adults totaled 9,580 and juveniles accounted for 1,455 more (this does not include arrests by Nevada Division of Investigations, but does include the drug arrests made by the Nevada Highway Patrol). Drug arrests for adults and juveniles in 2001 were 10,028 and 1,467 respectively. Nevada's total arrest rate per 1,000 population in 2002 was 69.4 including the Nevada Highway Patrol.

#### POLICE EMPLOYMENT DATA

Statewide there were 4,907 full-time sworn law enforcement officers in Nevada in 2002. This represents a ratio of 2.22 officers per 1,000 population. Nationally the average ratio per 1,000 was 2.4 in 2001.

#### **OFFICER ASSAULTS**

Nevada law enforcement officers experienced 515 assaults in 2002, an increase of 47 (9.1%) from the 468 reported in 2001. Law enforcement cleared 512 (99.4%) of all assaults on personnel.

### **Index Crimes**



### **Nevada Division of Investigation**

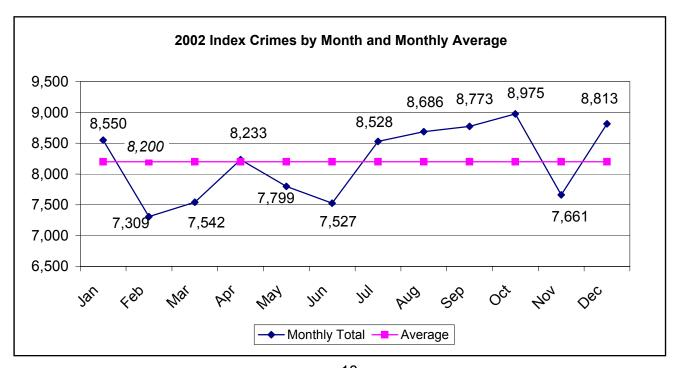
Tri Net Drug Task Force training.

### 2000-2002 Nevada Index Crimes

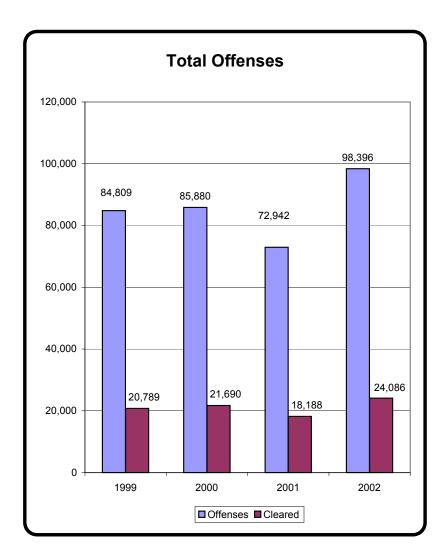
The figures displayed here represent the latest three calendar-years of data collection and compilation under the state-run Nevada UCR Program. Thirty-seven agencies are currently reporting UCR data, covering 99% of the state's population.

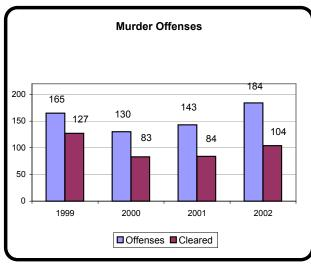
Crime rates as they appear in this publication are per 1,000 population. No attempt is made to incorporate transient populations or other factors which contribute to the ratio and types of crime in given areas. Any effort to make comparisons of crime rates between areas should be tempered by these population and environmental variables.

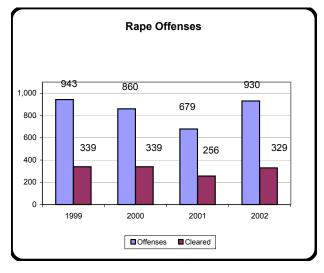
Offense	Numbe	er of Off	enses		Perc	ent of T	otal		Rate	/1,000 F	Pop
	2000	2001	2002		2000	2001	2002	_	2000	2001	2002
Murder	130	186	184		0.15	0.21	0.19		0.06	0.09	0.08
Rape	860	883	930		1.00	0.98	0.95		0.42	0.41	0.42
Robbery	4,543	4,932	5,119		5.29	5.46	5.20		2.20	2.31	2.32
Aggravated Assault	4,943	6,337	7,634		5.76	7.01	7.76		2.39	2.97	3.46
Burglary	17,526	17,710	18,953		20.41	19.60	19.26		8.48	8.30	8.59
Larceny	44,125	45,072	47,461		51.38	49.88	48.23		21.35	21.14	21.51
MV Theft	13,172	14,703	17,485		15.34	16.27	17.77		6.37	6.90	7.93
Arson	581	536	630	į	0.68	0.59	0.64		0.28	0.25	0.29
Total	85,880	90,359	98,396		100.00	100.00	100.00	_	41.55	42.37	44.60



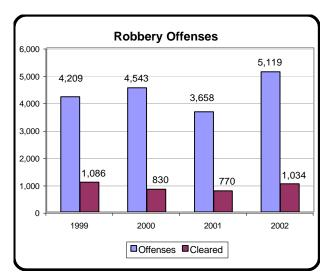
### Nevada Statewide Index Crimes, 1999 - 2002

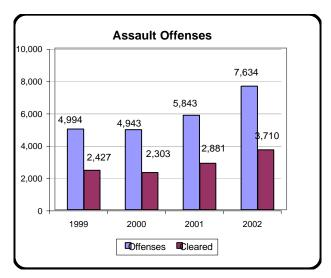


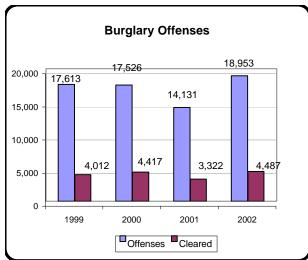


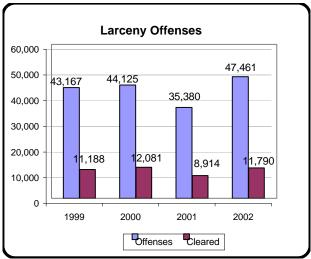


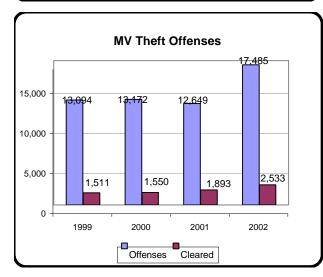
### Nevada Statewide Index Crimes, 1999 - 2002

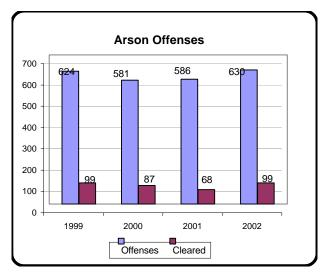












### Statewide Index Crimes/Clearances, Month to Month, 2002

	Murder	Rape	Robbery	Assault	Burglary	Larceny	MV Theft	Arson	Total
January		•	-			-			
# Offenses	14	63	437	543	1,721	4,265	1,452	55	8,550
# Clearances	8	25	97	304	379	1,265	221	10	2,309
February									
# Offenses	16	69	305	525	1,400	3,766	1,189	39	7,309
# Clearances	9	17	65	278	368	927	190	6	1,860
March									
# Offenses	16	51	394	553	1,408	3,830	1,240	50	7,542
# Clearances	16	17	88	295	398	1,092	177	6	2,089
April									
# Offenses	23	76	394	743	1,631	4,006	1,301	59	8,233
# Clearances	11	23	92	356	364	951	186	9	1,992
May									
# Offenses	11	87	368	711	1,496	3,734	1,335	57	7,799
# Clearances	5	34	60	328	380	927	251	17	2,002
June									
# Offenses	16	70	377	670	1,412	3,514	1,424	44	7,527
# Clearances	9	40	84	325	355	903	160	5	1,881
July									
# Offenses	15	82	464	708	1,692	3,927	1,588	52	8,528
# Clearances	9	37	100	300	414	974	216	5	2,055
August									
# Offenses	15	96	465	696	1,703	4,153	1,509	49	8,686
# Clearances	7	36	84	360	338	969	262	7	2,063
September									
# Offenses	16	87	456	696	1,669	4,185	1,610	54	8,773
# Clearances	10	27	100	337	331	907	230	3	1,945
October									
# Offenses	14	108	451	570	1,644	4,448	1,670	70	8,975
# Clearances	7	45	74	259	350	1,064	253	13	2,065
November									
# Offenses	13	75	488	649	1,534	3,370	1,466	66	7,661
# Clearances	7	17	89	287	374	937	199	13	1,923
December									
# Offenses	15	66	520	570	1,643	4,263	1,701	35	8,813
# Clearances	6	11	101	281	436	874	188	5	1,902
Total									
# Offenses	184	930	5,119	7,634	18,953	47,461	17,485	630	98,396
# Clearances	104	329	1,034	3,710	4,487	11,790	2,533	99	24,086
Index Crime Rate per 1,000 Population	0.08	0.42	2.32	3.46	8.59	21.51	7.93	0.29	44.60

### **Total Index Crimes In Nevada, 1993-2002**

	Murder	Rape	Robbery	Assault	Burglary	Larceny	MV Theft	Arson	Total Index Offenses	Rate/ 1,000 Pop.
1993	144	846	4,724	6,443	17,293	46,137	10,255	n/a	85,842	61.80
1994	172	994	5,118	8,235	19,503	51,289	11,011	664	96,986	69.34
1995	167	922	4,950	8,329	20,008	53,627	11,355	739	100,097	63.26
1996	225	856	4,932	6,922	19,471	52,184	11,192	717	96,499	57.16
1997	193	1,008	5,089	7,215	22,038	53,240	13,262	729	102,774	57.74
1998	174	911	4,453	5,710	19,873	47,367	13,766	667	92,921	50.07
1999	165	943	4,209	4,994	17,613	43,167	13,094	624	84,809	43.10
2000	130	860	4,543	4,943	17,526	44,125	13,172	581	85,880	41.55
2001	186	883	4,932	6,337	17,710	45,072	14,703	536	90,359	42.37
2002	184	930	5,119	7,634	18,953	47,461	17,485	630	98,396	44.60
TOTAL	1,740	9,153	48,069	66,762	189,988	483,669	129,295	5,887	934,563	
AVERAGE	174	915	4,807	6,676	18,999	48,367	12,106	589	93,456	

### Total 2002 Index Crimes and Clearances by County and Month

		Ą	`	48	•	110	•	PS	•	Ma	4	Me	•	JUN	<b>S</b>	AUS	,	Å	?	ď	<b>ን</b>	4	24	Q	ن	Total Index Crimes	Total Index Crimes Cleared
	Carson	213	25	162	30	160	25	172	31	160	27	144	24	186	31	154	23	187	39	189	56	182	37	182	42	2,091	390
	Churchill	74	22	50	18	70	11	67	16	71	23	58	12	78	13	85	25	69	16	86	14	54	21	71	25	833	216
	Clark	6,232	1,676	5,204	1,373	5,332	1,527	6,165	1,528	5,818	1,468	5,568	1,362	6,324	1,548	6,424 1	,510	6,658	1,399	6,685	1,499	5,460	1,334	6,739	1,287	72,609	17,511
	Douglas	96	35	72	17	109	32	79	27	72	26	76	44	79	23	73	23	80	27	75	29	89	25	69	16	969	324
	Elko	101	31	101	21	99	25	92	21	114	32	101	25	109	23	104	16	101	28	112	21	88	19	93	18	1,215	280
	Esmeralda	0	0	0	0	2	1	1	0	1	1	1	0	0	0	0	0	1	1	0	0	0	0	1	1	7	4
	Eureka	0	0	1	1	1	0	4	2	1	1	3	0	3	0	2	0	3	1	5	1	2	1	0	0	25	7
	Humboldt	47	15	29	9	27	7	29	15	27	8	32	14	52	10	49	15	46	22	20	10	27	11	33	14	418	150
3	Lander	0	0	16	0	19	2	0	0	26	9	12	1	1	1	30	10	5	1	8	0	4	0	0	0	121	24
	Lincoln	7	0	3	1	5	2	2	1	3	0	5	1	1	0	3	0	8	2	5	2	5	2	0	0	47	11
	Lyon	64	21	59	9	52	24	81	22	57	19	47	18	69	25	74	26	56	11	64	23	61	22	78	28	762	248
	Mineral	10	6	7	3	8	2	1	0	6	5	3	0	4	0	3	0	3	2	2	0	4	2	5	2	56	22
	Nye	87	50	101	58	79	53	105	13	107	63	122	77	109	71	123	68	93	55	105	64	80	54	127	84	1,238	710
	Pershing	10	6	13	9	16	7	10	4	10	6	15	2	19	6	13	6	28	10	14	4	10	2	21	9	179	71
	Storey	6	4	5	1	8	3	13	3	6	3	6	0	5	1	9	1	12	2	1	1	3	0	6	2	80	21
	Washoe	1,591	417	1,470	305	1,534	362	1,400	307	1,309	309	1,320	299	1,477	302	1,513	335	1,404	322	1,583	338	1,581	388	1,369	368	17,551	4,052
-	White Pine	12	1	16	5	21	6	12	2	11	2	14	2	12	1	27	5	19	7	21	3	11	5	19	6	195	45
	2002 Total	8,550	2,309	7,309	1,860	7,542	2,089	8,233	1,992	7,799	2,002	7,527	1,881	8,528	2,055	8,686 2	2,063	8,773	1,945	8,975	2,065	7,661	1,923	8,813	1,902	98,396	24,086

County/Agency	Est. Pop	Murc	ler	Rap	e	Robbe	ery	Assa	ult	Burgi	lary	Larce	eny	MV Th	neft	Arson	١	Total Crimes	Crime Rate	Total Clear.	Clear. Percent
Carson County																					
Carson SO	54,844	1	1	29	6	32	11	242	128	394	58	1,233	162	143	22	17	2	2,091	38.13	390	18.65%
County Total	54,844	1	1	29	6	32	11	242	128	394	58	1,233	162	143	22	17	2	2,091	38.13	390	18.65%
Churchill County																					
Churchill SO	16,939	0	0	20	12	1	0	41	37	58	20	152	37	26	15	2	1	300	17.71	122	40.67%
Fallon PD	8,178	0	0	2	1	5	1	16	10	56	6	429	64	25	12	0	0	533	65.17	94	17.64%
County Total	25,117	0	0	22	13	6	1	57	47	114	26	581	101	51	27	2	1	833	33.16	216	25.93%
Clark County																					
Boulder PD	14,842	0	0	0	0	6	2	55	43	87	11	150	14	25	14	3	1	326	21.96	85	26.07%
Clark Co. Schools PD*	284,512	0	0	0	0	20	8	31	24	283	43	733	91	49	3	61	22	1,177	4.14	191	16.23%
Henderson PD	209,486	5	4	104	38	200	49	146	120	1,470	215	2,705	645	1,152	81	53	15	5,835	27.85	1,167	20.00%
LV Metro PD	1,176,146	138	74	494	156	3,776	671	4,576	1,810	11,136	3,162	24,204	6,728	12,489	1,833	155	0	56,968	48.44	14,434	25.34%
LV Fire Dept*																134	13	134	N/A	13	9.70%
Mesquite PD	13,216	0	0	0	0	4	1	10	9	17	11	173	88	39	20	0	0	243	18.39	129	53.09%
North Las Vegas PD	135,967	19	5	57	25	449	75	769	423	1,525	140	3,029	676	1,519	117	68	5	7,435	54.68	1,466	19.72%
UNLV PD*	26,345	0	0	2	0	4	1	6	5	84	3	319	13	71	4	5	0	491	18.64	26	5.30%
County Total	1,549,657	162	83	657	219	4,459	807	5,593	2,434	14,602	3,585	31,313	8,255	15,344	2,072	479	56	72,609	46.85	17,511	24.12%
Douglas County																					
Douglas SO	44,212	1	1	0	0	12	7	45	27	199	44	650	197	56	44	6	4	969	21.92	324	33.44%
County Total	44,212	1	1	0	0	12	7	45	27	199	44	650	197	56	44	6	4	969	21.92	324	33.44%

<sup>\*</sup>Population figure not included in county total.

<sup>\*\*</sup> Wells PD statistics are included in Elko Co SO

County/Agency	Est. Pop	Murd	er	Rap	е	Robbery	,	Assaul	t	Burgla	ıry	Larce	ny	MV The	eft	Arson		Total Crimes	Crime Rate	Total Clear.	Clear. Percent
Elko County																					
Elko SO	23,153	1	1	7	0	3	2	19	12	135	23	111	19	18	12	1	0	295	12.74	69	23.39%
Carlin PD	2,074	0	0	0	0	1	0	9	7	15	0	51	7	5	4	0	0	81	39.05	18	22.22%
Elko PD	16,690	1	0	7	3	6	0	23	11	149	31	419	76	28	8	10	2	643	38.53	131	20.37%
West Wendover PD	4,661	1	1	2	2	2	1	11	9	30	9	133	32	15	8	2	0	196	42.05	62	31.63%
County Total	46,578	3	2	16	5	12	3	62	39	329	63	714	134	66	32	13	2	1,215	26.09	280	23.05%
Esmeralda County																					
Esmeralda SO	1,125	0	0	0	0	0	0	1	1	2	1	3	1	1	1	0	0	7	6.22	4	57.14%
County Total	1,125	0	0	0	0	0	0	1	1	2	1	3	1	1	1	0	0	7	6.22	4	57.14%
Eureka County																					
Eureka SO	1,384	0	0	0	0	0	0	5	2	3	0	14	3	2	2	1	0	25	18.06	7	28.00%
County Total	1,384	0	0	0	0	0	0	5	2	3	0	14	3	2	2	1	0	25	18.06	7	28.00%
Humboldt County																					
Humboldt SO	9,074	0	0	0	0	0	0	55	33	41	9	57	15	12	8	0	0	165	18.18	65	39.39%
Winnemucca PD	7,234	0	0	2	2	1	0	8	6	67	18	147	50	26	7	2	2	253	34.97	85	33.60%
County Total	16,308	0	0	2	2	1	0	63	39	108	27	204	65	38	15	2	2	418	25.63	150	35.89%
Lander County																					
Lander SO	5,547	0	0	0	0	1	0	32	16	31	4	48	3	9	1	0	0	121	21.81	24	19.83%
County Total	5,547	0	0	0	0	1	0	32	16	31	4	48	3	9	1	0	0	121	21.81	24	19.83%

<sup>\*</sup>Population figure not included in county total.

<sup>\*\*</sup> Wells PD statistics are included in Elko Co SO

County/Agency	Est. Pop	Murc	der	Rap	е	Robber	у	Assau	ılt	Burgla	ary	Larce	ny	MV The	eft	Arso	n	Total Crimes	Crime Rate	Total Clear.	Clear. Percent
Lincoln County																					
Lincoln SO	3,879	0	0	0	0	1	0	3	1	14	5	21	1	8	4	0	0	47	12.12	11	23.40%
County Total	3,879	0	0	0	0	1	0	3	1	14	5	21	1	8	4	0	0	47	12.12	11	23.40%
Lyon County																					
Lyon SO	35,917	0	0	8	2	1	0	62	59	160	28	388	84	47	16	5	3	671	18.68	192	28.61%
Yerington PD	2,859	0	0	0	0	0	0	9	5	42	25	37	25	3	1	0	0	91	31.83	56	61.54%
County Total	38,776	0	0	8	2	1	0	71	64	202	53	425	109	50	17	5	3	762	19.65	248	32.55%
Mineral County																					
Mineral SO	4,695	1	1	1	1	2	2	3	3	23	4	20	8	2	1	4	2	56	11.93	22	39.29%
County Total	4,695	1	1	1	1	2	2	3	3	23	4	20	8	2	1	4	2	56	11.93	22	39.29%
Nye County																					
Nye SO	35,039	2	1	0	0	16	10	114	102	418	216	594	321	75	50	19	10	1,238	35.33	710	57.35%
County Total	35,039	2	1	0	0	16	10	114	102	418	216	594	321	75	50	19	10	1,238	35.33	710	57.35%
Pershing County																					
Pershing SO	4,670	0	0	3	1	1	0	11	9	22	1	69	13	3	0	0	0	109	23.34	24	22.02%
Lovelock PD	2,267	0	0	2	1	0	0	7	6	22	15	35	22	4	3	0	0	70	30.88	47	67.14%
County Total	6,937	0	0	5	2	1	0	18	15	44	16	104	35	7	3	0	0	179	25.80	71	39.66%
Storey County																					
Storey SO	3,639	0	0	1	1	0	0	28	12	10	2	36	3	5	3	0	0	80	21.98	21	26.25%
County Total	3,639	0	0	1	1	0	0	28	12	10	2	36	3	5	3	0	0	80	21.98	21	26.25%

<sup>\*</sup>Population figure not included in county total.

<sup>\*\*</sup> Wells PD statistics are included in Elko Co SO

County/Agency	Est. Pop	Murd	ler	Rap	е	Robb	ery	Assa	ult	Burgl	ary	Larce	eny	MV Th	neft	Arso	n	Total Crimes	Crime Rate	Total Clear.	Clear. Percent
Washoe County																					
Washoe SO	96,334	1	0	6	2	17	8	171	75	409	40	911	171	193	30	9	2	1,717	17.82	328	19.10%
Reno PD	187,834	9	8	126	21	450	132	899	488	1,288	132	7,748	1,484	1,106	99	64	10	11,690	62.24	2,374	20.31%
Sparks PD	75,255	2	5	52	54	102	50	193	187	673	208	2,407	666	312	108	0	0	3,741	49.71	1,278	34.16%
UNR PD*	15,000	0	0	3	0	0	0	2	2	39	0	144	4	6	1	1	1	195	13.00	8	4.10%
Washoe Co Schl PD*	66,515	0	0	1	0	4	2	7	7	12	1	155	51	2	1	5	2	186	2.80	64	34.41%
TMCC PD*	11,878	0	0	0	0	0	0	0	0	7	0	14	0	1	0	0	0	22	1.85	0	0.00%
County Total	359,423	12	13	188	77	573	192	1,272	759	2,428	381	11,379	2,376	1,620	239	79	15	17,551	48.83	4,052	23.09%
White Pine County																					
White Pine SO	8,863	2	2	1	1	2	1	25	21	32	2	122	16	8	0	3	2	195	22.00	45	23.08%
County Total	8,863	2	2	1	1	2	1	25	21	32	2	122	16	8	0	3	2	195	22.00	45	23.08%
Statewide Totals																					
Grand Total	2,206,023	184	104	930	329	5,119	1,034	7,634	3,710	18,953	4,487	47,461	11,790	17,485	2,533	630	99	98,396	44.60	24,086	24.48%

<sup>\*</sup>Population figure not included in county total.

<sup>\*\*</sup> Wells PD statistics are included in Elko Co SO

# Comparison of Crimes /Clearances

### Nevada 1999-02 vs National (1999-01) Index Crime Rates

Per 1,000 Population

	Murder	Rape	Robbery	Assault	Burglary	Larceny	MV Theft	Arson	Total
Nevada									
1999	0.08	0.48	2.14	2.54	8.95	21.94	6.65	0.32	43.10
2000	0.06	0.42	2.20	2.39	8.48	21.35	6.37	0.28	41.55
2001	0.09	0.41	2.31	2.97	8.30	21.14	6.90	0.25	42.37
2002	0.08	0.42	2.32	3.46	8.59	21.51	7.93	0.29	44.60
National									
1999	0.06	0.33	1.50	3.36	7.70	25.51	4.20	0.37	43.03
2000	0.06	0.32	1.45	3.23	7.28	24.75	4.14	0.37	41.60
2001	0.06	0.32	1.49	3.19	7.41	24.85	4.31	0.36	41.61

### Nevada 1999-02 vs National (1999-01) Crime Clearance Rates

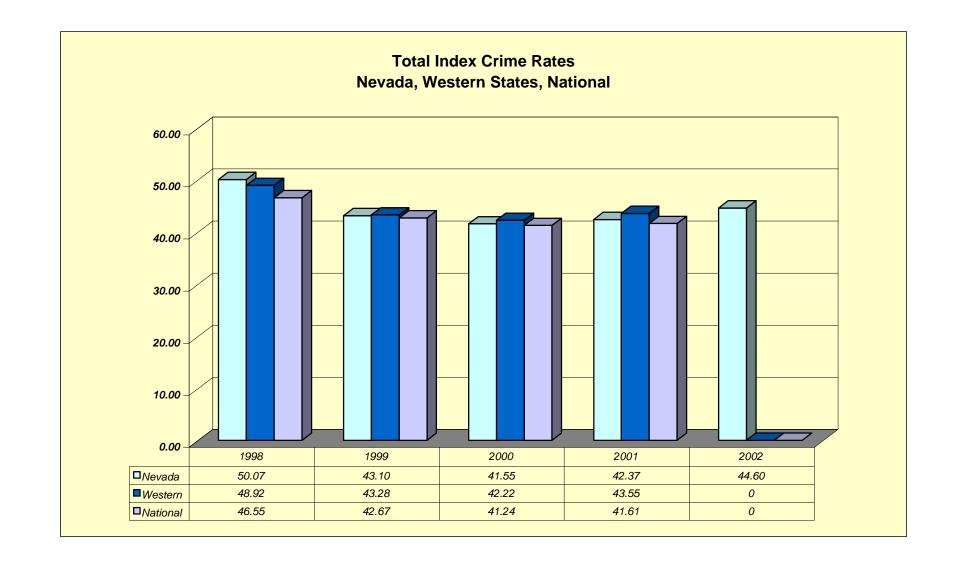
By Percent

	Murder	Rape	Robbery	Assault	Burglary	Larceny	MV Theft	Arson	Total
Nevada									
1999	76.97	35.95	25.80	48.60	22.78	25.92	11.54	15.87	24.51
2000	63.85	39.42	18.27	46.59	25.20	27.38	11.77	14.97	25.26
2001	67.74	40.54	19.55	47.21	25.57	26.62	12.94	17.72	25.41
2002	56.52	35.38	20.20	48.60	23.67	24.84	14.49	15.71	24.48
National									
1999	69.10	49.50	28.50	59.20	13.70	19.10	14.90	17.20	21.40
2000	63.10	46.90	25.70	56.90	13.40	18.20	14.10	16.00	20.50
2001	62.40	44.30	24.90	56.10	12.70	17.60	13.60	16.00	19.60

### Comparison of Index Crime Rates per 1,000 population 1998-2002

	Murder	Rape	Robbery	Assault	Burglary	Larceny	MV Theft	Arson	Total
		•				-			
1998									
Nevada	0.09	0.49	2.40	3.08	10.71	25.52	7.42	0.36	50.07
Western	0.06	0.35	1.67	3.84	8.96	28.10	5.81	0.13	48.92
National	0.06	0.34	1.65	3.61	8.62	27.28	4.60	0.39	46.55
1999									
Nevada	0.08	0.48	2.14	2.54	8.95	21.94	6.65	0.32	43.10
Western	0.06	0.34	1.46	3.47	7.56	25.33	5.06	0.37	43.28
National	0.06	0.33	1.50	3.36	7.70	25.51	4.20	0.37	42.67
2000									
Nevada	0.06	0.42	2.20	2.39	8.48	21.35	6.37	0.28	41.55
Western	0.05	0.34	1.42	2.61	7.30	24.47	5.24	0.40	42.22
National	0.06	0.32	1.45	3.23	7.28	24.75	4.14	0.37	41.24
2001									
Nevada	0.09	0.41	2.31	2.97	8.30	21.14	6.90	0.25	42.37
Western	0.06	0.33	1.50	2.36	7.36	25.19	5.80	0.37	43.55
National	0.06	0.32	1.49	3.19	7.41	24.85	4.31	0.36	41.61
2002									
Nevada	0.08	0.42	2.32	3.46	8.59	21.51	7.93	0.29	44.60
Western	n/a	n/a	n/a	n/a	n/a	n/a	n/a	n/a	n/a
National	n/a	n/a	n/a	n/a	n/a	n/a	n/a	n/a	n/a

The Western States consist of: Arizona, Colorado, Idaho, Montana, Nevada, New Mexico, Utah and Wyoming.



### **VIOLENT CRIMES**

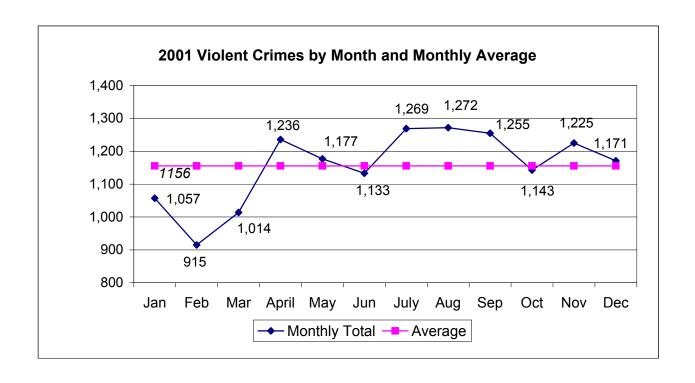
#### 2002

#### Crime Clock - One Violent Crime Every 37 Minutes, 55 Seconds

Crimes of violence involve the element of personal confrontation between the perpetrator and victim and entail the threat or use of violence. By their very nature, violent crimes (murder, rape, robbery and aggravated assault) are considered more serious than property crimes. The total number indicates only the number of incidents reported to enforcement and does not reflect the number of criminals who committed them or the number of injuries inflicted.

The 2002 violent crime rate in Nevada was 6.3 offenses per 1,000 population. Violent crimes represented 14.1% of all reported index crimes. Enforcement agencies cleared 5,177 violent crimes for a 37.3% clearance rate.

	2000	2001	Number Change	Percent Change	2001	2002	Number Change	Percent Change
Murder	130	186	56	43.1%	186	184	-2	-1.1%
Rape	860	883	23	2.7%	883	930	47	5.3%
Robbery	4,543	4,932	389	8.6%	4,932	5,119	187	3.8%
Agg. Assault	4,943	6,337	1,394	28.2%	6,337	7,634	1,297	20.5%
Totals	10,476	12,338	1,862	17.8%	12,338	13,867	1,529	12.4%



### **PROPERTY CRIMES**

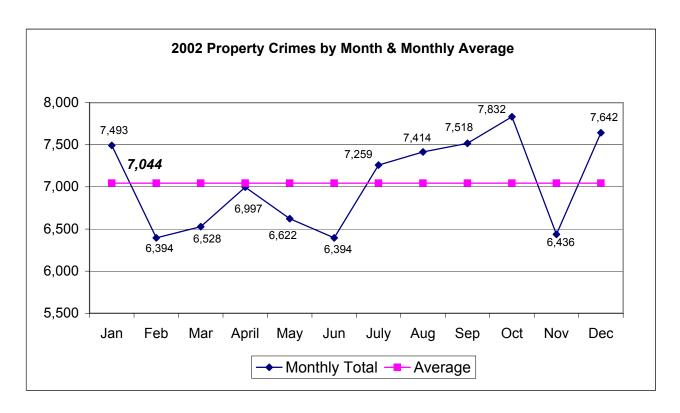
#### 2002

#### <u>Crime Clock - One Property Crime Every 6 Minutes, 13 Seconds</u>


Property crimes include burglary, larceny, motor vehicle theft and arson. These crimes do not involve the threat of violence, but entail property taken from one by another, or the destruction of property by arson. Because arson is the most recent addition to the crime index, to this point in time, the UCR Program has not fully reported it along with the other offenses. The reason for this is not all agencies participating in the UCR Program have consistently reported arson information, thus data reliability is still marginal.

There were 84,529 property crimes reported in 2002, representing 85.9% of total reported index crimes. Enforcement agencies cleared 18,909 (22.4%) of the property offenses. Nevada's property crime rate per 1,000 population in 2002 was 38.32.

	2000	2001	Number Change	Percent Change	2001	2002	Number Change	Percent Change
Burglary	17,526	17,710	184	1.0%	17,710	18,953	1,243	7.0%
Larceny	44,125	45,072	947	2.1%	45,072	47,461	2,389	5.3%
MV Theft	13,172	14,703	1,531	11.6%	14,703	17,485	2,782	18.9%
Arson	581	536	-45	-7.7%	536	630	94	17.5%
Totals	75,404	78,021	2,617	3.5%	78,021	84,529	6,508	8.3%



### Murder



#### **Nevada Parole & Probation**

Parole Board members review offender's case via video conferencing technology.

# MURDER AND NON-NEGLIGENT MANSLAUGHTER 2002

#### Crime Clock - One Murder Every 1 Day, 23 Hours

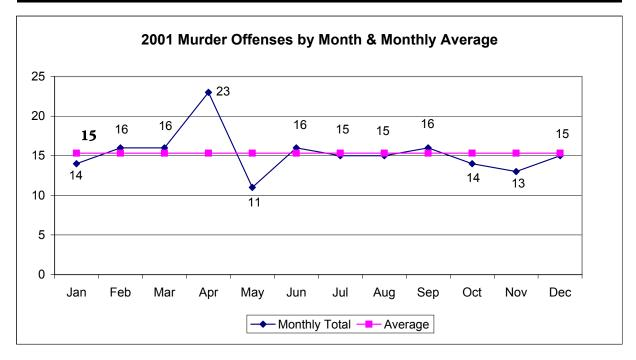
Murder and non-negligent manslaughter are described by UCR as the willful (non-negligent) killing of one human being by another, or, if the death is the result of the commission of another criminal act.

Murder--NRS 200.010: "Murder is the unlawful killing of a human being with malice aforethought, either express or implied, or caused by a controlled substance which was sold, given, traded or otherwise made available to a person in violation of Chapter 453 of NRS."

Manslaughter--NRS 200.040: (1) "Manslaughter: (a) Is the unlawful killing of a human being, without malice express or implied, and without any mixture of deliberation...(2) Manslaughter must be voluntary, upon a sudden heat of passion, caused by provocation apparently sufficient to make the passion irresistible; or, involuntary, in the commission of an unlawful act..."

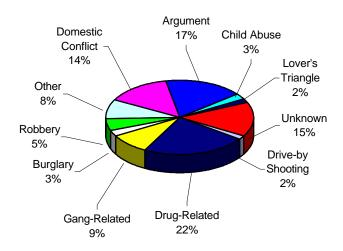
Included in this publication's count for this offense classification are deaths caused by negligence. Although manslaughter by negligence is recorded on the "offense known to police" form along with murder, it is not considered by the UCR Program to be an index offense. Attempts to murder or assaults to murder are scored as aggravated assaults and not murder.

	Trends								
	Number Reported	% Change from Previous Year	Rate/1,000						
1998	174	-14.2%	0.09						
1999	165	-9.8%	0.08						
2000	130	-5.2%	0.06						
2001	186	43.1%	0.09						
2002	184	-1.1%	0.08						



#### Murder Distribution by Circumstances and Relationship

Circumstances*	Number	% of Total
Burglary	5	3%
Robbery	10	5%
Other	16	8%
Domestic Conflict	27	14%
Argument	33	17%
Child Abuse	5	3%
Lover's Triangle	3	2%
Unknown	29	15%
Drive-by Shooting	3	2%
Drug-Related	44	23%
Gang-Related	17	9%
Total	192	100%



<sup>\*\*</sup>The number of relationships may not agree with the number of victims due to instances of multiple offenders or victims.

Relationship - Victim to Offender**		N	lumbe	r		% of Total				
	1998	1999	2000	2001	2002	1998	1999	2000	2001	2002
Wife	6	8	4	2	11	3.3%	4.8%	3.1%	1.1%	5.8%
Husband	1	2	0	4	1	0.5%	1.2%	0.0%	2.2%	0.5%
Son	3	3	2	2	2	1.6%	1.8%	1.5%	1.1%	1.0%
Daughter	3	6	3	0	2	1.6%	3.6%	2.3%	0.0%	1.0%
Other Family Member	10	9	6	14	8	5.4%	5.4%	4.6%	7.5%	4.2%
Total Family	23	28	15	22	24	12.5%	16.9%	11.5%	11.8%	12.6%
Dating Relationship	6	13	7	13	5	3.3%	7.8%	5.4%	7.0%	2.6%
Former Spouse	0	2	2	1	2	0.0%	1.2%	1.5%	0.5%	1.0%
Former Cohabitant	0	2	1	1	1	0.0%	1.2%	0.8%	0.5%	0.5%
Friend	1	8	10	3	13	0.5%	4.8%	7.7%	1.6%	6.8%
Acquaintance	56	34	29	38	36	30.4%	20.5%	22.3%	20.4%	18.8%
Stranger	26	31	21	38	21	14.1%	18.7%	16.2%	20.4%	11.0%
Unknown	72	48	45	70	89	39.1%	28.9%	34.6%	37.6%	46.6%
Total Other	161	138	115	164	167	87.5%	83.1%	88.5%	88.2%	87.4%
Total	184	166	130	186	191	100%	100%	100%	100%	100%

<sup>\*</sup>Due to the unlimited set of possible circumstances surrounding homicides, it is difficult to provide clear-cut or precise statistical categories for all. To achieve uniformity, the number of circumstance categories has been kept to a minimum. Caution is suggested in drawing generalizations from the data without more deliberate analysis. This table makes no attempt to analyze the motives of offenders, but rather to display general circumstances surrounding events. Also note that it is possible to have more than one victim/murder for each circumstance.

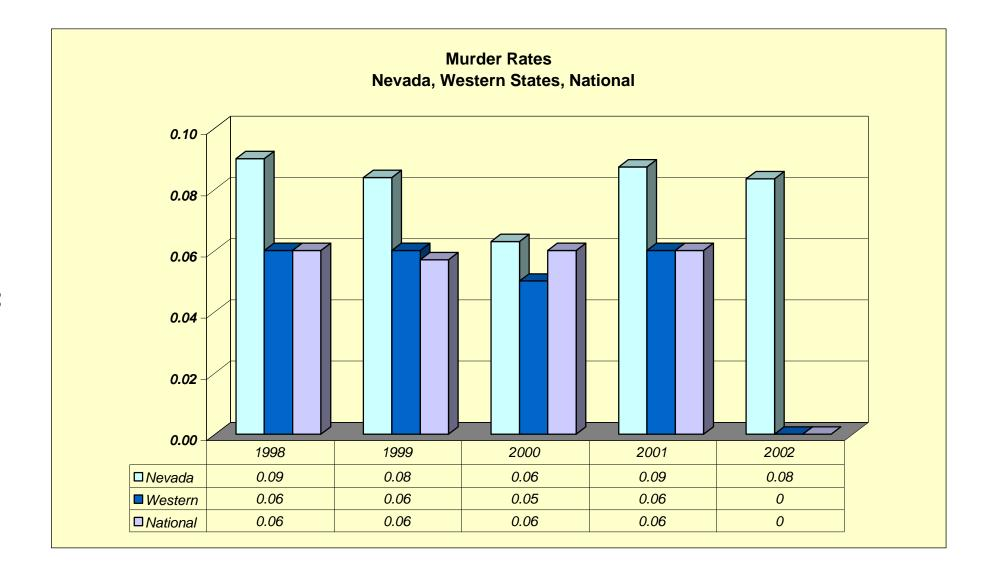
## Murder Distribution by Age, Sex and Weapon, 1998 - 2002

Victims			Male					Female			Cumulative Total
	1998	1999	2000	2001	2002	1998	1999	2000	2001	2002	
00 - 14	4	4	2	7	6	8	7	4	4	7	53
15 - 24	46	32	28	42	51	5	7	6	9	4	230
25 - 34	32	25	35	37	36	12	7	6	12	9	211
35 - 44	30	21	17	24	31	8	11	2	8	11	163
45 - 54	6	19	12	12	14	4	3	4	3	7	84
55 - 64	4	12	5	6	8	0	4	3	3	4	49
65+	3	5	5	8	3	7	8	0	6	3	48
Unknown	3	1	1	3	4	2	0	0	2	0	16
Total	128	119	105	139	153	46	47	25	47	45	854

Offenders		Male				Female					Cumulative Total
	1998	1999	2000	2001	2002	1998	1999	2000	2001	2002	
00 - 14	2	2	0	2	3	0	0	0	4	0	13
15 - 24	58	43	37	38	49	8	7	2	5	2	249
25 - 34	23	22	15	31	38	6	4	3	0	2	144
35 - 44	23	14	13	21	20	3	4	2	3	0	103
45 - 54	11	10	8	8	6	1	4	1	2	1	52
55 - 64	3	9	5	5	4	0	0	0	0	2	28
65+	3	4	3	3	3	0	0	0	0	1	17
Unknown*					93					0	589
Total*	123	104	81	108	216	18	19	8	14	8	1,195

<sup>\*5</sup> year compilation when the sex of the offender is unknown

Weapon			Number	•			%	of Tot	al	
	1998	1999	2000	2001	2002	1998	1999	2000	2001	2002
Handgun	101	80	73	96	106	58.0%	48.5%	55.3%	51.6%	52.2%
Long-gun	0	7	11	10	15	0.0%	4.2%	8.3%	5.4%	7.4%
Firearm, Unknown	20	16	6	3	6	11.5%	9.7%	4.5%	1.6%	3.0%
Knife, Cutting Device	13	17	17	27	27	7.5%	10.3%	12.9%	14.5%	13.3%
Hands, Fists, Feet	11	15	14	24	11	6.3%	9.1%	10.6%	12.9%	5.4%
Blunt Inst.	7	18	5	11	15	4.0%	10.9%	3.8%	5.9%	7.4%
Fire/Smoke Inhalation	2	0	2	3	2	1.1%	0.0%	1.5%	1.6%	1.0%
Asphyxiation/ Gas	6	1	0	0	5	3.4%	0.6%	0.0%	0.0%	2.5%
Unknown	10	4	1	6	12	5.7%	2.4%	0.8%	3.2%	5.9%
Other	4	7	3	6	4	2.3%	4.2%	2.3%	3.2%	2.0%
Total	174	165	132	186	203	100%	100%	100%	100%	100%



# Rape



## **Nevada Highway Patrol**

NHP troopers in northern Nevada simulate a felony stop.

#### **FORCIBLE RAPE**

#### 2002

#### Crime Clock - One Rape Every 9 Hours, 25 Minutes

Forcible rape, as defined in the UCR Program, is the carnal knowledge of a female forcibly and against her will. Assaults or attempts to commit rape by force or threat of force are also included. Statutory rape (without force) and other sex offenses are excluded.

Sexual Assault--NRS 200.366: (1) "A person who subjects another person to sexual penetration, or who forces another person to make a sexual penetration on himself or another, or on a beast, against the victim's will or under conditions in which the perpetrator knows or should know that the victim is mentally or physically incapable of resisting or understanding the nature of his conduct, is guilty of sexual assault."

Forcible rape differs from other violent crimes in that the victim, in many cases, is reluctant to report the offense to police. The investigation by police, medical examination, court procedure, embarrassment and fear of accompanying stigma all have a deterrent effect on the victim's willingness to make the offense known to police.

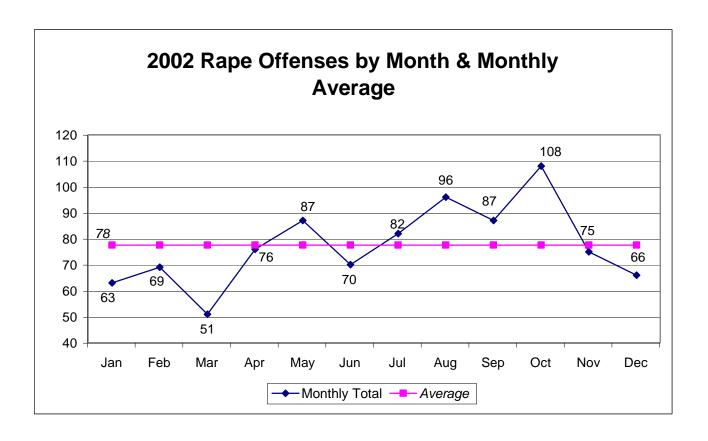
Most rapes in Nevada in 2002 occurred during the months of August through October, accounting for 291 (31.3%) of the yearly total of 930. October had the highest monthly total at 108 (12%).

In 2002, Nevada's rate per 1,000 population was .42. In comparison, the 2001 national rate was .32. Nevada has experienced significantly higher rates than the nation as a whole.

Law enforcement was able to clear 35.38% of forcible rapes in 2002.

	Trends											
	Number Reported	% Change from Previous Year	Rate/1,000									
1998	911	-9.60%	0.49									
1999	943	3.51%	0.48									
2000	860	-8.80%	0.42									
2001	883	2.67%	0.41									
2002	930	5.32%	0.42									

	Forcible and Attempted Rapes									
	Forcible	Attempted	Total							
1998	788	123	911							
1999	779	164	943							
2000	701	159	860							
2001	738	145	883							
2002	744	186	930							



AGE	1998	1999	2000	2001	2002	5-year Total
17 and Under	40	30	42	45	28	185
18-24	46	52	67	55	44	264
25-29	42	43	33	44	18	180
30-34	46	28	34	29	30	167
35-39	43	30	36	39	42	190
40 and Over	76	47	88	49	60	320
Total	293	230	300	261	222	1,306
Male	292	229	297	260	221	1,299

Female

Profile of Persons Arrested

# Robbery



# Nevada Highway Patrol Records & Identification Bureau

Fingerprint technicians compare fingerprints against the WIN system.

#### **ROBBERY**

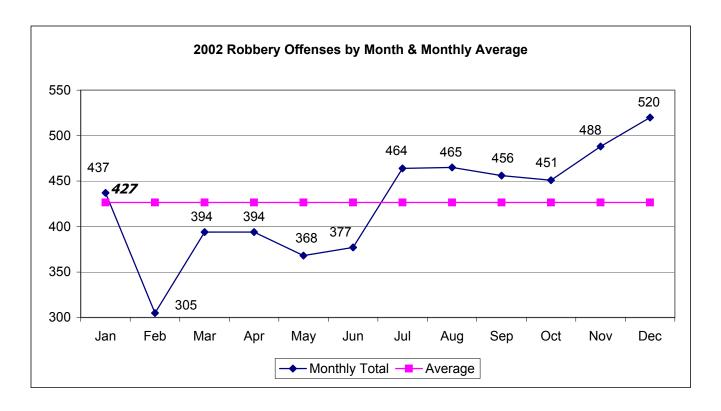
#### 2002

#### Crime Clock - One Robbery Every 1 Hour, 42 Minutes

Robbery is defined by UCR as "the felonious and forcible taking of the property of another against his will by violence or by putting him in fear." All attempts to rob are included in the UCR report.

Robbery--NRS 200.380: "Robbery is the unlawful taking of personal property from the person of another, or in the presence, against his will, by means of force or violence or fear of injury, immediate or future, to his person or property, or the person or property of a member of his family, or of anyone in his company at the time of the robbery. A taking is by means of force or fear if used to: (a) Obtain or retain possession of the property; (b) Prevent or overcome resistance to the taking; or (c) Facilitate escape. The degree of force used is immaterial if it is used to compel acquiescence to the taking of or escaping with the property. A taking constitutes robbery whenever it appears that, although the taking was fully completed without the knowledge of the person from whom taken, such knowledge was prevented by the use of force or fear."

	Trends									
	Number Reported	% Change from Previous Year	Rate/1,000							
1998	4,453	-12.50%	2.40							
1999	4,209	-5.48%	2.14							
2000	4,543	7.94%	2.20							
2001	4,932	8.56%	2.31							
2002	5,119	3.79%	2.32							



## Robbery Weapon Types, Persons Arrested, Offenses by Location

Weapon T	vpes	Used
----------	------	------

TYPE	1998	1999	2000	2001	2002	5-year Total
Firearm	1,646	1,631	1,837	1,982	2,023	9,119
Knife	459	370	427	532	500	2,288
Other Weapon	449	331	358	380	476	1,994
Strong Arm	1,899	1,877	1,921	2,038	2,120	9,855
Total	4,453	4,209	4,543	4,932	5,119	23,256

#### Profile of Persons Arrested

AGE	1998	1999	2000	2001	2002	5-year Total
17 and Under	301	258	220	209	269	1,257
18-24	420	324	396	408	494	2,042
25-29	185	156	161	162	167	831
30-34	184	153	151	155	127	770
35-39	178	120	129	137	120	684
40 and Over	153	132	136	162	181	764
Total	1,421	1,143	1,193	1,233	1,358	6,348
Male	1,264	1,022	1,070	1,087	1,226	5,669
Female	157	121	123	146	132	679

#### Classification by Location and Number of Offenses

						5-year
LOCATION	1998	1999	2000	2001	2002	Total
Highway, Street,						
Alley, etc.	1,104	910	1,379	1,238	1,618	6,249
Commercial House	410	389	1,301	1,319	1,251	4,670
Gas/Service Station	60	42	64	87	42	295
Convenience Store	461	403	486	385	331	2,066
Residence	563	324	742	793	766	3,188
Bank/Lending Inst.	122	134	202	207	165	830
Miscellaneous	1,733	2,007	369	903	946	5,958
				_		
Total	4,453	4,209	4,543	4,932	5,119	23,256

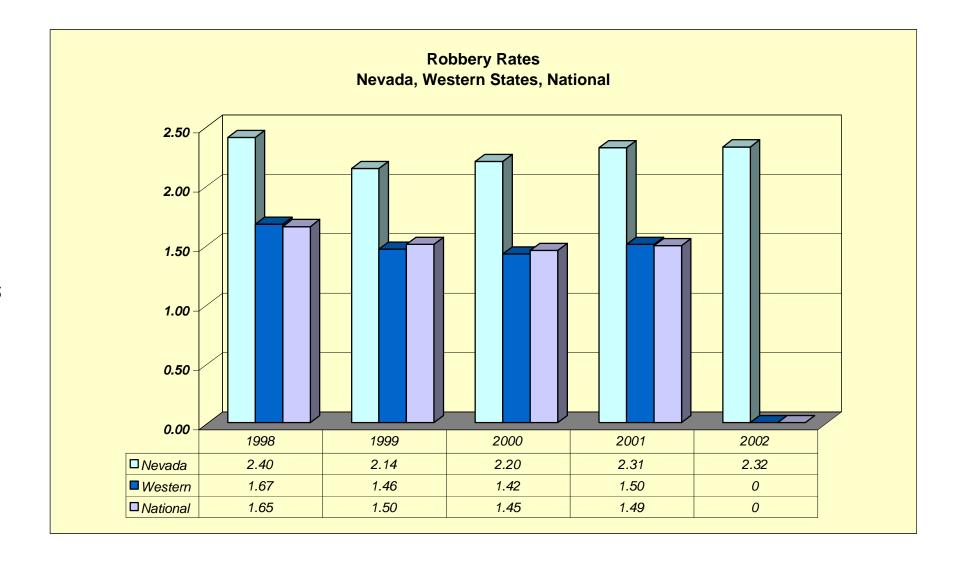
## Robbery Value of Property Stolen in Nevada

Classification by Location and Value of	ot Pro	perty :	Stolen
---	--------	---------	--------

LOCATION	1998	1999	2000	2001	2002	5-year Total
Highway, Street,						
Alley, etc.	\$749,717	\$573,311	\$826,390	\$859,645	\$1,661,682	\$4,670,745
<b>Commercial House</b>	\$550,498	\$1,220,608	\$2,315,489	\$3,457,556	\$4,109,714	\$11,653,865
<b>Gas/Service Station</b>	\$48,520	\$28,788	\$34,374	\$139,718	\$24,709	\$276,109
Convenience Store	\$89,271	\$128,615	\$350,682	\$193,576	\$83,480	\$845,624
Residence	\$529,685	\$760,019	\$793,638	\$1,320,952	\$1,028,178	\$4,432,472
Bank/Lending Inst.	\$471,786	\$531,843	\$818,862	\$776,466	\$905,112	\$3,504,069
Miscellaneous	\$4,332,832	\$2,472,877	\$304,368	\$885,699	\$1,400,288	\$9,396,064
	•					
Total	\$6,772,309	\$5,716,061	\$5,443,803	\$7,633,612	\$9,213,163	\$34,778,948

#### Classification by Location and Value of Property Stolen

LOCATION	1998	1999	2000	2001	2002
Highway, Street,					
Alley, etc.	11.1%	10.0%	15.2%	11.3%	18.0%
Commercial House	8.1%	21.4%	42.5%	45.3%	44.6%
Gas/Service Station	0.7%	0.5%	0.6%	1.8%	0.3%
Convenience Store	1.3%	2.3%	6.4%	2.5%	0.9%
Residence	7.8%	13.3%	14.6%	17.3%	11.2%
Bank/Lending Inst.	7.0%	9.3%	15.0%	10.2%	9.8%
Miscellaneous	64.0%	43.3%	5.6%	11.6%	15.2%
					Ī
Total	100.0%	100.0%	100.0%	100.0%	100.0%



## **Assault**



## Department of Public Safety Training Division

Defensive Tactics training at Department of Public Safety (DPS) academy.

#### AGGRAVATED ASSAULT

2002

#### Crime Clock - One Aggravated Assault Every 1 Hour, 09 Minutes

An aggravated assault is an attempt or offer, with unlawful force or violence, to do physical injury to another. This type of assault is usually accompanied by the use of a weapon or other means likely to produce death or serious bodily injury. Attempts are included since it is not necessary that an injury result when a gun, knife, or other weapon is used which could and probably would result in serious personal injury if the crime is successfully completed. Assaults with personal weapons (hands, fists, feet) are scored as aggravated if there is personal injury requiring more than simple first-aid treatment.

Assault--NRS 200.471: (1) "...means an unlawful attempt, coupled with a present ability, to commit a violent injury on the person of another...(2) (b)...use of a deadly weapon, or the present ability to use a deadly weapon..."

Battery--NRS 200.481: (1) (a) "...means any willful and unlawful use of force or violence upon the person of another."

Not included in this class are simple (non-aggravated) assaults. Simple assaults are non-index offenses, although a record is kept of these assaults on the "Offenses Known to Police" form. During 2002, there were 31,998 simple assaults reported in Nevada, with a clearance rate of 52.75%.

There were 7,634 aggravated assault offenses reported to enforcement in 2002 and the occurrence rate was consistent throughout the entire year. The highest single month was April with 743 (9.7%).

Nevada law enforcement cleared 3,710 aggravated assaults (48.6%).

Trends									
	Number Reported	% Change from Previous Year	Rate/1,000						
1998	5,710	-20.90%	3.08						
1999	4,994	-12.54%	2.54						
2000	4,943	-1.02%	2.39						
2001	6,337	28.20%	2.97						
2002	7,634	20.47%	3.46						

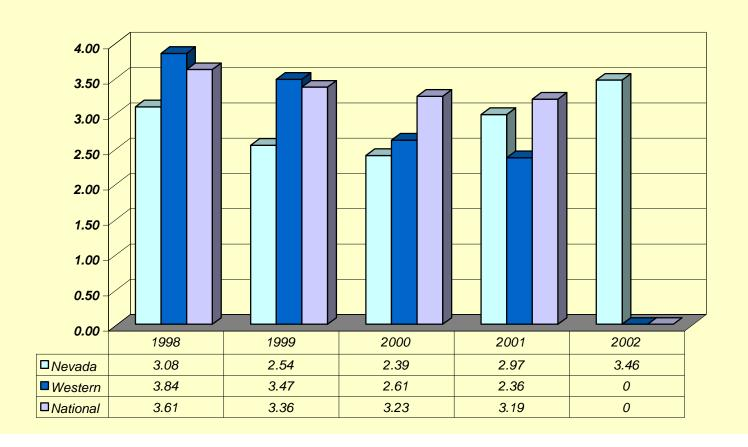


TYPE	1998	1999	2000	2001	2002	5-yea Tota
Firearm	908	755	757	808	1,285	4,513
Knife	1,069	1,030	1,163	1,392	1,582	6,236
Other Weapon	1,768	1,619	1,947	2,616	2,954	10,904
Strong Arm	1,965	1,590	1,076	1,521	1,813	7,965

					1	5-year
AGE	1998	1999	2000	2001	2002	Total
17 and Under	274	294	261	332	271	1,432
18-24	463	431	427	595	488	2,404
25-29	279	221	164	291	307	1,262
30-34	265	235	194	345	282	1,321
35-39	281	238	189	331	274	1,313
40 and Over	432	339	364	572	547	2,254
Total	1,994	1,758	1,599	2,466	2,169	9,986
	_					
Male	1,607	1,423	1,300	1,948	1,724	8,002
Female	387	335	299	518	445	1,984

Profile of Persons Arrested

#### Aggravated Assault Rates Nevada, Western States, National



# Burglary



## **Nevada Capitol Police**

Capitol Police Chief Brad Valledon and Deputy Chief Randy Smith x-ray the Governor's office mail.

#### **BURGLARY**

#### 2002

#### Crime Clock - One Burglary Every 27 Minutes, 44 Seconds

Burglary, also known as breaking and entering, is "...the unlawful entry or attempted forcible entry of any structure to commit a felony or larceny."

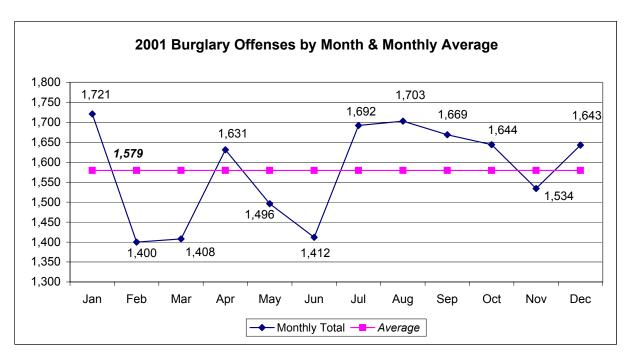
Burglary--NRS 205.060: (1) "Every person who, by day or night, enters any house, room, apartment, tenement, shop, warehouse, store, mill, barn, stable, outhouse, or other building, tent, vessel, vehicle, vehicle trailer, semi-trailer or house trailer, airplane, glider, boat or railroad car, with intent to commit grand or petit larceny, assault or battery on any person or any felony, is guilty of burglary."

Incidents of burglary occurred most frequently during the months of January (1,721), and August (1,703). Their cumulative number represented 18.0% of the annual total.

Of the 18,953 burglaries reported to law enforcement in Nevada in 2002, 4,487 (23.6%) were cleared.

Nevada's burglary rate per 1,000 population in 2002 was 8.59. The highest recorded rate for the past ten years was in 1994 (13.94).

	Trends									
	Number Reported	% Change from Previous Year	Rate/1,000							
1998	19,873	-9.8%	10.71							
1999	17,613	-11.4%	8.95							
2000	17,526	-0.5%	8.48							
2001	17,710	1.0%	8.30							
2002	18,953	7.0%	8.59							



### **Profile of Persons Arrested**

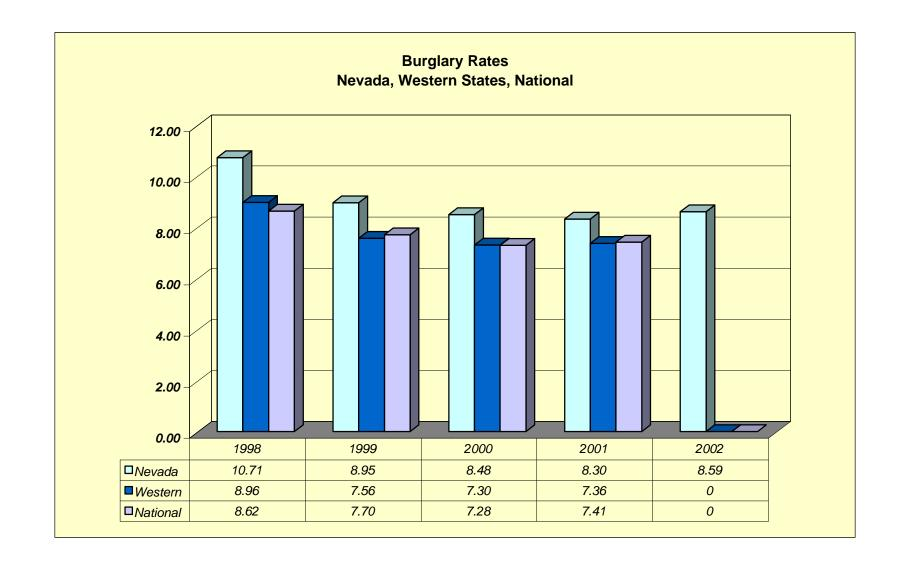
						5-year
AGE	1998	1999	2000	2001	2002	Total
17 and Under	1,396	1,071	1,056	969	745	5,237
18-24	989	827	1,175	1,209	1,307	5,507
25-29	570	417	493	585	645	2,710
30-34	534	482	558	558	598	2,730
35-39	532	418	542	504	589	2,585
40 and Over	594	537	712	802	897	3,542
Total	4,615	3,752	4,536	4,627	4,781	22,311
		-	-	-		-
Male	3,640	2,896	3,485	3,591	3,718	17,330
Female	975	856	1,051	1,036	1,063	4,981

## Type of Entry


						5-year
TYPE	1998	1999	2000	2001	2002	Total
Forcible Entry	12,214	9,994	10,201	10,266	10,956	53,631
Unlawful Entry-No						
Force	6,412	6,753	6,404	6,543	7,113	33,225
Attempted Forcible						
Entry	1,247	866	921	901	884	4,819
Total	19,873	17,613	17,526	17,710	18,953	91,675

## Burglary Offenses and Value by Time of Day

Residence	1:	998	1	999	2	000	2	001	2	002
6 pm - 6 am	2,205	\$3,930,158	2,307	\$3,412,909	2,473	\$3,634,681	2,022	\$3,908,508	1,897	\$4,457,284
6 am - 6 pm	3,513	\$6,124,486	3,506	\$6,386,206	4,015	\$7,825,381	3,605	\$7,468,566	3,517	\$8,318,096
Unknown	6,952	\$14,408,679	5,127	\$9,352,033	5,189	\$11,031,647	6,548	\$15,944,677	7,529	\$16,729,882
Subtotal	12,670	\$24,463,323	10,940	\$19,151,148	11,677	\$22,491,709	12,175	\$27,321,751	12,943	\$29,505,263
Non Residence										
6 pm - 6 am	1,617	\$1,837,303	1,820	\$2,472,026	1,904	\$2,249,934	1,437	\$2,267,504	1,347	\$3,518,336
6 am - 6 pm	919	\$1,127,713	1,064	\$1,417,793	890	\$1,039,962	775	\$1,176,278	654	\$713,130
Unknown	4,667	\$7,578,194	3,790	\$7,582,518	3,055	\$8,751,860	3,323	\$9,579,015	4,009	\$10,171,308
Subtotal	7,203	\$10,543,210	6,674	\$11,472,337	5,849	\$12,041,756	5,535	\$13,022,797	6,010	\$14,402,774
Grand Total	19,873	\$35,006,533	17,614	\$30,623,484	17,526	\$34,533,465	17,710	\$40,344,548	18,953	\$43,908,037



# Larceny



## **Nevada Highway Patrol**

NHP Trooper Axel James on the strip in Las Vegas

#### LARCENY-THEFT

#### 2002

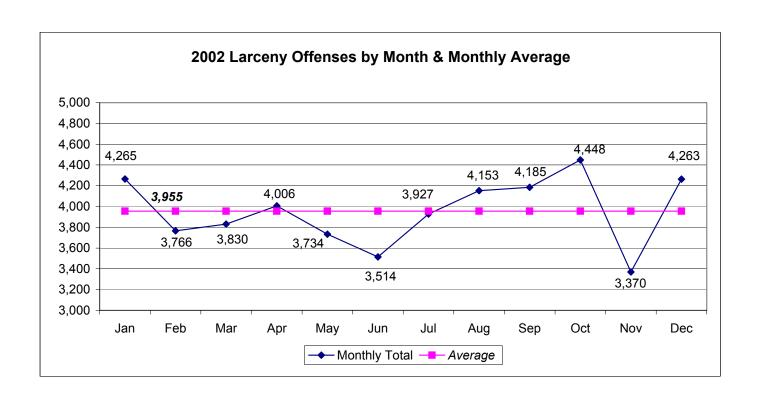
#### Crime Clock - One Larceny Every 11 Minutes, 04 Seconds

Larceny is the unlawful taking of the property of another with the intent to deprive him of ownership.

Theft--NRS 205.0832: "A person commits theft if, without lawful authority, he knowingly:

- (1) Controls any property of another person with the intent to deprive that person of the property.
- (2) Converts, makes an unauthorized transfer of an interest in, or without authorization controls any property of another person, or uses the services or property of another person entrusted to him or placed in his possession for a limited, authorized period of determined or prescribed duration or for a limited use.
- (3) Obtains real or personal property or the services of another person by a material misrepresentation with intent to deprive that person of the property or services. As used in this subsection, "material misrepresentation" means the use of any pretense, or the making of any promise, representation or statement of present, past or future fact which is fraudulent and which, when used or made, is instrumental in causing the wrongful control or transfer of property or services. The pretense may be verbal or it may be a physical
- (4) Comes into control of lost, mislaid or misdelivered property of another person under circumstances providing means of inquiry as to the true owner and appropriates that property to his own use or that of another person without reasonable efforts to notify the true owner.
  - (5) Controls property of another person knowing or having reason to know that the property was stolen.
- (6) Obtains services which he knows are available only for compensation without paying or agreeing to pay compensation or diverts the services of another person to his own benefit or that of another person without lawful authority to do so.
- (7) Takes, destroys, conceals or disposes of property in which another person has a security interest, with intent to defraud that person.
  - (8) Commits any act that is declared to be theft by a specific statute.
- (9) Draws or passes a check, and in exchange obtains property or services, if he knows that the check will not be paid when presented."

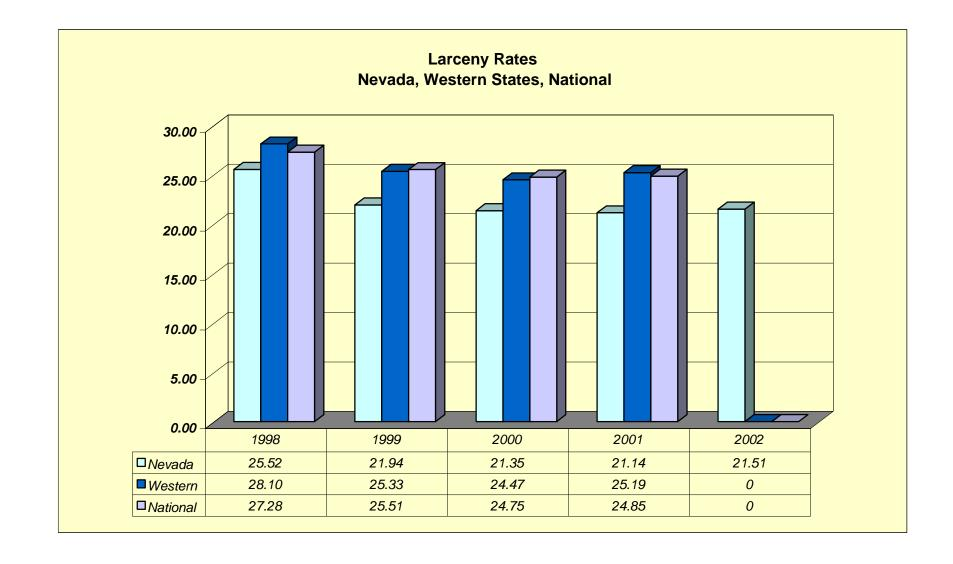
	Trends								
	Number Reported	% Change from Previous Year	Rate/1,000						
1998	47,367	-11.0%	25.50						
1999	43,167	-8.9%	21.94						
2000	44,125	2.2%	21.35						
2001	45,072	2.1%	21.14						
2002	47,461	5.3%	21.51						




AGE	1998	1999	2000	2001	2002	5-year Total
17 and Under	3,475	3,528	3,516	3,382	3,480	17,381
18-24	2,205	2,047	2,239	2,345	2,482	11,318
25-29	1,263	1,090	950	1,062	1,136	5,501
30-34	1,393	1,153	1,077	1,122	1,204	5,949
35-39	1,413	1,214	1,211	1,241	1,223	6,302
40 and Over	2,399	2,068	2,381	2,484	2,595	11,927
Total	12,148	11,100	11,374	11,636	12,120	58,378
Male	8,162	7,521	7,668	7,795	8,024	39,170
Female	3,986	3,579	3,706	3,841	4,096	19,208

## Larceny Offenses and Value by Classification

	19	998	1	999	2	000	2	001	2	002
Pocket-Picking	548	\$438,371	509	\$358,182	326	\$204,914	333	\$180,598	313	\$162,271
Purse-Snatching	234	\$393,871	240	\$137,354	424	\$233,849	642	\$387,675	599	\$308,630
Shoplifting	4,649	\$332,362	4,584	\$533,476	4,578	\$649,695	4,695	\$2,401,714	4,578	\$1,039,392
From Motor Vehicles	9,265	\$6,621,285	6,829	\$4,546,249	8,245	\$6,692,267	9,920	\$7,752,645	11,260	\$7,692,116
MV Parts & Accessories	9,000	\$9,073,783	11,853	\$13,855,095	7,043	\$7,430,616	6,166	\$9,159,352	5,703	\$6,871,223
Bicycles	1,127	\$351,045	946	\$297,537	1,160	\$390,506	1,266	\$506,941	1,562	\$647,079
From Buildings	12,563	\$17,957,425	8,366	\$7,937,445	15,239	\$18,120,344	15,197	\$19,688,396	16,187	\$16,726,269
From Coin-Op Machines	149	\$33,369	137	\$44,619	144	\$55,387	196	\$86,975	248	\$138,299
All Other	9,832	\$11,440,186	9,703	\$16,764,048	6,966	\$10,005,172	6,657	\$17,374,625	7,011	\$12,189,844
Total	47,367	\$ 46,641,697	43,167	\$44,474,006	44,125	\$43,782,749	45,072	\$57,538,920	47,461	\$45,775,124



## Motor Vehicle Theft



### **Nevada Parole & Probation**

P&P Officer's Brian Harker and Maury Reichelt at a home visit of an offender in rural Nevada

## **MOTOR VEHICLE THEFT**

2002

#### Crime Clock 1 Motor Vehicle Theft Every 30 Minutes, 04 Seconds

Uniform Crime Reporting defines motor vehicle theft as the larceny or attempted larceny of a motor vehicle, including "joy riding." Excluded from this class is a reported offense where there is lawful access to the vehicle, such as a family situation or unauthorized use by others with lawful access, such as with employees.

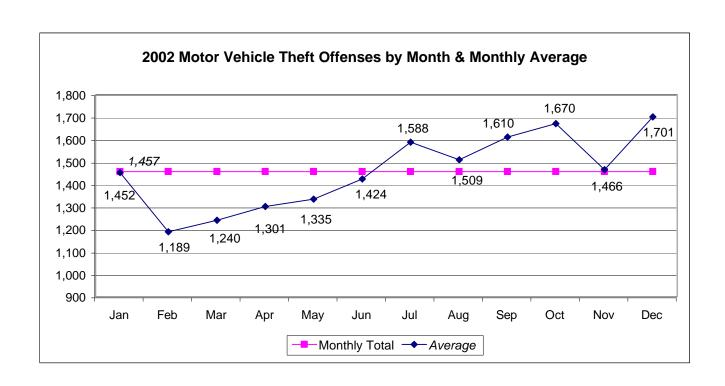
Motor vehicles are defined by UCR as self-propelled vehicles that run on the surface of the land and not on rails, such as automobiles, trucks, buses, motorcycles, motor scooters, snowmobiles, ATV's, etc. Not included are farm equipment, construction equipment, airplanes, motorboats.

Motor Vehicle Theft--NRS 205.2715: "(1) Every person who takes and carries away or drives away the vehicle of another without the intent to permanently deprive the owner thereof but without the consent of the owner of such vehicles is guilty of a gross misdemeanor. (2) Every person who is in possession of a vehicle without the consent of the owner of such vehicle may reasonably be inferred to have taken and carried away or driven away the vehicle."

Motor vehicle thefts occurred most frequently during the months of October and December. These months collectively accounted for 19.28% of 2002's total motor vehicle theft offenses.

Law enforcement cleared 2,533 (14.5%) of all motor vehicle thefts in Nevada in 2002.

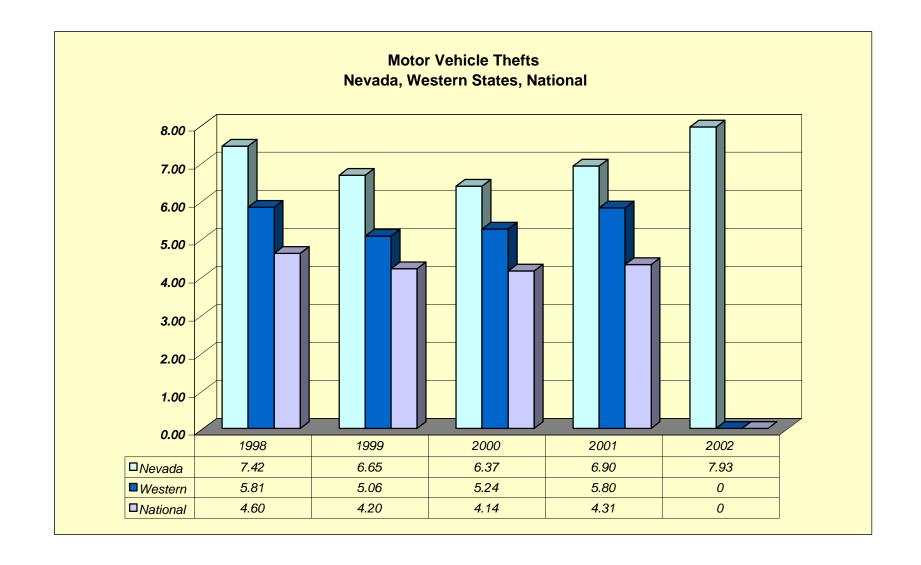
	Trends								
	Number Reported	% Change from Previous Year	Rate/1,000						
1998	13,766	3.8%	7.42						
1999	13,094	-4.9%	6.65						
2000	13,172	0.6%	6.37						
2001	14,703	11.6%	6.89						
2002	17,485	18.9%	7.93						



Profile of Persons Arrested											
AGE	1998	1999	2000	2001	2002	5-year Total					
17 and Under	374	533	526	506	528	2,467					
18-24	538	491	475	594	687	2,785					
25-29	241	172	184	246	241	1,084					
30-34	228	151	179	220	219	997					
35-39	168	118	122	158	170	736					
40 and Over	146	133	142	161	224	806					
Total	1,695	1,598	1,628	1,885	2,069	8,875					
Male	1,413	1,312	1,370	1,555	1,719	7,369					
Female	282	286	258	330	350	1,506					

Type of Vehicle  1998 1999 2000 2001 2002									
Automobile	8,345	8,191	8,633	9,916	12,075	47,160			
Truck/Bus	4,516	4,052	3,746	4,138	4,501	20,953			
Other Vehicle	905	854	793	865	911	4,328			
Grand Total	13,766	13,097	13,172	14,919	17,485	72,439			

_	1998	1999	2000	2001	2002	5-year Tota
Stolen and Recovered Locally	9,955	9,171	9,470	10,774	13,615	52,985
Stolen Locally - Recovered by Other Jurisdiction	2,471	2,386	2,566	2,592	3,252	13,267
Total	12,426	11,557	12,036	13,366	16,867	66,252



## **Arson**



## Nevada Fire Marshall's Office

Fire Marshall's office hosts live fire exercise.

### **ARSON**

#### 2002

#### Crime Clock - One Arson Every 13 Hours, 54 Minutes

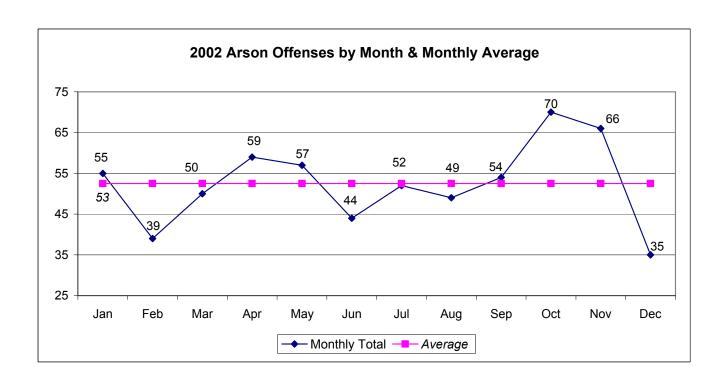
Arson was the eighth and latest index offense to be added to the UCR Program by congressional mandate in 1979. Since only 8,528 agencies covering 65.2% of the United State's population submitted reports for all 12 months of the year, data users should be aware that the figures do not represent the Nation's total arson experience. Caution is recommended when viewing arson trend information. Figures may have been influenced by improved arson reporting procedures. It is expected that year-to-year statistical comparability will improve as collection continues.

Nationally, 76,760 arsons were reported in 2001. The national overall rate of arson per 100,000 population was 35.5. Nationally, the average dollar loss for property damage or destroyed in reported arsons was \$11,098 per incident. There were 630 arsons reported in Nevada in 2002, compared to 536 in 2001. Nevada's arson rate per 1,000 population has generally decreased since the 1995 rate of .47. The 2001 rate is the lowest at .24.

Arson--NRS 205.005: "Any person shall be deemed to have set fire to a building, structure or any property mentioned in NRS 205.010 to 205.030, inclusive, whenever any part thereof or anything therein shall be scorched, charred or burned."

In 2002, arson offenses in Nevada occurred most frequently during the months of October (70), and November (66). These months represented 21.5% of the year's total. Law enforcement cleared 141 (22.3%) of reported arson offenses in 2001.

	Trends								
	Number Reported	% Change from Previous Year	Rate/1,000						
1998	667	-8.5%	0.36						
1999	624	-6.4%	0.32						
2000	581	-6.9%	0.28						
2001	536	-7.7%	0.25						
2002	630	17.5%	0.29						



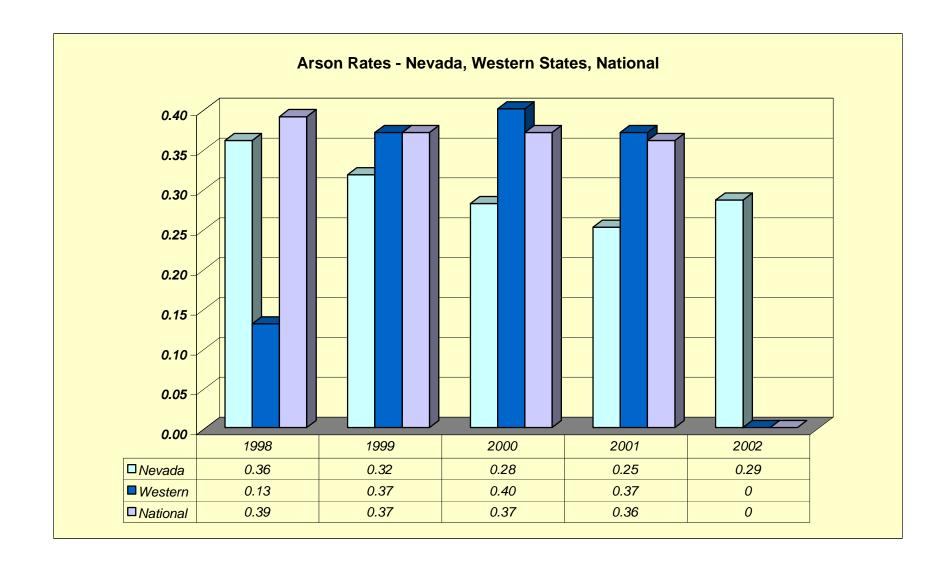
### Profile of Persons Arrested

AGE	1998	1999	2000	2001	2002	5-year Total
17 and Under	41	84	62	143	91	421
18-24	5	11	5	7	18	46
25-29	5	2	2	2	5	16
30-34	0	1	1	4	2	8
35-39	3	2	1	7	8	21
40 and Over	10	7	8	15	17	57
Total	64	107	79	178	141	569
Male	57	99	65	122	123	466
Female	7	8	14	56	18	103

#### <u>ග</u>

## Arson Offenses by Property Type and Estimated Value

Structural		1998	1999		2000		2001		2002	
	# of	Value of								
	offenses	loss								
Residential	124	\$2,384,170	155	\$2,348,113	115	\$2,450,428	118	\$1,713,463	148	\$1,867,500
Non-Residential	74	\$1,745,351	83	\$5,222,578	98	\$3,458,190	52	\$1,909,274	89	\$4,498,790
Mobile										
Cars, Trailers,										
Boats, etc	333	\$2,020,068	240	\$1,838,583	213	\$1,336,774	236	\$1,889,626	272	\$1,585,961
All Other										
Crops, Fields,										
Signs, etc	136	\$30,982	146	\$97,403	155	\$32,867	130	\$64,422	121	\$27,389
Total	667	\$6,180,571	624	\$9,506,677	581	\$7,278,259	536	\$5,576,785	630	\$7,979,640



#### Clearance Rates



#### **Nevada Division of Investigation**

Investigations Detective Sergeant Scott Slobe at simulated forensic crime scene

#### **CLEARANCE RATES**

#### 2002

For Uniform Crime Reporting purposes, a crime index offense is cleared when a law enforcement agency has identified the offender, there is enough evidence to charge him and he is actually taken into custody. The arrest of one person can clear several crimes, or several persons may be arrested in the process of clearing one crime.

Crime solutions are also recorded in exceptional circumstances when some elements beyond law enforcement control preclude formal charges against the offender. An offense may be exceptionally cleared when it falls into one of the following categories:

- 1. The offender commits suicide.
- 2. A double murder occurs (two persons kill each other).
- 3. The offender dies after making a confession (dying declaration).
- 4. The offender is killed by law enforcement officers.
- 5. The offender confesses to committing a crime while already in custody for another crime or serving a sentence for another crime.
- 6. The offender is prosecuted in another city for a different crime or the same crime by federal, state or local authorities, and the other juristiction refuses to release the order.
- 7. Another jurisdiction refuses to extradite the offender.
- 8. The victim of a crime refuses to cooperate in the prosecution.
- 9. The offender is prosecuted for a less serious charge than the one for which he was arrested.
- 10. The offender is a juvenile who is handled by a verbal or written notice to the parents in instances involving minor offenses such as petit or simple larceny.


During 2002, 24.5% of reported index crimes in Nevada were cleared, either by arrest or exceptional means. The percentage of violent crimes cleared in Nevada in 2002 was 37.3% compared to the national 2001 figure of 46.2%, while property crime clearances were 16.2% compared to the national 2001 level of 24.1% (arson is not included in the national clearance percentage).

#### Clearance Rates for Index Offenses, 1998-2002

Offenses	199	98	199	99	20	00	200	01	20	02
	Offenses	Clearances								
Murder	174	95	165	127	130	83	186	126	184	104
Rape	911	321	943	339	860	339	883	358	930	329
Robbery	4,453	1,091	4,209	1,086	4,543	830	4,932	964	5,119	1,034
Assault	5,710	2,714	4,994	2,427	4,943	2,303	6,337	2,992	7,634	3,710
Burglary	19,873	3,980	17,613	4,012	17,526	4,417	17,710	4,529	18,953	4,487
Larceny	47,367	10,500	43,167	11,188	44,125	12,081	45,072	11,996	47,461	11,790
MV Theft	13,766	1,614	13,094	1,511	13,172	1,550	14,703	1,902	17,485	2,533
Arson	667	94	624	99	581	87	536	95	630	99
Total	92,921	20,409	84,809	20,789	85,880	21,690	90,359	22,962	98,396	24,086

**Note**: Offenses cleared do not necessarily relate to the actual offenses which occurred during the calendar year period. Offenses can be cleared from prior periods.

#### **Arrest Data**



#### **Nevada Parole & Probation**

P&P Gang Unit Officer arrests offender in Las Vegas

#### **ARREST DATA**

#### 2002

Primarily a gauge of law enforcement's response to crime, arrest counts also provide definitive data concerning the age, sex and race of perpetrators. Arrest practices, policies and enforcement emphases vary from place to place and even within a community from time to time. While the practices for certain unlawful conduct such as drunkenness, disorderly conduct, vagrancy and related violations may differ among agencies, those for robbery, burglary and other serious crime arrests are more likely to be uniform and consistent throughout all jurisdictions. The UCR Program procedures require that an arrest be counted on each separate occasion a person is taken into custody, notified or cited. Annual arrest figures do not measure the number of individuals arrested since one person may be arrested several times during the year for the same or different offenses. For UCR purposes, a juvenile is counted as "arrested" when the circumstances are such that if he or she were an adult an arrest would result, but in fact, there may not have been a formal charge.

Nationwide, law enforcement agencies made an estimated 9.3 million arrests in 2001 (the latest figures available) for all criminal infractions except traffic violations. When the overall arrest volume was related to the total United States population, the rate was 48.41 arrests per 100,000 inhabitants. In Nevada, enforcement reports to UCR in 2002 indicated a total arrest figure of 153,065. The arrest rate per 1,000 in population for the state was 69.4.

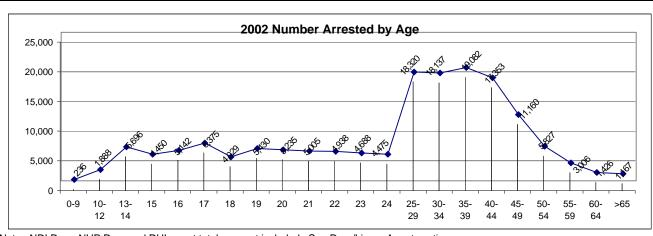
#### During 2002:

\*Note: NDI Drug, NHP Drug and DUI arrest totals are not included. See Drug/Liquor Arrest section.

- -- 15.54% of all arrests were juveniles, 84.46% were adults
- -- Index Offenses accounted for 33.78% of juvenile arrests
- -- For Adults, 26.03% of arrests were for index offenses
- -- 42.96% of adult arrests were between the ages of 25 and 40.

# Number of Persons Arrested by Age Category\* 1999-2002

	Nun	nber of Pers	sons Arreste	ed	Pe	ercent Dis	stribution	
	1999	2000	2001	2002	1999	2000	2001	2002
Juveniles								
0-9	341	305	280	236	0.2	0.2	0.2	0.2
10-12	2,005	2,042	2,079	1,888	1.4	1.4	1.4	1.2
13-14	6,341	6,163	6,092	5,696	4.5	4.1	4.1	3.7
15	5,095	4,941	5,118	4,450	3.6	3.3	3.4	2.9
16	6,186	5,682	5,556	5,142	4.4	3.8	3.7	3.4
17	5,730	6,597	6,113	6,375	4.1	4.4	4.1	4.2
Total Juveniles	25,698	25,730	25,238	23,787	18.3	17.3	16.8	15.5
	_,	-,	-,	-, -				
Adults								
18	4,962	4,394	4,328	4,029	3.5	3.0	2.9	2.6
19	4,818	5,075	5,269	5,430	3.4	3.4	3.5	3.5
20	4,221	4,884	5,051	5,235	3.0	3.3	3.4	3.4
21	3,978	4,618	4,963	5,005	2.8	3.1	3.3	3.3
22	3,772	4,229	4,484	4,938	2.7	2.8	3.0	3.2
23	3,402	4,053	4,379	4,688	2.4	2.7	2.9	3.1
24	3,511	3,645	4,134	4,475	2.5	2.5	2.3	2.9
25-29	16,915	17,514	17,500	18,320	12.0	11.8	11.7	12.0
30-34	17,998	18,388	18,123	18,137	12.8	12.4	12.1	11.8
35-39	19,529	19,829	19,253	19,082	13.9	13.4	12.8	12.5
40-44	14,447	15,875	16,467	17,353	10.3	10.7	11.0	11.3
45-49	8,381	9,865	10,375	11,160	6.0	6.6	6.9	7.3
50-54	4,401	5,179	5,478	5,827	3.1	3.5	3.7	3.8
55-59	2,417	2,639	2,523	3,006	1.7	1.8	1.7	2.0
60-64	1,209	1,298	1,259	1,426	0.9	0.9	8.0	0.9
>65	1,149	1,305	1,069	1,167	0.8	0.9	0.7	8.0
Total Adults	115,110	122,790	124,655	129,278	81.7	82.7	83.2	84.5
Grand Totals	140,808	148,520	149,893	153,065	100	100	100	100



#### 2000 Statewide Arrests By Offense and Age

OFFENSE	SEX	10 & Under	11-12	13-14	15	16	17	Total <18	18	19	20
Murder	M F	0	0	0	0	4	6 0	10 1	2	7 0	9 1
	М	0	0	0	0	0	0	0	0	1	0
Manslaughter by Negligence	F M	0	3	12	0	3	6	28	3	5	9
Forcible Rape	F M	0	0	0 48	0 44	0 67	0 85	0 253	0 91	0 100	0 60
Robbery	F	0	0	3	0	7	6	16	4	8	8
Aggravated Assault	M F	6	17 6	45 12	29 10	50 11	62 23	209 62	48 6	50 20	54 8
Other Assaults	M F	50	241	412	280	312	407	1,702 910	287	397	366
Other Assaults	M	10	72 64	256 166	188 146	189 135	195 141	662	103 183	124 158	147 152
Burglary	F M	4 36	5 275	26 567	14 371	18 387	16 486	83 2,122	52 264	50 332	41 272
LarcenyTheft	F	11	118	411	248	256	314	1,358	119	169	126
Motor Vehicle Theft	M F	1 0	6 2	56 17	107 22	117 27	160 13	447 81	110 13	108 19	69 20
	М	5	27	35	7	3	6	83	3	3	0
Arson	F M	0	0	5 1	3	7	3	8 14	2 15	9	8
Forgery & Counterfeiting	F M	0	0	9	0	3 13	23	5 53	4	5	10 75
Fraud	F	1	1	3	2	3	9	19	24 16	68 49	30
Embezzlement	M F	0	0	0	0	4	8	12 7	12 10	12 17	10 8
	М	2	9	35	35	30	57	168	64	63	94
Stolen Property-Buy, Possess, Receive	F M	0 18	99	20 222	139	133	7 111	43 722	10 52	18 67	20 41
Vandalism	F	3	17	26	17	15	11	89	8	6	2
Weapons-carrying, possession, etc	M F	4 0	32 1	68 6	60 5	65 5	81 4	310 21	93 8	92 3	73 4
	М	0	0	0	1	2	2	5	6	7	14
Prostitution & Commercialized Vice	F M	0 4	0 25	5 53	19	11 21	48 19	72 141	115 41	171 26	179 28
Other Sex Offenses	F	0	1	3	1	1	5	11	8	5	0
Drug Abuse Violations	M F	6 0	35 9	181 99	201 80	307 79	372 86	1,102 353	300 64	393 70	345 74
Gambling	M F	0	1	0	1 0	0	0	2	4	7 2	12 1
Gambing	M	1	0	7	6	3	5	22	45	33	33
Offenses Against Family & Children	F M	0	0	6	2 5	20	38	13 66	10 110	8 176	12 205
Driving Under the Influence	F	0	0	1	2	2	10	15	14	33	32
Liquor Laws	M F	2 0	7 4	83 78	124 95	231 116	448 187	895 480	427 109	547 158	465 78
	М	0	1	1	7	8	11	28	8	9	8
Drunkeness	F M	16	0 87	144	80	111	109	9 547	64	79	2 86
Disorderly Conduct	F	1	28	93	57	47	26	252	17	8	6
Vagrancy	M F	0	0	9	2 0	8 0	10 2	29 3	76 13	59 11	40 14
All Other Offenses (except Traffic)	M F	21	371 166	910 608	740 383	757 313	808 241	3,607 1,718	816 170	1,319 346	1,449
	М	1	9	26	28	47	99	210	0	0	435
Suspicion	F M	0 5	50	31 323	45 367	28 577	56 978	164 2,300	0	0	0
Curfew and Loitering Law Violations	F	0	28	220	214	282	360	1,104	0	0	0
Runaway	M F	7 2	24 27	98 251	86 151	111 179	87 116	413 726	0 0	0 0	0 0
GRAND TOTAL		236	1,888	5,696	4,450	5,142	6,375	23,787	4,029	5,430	5,235

#### 2000 Statewide Arrests By Offense and Age

21	22	23	24	25-29	30-34	35-39	40-44	45-49	50-54	55-59	60-64	over 64	Total >18	Grand Total
6 2	7	7 0	3 1	13 2	12 2	12 0	3	2	4 0	2 2	0	1	90 11	100 12
1	0	0	1	2	2	2	0	0	0	0	1	0	10	10
2	12	0	0 5	2 17	30	0 42	33	7	0	0	1 2	0 4	193	221
0	0	0	0	1	0	0	0	0	0	0	0	0	1	1
49	51 11	61 2	40 4	148 19	103 24	105 15	112 10	29 5	13 0	8 1	2	1	973 116	1,226 132
69	64	68	57	255	205	204	188	113	58	46	14	22	1,515	1,724
13 431	12 519	12 485	7 437	52 2,073	77 1,928	70 1,939	39 1,587	36 894	15 504	233	113	111	383 12,304	445 14,006
124	151	144	156	559	600	603	516	296	145	57	28	28	3,781	4,691
149	128	93	137	467	445	436	386	188	76	38	4	16	3,056 980	3,718
48 218	36 240	46 190	34 146	178 761	153 806	153 821	103 786	51 510	21 303	10 118	71	64	5,902	1,063 8,024
94	130	97	85	375	398	402	347	200	81	54	31	30	2,738	4,096
85 26	83 17	61 8	61 7	206 35	172 47	128 42	115 23	45 9	21 0	7 1	1	0	1,272 269	1,719 350
2	4	0	2	4	2	8	4	3	2	2	1	0	40	123
0 17	0 13	0 18	0 22	1 61	0 72	0 64	2 46	23	0	0 5	0	1	10 385	18 399
10	10	8	7	37	72 52	34	38	10	2	3	0	2	232	237
52	46	56	68	281	308	306	296	186	89	76	21	28	1,980	2,033
46 14	43 11	48 17	31 10	174 30	176 29	161 19	139 19	78 5	57 10	18 5	21 7	8	1,095 211	1,114 223
11	6	6	8	20	28	19	22	12	12	5	2	1	187	194
52 15	74 18	46 11	54 13	232 52	190 59	146 39	135 31	71 15	23 10	12 2	4 2	6 2	1,266 317	1,434 360
40	29	40	30	103	94	81	56	57	16	15	4	5	730	1,452
9	6 74	4 64	2 62	17	19 175	30 150	114	9 75	4 45	0 24	0 16	10	124 1,401	213 1,711
83	3	2	1	242 17	22	9	114	6	45	1	0	19 1	92	1,711
11	18	14	22	83	90	90	75	42	25	19	15	13	544	549
150 44	164 37	172 24	128 34	470 159	490 154	447 162	370 184	168 148	48 95	11 68	5 29	40	3,089 1,273	3,161 1,414
2	9	5	2	17	23	24	21	10	13	1	0	2	142	153
366 71	358 80	336 52	310 65	1,141 256	975 260	850 260	626 193	365 96	137 26	55 14	17 1	7	6,581 1,585	7,683 1,938
2	1	1	0	230	200	4	7	2	0	1	1	0	46	48
1	0	0	0	2	4	1	1	1	0	0	0	0	17	18
46 18	31 21	22 17	26 14	96 77	76 80	99 65	72 41	45 14	11 8	15 3	5 0	3 1	658 389	680 402
295	317	278	249	1,167	1,049	971	946	710	424	305	185	126	7,513	7,579
203	51 105	55 89	43 58	168 362	217 435	246 606	282 706	173 719	123 427	48 244	22 101	36 79	1,587 5,573	1,602 6,468
24	15	11	20	76	70	107	106	75	53	20	15	14	951	1,431
3 2	7 2	9	10 4	14 7	17 9	29 10	33 9	25 3	15 7	3 1	4 0	3	197 62	225 71
117	93	90	83	284	198	243	232	223	125	67	27	16	2,027	2,574
11	13	13	8	39	52	65	44	40	19	6	11	2	354	606
50	41 6	51 11	42 10	172 39	205 40	338 63	322 50	260 25	156 33	95 11	65 2	32 4	2,004 341	2,033 344
1,462	1,403	1,406	1,397	5,704	5,772	6,614	6,408	4,337	2,233	1,139	512	373	42,344	45,951
397	368	425 1	459 0	1,548 1	1,688	1,748 0	1,456 1	740 1	322 0	120	54 1	49	10,325 7	12,043 217
0	0	1	0	0	0	0	0	1	0	0	0	0	2	166
0 0	0	0	0	0	0	0	0	0	0	0	0	0	0	2,300 1,104
0	0	0	0	0	0	0	0	0	0	0	0	0	0	413
0	0	0	0	0	0	0	0	0	0	0	0	0	0	726
5,005	4,938	4,688	4,475	18,320	18,137	19,082	17,353	11,160	5,827	3,006	1,426	1,167	129,278	153,065

#### **Boulder City PD Arrests By Offense and Age**

OFFENSE	SEX	10 & Under	11-12	13-14	15	16	17	Total <18	18	19	20	21
Murder	M F	0	0	0	0	0	0 0	0	0	0	0	0
Maraer	М	0	0	0	0	0	0	0	0	0	0	0
Manslaughter by Negligence	F M	0	0	0	0	0	0	0	0	0	0	0
Forcible Rape	F	0	0	0	0	0	0	0	0	0	0	0
Robbery	M F	0	0	0	0	0	0	0	0	0	0	0 0
Robbery	M	0	0	1	0	1	0	2	0	0	0	0
Aggravated Assault	F	0	0	0	0	0	0	0	0	0	0	0
Other Assaults	M F	0	1	1 0	0	2 1	0 1	4 3	0	0	0	1 0
	М	0	2	0	1	0	3	6	2	2	1	0
Burglary	F M	2	0	0	0	0	0	3	0	0	0	0
LarcenyTheft	F	0	0	0	0	0	0	0	0	0	0	0
Motor Vehicle Theft	M F	0	0	0	0	0	0	0	0	0	0	1 0
Motor vehicle Their	M	0	0	0	0	0	0	0	0	0	0	0
Arson	F	0	0	0	0	0	0	0	0	0	0	0
Forgery & Counterfeiting	M F	0	0	0	0	0	0	0	0	0	0	0 0
	М	0	0	0	0	0	0	0	0	0	0	0
Fraud	F M	0	0	0	0	0	0	0	0	0	0	0
Embezzlement	F	0	0	0	0	0	0	0	0	0	0	0
Stolen Property-Buy, Possess, Receive	M F	0	0	0	0	0	0	0	0	0	1 0	0
Otoletti Toperty-Buy, i ossess, iteeelve	M	0	0	0	0	0	0	0	0	0	0	1
Vandalism	F	0	0	0	0	0	0	0	0	0	0	0
Weapons-carrying, possession, etc	M F	0	0	0	0	0	0	0	0	0	0	0 0
	М	0	0	0	0	0	0	0	0	0	0	0
Prostitution & Commercialized Vice	F M	0	0	0	0	0	0	0	0	0	0	0
Other Sex Offenses	F	0	0	0	0	0	0	0	0	0	0	0
Drug Abuse Violations	M F	0	0	2	0 1	2 0	1 1	5 3	1 0	5 1	0 1	4
Drug Abuse Violations	M	0	0	0	0	0	0	0	0	0	0	0
Gambling	F	0	0	0	0	0	0	0 2	0	0	0	0
Offenses Against Family & Children	M F	0	0	2 1	0	0	0	1	0	1 0	2 0	2 0
	М	0	0	0	0	1	0	1	1	6	1	7
Driving Under the Influence	F M	0	0	0	0	0	0	0 2	2	2	3	0
Liquor Laws	F	0	0	1	0	0	0	1	0	0	0	0
Drunkeness	M F	0	0	0	0	0	0	0	0	0	0	0
	M	0	0	0	0	1	0	1	0	1	0	0
Disorderly Conduct	F M	0	0	1 0	0	0	0	1 0	0	0	0	0
Vagrancy	F	0	0	0	0	0	0	0	0	0	0	0
	М	0	0	0	2	0	7	9	2	7	4	1
All Other Offenses (except Traffic)	F M	0	0	0	0	0	0	0	0	0	0	0
Suspicion	F	0	0	0	0	0	0	0	0	0	0	0
Curfew and Loitering Law Violations	M F	0	0	0	0	0 1	0	0 4	0	0	0	0
	М	0	0	0	0	0	0	0	0	0	0	0
Runaway	F	0	0	0	0	0	0	0	0	0	0	0
GRAND TOTAL		2	4	13	4	12	15	50	10	28	17	21

## **Boulder City PD Arrests By Offense and Age**

22	23	24	25-29	30-34	35-39	40-44	45-49	50-54	55-59	60-64	over 64	Total >18	Grand Total
0 0	0	0	0	0	0	0	0	0	0	0	0	0	0
0	0	0	0	0	0	0	0	0	0	0	0	0	0
0	0	0	0	0	0	0	0	0	0	0	0	0	0
0	0	0	0	0	0	0	0	0	0	0	0	0	0
0	0	0	0	0	0	0	0	0	0	0	0	0	0
0	0	0 1	3 1	2 1	2	1 0	1 0	2	0	2	1 0	15 3	17 3
0	0	0	7 0	3 1	4 3	3	1 0	0	1 0	0	1 1	21 5	25 8
0	1 0	0	0	2	0	0	0	0	1 0	0	0	9	15 0
0	1	0	0	1	1	0	0	0	0	0	0	5	8
1	0	0	0	1	0	0	0	0	0	0	0	3	3
0	0	0	0	0	0	0	0	0	0	0	0	0	0
0	0	0	0	0	0	0	0	0	0	0	0	0	0
0	1 0	0	0	1 0	1 0	0	0	0	1 0	0	0	4 0	4
0	0	0	0 0	0 1	1	0	1 0	0	0	0	0	2	2
0	0	0	0	0	0	0	0	0	0	0	0	0	0
0	1	0	0	0	0	1	1	0	0	0	0	4	4
0	0	0	0	0	0	0	0	0	0	0	0	0	0
0	0	0	0	0	0	0	0	0	0	0	0	0	0
1	0	0 0	0	2 0	0	0	0	0	0	0	0	0	0
0	0	0	0	0	0	0	0	0	0	0	0	0	0
0	0	0	1 0	0	0	0	0	0	0	0	1 0	2	3
6	0	0	2	10	2	11	5	2	0	1	0	49	54
0	0	0	0	0	0	0	0	0	0	0	0	20	23
0	0	0	0	0 5	0	0	0	0	0	0	0	0 16	0 18
1	0	0	0	1	0	1	1	0	0	0	0	4	5
3	8	4 0	18 3	12 5	15 1	14 6	10 3	6 1	9	3 0	1	118 25	119 25
0 0	1 0	0	6 0	3 1	1 0	2 1	1 0	0	0	0	0	21 2	23 3
0	0	0	0	2	1	1	1	1	0	0	0	6	6
0	0	0	1	1	0	0	1	0	1	1	1	8	9
0	0	0	0	0	0	0	0	0	0	0	0	0	6
0 4	0	0	0	0 11	1	0 24	0	0	0	0	0	1 95	104
3	0	0	2	2	3	2	2	1	0	0	0	17	18
0	0	0 0	0	0	0	0	0	0	0	0	0	0	0
0	0	0	0	0	0	0	0	0	0	0	0	0	0 4
0	0	0	0	0	0	0	0	0	0 0	0	0	0	0
21	14	10	61	72	50	73	40	19	14	8	10	468	518

### Carlin PD Arrests By Offense and Age

OFFENSE	SEX	10 & Under	11-12	13-14	15	16	17	Total <18	18	19	20	21
	М	0	0	0	0	0	0	0	0	0	0	0
Murder	F M	0	0	0	0	0	0	0	0	0	0	0
Manslaughter by Negligence	F	0	0	0	0	0	0	0	0	0	0	0
Foreible Dane	М	0	0	0	0	0	0	0	0	0	0	0
Forcible Rape	F M	0	0	0	0	0	0	0	0	0	0	0
Robbery	F	0	0	0	0	0	0	0	0	0	0	0
Aggravated Assault	M F	0	0	0	0	0	0	0	0	0	0	0
Aggravated Assault	M	0	0	0	0	0	4	4	0	0	0	2
Other Assaults	F	0	0	0	0	0	0	0	0	0	0	0
Burglary	M F	0	0	0	0	0	0	0	0	0	0	0
	М	0	0	0	0	0	0	0	0	0	1	0
LarcenyTheft	F M	0	0	0	0	0	0	0	0	0	0	0
Motor Vehicle Theft	F	0	0	0	0	0	0	0	0	0	0	0
•	М	0	0	0	0	0	0	0	0	0	0	0
Arson	F M	0	0	0	0	0	0	0	0	0	0	0
Forgery & Counterfeiting	F	0	0	0	0	0	0	0	0	0	0	0
Fraud	M F	0	0	0	0	0	0	0	0	0	0	0
11200	M	0	0	0	0	0	0	0	0	0	0	0
Embezzlement	F	0	0	0	0	0	0	0	0	0	0	0
Stolen Property-Buy, Possess, Receive	M F	0	0	0	1 0	0	0	1 0	0	0	0	0
	М	0	0	0	0	0	0	0	0	0	0	0
Vandalism	F	0	0	0	0	0	0	0	0	0	0	0
Weapons-carrying, possession, etc	M F	0	0	0	0	0	0	0	0	1 0	0	0
	М	0	0	0	0	0	0	0	0	0	0	0
Prostitution & Commercialized Vice	F M	0	0	0	0	0	0	0	0	0	0	0
Other Sex Offenses	F	0	0	0	0	0	0	0	0	0	0	0
Donor Alexan Violetian	М	0	0	0	0	0	1	1	1	0	1	1
Drug Abuse Violations	F M	0	0	0	0	0	0	0	0	0	0	0
Gambling	F	0	0	0	0	0	0	0	0	0	0	0
Offenses Against Family & Children	M F	0	0	0	0	0	0	0	0	0	0	0
Offerises Against Farming & Official	M	0	0	0	0	0	0	0	2	0	2	1
Driving Under the Influence	F	0	0	0	0	0	0	0	0	0	0	0
Liquor Laws	M F	0	0	0	0	0	0	0	0	0	1 0	0
	М	0	0	0	1	0	0	1	0	1	2	0
Drunkeness	F M	0	0	0	0	0	0	0	0	0	0	0
Disorderly Conduct	F	0	0	0	0	0	0	0	0	0	0	0
,	М	0	0	0	0	0	0	0	0	0	0	0
Vagrancy	F M	0	0	0	0	0	0	0	0	0	0	0
All Other Offenses (except Traffic)	F	0	0	0	0	0	0	0	0	0	0	0
	М	0	0	0	0	0	0	0	0	0	0	0
Suspicion	F M	0	0	0	0	0	0	0	0	0	0	0
Curfew and Loitering Law Violations	F	0	0	0	0	0	0	0	0	0	0	0
Runaway	M F	0	0	0 0	0	0	0	0	0 0	0 0	0 0	0 0
,	<u> </u>											
GRAND TOTAL		0	0	0	2	0	7	9	4	2	7	4

#### Carlin PD Arrests By Offense and Age

22	23	24	25-29	30-34	35-39	40-44	45-49	50-54	55-59	60-64	over 64	Total >18	Grand Total
0	0	0	0	0	0	0	0	0	0	0	0	0	0
0	0	0	0	0	0	0	0	0	0	0	0	0	0
0	0	0	0	0	0	0	0	0	0	0	0	0	0
0	0	0	0	0	0	0	0	0	0	0	0	0	0
0	0	0	0	0	0	0	0	0	0	0	0	0	0
0	0	0 0	0	0	0	0 0	0	0	0	0	0	0	0
0	0	0 0	3	3 1	3 1	1 0	2	0	0	0	0	14 2	18 2
0	0	0	0	0	0	0	0	0	0	0	0	0	0
0	0	0	0	0	0	0	0	0	0	0	0	0	0
0	0	0	0	0	0	0	0	0	0	0	0	0	0
0	0 0	0 0	0	0	0	0	0	0	0	0	0	0	0
0	0	0 0	0	0	1	0	0	0	0	0	0	1 0	1 0
0	0	0	0	0	0	0	0	0	0	0	0	0	0
0	0	0	0	0	0	0	0	0	0	0	0	0	0
0	0	0	0	0	0	0	0	0	0	0	0	0	0
0	0	0	0	0	0	0	0	0	0	0	0	0	0
0	0	0	1 0	0	0	0	0	0	0	0	0	1 0	2
0	0	0	0	0	0	0	0	0	0	0	0	0	0
0	0	0	0	1	0	0	0	0	0	0	0	0 2	2
0	0	0	0	0	0	0	0	0	0	0	0	0	0
0	0	0	0	0	0	0	0	0	0	0	0	0	0
0	0	0	0	0	0	0	0	0	0	0	0	0	1 0
0	0	0	2	0	0	0	0	0	0	0	0	5	6
0	0	0	0	0	0	0	0	0	0	0	0	0	0
0	0	0	0	0	0	0	0	0	0	0	0	0	0
0	0	0	0	0	0	0	0	0	0	0	0	0	0
2	0	0	5 0	8 2	7	10 0	1 0	2	3	1 0	1 0	45 5	45 5
0	0	0	0	0	0	0	0	0	0	0	0	1	1
0	0	0	0	0	0	0	0	0	0	0	0	3	0 4
0	0	0	0	0	0	0	0	0	0	0	0	0 2	0 2
0	0	0	0	0	0	0	0	0	0	0	0	0	0
0	0	0	0	0	0	0	0	0	0	0	0	0	0 0
0	1	0	0	0	0	0	0	0	0	0	0	1	1
0	0	0	0	0	0	0	0	0	0	0	0	0	0
0	0	0	0	0	0	0	0	0	0	0	0	0	0
0	0	0	0	0	0	0	0	0	0	0	0	0	0
0 0	0	0 0	0	0	0	0 0	0 0						
3	1	0	11	15	15	11	3	2	3	2	1	84	93

#### **Carson City SO Arrests by Offense and Age**

OFFENSE	SEX	10 & Under	11-12	13-14	15	16	17	Total <18	18	19	20	21
Murder	M F	0	0	0	0	0	0	0	0	0	0	0
	М	0	0	0	0	0	0	0	0	0	0	0
Manslaughter by Negligence	F M	0	0	0	0	0	0	3	0	0	0	0
Forcible Rape	F	0	0	0	0	0	0	0	0	0	0	0
Robbery	M F	0	0	1 0	0	0	0	1 0	1 0	0	0	1 0
A correspond A consult	М	0	0	2	1	1	0	4	1	5	2	3
Aggravated Assault	F M	3	3	14	0 4	3	7	34	0 12	0 10	2	7
Other Assaults	F	0	2	7	8	3	3	23 13	2	3	3 5	4
Burglary	M F	0	0	4 0	3 2	0	4 0	2	3 0	1 0	1	5 1
LarcenyTheft	M F	1 1	10 0	13 10	7 4	11 7	8 2	50 24	2 1	5 1	2	5 1
Larceny men	M	0	0	0	1	1	0	2	0	2	1	0
Motor Vehicle Theft	F M	0	0	0	1	0	0	2	0	0	0	0
Arson	F	0	0	0	0	0	0	0	0	0	0	0
Forgery & Counterfeiting	M F	0	0	0	0	1 0	0	1 0	1 0	1	0	2
<u> </u>	М	0	0	0	0	1	0	1	0	0	1	1
Fraud	F M	0	0	0	0	0	0	0	1	0	1	0
Embezzlement	F	0	0	0	0	0	1	1	0	2	0	1
Stolen Property-Buy, Possess, Receive	M F	0	1 0	2	2 1	1	6 1	12 3	1 3	6 1	4 0	5 1
	М	0	0	3	2	3	3	11	1	0	1	1
Vandalism	F M	0	0	1 2	0	0	2	5	0	0	0	0
Weapons-carrying, possession, etc	F	0	0	0	0	0	0	0	0	0	1	0
Prostitution & Commercialized Vice	M F	0	0	0	0	0	0	0	0	0	0	0
Other Cov Offenses	М	0	0	0	0	0	0	0	2	0	1	1
Other Sex Offenses	F M	0	0	3	0	7	11	30	0	0 15	7	8
Drug Abuse Violations	F	0	0	3	4	0	0	7	0	3	1	2
Gambling	M F	0	0	0 0	0	0	0	0	0 1	0 0	1 0	0
Offenses Against Family & Children	М	0	0	0	1	0	0	1	2	0	1	0
Offenses Against Family & Children	F M	0	0	0	0	1	0 2	3	3	0	0	0
Driving Under the Influence	F M	0	0	0	0	0	0 5	0 17	0 13	0 12	1	0
Liquor Laws	F	0	0	0 3	4 2	8	2	7	0	12	14 1	1 0
Drunkonocc	M F	0	1	0	2	1	0	4	0	0	0	0
Drunkeness	M	0	11	3	2	2	3	21	2	0	0	3
Disorderly Conduct	F	0	0	2	1	2	0	5	0	0	0	1
Vagrancy	M F	0	0	0	0	2 0	1 0	0	2 0	1 0	1 0	1 0
All Other Offenses (except Traffic)	M	0	24	26	24	21	33 16	128	25	52	52	51
All Other Offenses (except Traffic)	F M	0	10	22 0	20 0	12	16 0	82	0	6 0	5 0	12
Suspicion	F	0	0	0	0	0	0	0 19	0	0	0	0
Curfew and Loitering Law Violations	M F	0	2 0	9 1	2	4 1	2 1	6	0	0	0	0
Runaway	M F	0	3 2	4 6	2 5	4	2 6	15 23	0	0	0	0
			_									

### **Carson City SO Arrests by Offense and Age**

22	23	24	25-29	30-34	35-39	40-44	45-49	50-54	55-59	60-64	over 64	Total >18	Grand Total
0	0	0	0	0	0	0	0	0	0	0	1 0	1 0	1 0
0	0	0	0	0	0	0	0	0	0	0	0	0	0
0	0	1	0	1	0	1	0	0	1	0	0	0 4	7
0	0	0	0	1	0	0	0	0	0	0	0	7	0
7	0	0	1	0 7	0	7	0	0	0	0	0	1 68	1 72
0	2 0	0	11 1	3	7 2	2	8 1	2 0	1 0	1 0	4 0	11	12
19 2	8	11 2	34 15	30 7	43 17	33 13	23 4	14 2	5 0	2	2	261 77	295 100
1 3	1 0	0	6	7 1	10 1	0	3	0	0	0	1 0	43 10	56 12
5	2	1	10	11	6	6	8	6	2	3	1	75	125
0	1	0	3 1	0	7	6	0	0	0	0	0	37 6	61 8
0	0	0	0	0	0	0	0	0	0	0	0	0 2	2
0	0	0	0	1	0	0	0	0	0	0	0	0	0
0	0 1	2	1	7 1	4 2	1	1	0	0	0	0	20 10	21 10
1 0	1 0	3	8 8	4 5	2	2	0	0	0	0	0	23 22	24 22
0	0	1	0	1	3	1	0	1	0	1	0	8	8
1	0	3	10	6	2	0	1	0	0	0	0	6 44	7 56
0	2	0	2	3	3	3	3	0	0	0	0	20 21	23 32
0	0	0	1	0	0	1	0	0	0	0	0	2	4
2	1 0	0	4 0	7 1	1	4 0	4	3	0	0	0	35 3	40 3
0	0	0	0	0	0	0	0	0	0	0	0	0	0
1	1	0	2	3	3	1	0	1	0	0	1	17	17
0 4	0	3	0 14	14	9	4	0	0	0	0	0	2 84	3 114
1 0	0	0	1 0	0	2	3	1 0	0	1 0	0	0	20	27 1
0	0	0	0	0	0	0	0	0	0	0	0	1	1
2 1	1 0	2	1 4	3 4	5 4	1 1	1 0	1 3	0	0	0	20 19	21 19
7	2	3	12	20	14	29	12	10	9	3	4	140 37	143 37
1	0	0	1 5	5 3	9	2	4	0	2	0	0	60	77
0	0	0 1	0	6	1 5	14	0	0 5	1 0	0	0 2	5 43	12 47
0	0	1	2	3	1	3 12	1 8	5 4	1	0	0	19 66	19 87
1	0	0	3	2	2	0	1	1	0	0	0	11	16
0	0	0	2	0	0	0	0	0	1 0	0	0	8	11 1
46	37 9	38 10	145 32	147 45	125 49	115 20	47 12	14 3	9	2	7	912 220	1040 302
0	0	0	0	0	0	0	0	0	0	0	0	0	0
0	0	0	0	0	0	0	0	0	0	0	0	0	0 19
0	0	0	0	0	0	0	0	0	0	0	0	0	6 15
0	0	0	0	0	0	0	0	0	0	0	0	0	23
122	78	86	358	382	368	299	166	82	39	15	25	2503	3072

# Churchill Co SO Arrests By Offense and Age

OFFENSE	SEX	10 & Under	11-12	13-14	15	16	17	Total <18	18	19	20	21
Murder	M F	0	0	0	0	0	0	0	0	0	0	0
	М	0	0	0	0	0	0	0	0	0	0	0
Manslaughter by Negligence	F M	0	0	0	0	0	0	0	0	0	0	0
Forcible Rape	F	0	0	0	0	0	0	0	0	0	0	0
Robbery	M F	0	0	0	0	0	0	0	0	0	0	0 0
A	М	0	3	1	0	1	0	5	1	2	0	0
Aggravated Assault	F M	0	0	0	2	1	1	6	0 2	0	3	1
Other Assaults	F	0	0	2	1	2	0	5 7	0	1	2	0
Burglary	M F	1 0	0	1 1	0 1	3	2 1	7	1 0	3 0	0	0
LarcenyTheft	M F	0	1 0	6 0	1 0	0	0	8	0	0	0 2	0
	M	0	0	1	2	0	0	3	0	0	0	0
Motor Vehicle Theft	F M	0	0	0	0	0	1 0	1	0	0	0	0
Arson	F	0	0	0	0	0	0	0	0	0	0	0
Forgery & Counterfeiting	M F	0	0	0	0	0	0	0	0 1	0	0	0
	М	0	0	0	0	0	0	0	0	0	0	0
Fraud	F M	0	0	0	0	0	0	0	0	0	0	0
Embezzlement	F	0	0	0	0	0	0	0	0	1	0	0
Stolen Property-Buy, Possess, Receive	M F	0	0	0	0	0	1 0	1 0	0	0	1 0	0 0
Manadaliana	М	0	2	4	7	2	6	21	0	0	0	0
Vandalism	F M	0	0	0	0	0	0	3	0	0	0	0
Weapons-carrying, possession, etc	F	0	0	0	0	0	0	0	0	0	0	0
Prostitution & Commercialized Vice	M F	0	0	0	0	0	0	0	0	0 0	0	0 0
Other Sex Offenses	M F	0	2	2	0 0	0	1 0	5 0	0	0	1 0	1 0
Other Sex Offerises	M	0	0	0	0	0	1	1	0	1	1	0
Drug Abuse Violations	F M	0	0	0	0	0	0	0	0	0	1 0	1
Gambling	F	0	0	0	0	0	0	0	0	0	0	0
Offenses Against Family & Children	M F	0	0	0	0	0	0	0	0	0	0	0
	М	0	0	0	0	0	0	0	1	2	1	2
Driving Under the Influence	F M	0	0	0	0	0	3	13	0	7	1 8	0
Liquor Laws	F	0	0	5	0	2	7	14	3	3	0	0
Drunkeness	M F	0	0	0	0	0	0	0	0	0	0	1 0
	М	0	0	3	0	0	1	4	0	0	0	0
Disorderly Conduct	F M	0	0	0	1	0	0	1	0	0	0	0
Vagrancy	F	0	0	0	0	0	0	0	0	0	0	0
All Other Offenses (except Traffic)	M F	1	2	3 2	2 1	6 2	2	16 9	6 2	7 0	12 4	7 5
	М	0	0	0	0	0	0	0	0	0	0	0
Suspicion	F M	0	0	0	0	0	0	0	0	0	0	0
Curfew and Loitering Law Violations	F	0	0	0	0	0	2	2	0	0	0	0
Runaway	M F	0	1 0	2 12	0 15	8 6	8	19 36	0 0	0 0	0 0	0 0
GRAND TOTAL		4	14	50	35	46	46	195	23	28	37	18

# Churchill Co SO Arrests By Offense and Age

22	23	24	25-29	30-34	35-39	40-44	45-49	50-54	55-59	60-64	over 64	Total >18	Grand Total
0	0	0	0	0	0	0	0	0	0	0	0	0	0
0	0	0	0	0	0	0	0	0	0	0	0	0	0
0	0	0	0	1	0	0	0	0	0	0	0	2	3
0	0	0	0	0	0	0	0	0	0	0	0	0	0
0	0	0	0	0	0	0	0	0	0	0	0	0	0
0	1 1	0	4 0	5 0	1 1	1 1	0	0	1 0	0	0	16 4	21 6
2	2	3	13	9	7	8	1	2	1	2	0	56	62
1	1	2	8	3	1	0	0	0	0	0	0	20 11	25 18
0	0	0	0	0	2	0	0	0	0	0	0	2	9
0	0	0	0	1	0	0	0	0	0	0	0	3	3
0	0 0	0 0	0	0	0	0	0	0	0	0	0	0	3 2
0	0	0	0	0	0	0	0	0	0	0	0	0	1 0
0	0	0	0	0	0	0	0	0	0	0	0	0	0
1	0	0	0	1	2	0	0	0	0	0	0	5	5
0	0	0	0	0	0	0	0	0	0	0	0	3	3
0	0	0	0	1	0	0	0	0	0	0	0	2	2
0	0 0	0 0	1 0	0	1 0	0	0	0	0	0	0 0	3	4 0
0	0	1	1	0	0 0	0 1	0	0	0	0	0	2 2	23 5
0	0	0	0	0	0	0	0	0	0	0	0	0	0
0	0	0	0	0	0	0	0	0	0	0	0	0	0
0	0	0	0	0	0	0	0	0	0	0	0	0 4	0
0	0 0	0	1	0	0	0	0	0	0	0	0	0	0
0	1 1	1 0	1 0	2	2	0	0	0	0	0	0	9	10 6
0	0	0	0	0	0	0	0	0	0	0	0	0	0
0	0	0	0	1	0	1	0	0	0	0	0	3	3
6	0	0	0 5	0 6	0 14	0 13	0 10	0	3	0	0	73	73
2	2	0	1	1	3	2	4	2	0	0	0	18	18
0	0	0 0	0	0	0	0	0	0	0	0	0	21 7	34 21
0	1	1	3	0	2	3	3	1	0	1	0	16	16
0	0	0	0	0	0	0	0	0	0	0	0	0	4
0	0	0	0	0	0	0	0	0	0	0	0	0	1
0	0	0	0	0	0	0	0	0	0	0	0	0	0
13 4	6 3	7 1	37 12	25 15	30 10	23 7	14 5	4 8	8 2	2	1 0	202 78	218 87
0	0 0	0	0	0	0	0	0	0	0	0	0	0	0
0	0	0	0	0	0	0	0	0	0	0	0	0	0
0	0	0	0	0	0	0	0	0	0	0	0	0	19
0	0	0	0	0	0	0	0	0	0	0	0	0	36
29	21	20	92	75	84	64	40	21	15	5	3	575	770

#### Clark Co Schools PD Arrests By Offense and Age

OFFENSE	SEX	10 & Under	11-12	13-14	15	16	17	Total <18	18	19	20	21
Murder	M F	0	0	0	0	0	0	0 0	0	0	0	0
Mulder	M	0	0	0	0	0	0	0	0	0	0	0
Manslaughter by Negligence	F	0	0	0	0	0	0	0	0	0	0	0
Forcible Rape	M F	0	0	0	0	0	0	0	0	0	0	0
	М	0	1	5	1	2	0	9	0	0	0	0
Robbery	F M	3	0	0	0	1 4	3	1 17	0	0	0	0
Aggravated Assault	F	0	3	0	0	0	0	3	0	0	0	0
Other Assaults	M F	8	62 25	129 69	48 24	51 17	34 11	332 147	13	2	2	0
Other Assaults	M	1	14	19	8	7	4	53	4	4	0	1
Burglary	F	2	1	2	1	0	0	6	0	0	0	0
LarcenyTheft	M F	2	21 3	26 8	14 5	10 3	3	76 20	1	1 0	2	0
	М	0	0	0	0	3	0	3	0	0	0	0
Motor Vehicle Theft	F M	0 2	7	11	1 2	0	0	1 23	0	0	0	0
Arson	F	0	2	4	0	0	0	23 6	0	0	0	0
5 00 1 6 33	М	0	0	0	3	1	1	5	0	0	0	0
Forgery & Counterfeiting	F M	0	0	0	0	0	0	0	0	0	0	0
Fraud	F	0	0	0	0	0	0	0	0	0	0	0
Embezzlement	M F	0	0	0	0	0	0	0 0	0	0	0	0
Linbezzienient	M	2	1	8	11	4	5	31	5	1	0	1
Stolen Property-Buy, Possess, Receive	F	0	0	10	3	4	1	18	0	0	0	0
Vandalism	M F	0	37 5	47 6	24 2	20 3	4	132 16	3	1 0	0	0
	М	4	27	35	22	19	14	121	6	6	0	0
Weapons-carrying, possession, etc	F M	0	1 0	4	4	1 0	0	13 0	0	0	0	0
Prostitution & Commercialized Vice	F	0	0	0	0	0	0	0	0	0	0	0
011 0 011	M	1	3	22	2	2	2	32	1	0	0	0
Other Sex Offenses	F M	3	0 15	95	76	71	37	0 297	15	0	0	0
Drug Abuse Violations	F	0	8	59	43	27	26	163	4	0	0	0
Gambling	M F	0	0	0	1 0	0	0	1 0	0	0	0	0
Cambing	M	0	0	0	0	0	0	0	0	0	0	0
Offenses Against Family & Children	F	0	0	0	0	0	0	0	0	0	0	0
Driving Under the Influence	M F	0	0	0	0	0	0	0	0	0	0	1 0
-	М	0	0	0	0	0	0	0	0	0	0	0
Liquor Laws	F M	0	0	0	0	0	0	0	0	0	0	0
Drunkeness	F	0	0	0	0	0	0	0	0	0	0	0
Disorderly Conduct	M	2	41	78 70	35	54	29 15	239	4	1	1	0
Disorderly Conduct	F M	0	17 0	70 7	30	28 0	15 2	160 10	38	20	9	5
Vagrancy	F	0	0	0	0	0	0	0	4	0	0	0
All Other Offenses (except Traffic)	M F	6	219 134	522 423	364 227	359 176	212 83	1,682 1,043	35 6	8	9	5 1
	М	0	0	0	0	0	0	0	0	0	0	0
Suspicion	F M	0	1	11 39	18 49	7 60	8 63	45 214	0	0	0	0
Curfew and Loitering Law Violations	F	0	3	39	13	21	19	214 65	0	0	0	0
Runaway	M F	0	0	0	0	0	0	0	0	0	0	0
-	•											
GRAND TOTAL		38	656	1,722	1,033	956	580	4,985	144	52	27	16

#### **Clark Co Schools PD Arrests By Offense and Age**

22	23	24	25-29	30-34	35-39	40-44	45-49	50-54	55-59	60-64	over 64	Total >18	Grand Total
0	0	0	0	0	0	0	0	0		0	0	0	0
0	0	0	0	0	0	0	0	0	0	0	0	0	0
0	0	0	0	0	0	0	0	0	0	0	0	0	0
0	0	0	0	0	0	0	0	0	0	0	0	0	9
0	0	0	0	0	0	0	0	0	0	0	0	0	1 19
0	0	0	2	0	0	0	0	0	0	0	0	24	5 356
0	1	1	1	1	2 4	0	1	0	0	0	0	9	156
1 0	0	0	0	1 0	2 5	1 0	0	0	0	0	0	14 5	67 11
2	0	0	0	0	2	2	1 0	1 0	0	0	0	12 3	88 23
0	0	0	0	0	0	0	0	0	0	0	0	0	3
0	0	0	0	0	0	0	0	0	0	0	0	0	23
0	0	0	0	2	0	0	0	0	0	0	0	0	6 7
0	0	0	0	0	0	0	0	0	0	0	0	0	0
0	0	0	0	2	1	0	0	0	0	0	0	3	3
0	0	0	0	2	0	3	0	1	0	0	0	6	6
1 0	0	1	0	0	1 0	0	0	0	0	0	0	10 1	41 19
0	0	0	2	0	0	0	0	0	0	0	0	6	138 17
1	0	1	2	0	2	0	0	0	0	0	0	18	139
0	0	0	0	0	0	0	0	0	0	0	0	0	16 0
0	0	0	0	0	0	0	0	0	0	0	0	0 4	36
0 2	0	0	0	0	0	0	0	0	0	0	0	0 37	334
1	0	0	1	1	0	1	0	0	0	0	0	8	171
0	0	0	0	0	0	0	0	0	0	0	0	0	0
0	0	0	0	1	0	0 2	0	1 0	0	0	0	2 2	
1 0	0	2	2	2	0	2	2	1 0	0	0	0	13 1	13 1
0	0	0	0	0	0	0	0	0	0	0	0	0	0
0	0	0	0	0	0	0	0	0	0	0	0	0	0
0	0	0	3	0	0	0 5	0	0	0	0	0	0 15	0 254
0	0	0	0	1	0	1	0	0	0	1 0	0	5 99	165 109
0	1	0	1	1	1	0	0	0	0	0	0	8	8
0	1 0	4 2	3	6 4	6 5	6 5	9	1 0	1 0	1 0	1 0	98 27	1,780 1,070
0	0	0	0	0	0 0	0	0	0	0	0	0	0 0	0 45
0	0	0	0	0	0	0	0	0	0	0	0	0	214 65
0	0	0	0	0	0	0	0	0	0	0	0	0	0
0	0	0	0	0	0	0	0	0		0	0	0	<u>0</u>
14	7	11	34	30	39	35	18	8	1	2	2	440	5,425

#### **Douglas Co SO Arrests By Offense and Age**

OFFENSE	SEX	10 & Under	11-12	13-14	15	16	17	Total <18	18	19	20	21
Murder	M F	0	0	0	0	0	0	0	0	0	0	0
Murder	M	0	0	0	0	0	0	0	0	0	0	0
Manslaughter by Negligence	F	0	0	0	0	0	0	0	0	0	0	0
Forcible Rape	M F	0	0	0	0	0	0	0	0	0	0	0
Dalahama	М	0	0	0	0	0	0	0	1	1	3	2
Robbery	F M	0	0	0	0	0	0	0 2	0	0	0	1
Aggravated Assault	F	0	0	0	0	0	0	0	0	0	0	0
Other Assaults	M F	0	4	1 2	1 5	6 1	5 4	17 13	1 4	7	3	7
	М	0	0	1	0	1	1	3	1	0	3	2
Burglary	F M	0	0	0	0	0	0	0	0	0	3	3
LarcenyTheft	F	0	0	0	0	0	0	0	1	1	1	0
Motor Vehicle Theft	M F	0	0	0	0	0	0	0 0	0	0	0	0
	М	0	0	2	0	0	1	3	1	0	0	0
Arson	F M	0	0	0	0	0	0	0	0	0	0	0
Forgery & Counterfeiting	F	0	0	0	0	0	0	0	0	0	0	0
Fraud	M F	0	0	0	0	0	0	0	0	1	0	0
riaud	M	0	0	0	0	0	0	0	0 2	0 2	1	0
Embezzlement	F	0	0	0	0	0	0	0	0	1	0	1
Stolen Property-Buy, Possess, Receive	M F	0	0	0	1	1 0	0	2 0	1 0	0	1 0	0
	М	0	0	0	0	0	0	0	0	0	0	0
Vandalism	F M	0	0	0	0	0	0	0	0	0	0	0
Weapons-carrying, possession, etc	F	0	0	0	0	0	0	0	0	0	0	0
Prostitution & Commercialized Vice	M F	0	0	0	0	0	0	0 0	0	0	0	0
1 Tostitution & Commercialized Vice	M	0	0	0	0	0	0	0	1	0	1	0
Other Sex Offenses	F M	0	0	0	0	0 14	0	0 36	0	0	0 5	0
Drug Abuse Violations	F	0	0	2	5	2	1	10	0	0	0	0
Cambling	M F	0	0	0	0	0	0	0	0	0	1	0
Gambling	M	0	0	0	0	1	0	0	0	0	0	0
Offenses Against Family & Children	F	0	0	0	0	0	0	0	0	0	0	0
Driving Under the Influence	M F	0	0	0	1	0	0	1 0	8	7 2	4 0	9
	М	0	0	1	5	2	2	10	5	10	7	0
Liquor Laws	F M	0	0	0	0	0	1 5	1 6	1	1	0	0
Drunkeness	F	0	0	0	0	0	0	0	0	0	0	0
Disorderly Conduct	M F	0	0	1 1	0	1	2	4 2	8	9	6	11
	М	0	0	0	0	0	0	0	5	5	3	3
Vagrancy	F M	0	0	0	0	0	9	0 22	0 29	0 23	30	0 41
All Other Offenses (except Traffic)	F	0	0	5	7	4	1	17	5	5	8	7
Suspicion	M F	0	0	0	0	0	0	0	0	0	0	0
Suspicion	M	0	0	0	0	1	3	4	0	0	0	0
Curfew and Loitering Law Violations	F	0	0	1	1	0	0	2	0	0	0	0
Runaway	M F	0	0	1	1 2	4 7	1 3	7 13	0	0	0	0
GRAND TOTAL		0	6	36	39	51	46	178	81	83	84	92

#### **Douglas Co SO Arrests By Offense and Age**

22	23	24	25-29	30-34	35-39	40-44	45-49	50-54	55-59	60-64	over 64	Total >18	Grand Total
0	1 0	0	0	0	0	0	0	0	0	0	0	1 0	1 0
0	0	0	0	0	0	0	0	0	0	0	0	0	0
0	0	0	0	0	0	0	0	0	0	0	0	0	0
1	0	0	2	0	0	0	0	0	0	0	0	10	10
0	0	0	1 0	0	0	0	0	0	0	0	0	1 10	1 12
0 4	0	0	0 14	1 15	0 17	0 23	0	1 5	0	0	0	2 115	2 132
1	0	1	5	2	5	6	3	4	1	0	0	35	48
0	0	1 0	3 0	1	1 2	1 0	0	0	0	0	0	13 5	16 5
1 0	1 0	0	4 0	3 2	1 3	2	1	1 0	1 0	0	0	21 11	23 11
0	0	0	3	1	2	2	0	0	0	0	0	8	8
0	0	0	0	0	0	1	0	0	0	0	0	2	5
1	0	0	1	1	2	2	2	0	0	0	0	10	10
0	0	0	1 4	7	3	0	0	0	0	0	0	6 28	6 28
0 2	1	0	0	2	1	1 0	5	0	0	0	0	11 15	11 15
0	0	0	4	0	2	1	0	0	0	0	0	9	9
0	0	2 0	5 0	2 0	0	1 0	1	0 0	0	0	0	15 1	17 1
0	0	0	0	0	0	0	0	0	0	0	0	0	0
0	1 0	0	0	0	1 0	0	0	0	0	0	0	2	2
0	0	0	0	0	0	0	0	0	0	0	0	0	0
0	0	0	0	0	0	2	0	0	0	0	0	8	0 8
0	0	0	0	0 5	0	9	0	0	0	0	0	0 47	0 83
1 0	1 0	0	1 0	2	0	0	1 0	1 0	0	0	0	7	17
0	0	0	0	0	0	0	0	0	0	0	0	0	0
0	0	0	1	1 1	1 4	0	1 0	0	0	0	0	4 5	5 5
10 2	5 1	6	22 9	22 6	26 8	39 15	36 7	17 5	10 1	6	3 0	230 57	231 57
0	0	0	2	0	0	0	0	0	0	0	1	25	35
2	3	0	1	2	3	4	3	3	1	0	0	26	32
5	0 5	7	6	5	4	6	3	2	0	2	0	11 79	11 83
0	0 5	0	0	0	1 5	0 12	1	7	1 0	0	0	64 64	8 64
1	0	0	2	0	3	4	0	1	1	0	1	15	15
38	20 5	23 1	72 28	69 21	58 19	70 11	37 7	23	15 3	8	0	559 128	581 145
0	0	0	0 0	0	0	0 0	0	0	0	0	0	0 0	
0	0	0	0	0	0	0	0	0	0	0	0	0	
0	0	0	0	0	0	0	0	0	0	0	0	0	7
82	54	50	211	188	184	222	126	80	42	17	10	1,606	

#### Elko Co SO Arrests By Offense and Age

OFFENSE	SEX	10 & Under	11-12	13-14	15	16	17	Total <18	18	19	20	21
Murder	M F	0	0	0	0	0	0	0	0	0	0	0
	М	0	0	0	0	0	0	0	0	0	0	0
Manslaughter by Negligence	F M	0	0	0	0	0	0	0	0	0	0	0
Forcible Rape	F	0	0	0	0	0	0	0	0	0	0	0
Robbery	M F	0 0	0	0	0	0	0	0	0	0	0	1
	М	0	0	0	0	0	0	0	0	0	0	0
Aggravated Assault	F M	3	0	0	0	0 2	0	5	0	0	0	3
Other Assaults	F	0	0	1	1	0	0	2	0	0	1	0
Burglary	M F	0	1 0	4 0	5 0	2 0	2	14 1	3	1 0	1 0	1
	М	0	0	0	0	1	1	2	0	0	0	0
LarcenyTheft	F M	0	0	1	0	0	0	1 2	0	0	0	0
Motor Vehicle Theft	F	0	0	0	0	1	0	1	0	0	0	0
Arson	M F	0	0	0	0	0	0	0	0	0	0	0
Alson	M	0	0	0	0	0	0	0	0	0	0	0
Forgery & Counterfeiting	F M	0	0	0	0	0	0	0	0	0	0	0
Fraud	F	0	0	0	0	0	0	0	0	0	0	0
Embandan ant	М	0	0	0	0	0	0	0	0	0	0	0
Embezzlement	F M	0	0	1	0	2	0	3	0	0	0	0
Stolen Property-Buy, Possess, Receive	F	0	0	0	0	0	0	0	0	0	0	1
Vandalism	M F	0	0	0	0	2 0	0	2 2	1	0	0	0
	М	0	0	0	1	0	1	2	0	0	0	0
Weapons-carrying, possession, etc	F M	0	0	0	0	0	0	0	0	0	0	0
Prostitution & Commercialized Vice	F	0	0	0	0	0	0	0	0	0	0	0
Other Sex Offenses	M F	0 0	0	0	0	0	0	0	0	0	0	0
	М	0	0	2	0	0	2	4	1	0	1	0
Drug Abuse Violations	F M	0	0	0	0	0	0	0	0	0	0	0
Gambling	F	0	0	0	0	0	0	0	0	0	0	0
Offenses Against Family & Children	M F	0	0	0	1 0	0	0	1 1	0	0	0	0
Chenses Against Family & Children	M	0	0	0	0	1	1	2	0	2	2	3
Driving Under the Influence	F M	0	0	0	0	0	0 2	2	5	0	0	0
Liquor Laws	F	0	0	1	1	0	0	2	0	0	0	0
Drunkeness	M F	0	0	0	0	0	0	0	1 0	0	0	0
Drunkeriess	M	0	0	0	0	0	0	0	0	0	0	0
Disorderly Conduct	F	0	0	0	0	0	0	0	0	0	0	0
Vagrancy	M F	0	0	0 0	0	0	0	0	0	0	0 0	0
	М	0	3	2	3	2	6	16	9	11	17	13
All Other Offenses (except Traffic)	F M	0	0	0	0	0	0	10	0	6	0	0
Suspicion	F	0	0	0	0	0	0	0	0	0	0	0
Curfew and Loitering Law Violations	M F	1 0	0	0	1 0	2	4	8 2	0	0	0	0
-	М	0	0	0	0	1	0	1	0	0	0	0
Runaway	F	0	0	3	0	0	0	3	0	0	0	0
GRAND TOTAL		4	4	17	17	21	26	89	23	21	26	26

<sup>\*\*</sup>Arrest Data for Wells PD is included.

#### Elko Co SO Arrests By Offense and Age

22	23	24	25-29	30-34	35-39	40-44	45-49	50-54	55-59	60-64	over 64	Total >18	Grand Total
0	0	0	0	0	0	0 0	0	0	0	0	0	0	0
0	0	0	0	0	0	0	0	0	0	0	0	0	0
0	0	0	0	0	0	0	0	0	0	0	0	0	0
0	0	0	0	0	0	0	0	0	0	0	0	2	0 2
0	0	0	0	0	0	0	0	0	0	0	0	0	0
0	0	0	0	0	0	1	0	1	0	0	0	2	2 43
0	1 0	1	9	5 5	3	5 2	1 2	3	0	2 0	0	38 13	15
1 0	0	0	0	1 0	0	0	0	0	0	0	0	8 0	22 1
0	0	0	0	0	0	0	0	0	0	0	0	0	2 2
0	0	0	0	0	0	0	0	0	0	0	0	0	2
0	0	0	0	0	0	0	0	0	0	0	0	0	0
0	0	0	0	0	0	0	0	0	0	0	0	0	0
0	0	0	0	0	0	0	0	0	0	0	0	0	0
0	0	0	0	0	0	0	0	0	0	0	0	0	0
0	0	0	0	0	0	0	0	0	0	0	0	0	0
0	0	0	0	0	0	0	0	0	0	0	0	0	3 1
0	0	0	1	0	0	0	0	0	0	0	0	2	4 2
0	0	0	0	0	0	0	1	0	0	0	0	1	3
0	0	0	0	0	0	0	0	0	0	0	0	0	0
0	0	0	0	0	0	0	0	0	0	0	0	0	0
0	0	0	0	0	0	0	0	0	0	0	0	<u>0</u>	0
0	1	0	0	0	0	0	0	0	0	0	0	1	1
0	0	0	0	0	0	0 0	0	0	0	0	0	0	0
0	0	1	3	1	2	2	0	1	1 0	0	0	11	12 4
3 0	2	3	11	13 2	5 2	10 5	12	9	2	3	1	81 18	83 18
1	0	0	0	0	1	0	0	0	0	0	0	9	11
1	0	0	0	0	0	1	0	0	0	0	0	3	3
0	0	0	0	0	0	0	0	0	0	0	0	0	0
0	0	0	0	0	0	1 0	0	0	0	0	0	1 0	1 0
0	0	0	0	0	0	0	0	0	0	0	0	0	0
17 4	12 3	12 5	40 14	34 21	29 17	29 6	22 3	8 2	8 2	2 0	1 0	264 90	280 100
0	0	0	0	0	0	0	0	0	0	0	0	0	0
0	0	0	0	0	0	0	0	0	0	0	0	0	8
0	0	0	0	0	0	0	0	0	0	0	0	0	1
0	0	0	0	0	0	0	0	0	0	0	0	0	3
30	22	22	83	83	65	64	45	25	13	7	2	557	646

#### Elko PD Arrests By Offense and Age

OFFENSE	SEX	10 & Under	11-12	13-14	15	16	17	Total <18	18	19	20	21
Murdor	M F	0	0	0	0	0	0	0	0	0	0	0
Murder	M	0	0	0	0	0	0	0	0	0	0	0
Manslaughter by Negligence	F	0	0	0	0	0	0	0	0	0	0	0
Forcible Rape	M F	0	0	0	0	0	0	0	0	0 0	0	0
	М	0	0	0	0	0	0	0	0	0	0	0
Robbery	F M	0	0	0	0	0	0	0	0 2	0	0	0
Aggravated Assault	F	0	0	0	0	0	0	0	0	0	0	0
Other Assaults	M F	0 0	0 1	0	2	5 0	1 1	8 2	1 0	3 0	3	3 2
7.0000.00	М	0	0	0	4	1	1	6	4	1	2	1
Burglary	F M	0	0	0	1 4	0	0 2	1 18	0	0	0 2	0 4
LarcenyTheft	F	0	2	9	5	1	2	19	1	1	0	0
Mater Vehicle Theft	M F	0	0	0	0	0	0	0	0	1	0	0
Motor Vehicle Theft	M M	0	0	0 2	0	0	0	1 2	0	0	0	0
Arson	F	0	0	0	0	0	0	0	0	0	0	0
Forgery & Counterfeiting	M F	0 0	0	0	0	0	0	0	0	0 0	0	0
	М	0	0	0	0	0	0	0	0	1	0	0
Fraud	F M	0	0	0	0	0	0	0	0	0	0	1 0
Embezzlement	F	0	0	0	0	0	0	0	1	1	0	0
Stolen Property-Buy, Possess, Receive	M F	0	0 0	0	1 0	0 1	0	1	2	0	0	1 0
Stolen Floperty-buy, Fossess, Receive	M	0	0	0	0	0	1	1	0	2	2	1
Vandalism	F	0	0	0	0	0	0	0	0	0	0	0
Weapons-carrying, possession, etc	M F	0	0 0	0	0	0 0	0	0	0	0	0 0	0 0
	M	0	0	0	0	0	0	0	0	0	0	0
Prostitution & Commercialized Vice	F M	0	0	0	0	0	0	0	0	0	0	0
Other Sex Offenses	F	0	0	0	0	0	0	0	0	0	0	0
Drug Abuse Violations	M F	0 0	0	0	1	2 1	3 0	6 2	1	1 1	1 0	1 0
	M	0	0	0	0	0	0	0	0	0	0	0
Gambling	F M	0	0	0	0	0	0	2	0	0	0	0
Offenses Against Family & Children	F	0	0	0	0	0	0	0	0	0	0	0
Driving Under the Influence	M F	0	0	0	0	2	1	3 0	5	3	3	2
Driving Order the influence	M	0	1	0	7	0 4	13	26	0 17	9	16	1
Liquor Laws	F	0	1	1	4	8	7	21	5	2	0	0
Drunkeness	M F	0	0 0	0	0	0 0	0	0	0	0	0	0
	М	0	1	1	0	2	1	5	3	1	0	2
Disorderly Conduct	F M	0	0	0	0	3	0	6	1	0	0 2	0 4
Vagrancy	F	0	0	0	0	0	0	0	0	1	0	1
All Other Offenses (except Traffic)	M F	0	0 0	1 0	4 0	1 4	3 0	9	11 2	10 5	13 1	16 4
The Other Orienses (except frame)	M	0	0	0	0	0	0	0	0	0	0	0
Suspicion	F	0	0	0	0	0	0	0	0	0	0	0
Curfew and Loitering Law Violations	M F	0	0	2 0	2	1 1	3 5	8 8	0	0	0 0	0 0
Runaway	M F	1 0	0	1	2 0	1	0 4	5 4	0	0	0	0
GRAND TOTAL		1	9	27	42	41	50	170	62	46	48	45

#### Elko PD Arrests By Offense and Age

22	23	24	25-29	30-34	35-39	40-44	45-49	50-54	55-59	60-64	over 64	Total >18	Grand Total
0	0	0	0	0	0	0	0	0	0	0	0	0	0
0	0	0	0	0	0	0	0	0	0	0	0	0	0
0	0	0	0	0	0	0	0	0	0	0	0	0 2	0 2
0	0	0	0	0	0	0	0	0	0	0	0	0	0
0 0	0	0	0 0	0	0	0	0	0	0	0	0	0	0
0	0	0	1	1 0	3	0	0	0	0	0	2	10 2	11 2
4	5	3	13	5	7	11	3	1	0	1	0	63	71
0	0 4	2	6	2	0	2	1 2	0	0	0	0	20 26	32
0	0	0	1	0	1	1	0	0	0	0	0	5 33	6 51
2 2	2	0	8 1	1	4	2 7	3	0	0	1 0	0	22	41
0	1 0	0	0 0	1 0	0	0	0	0	0	0	0	3	3 2
0	0	0	0	0	0	0	1	0	0	0	0	1	3
1	0	0	0	2	0	0	0	0	1	0	0	4	0 4
0	0	0	1 0	1	0	0	0	0	0	0	0	3 5	3 5
0	0	0	0	0	0	0	0	0	0	0	0	2	2
0	0	0	1 0	0	0	0	0	0	0	0	0	1 4	1 4
2	0	0	2	0	0	0	2	0	0	0	0	9	10
2	0	0	2	1	0	0	0	0	0	0	0	10	3 11
0	0	0	0	0	0	0	0	0	0	0	0	2	2 2
0	0	0	0	0	0	0	0	0	0	0	0	0	0
0	0 0	0	0 0	0	1	0	0	0	0	0	0	1 0	1 0
0	0	1	0	1 0	1	2	0	0	1 0	0	0	7 0	7 0
0	2	0	3	1	2	1	1	0	0	0	0	14	20
0	0	0	0	0	0	0	0	0	0	0	0	0	5
0	0	0	0	0	0	0	0	0	0	0	0	0	0
0	0	0	0	0	2 1	0	0	0	0	0	0	5 2	7 2
5 2	2	6 1	16 4	11 1	12 5	11 7	4	4 0	1 0	3	3	91 23	94 23
0	0	0	0	0	0	0	0	0	0	0	0	43	69
0	0	0	1	0	0	0	0	0	0	0	0	9	30
0 4	0 2	0	0 4	7	0	0 5	0 4	0 2	0	0	0	0 43	0 48
0	1	0	1	1	4	2	2	2	1	0	0	16	22
0	2 0	2	4 1	1 0	1	1 1	0	0	0	0	0	18 7	18 7
10	5	9	32	14	26	28	16	9	3	1	3	206	215
7 0	0	0	13	15 0	18	0	0	0	0	0	0	92	96
0	0	0	0	0	0	0	0	0	0	0	0	0	0 8
0	0	0	0	0	0	0	0	0	0	0	0	0	8
0	0 0	0	0	0 0	0	0	0	0 0	0	0	0 0	0	5 4
42	34	33	121	74	109	102	49	23	8	6	11	813	983

## **Esmeralda SO Arrests By Offense and Age**

OFFENSE	SEX	10 & Under	11-12	13-14	15	16	17	Total <18	18	19	20	21
Murder	M F	0	0	0	0	0	0	0	0	0	0	0
Maraci	M	0	0	0	0	0	0	0	0	0	0	0
Manslaughter by Negligence	F	0	0	0	0	0	0	0	0	0	0	0
Forcible Rape	M F	0	0	0	0	0	0	0 0	0	0	0	0
	М	0	0	0	0	0	0	0	0	0	0	0
Robbery	F M	0	0	0	0	0	0	0	0	0	0	0
Aggravated Assault	F	0	0	0	0	0	0	0	0	0	0	0
Other Assaults	M F	0	0	0	0	0 0	0	0	1 0	2	0	0
Other Assaults	M	0	0	0	0	0	0	0	0	0	0	0
Burglary	F	0	0	0	0	0	0	0	0	0	0	0
LarcenyTheft	M F	0	0	0	0	0	0	0	0	0	0	0 0
Larceny men	M	0	0	0	0	0	0	0	0	0	0	0
Motor Vehicle Theft	F	0	0	0	0	0	0	0	0	0	0	0
Arson	M F	0	0	0	0	0	0	0	0	0	0	0 0
	М	0	0	0	0	0	0	0	0	0	0	0
Forgery & Counterfeiting	F M	0	0	0	0	0	0	0	0	0	0	0
Fraud	F	0	0	0	0	0	0	0	0	0	0	0
	М	0	0	0	0	0	0	0	0	0	0	0
Embezzlement	F M	0	0	0	0	0	0	0	0	0	0	0
Stolen Property-Buy, Possess, Receive	F	0	0	0	0	0	0	0	0	0	1	0
	М	0	0	0	0	0	0	0	0	0	0	0
Vandalism	F M	0	0	0	0	0	0	0	0	0	0	0
Weapons-carrying, possession, etc	F	0	0	0	0	0	0	0	0	0	0	0
	M	0	0	0	0	0	0	0	0	0	0	0
Prostitution & Commercialized Vice	F M	0	0	0	0	0	0	0	0	0	0	0
Other Sex Offenses	F	0	0	0	0	0	0	0	0	0	0	0
Drug Ahusa Vialatiana	М	0	0	0	0	0	0	0	0	0	1	0
Drug Abuse Violations	F M	0	0	0	0	0	0	0	0	0	0	0
Gambling	F	0	0	0	0	0	0	0	0	0	0	0
Offenses Against Family & Children	M F	0	0	0	0	0 0	0	0	0	0	0	0
Offenses Against Family & Officien	M	0	0	0	0	0	0	0	0	0	0	0
Driving Under the Influence	F	0	0	0	0	0	0	0	0	0	0	0
Liquor Laws	M F	0	0	0	0	0 0	0	0 0	0	1	0	0 0
Elquoi Euwo	M	0	0	0	0	0	0	0	0	0	0	0
Drunkeness	F	0	0	0	0	0	0	0	0	0	0	0
Disorderly Conduct	M F	0	0	0	0	0 0	0	0 0	0	0	0	0 0
	М	0	0	0	0	0	0	0	0	0	0	0
Vagrancy	F M	0	0	0	0	0	0	0	0	0	0	0
All Other Offenses (except Traffic)	F	0	0	0 0	0 0	0	0	0	0	1	1 1	1
	М	0	0	0	0	0	0	0	0	0	0	0
Suspicion	F M	0	0	0	0	0	0	0	0	0	0	0
Curfew and Loitering Law Violations	F	0	0	0	0	0	0	0	0	0	0	0
-	M F	0	0	0	0	1 0	0	1	0	0	0	0
Runaway	г		U	I	U	U	0		0	U	U	U
GRAND TOTAL		0	0	1	0	1	1	3	1	4	4	4

#### **Esmeralda SO Arrests By Offense and Age**

22	23	24	25-29	30-34	35-39	40-44	45-49	50-54	55-59	60-64	over 64	Total >18	Grand Total
0	0	0	0	0	0	0	0	0	0	0	0	0	0
0	0	0	0	0	0	0	0	0	0	0	0	0	0
0	0	0	0	0	0	0	0	0	0	0	0	0	0
0	0	0	0	0	0	0	0	0	0	0	0	0	0
0	0	0	0	0	0	0	0	0	0	0	0	0	0
0	0	0	0	0	0	0	0	0	0	0	0	0	0
0 0	0	0 0	0	0 1	0	0	0	0	0	0	0	3	3
0	0	0	0	2	0	0	0	0	0	0	0	2 0	2
0	0	0	0	0	0	0	0	0	0	0	0	0	0
0	0	0	0	0	0	0	0	0	0	0	0	1	0
0	0	0	0	0	0	0	0	0	0	0	0	0	0
0	0	0	0	0	0	0	0	0	0	0	0	0	0
0	0	0	0	0	0	0	0	0	0	0	0	0	0 0
0	0 0	0 0	0	0	0	0	0	0	0	0	0	0 0	0
0	0	0	0	0	0	0	0	0	0	0	0	0	0
0	0	1	0	0	0	0	0	2	0	0	0	3	3
0	0	0	0	0	0	0	0	0	0	0	0	0	0
0	0	0	0	0	0	0	0	0	0	0	0	0	0
0	0	0	0	0	0	0	0	0	0	0	0	0	0
0 0	0	0 0	0	0	0 0	0	0	0	0	0	0	0	0
0	0	0	0	0	0	0	0	0	0	0	0	0	0
1	0	1	3	1	0	0	1	0	0	0	0	8	8
0	0	0	0	0	3	0	0	0	0	0	0	7 0	7 0
0	0	0	0	0	0	0	0	0	0	0	0	0	0
0	0	0	2	0	0	0	0	0	0	0	0	3	3
0	0	0	2	1 0	2	2 1	2	0	1 0	1	0	11 4	4
0 0	0 0	0 0	0	0	0	0	0	0	0	0	0	1 0	1 0
0	0	0	0	0	0	0	0	0	0	0	0	0	0
0	0	0	0	0	0	0	0	0	0	0	0	0	0
0	0	0	0	0	0	0	0	0	0	0	0	0	0
0	0	0	0	0	0	0	0	0	0	0	3	30	0 31
0	0	0	1	1	0	0	0	0	0	0	0	4	4
0	0	0 0	0	0	0 0	0 0	0	0 0	0	0	0	0	0 0
0	0	0	0	0	0	0	0	0	0	0	0	0	0
0	0	0	0	0	0	0	0	0	0 0	0	0	0	1 1
1	1	3	15	13	10	9	10	3	2	1	4	85	88

#### **Eureka Co SO Arrests By Offense and Age**

OFFENSE	SEX	10 & Under	11-12	13-14	15	16	17	Total <18	18	19	20	21
Murder	M F	0	0	0	0	0	0	0	0	0	0	0
Murder	M	0	0	0	0	0	0	0	0	0	0	0
Manslaughter by Negligence	F	0	0	0	0	0	0	0	0	0	0	0
Forcible Rape	M F	0	0	0	0	0	0	0	0	0	0 0	0 0
5.11	M	0	0	0	0	0	0	0	0	0	0	0
Robbery	F M	0	0	0	0	0	0	0	0	0	0	0
Aggravated Assault	F	0	0	0	0	0	0	0	0	0	0	0
Other Assaults	M F	0	0	0	1 0	0	0	1 0	0	0	0	0 0
	М	0	0	0	0	0	0	0	0	0	0	0
Burglary	F M	2	0	0	0	0	0	2	0	0	0	0
LarcenyTheft	F	0	0	0	0	0	0	0	0	0	0	0
Motor Vehicle Theft	M F	0	0	0	0	0	0	0	0	0	0	0
Motor verifice their	M	0	0	0	0	0	0	0	0	0	0	0
Arson	F	0	0	0	0	0	0	0	0	0	0	0
Forgery & Counterfeiting	M F	0	0	0	0	0	0	0	0	0	0	0
	М	0	0	0	0	0	0	0	0	0	0	0
Fraud	F M	0	0	0	0	0	0	0	0	0	0	0
Embezzlement	F	0	0	0	0	0	0	0	0	0	0	0
Stolen Property-Buy, Possess, Receive	M F	0	0	0	0	0	0	0	0	0	0	0
Stolen Property-Buy, Possess, Neceive	M	0	0	0	1	0	0	1	0	0	0	0
Vandalism	F	0	0	0	0	0	0	0	0	0	0	0
Weapons-carrying, possession, etc	M F	0	0	0	0	0	0	0	0	0	0	0
	М	0	0	0	0	0	0	0	0	0	0	0
Prostitution & Commercialized Vice	F M	0	0	0	0	0	0	0	0	0	0	0
Other Sex Offenses	F	0	0	0	0	0	0	0	0	0	0	0
Drug Abuse Violations	M F	0	0	0	0	0	0	0	0 1	0	0	0
Drug Abuse Violations	M	0	0	0	0	0	0	0	0	0	0	0
Gambling	F	0	0	0	0	0	0	0	0	0	0	0
Offenses Against Family & Children	M F	0	0	0	0	0	0	0	0	0	0 0	0 0
5	М	0	0	0	0	0	0	0	0	0	0	0
Driving Under the Influence	F M	0	0	0	0	0	0	0	0	0	0	0
Liquor Laws	F	0	0	0	0	0	0	0	0	0	0	0
Drunkeness	M F	0	0	0	0	0	0	0	0	0	1 0	0
Diametrico de la constanta de	M	0	0	0	0	0	0	0	0	0	0	0
Disorderly Conduct	F M	0	0	0	0	0	0	0	0	0	0	0
Vagrancy	F	0	0	0	0	0	0	0	0	0	0	0
All Other Offenses ( Tft)->	М	0	0	0	0	0	0	0	0	0	2	0
All Other Offenses (except Traffic)	F M	0	0	0	0	0	0	0	0	0	0	0
Suspicion	F	0	0	0	0	0	0	0	0	0	0	0
Curfew and Loitering Law Violations	M F	0	0	0	0	0	0	0	0	0	0	0
-	М	0	0	0	0	0	0	0 5	0	0	0	0
Runaway	F	0	1	1	2	1	0		0	0	0	0
GRAND TOTAL		2	1	1	4	1	0	9	1	0	4	0

#### **Eureka Co SO Arrests By Offense and Age**

22	23	24	25-29	30-34	35-39	40-44	45-49	50-54	55-59	60-64	over 64	Total >18	Grand Total
0	0	0	0	0	0	0	0	0	0	0	0	0	0
0	0	0	0	0	0	0	0	0	0	0	0	0	0
0	0	0	0	0	0	0	0	0	0	0	0	0	0
0	0	0	0	0	0	0	0	0	0	0	0	0	0
0	0	0	0	0	0	0	0	0	0	0	0	0 4	0 4
0	0	0	1	0	0	0	0	0	0	0	1	2	2
0	0	0	0	0	0	2	1	0	0	0	0	3	3
0	0 0	0 0	0	0	1 1	0	0	0	0	0	0	1 1	1 1
0	0	0	1 0	0	0	1	0	0	0	0	0	2 0	4 0
0	0	0	0	1	0	0	0	0	0	0	0	1	1
0	0	0	0	0	0	0	0	0	0	0	0	1	1
0	0	0	0	0	0	0	0	0	0	0	0	0	0
0	0	0	1 0	0	0	0	0	0	0	0	0	1 0	1 0
0	0	0	0	0	0	0	0	0	0	0	0	0	0
0	0	0 0	0	0	0	0 0	0	0	0	0	0	0	0
0	0	0	0	0	0	0	0	0	0	0	0	0	0
0	0	0	0	0	0	0	0	0	0	0	0	0	1 0
0	0	0	0	0	0	0	0	0	0	0	0	0	0
0	0	0	0	0	0	0	0	0	0	0	0	0	0
0	0	0	0	0	0	0	0	0	0	0	0	0	0
0	0	0	0	0	0	0	0	0	0	0	0	0	0
0	0	0	1	0	0	0	0	0	0	0	0	1 2	1 2
0	0	0	0	0	0	0	0	0	0	0	0	0	0
0	0	0	0	1	0	0	0	0	0	0	0	1 0	1 0
0	0	0	1	1	1	1	0	0	2	0	1	7	7
0	0	0	0	0	0	0	0	0	0	0	0	0	0
0	0	0	0	0	0	0	0	0	0	0	0	0	0
0	0	0	0	0	0	0	0	0	0	0	0	0	0
0	0	0	0	0	0	0	0	0	0	0	0	0	0
0	0 0	0 0	0	0	0	0	0	0	0	0	0	0 0	0
0	0	0	1 0	2	2	0	1	0	0	0	0	8 1	8
0	0	0	0	0	0	0	0	0	0	0	0	0	0
0	0	0	0	0	0	0	0	0	0	0	0	0	0
0	0	0	0	0	0	0	0	0	0	0	0	0	0
0	0	0	0	0	0	0	0	0	0	0	0	0	5
0	0	1	9	6	6	7	2	0	2	0	3	41	50

#### Fallon PD Arrests By Offense and Age

OFFENSE	SEX	10 & Under	11-12	13-14	15	16	17	Total <18	18	19	20	21
Murdor	М	0	0	0	0	0	0	0	0	0	0	0
Murder	F M	0	0	0	0	0	0	0	0	0	0	0
Manslaughter by Negligence	F	0	0	0	0	0	0	0	0	0	0	0
Forcible Rape	M F	0	0	0	0	0	0	0	0 0	0 0	0	0
·	М	0	0	0	0	0	0	0	0	0	0	0
Robbery	F M	0	0	0	0	0	0	1	0	2	0	0
Aggravated Assault	F	0	0	0	0	0	1	1	0	0	0	0
Other Assaults	M F	0 0	0 2	1 0	0	1 0	1 0	3 2	0	2	1 0	0
ouror riosauno	M	0	0	1	0	3	1	5	0	2	0	0
Burglary	F M	0	0	3	0	0 4	0 4	1 12	0 5	0	0 5	0
LarcenyTheft	F	0	0	0	1	2	1	4	0	1	1	0
	M	0	0	1	0	0	0	1	0	0	0	0
Motor Vehicle Theft	F M	0	0	0	0	0	0	0	0	0	0	0
Arson	F	0	0	0	0	0	0	0	0	0	0	0
Forgery & Counterfeiting	M F	0 0	0	0	0	0	0	0	0 0	0 0	0	0
rorgery & counterretuing	M	0	0	0	0	0	0	0	1	0	1	2
Fraud	F M	0	0	0	0	0	0	0	0	0	0	0
Embezzlement	F	0	0	0	0	0	0	0	0	0	0	0
Otalan Baranda Bara Baranda	М	0	0	0	0	0	0	0	0	0	1	1
Stolen Property-Buy, Possess, Receive	F M	0	0	0 2	0	0	0	3	0	0	0	0
Vandalism	F	0	0	1	0	0	0	1	0	0	0	0
Weapons-carrying, possession, etc	M F	0	0	0	1 0	2 0	1 0	4 0	0 0	0 0	0	1 0
meapone carrying, peccession, ciem	M	0	0	0	0	0	0	0	0	0	0	0
Prostitution & Commercialized Vice	F M	0	0	0	0	0	0	0	0	0	0	0
Other Sex Offenses	F	0	0	0	0	0	0	0	0	0	0	0
Drug Abusa Vialations	М	0	5	4	2	2	0	13	2	0	0	2
Drug Abuse Violations	F M	0	0	0	0	0	0	0	0	0	0	0
Gambling	F	0	0	0	0	0	0	0	0	0	0	0
Offenses Against Family & Children	M F	0	0	0	0	0	0	0	0 0	0 0	1 0	0 0
-	М	0	0	0	0	0	0	0	0	0	1	2
Driving Under the Influence	F M	0	3	0 8	0 2	2	7	22	6	0 12	0	0
Liquor Laws	F	0	0	7	1	3	5	16	3	2	0	0
Drunkeness	M F	0	0	0	0	0	0	0	0	0	0	0
Didikeriess	M	0	0	0	0	1	0	1	0	1	0	0
Disorderly Conduct	F	0	0	0	0	0	0	0	0	0	0	0
Vagrancy	M F	0	0	1 0	0	1 0	0	2 0	0	2 0	0 0	0 0
	М	0	0	3	2	1	1	7	0	0	1	1
All Other Offenses (except Traffic)	F M	0	0	0	0	0	0	0	0	0	0	0
Suspicion	F	0	0	0	0	0	0	0	0	0	0	0
Curfew and Loitering Law Violations	M F	0	0	0	0	0	0	0	0	0	0	0
Carrew and Lonconing Law Violations	M	0	1	1	0	2	0	4	0	0	0	0
Runaway	F	0	0	3	2	2	0	7	0	0	0	0
GRAND TOTAL		0	11	39	13	26	23	112	26	28	24	11

#### Fallon PD Arrests By Offense and Age

22	23	24	25-29	30-34	35-39	40-44	45-49	50-54	55-59	60-64	over 64	Total >18	Grand Total
0	0	0	0	0	0	0	0	0	0	0	0	0	0
0	0	0	0	0	0	0	0	0	0	0	0	0	0
0	0	0	0	0	1	0	0	0	0	0	0	1	1
0	0	0	0	0	0	0	1	0	0	0	0	1	0
0	0	0	0	0	0	1 2	0	0	0	0	0	1 19	3 20
3	0	0	0	2	2	1	0	0	0	0	0	8	9
3 1	1 0	0	5 1	1 2	5 2	4 2	1 0	0	3	1	0	27 11	30 13
1 0	1 0	1	1 0	0	1 0	5 0	2	0	0	0	0	14	19 4
1 0	3	0	1 0	5 2	1 3	6 0	2	0	0	0	1	34 9	46 13
0	0	0	0	0	0	0	0	0	0	0	0	0	1
0	0	0	0	0	0	0	0	0	0	0	0	0	0
0	0	0	0	0	0	0	0	0	0	0	0	0	0
0	0	0	1	0	0	0	0	0	0	0	0	1 18	1 18
0	0	1	2	4	3	3	2	2	3	0	0	22	22
0	2 0	0	1 0	1 0	0 0	2	0	0	0	0	0 1	7	7
0	1 0	2	0	0	1	2 1	1 0	0	0	0	0	9	9
0	0	0	0	1 0	2	0	1 0	0	0	0	0	5 0	8
0	1	0	1	0	1	0	1	0	0	0	0	5	9
0	0	0	0	0	0	0	0	0	0	0	0	0	0
0	0	0	0	0	0	0	0	0	0	0	0	0	3
0	0	0	0	0	0	0	0	0	0	0	0	0 20	0
0	0	0	2	3 2	1	2	4 1	0	0	0	1 0	10	33 10
0	0 0	0	0	0	0	0	0	0	0	0	0	0 0	0
0	0	0	0	0	0 1	0	0	0	0	0	0	1 2	1 2
1	1	1	8	5	5	7	3	7	3	0	0	44	44
0	0	0	2	0	1	1	0	0	0	0	3	33	55
0	0	0	0	0	0	0	0	0	0	0	0	6 0	22
0	0	0	0	0	0	0	0	0	0	0	0	0 10	0 11
0	0	0	0	0	0	0	0	0	0	0	0	0	0
0	0	0	0	0	0	0	0	0	0	0	0	0	4 0
0	0 1	3	2	0 1	3 1	5 3	2 0	1 0	0	0	0	18 10	25 10
0	0	0	0	0	0	0	0	0	0	0	0	0	0
0	0	0	0	0	0	0	0	0	0	0	0	0	0
0	0	0	0	0	0	0	0	0	0	0	0	0	0 4
0	0	0	0	0	0	0	0	0	0	0	0	0	7
12	11	11	41	40	47	53	26	17	10	1	7	365	477

# Henderson PD Arrests By Offense and Age

OFFENSE	SEX	10 & Under	11-12	13-14	15	16	17	Total <18	18	19	20	21
Murder	M F	0	0	0	0	0	1 0	1 0	1 0	0	0	1 0
	М	0	0	0	0	0	0	0	0	1	0	0
Manslaughter by Negligence	F M	0	0	0	0	0	0	3	0	0	0	0
Forcible Rape	F	0	0	0	0	0	0	0	0	0	0	0
Robbery	M F	0 0	0	0	1 0	2 0	5 0	8	3 0	2	3 0	1 0
	М	0	0	1	0	2	7	10	2	2	3	2
Aggravated Assault	F M	0 4	0 15	1 24	26	28	18	115	0 20	17	21	21
Other Assaults	F	0	4	21	16	26	22	89	6	6	8	10
Burglary	M F	0 0	0	5 0	10 0	10 2	9	34 2	14 2	13 2	8 2	8 2
Dargiary	M	0	8	28	21	23	12	92	24	17	11	6
LarcenyTheft	F M	0	8	31 7	20 10	20 15	21 7	100 41	18 5	13	9	6
Motor Vehicle Theft	F	0	1	0	10	2	1	5	0	0	0	1
Aroon	M F	2	11	12	0	0	0	25	1	0	0	0
Arson	M	0	0	0	0	0	0	0	0	0	0	0
Forgery & Counterfeiting	F	0	0	0	0	1	0	1	1	0	0	1
Fraud	M F	0 0	0	1 0	0	1 1	2	4 2	3 1	8	5 0	3 1
	М	0	0	0	0	0	0	0	0	1	0	0
Embezzlement	F M	0	0	3	0	0	2	5	1	0	0 4	0
Stolen Property-Buy, Possess, Receive	F	0	0	0	1	0	0	1	0	0	0	0
Vandalism	M F	1 0	1 1	9 1	5 1	10 0	7 0	33 3	2	7 0	0	1 0
valiualistii	M	0	0	5	5	4	4	18	12	2	8	3
Weapons-carrying, possession, etc	F	0	0	1	0	0	0	1	1	0	0	0
Prostitution & Commercialized Vice	M F	0	0 0	0 0	0	0 0	0	0	0	0	0 0	0 0
21. 2. 24	M	2	2	1	2	1	1	9	1	0	2	0
Other Sex Offenses	F M	0	0	0	10	23	1 29	64	0 34	0 29	31	31
Drug Abuse Violations	F	0	0	1	2	3	4	10	3	4	6	4
Gambling	M F	0	0	0	0	0	0	0	0	0	0	0
	M	0	0	1	0	0	0	1	11	7	4	3
Offenses Against Family & Children	F M	0	0	0	0	0	0	9	0 14	3 15	0 12	18
Driving Under the Influence	F	0	0	0	0	0	1	1	2	2	1	2
Liquor Lawa	M F	0	0	4	5	9	13	31	14	11	11	6
Liquor Laws	M	0	0	0	0	9	0	15 0	5	0	0	0
Drunkeness	F	0	0	0	0	0	0	0	0	0	0	0
Disorderly Conduct	M F	0	0 1	3 1	4 2	8 1	10 0	25 5	8 1	9 2	7 0	5 0
	М	0	0	1	0	2	2	5	14	16	8	18
Vagrancy	F M	0	7	1 15	26	0 29	23	100	2 62	2 81	5 73	5 87
All Other Offenses (except Traffic)	F	0	1	3	2	4	4	14	7	10	17	15
Suspicion	M F	0	0 0	0 0	0	0 0	0	0	0	0	0	0
σασρισίοι	M	0	5	16	19	36	30	106	0	0	0	0
Curfew and Loitering Law Violations	F	0	1	5	7	11	5	29	0	0	0	0
Runaway	M F	2 2	10 9	32 87	50 59	49 88	39 61	182 306	0 0	0 0	0 0	0 0
GRAND TOTAL		13	87	325	309	423	358	1515	299	293	267	266

# Henderson PD Arrests By Offense and Age

22	23	24	25-29	30-34	35-39	40-44	45-49	50-54	55-59	60-64	over 64	Total >18	Grand Total
0	2 0	0	0	0	0	0	0	0	0	0	0	4	5 1
0	0	0	0	0	0	0	0	0	0	0	0	1	1
0	0	0	0	0	0 4	1	0	2	0	0	1	13	0 16
0	0	0	0	<u>0</u>	0	0	0	0	0	0	0	0 27	0 35
0	3 0	0	5 0	2	2 0	2	0	1 0	0	0	0	2	2
3 1	1 0	0	12 1	7 2	6	8 2	3	1	2 2	0	2	54 13	64 19
21	17	31	98	75	82	83	42	27	8	3	4	570	685
<u>11</u>	8	13	30 24	28 18	45 17	21 14	15 10	6 3	1	0	6	216 151	305 185
0 4	6	1 4	7 28	5 33	32	8 25	0 15	0 14	2	0	1 3	41 229	43 321
3	5	4	15	17	28	19	14	4	5	2	4	166	266
6	5 0	2	11 3	3	4 0	5 0	2	3	1 0	1 0	0	59 9	100 14
2	0	0	0	0	1	0	0	0	0	0	0	4	29
0	0 2	2	0 2	3	2	7	0	0	0	0	0	20	20
3	1 3	1 4	3 19	12	2 22	8 16	0	0	0	0	0	23 117	24 121
1	1	0	7	6	6	3	3	0	0	0	0	29	31
0	0	0	0	1	0	1 0	0	0 1	0	0	0	3 3	3 4
1	0	4	2	6	3	2	0	0	0	0	0	26	31
2	0	2	0	5	3 5	2	0	0	0	0	0	9 28	10 61
1 2	0	0	0	1	0	0	0	0	0 4	0	0	92	5 110
0	8	0	12 1	13 1	15 1	0	0	0	0	0	0	4	5
0	0	0	0	1	0	0	0	1	0	0	0	2 0	2
0	1	0	5	8	4	7	2	4	2	1	2	39	48
27	0 16	15	0 65	0 64	34	30	12	7	0	1	0	396	460
6	5 0	9	16 0	23	21 0	20	11 0	2	1 0	0	0	131	141 0
0	0	0	0	0	0	0	0	0	0	0	0	1	1
1 0	0	1 1	7 1	9 5	3	6 3	3	0	0	1 0	0	56 19	57 19
21	11	8	61	60	60	66	41	30	18	6	12	453	462
2 2	5 6	3	16 17	13	14 11	21 16	11	19 7	7	5	0	130 143	131 174
1 0	1 0	0	3	7	8	0	9	0	6	2	3	60	75 0
0	0	0	0	0	0	0	0	0	0	0	0	0	0
9	2 2	3 2	18 3	8	13 2	15 4	5 4	5 0	0	1 0	3	111 21	136 26
17	22	16	50	48	55	35	18	10	2	0	1	330	335
2 75	1 58	3 57	15 224	15 220	17 195	13 165	5 119	67	17	11	9	94 1520	96 1620
18	14	17	64	64	73	54	20	3	5	0	2	383	397
0	0 0	0	0	0 0	0	0	0	0 0	0	0	0 0	0	0
0	0	0	0	0	0	0	0	0	0	0	0	0	106 29
0 0	0 0	0	0	0	0	0	0	0 0	0 0	0	0	0	182 306
255	221	220	845	821	799	691	397	232	104	38	59	5807	7322

#### **Humboldt Co SO Arrests By Offense and Age**

OFFENSE	SEX	10 & Under	11-12	13-14	15	16	17	Total <18	18	19	20	21
Mundon	M F	0	0	0	0	0	0	0	0	0	0	0
Murder	M	0	0	0	0	0	0	0	0	0	0	0
Manslaughter by Negligence	F	0	0	0	0	0	0	0	0	0	0	0
Forcible Rape	M F	0	0	0	0	0	0	0	0	0	0	0
·	М	0	0	0	0	0	0	0	0	0	0	0
Robbery	F M	0	0	0	0	0	0	0	0	0	0	0
Aggravated Assault	F	0	0	0	0	0	0	0	0	0	0	1
Other Assoults	М	0	0	0	0	1	0	1	0	0	0	1
Other Assaults	F M	0	0	0	0	0	0	0	0	0	0	0
Burglary	F	0	0	0	0	0	0	0	0	0	0	0
LarcenyTheft	M F	0	0	3	0	1 0	0	4 0	0 0	0	0	0 0
Zaroony more	M	0	0	2	0	0	0	2	0	0	0	0
Motor Vehicle Theft	F	0	0	0	0	0	0	0	0	0	0	0
Arson	M F	0	0	0	0	0	0	0	0 0	0	0	0 0
	М	0	0	0	0	0	0	0	0	0	0	0
Forgery & Counterfeiting	F M	0	0	0	0	0	0	0	0	0	0	0
Fraud	F	0	0	0	0	0	0	0	0	0	0	0
Embandan aut	M F	0	0	0	0	0	0	0	0	0	0	0
Embezzlement	M	0	0	0	0	0	0 2	2	0	0	0	0
Stolen Property-Buy, Possess, Receive	F	0	0	0	0	0	0	0	0	0	0	0
Vandalism	M F	0	0	0	0	0	0	0	0 1	0	0	0 0
variation	M	0	0	0	0	0	0	0	0	0	0	0
Weapons-carrying, possession, etc	F	0	0	0	0	0	0	0	0	0	0	0
Prostitution & Commercialized Vice	M F	0	0	0	0	0	0	0	0 0	0	0	0 0
	М	0	0	0	0	0	0	0	0	0	0	0
Other Sex Offenses	F M	0	0	0	3	2	0	0	0	0	0	0 4
Drug Abuse Violations	F	0	0	0	0	0	0	0	0	0	0	0
Gambling	M F	0	0	0	0	0	0	0	0	0	0	0
Gambing	M	0	0	0	0	0	0	0	1	0	0	0
Offenses Against Family & Children	F	0	0	0	0	0	0	0	0	0	0	0
Driving Under the Influence	M F	0	0	0	0	0	0	0	0	2 1	3 0	0 0
	М	0	0	0	0	0	1	1	1	3	2	1
Liquor Laws	F M	0	0	0	0	0	0	1 0	1	1 0	0	0
Drunkeness	F	0	0	0	0	0	0	0	0	0	0	0
5: 110 11	M	0	0	0	0	0	0	0	0	0	0	0
Disorderly Conduct	F M	0	0	0	0	0	0	0	0	0	0	0
Vagrancy	F	0	0	0	0	0	0	0	0	0	0	0
All Other Offenses (except Traffic)	M F	0	0	0	1	1 1	3	5 3	4 0	4 1	4 2	0 0
The Strict Stronges (except Haille)	M	0	0	0	0	0	0	0	0	0	0	0
Suspicion	F	0	0	0	0	0	0	0	0	0	0	0
Curfew and Loitering Law Violations	M F	0	0	2	2	1 0	0	5 1	0 0	0	0	0 0
-	М	0	0	0	0	0	0	0	0	0	0	0
Runaway	F	0	0	3	1	0	5	9	0	0	0	0
GRAND TOTAL		0	0	11	8	7	14	40	11	14	17	8

## **Humboldt Co SO Arrests By Offense and Age**

22	23	24	25-29	30-34	35-39	40-44	45-49	50-54	55-59	60-64	over 64	Total >18	Grand Total
0	0	0	0	0	0	0	0	0	0	0	0	0	0
0	0	0	0	0	0	0	0	0	0	0	0	0	0
0	0	0	0	0	0	0	0	0	0	0	0	0	0
0	0	0	0	0	0	0	0	0	0	0	0	0	0
0	0	0	0	0	0	0	0	0	0	0	0	0 3	0 3
0	0	0	0	1	0	0	0	0	0	0	0	2	2
1 0	0 2	1 0	1 1	1 0	0 0	2 2	1 1	0 0	1 0	0	1 0	10 6	11 6
0	0 0	0 0	0	0	0	0	0	0	1 0	0	0	1 0	1 0
1 0	0	1	0	0	0	0	0	0	0	0	0	2	6 0
0	0	0	1	0	0	1	0	0	0	0	0	2	4
0	0	0	0	0	0	0	0	0	0	0	0	0	0
0	0	0	0	0	0	0	0	0	0	0	0	0	0
0	0	0	0	0	0	0	0	0	0	0	0	0	0
0	0	0	0	0	0	1	0	0	0	0	0	1	1
0 0	0 0	0 0	0 1	0	0	0	0	0	0	0	0	0	0
0	0	0	0	0	0	0	0	0	0	0	0	3 0	5 0
0	0	0	0	0	0	0	0	0	0	0	0	0	0
0	0	0	0	0	0	0	0	0	0	0	0	0	0
0	0	0	0	0	0	0	0	0	0	0	0	0	0
0	0	0	0	0	0	0	0	0	0	0	0	0	0
0	0	0	0	0	0	0	0	0	0	0	0	0	0
1 0	2	1 0	2	2	1 0	3 0	1 0	0	0	0	0	22 1	28 1
0 0	0 0	0 0	0	0	0	0	0	0	0	0	0	0	0
0	0	0	1	1	1 0	0	0	0	1 0	0	1 0	6 2	6 2
2	2	1	9	8	5	7	5	3	1	1	0	49	49
0	0	0	0	0	1	0	0	0	0	0	0	11 8	11
1 0	0	0	1 0	0	1	0	0	0	0	0	0	5 3	6
0	0	0	0	0	0	0	0	0	0	0	0	0	0
0	0	0	0	0	0	0	0	0	0	0	0	1	1
0 0	0 0	0 0	0	0	0	0	0	0	0	0	0	0	0
1 0	0	0	5 1	3 2	1	2	1 0	0	0	0	0	25 12	30 15
0	0	0	0	0	0	0	0	0	0	0	0	0	0
0	0	0	0	0	0	0	0	0	0	0	0	0	5
0 0	0	0	0	0	0	0	0	0	0	0	0	0	1 0
0	0	0	0	0	0	0	0	0	0	0	0	0	9
8	8	4	25	21	15	25	11	3	4	1	4	179	219

#### **Lander Co SO Arrests By Offense and Age**

OFFENSE	SEX	10 & Under	11-12	13-14	15	16	17	Total <18	18	19	20	21
Murder	M F	0	0	0	0	0	0	0	0	0	0	0
Manalaughtar by Nagliganae	M F	0	0	0	0	0	0	0	0	0	0	0
Manslaughter by Negligence	M	0	0	0	0	0	0	0	0	0	0	0
Forcible Rape	F M	0	0	0	0	0	0	0	0	0	0	0
Robbery	F	0	0	0	0	0	0	0	0	0	0	0
Aggravated Assault	M F	0	0	0	0	1 0	0	1 0	0	0	0 0	0 0
Other Assaults	M F	0	0	0	0	0	0	0	0	0	0	0
Other Assaults	M	0	0	1	0	0	0	1	0	0	0	0
Burglary	F M	0	0	0	0	0	0	0	0	0	0	0
LarcenyTheft	F	0	0	0	0	0	0	0	0	0	0	0
Motor Vehicle Theft	M F	0	0	0	0	0	0	0	0	0	0	1 0
A	М	0	0	0	0	0	0	0	0	0	0	0
Arson	F M	0	0	0	0	0	0	0	0	0	0	0
Forgery & Counterfeiting	F M	0	0	0	0	0	0	0	0	0	0	0
Fraud	F	0	0	0	0	0	0	0	0	0	0	0
Embezzlement	M F	0	0	0	0	0 0	0	0	0	0	0	0
	М	0	0	0	0	0	0	0	0	0	0	0
Stolen Property-Buy, Possess, Receive	F M	0	0	0	0	0	0	0	0	0	0	0
Vandalism	F	0	0	0	0	0	0	0	0	0	0	0
Weapons-carrying, possession, etc	M F	0 0	0	0	0	0	0	0	0	0	0	0 0
	M	0	0	0	0	0	0	0	0	0	0	0
Prostitution & Commercialized Vice	F M	0	0	0	0	0	0	0	0	0	0	0
Other Sex Offenses	F	0	0	0	0	0	0	0	0	0	0	0
Drug Abuse Violations	M F	0	0	0	0	0	0	0	0	1 1	1 0	0
Gambling	M F	0	0	0	0	0	0	0	0	0	0	0
	M	0	0	0	0	0	0	0	0	0	1	0
Offenses Against Family & Children	F M	0	0	0	0	0	0	0 2	0	0	0	0
Driving Under the Influence	F	0	0	0	0	0	0	0	0	1	0	0
Liquor Laws	M F	0	1 0	1 0	0	2 0	3 2	7 2	1 1	5 1	3 0	1 0
	М	0	0	0	0	0	0	0	0	0	0	0
Drunkeness	F M	0	0	0	0	0	0	0	0	0	0	0
Disorderly Conduct	F	0	0	0	0	0	0	0	0	0	0	0
Vagrancy	M F	0	0	0	0	0	0	0	0	0	0	0
All Other Offenses (except Traffic)	M F	0	0	2	0	0	0	2	0	1	0	0
	М	0	0	0	0	0	0	0	0	0	0	1
Suspicion	F M	0	0	0	0	0	0	0	0	0	0	0
Curfew and Loitering Law Violations	F	0	0	0	0	0	0	0	0	0	0	0
Runaway	M F	0	0 0	0 0	0	1 1	0	1 1	0 0	0 0	0 0	0 0
GRAND TOTAL		0	1	4	0	7	6	18	4	10	6	4

## **Lander Co SO Arrests By Offense and Age**

22	23	24	25-29	30-34	35-39	40-44	45-49	50-54	55-59	60-64	over 64	Total >18	Grand Total
0	0	0	0	0	0	0	0	0	0	0	0	0	0
0	0	0	0	0	0	0	0	0	0	0	0	0	0
0	0	0	0	0	0	0	0	0	0	0	0	0	0
0	0	0	0	0	0	0	0	0	0	0	0	0	0
0	0	0	0	0	0	0	0	0	0	0	0	0 3	0 4
0	0	0	0	0	0	0	0	0	0	0	0	0	0
0	0 0	0 0	2 1	1 0	4 1	2 0	0	1 0	0	0	0 0	10 4	10 4
0	0 0	0	0	2 0	0	0	0	0	0	0	0	2 0	3
1 0	0	0	0	0	1	0	0	0	0	0	0	2	2 0
0	0	0	0	0	0	0	0	0	0	0	0	1	1
0	0	0	0	0	0	0	0	0	0	0	0	0	0
0	0	0	0	0	0	0	0	0	0	0	0	0	0
0	0	0	0	0	1 0	0	0	0	0	0	0	1 2	1 2
0	0	0	0	0	0	0	0	0	0	0	0	0	0
0 0	0 0	0	0 0	0	0	0	0	0	0	0	0	0	0
0	1 0	0	0	0	0	0	0	0	0	0	0	1 0	1 0
0	0	0	0	1	0	0	0	0	0	0	0	1	1
0	0	0	0	0	0	0	0	0	0	0	0	0	0
0	0	0	0	0	0	0	0	0	0	0	0	0	0
0	0	0	0	0	0	0	0	0	0	0	0	0	0
0	0	0	0	0	0	0	0	0	0	0	0	0	0
1 0	0	0	0	2	0	0	0	0	0	0	0	5 2	5 2
0 0	0 0	0	0	0	0	0	0	0	0	0	0	0	0
0	0	1	2	0	0	0	0	0	0	0	0	4 0	4 0
1	0	0	2	4	3	3	3	1	1	0	0	19	21
0	0	0	1	2	0	0	0	0	0	1	0	14	6 21
0 0	0	0	0	0	0	0	0	0	0	0	0	0	0
0	0	0	0	0	0	0	0	0	0	0	0	0	0
0	0	0	0	0	0	1	0	0	0	0	0	1	1
0	0	0	0	0	0	0	0	0	0	0	0	0	0
0	0	4	5 2	3	3	0	2	0	0	0	0	18 5	20 5
0	1 1	0	1 0	1 0	0	1 0	0	0	0	0	0	5 2	5 2
0	0	0	0	0	0	0	0	0	0	0	0	0	1
0	0	0	0	0	0	0	0	0	0	0	0	0	1
0	0	0	0	0	0	0	0	0	0	0	0	0	1
4	6	5	19	17	14	9	7	4	1	2	0	112	130

#### Las Vegas Metro PD Arrests By Offense and Age

OFFENSE	SEX	10 & Under	11-12	13-14	15	16	17	Total <18	18	19	20	21
Murder	M F	0	0	0	0 1	3	2 0	5 1	0	5 0	7 0	4 2
	М	0	0	0	0	0	0	0	0	0	0	1
Manslaughter by Negligence	F M	0	0	<u> </u>	0	0	0 4	9	0	0	0 5	0
Forcible Rape	F	0	0	0	0	0	0	0	0	0	0	0
	М	0	6	29	29	43	65	172	59	75	40	27
Robbery	F M	0	0	18	13	6 21	34	90	21	6 19	5 26	32
Aggravated Assault	F	0	1	3	3	2	10	19	4	12	3	5
	М	4	58	103	102	133	269	669	186	287	236	296
Other Assaults	F M	0	8 16	55 69	65 63	82 57	121 87	332 292	68 116	88 91	104 81	79 108
Burglary	F	0	10	5	5	4	10	25	40	36	35	32
	М	11	121	319	214	242	331	1238	133	208	166	142
LarcenyTheft	F M	0	71	252 31	151 78	165 81	229 133	872 326	44 85	112 83	90 54	61 70
Motor Vehicle Theft	F	0	0	12	12	20	10	54	11	16	19	23
	М	0	1	1	2	0	1	5	0	2	0	0
Arson	F M	0	0	0	0	0	0	0	0	0 2	0 5	0
Forgery & Counterfeiting	M F	0	0	0	0	1	0	1	1	1	5 6	3
	М	0	4	5	4	7	15	35	6	13	25	29
Fraud	F	0	0	0	1	1	4	6	2	23	10	27
Embezzlement	M F	0 0	0	0	0	1 0	5 0	6	2	7 8	5 5	8 6
	М	0	3	1	5	11	9	29	25	27	39	25
Stolen Property-Buy, Possess, Receive	F	0	0	1	0	0	1	2	5	7	15	9
Vandalism	M F	6 2	25 6	73 12	62 8	55 3	53 4	274 35	21 5	35 4	30 1	24 6
varidation	M	0	0	14	13	14	38	79	39	50	40	53
Weapons-carrying, possession, etc	F	0	0	1	0	1	1	3	6	3	1	3
Prostitution & Commercialized Vice	M F	0 0	0	0 4	1 5	2 11	2 48	5 68	6 111	6 168	14 175	11 150
1 Tostitution & Commercialized Vice	M	0	5	11	5	8	11	40	24	13	175	32
Other Sex Offenses	F	0	0	0	0	1	4	5	8	5	0	2
Drug Abuse Violations	M F	0 0	1 0	11 10	50 10	101 18	200 34	363 72	125 23	212 33	175 45	197 42
Drug Abuse Violations	M	0	0	0	0	0	0	0	0	0	0	0
Gambling	F	0	0	0	0	0	0	0	1	0	0	0
Offenses Against Family & Children	M F	0	0	0	0	0	0	0 0	7 1	3	6	9
Offenses Against Family & Children	 М	0	0	0	0	0	11	12	32	52	6 70	110
Driving Under the Influence	F	0	0	0	1	0	2	3	4	9	12	23
Liquer Lawa	М	0	2	24	38	101	260	425	184	308	267	167
Liquor Laws	F M	0	0	12	39	41	102	195	49	92	44	19
Drunkeness	F	0	0	0	0	0	0	0	0	0	0	0
Disardarly Conduct	М	0	2	4	5	14	42	67	20	45	59	74
Disorderly Conduct	F M	0	0	5	8	7	6 2	28	8 5	3	5 7	9
Vagrancy	F	0	0	0	0	0	1	1	4	6	3	3
All Other Offenses (seesant T. W.)	М	0	12	64	90	121	291	578	385	812	896	877
All Other Offenses (except Traffic)	F M	0	5	16 17	31 25	30 43	95	145 185	95 0	245 0	317 0	271 0
Suspicion	F	0	2	14	18	12	45	91	0	0	0	0
	М	2	21	184	240	372	775	1594	0	0	0	0
Curfew and Loitering Law Violations	F M	0	13	132	143	181	280	749	0	0	0	0
Runaway	F	0	0	0	0	0	0	0	0	0	0	0
GRAND TOTAL		30	396	1517	1541	2019	3715	9218	1979	3241	3169	3091

#### **Las Vegas Metro PD Arrests By Offense and Age**

22	23	24	25-29	30-34	35-39	40-44	45-49	50-54	55-59	60-64	over 64	Total >18	Grand Total
5 0	1 0	2	7 1	6 2	11 0	1 0	2	3	2 2	0	0	56 8	61 9
0	0	0	2	2	2	0	0	0	0	0	0	7	7
0	0	0	2	0	0	0	0	0	0	1	0	3	3
8 0	4 0	1	13 0	18 0	25 0	21 0	4 0	2	4 0	2 0	3	116	125 0
35	41	31	100	75	69	85	21	7	5	1	1	672	844
9	2	2	10 111	17 91	7 100	7 94	3 56	30	1	7	0	72 695	80 785
28 3	27 6	28 2	16	29	30	19	14	30 5	21 2	2	4	156	175
348	338	282	1392	1338	1340	1042	616	338	159	74	73	8345	9014
102 83	109 55	98	382 358	428 329	405 339	350 290	202 137	106 67	38	21	15 5	2595 2195	2927 2487
30	40	28	132	125	118	82	47	20	6	2	1	774	799
161	121	104	517	568	573	551	365	216	80	52	46	4003	5241
86 72	64 51	60 53	267 180	286 150	261 104	235 98	141 38	47 15	29 5	26 0	23	1832 1058	2704 1384
17	8	6	30	41	32	22	7	0	0	1	0	233	287
1	0	0	0	0	1	1	1	2	0	0	0	8	13
0	7	0	33	36	33	16	13	3	0	0	0	172	173
1	3	2	9	25	12	14	3	1	3	0	0	84	85
22	29	33	141	177	160	192	99	55	63	16	24	1084	1119
23 5	31 4	12	87 11	102	86	80	39	38	8	20	1	592 73	598 79
2	5	4	9	7	7	6	4	6	3	1	0	75	75
44	20	30	109	112	79	78	48	15	9	2	2	664	693
12 19	7 22	9	26 57	29 54	22 48	20 36	9 42	9	0 11	1 2	0 4	174 426	176 700
3	4	2	15	18	20	3	5	2	0	0	1	89	124
49	31	35	159	120	87	85	49	27	16	13	13	866	945
17	1 12	21	12 78	16 87	84	10 73	37	22	0 14	14	13	66 509	69 514
162	168	127	457	472	431	351	159	45	11	4	1	2992	3060
22	15	21	118	114	128	144	131	77	59	23	29	965	1005
204	5 174	193	15 658	20 561	20 509	18 375	10 224	10 90	32	0 12	2	125 3743	130 4106
42	28	24	149	131	153	88	46	10	9	1	1	825	897
0	0	0	0	0	0	0	0	0	0	0	0	0	0
8	0	7	0 22	12	22	16	10	2	3	0	1	131	131
3	4	5	19	27	16	8	3	0	0	0	1	95	95
123	114	85 10	501	441	418	357 115	274	179	97 17	73 15	50	2976	2988
18 82	18 59	19 46	69 264	76 337	109 465	115 538	63 564	333	17 178	15 67	17 54	628 3913	631 4338
11	8	13	59	50	81	80	44	43	10	12	10	625	820
0	0	0	0	0	0	0	0	0	0	0	0	0 0	0
59	65	56	183	142	171	152	163	0 88	53	13	6	1349	1416
6	9	4	26	36	42	21	29	10	3	8	2	222	250
6 2	12 4	14 5	57 8	111 15	229 22	242 24	219 14	126 24	86 7	62 2	29 3	1219 146	1223 147
818	885	922	3897	4210	4928	4893	3269	1682	907	398	271	30050	30628
258	320	351	1109	1222	1268	1082	530	240	76	37	34	7455	7600
0	0	0	0	0	0	0	0	0	0	0	0	0	185 91
0	0	0	0	0	0	0	0	0	0	0	0	0	1594
0	0	0	0	0	0	0	0	0	0	0	0	0	749
0	0 0	0	0	0	0	0	0	0	0	0 0	0	0	0
3027	2934	2860	11877	12276	13078	12021	7759	4045	2062	994	750	85163	94381

# **Lincoln Co SO Arrests By Offense and Age**

OFFENSE	SEX	10 & Under	11-12	13-14	15	16	17	Total <18	18	19	20	21
Monday	М	0	0	0	0	0	0	0	0	0	0	0
Murder	F M	0	0	0	0	0	0	0	0	0	0	0
Manslaughter by Negligence	F	0	0	0	0	0	0	0	0	0	0	0
Forcible Rape	M F	0	0	0	0	0	0	0	0	0	0	0 0
	M	0	0	0	0	0	0	0	0	0	0	0
Robbery	F M	0	0	0	0	0	0	0	0	0	0	0
Aggravated Assault	F	0	0	0	0	0	0	0	0	0	0	0
Other Assessite	М	2	0	0	1	0	0	3	0	0	0	0
Other Assaults	F M	0	0	0	0	0	0	0	0	0	0	0
Burglary	F	0	0	0	0	0	0	0	0	0	0	0
LarcenyTheft	M F	0	0	0	0	0	0	0	0	0	0	0 0
Zaroony more	M	1	0	0	0	0	0	1	0	0	1	0
Motor Vehicle Theft	F	0	0	0	0	0	0	0	1	0	0	0
Arson	M F	0	0	0	0	0	0	0	0 0	0	0	0 0
	М	0	0	0	0	0	0	0	0	0	0	0
Forgery & Counterfeiting	F M	0	0	0	0	0	0	0	0	0	0	0
Fraud	F	0	0	0	0	0	0	0	0	0	0	0
Embezzlement	M F	0	0	0	0	0	0	0	0	0	0	0
Embezziement	M	0	0	0	0	0	0	0	0	0	0	0
Stolen Property-Buy, Possess, Receive	F	0	0	0	0	0	0	0	0	0	0	0
Vandalism	M F	0	0	0	0	0	0	0	0	0	0	0 0
- Tanada	M	0	0	0	0	0	0	0	0	0	0	0
Weapons-carrying, possession, etc	F M	0	0	0	0	0	0	0	0	0	0	0
Prostitution & Commercialized Vice	F	0	0	0	0	0	0	0	0	0	0	0
	M	0	0	0	0	0	0	0	0	0	0	0
Other Sex Offenses	F M	0	0	0	0	0	0	3	0	0	0	0
Drug Abuse Violations	F	0	0	1	0	0	0	1	1	1	0	0
Gambling	M F	0	0	0	0	0	0	0	0	0	0	0 0
Cambing	M	0	0	0	0	0	0	0	0	0	0	0
Offenses Against Family & Children	F	0	0	0	0	0	0	0	0 2	0	0	0
Driving Under the Influence	M F	0	0	0	0	0	0	0	0	0	1 0	1 0
	M	0	0	0	0	1	0	1	1	1	1	0
Liquor Laws	F M	0	0	0	0	0	0	1	0	0	0	0
Drunkeness	F	0	0	1	0	1	0	2	0	0	0	0
Disorderly Conduct	M F	0	0	0	0	0	0	0	0	0	0	0 0
Disorderly Conduct	M	0	0	0	0	0	0	0	0	0	0	0
Vagrancy	F	0	0	0	0	0	0	0	0	0	0	0
All Other Offenses (except Traffic)	M F	0	0	0	0	0	3 0	3 0	1 0	0	0 1	0 0
	М	0	0	0	0	0	0	0	0	0	0	0
Suspicion	F	0	0	0	0	0	0	0	0	0	0	0
Curfew and Loitering Law Violations	M F	0	0	0	0	0	0	0	0 0	0	0	0 0
Runaway	M F	0	0	0	0	0	0	0	0	0	0	0
GRAND TOTAL	-	4	0	3	3	4	4	18	8	2	4	
ONAIND TOTAL		4	U	J	J	4	4	10	0	4	4	2

## **Lincoln Co SO Arrests By Offense and Age**

22	23	24	25-29	30-34	35-39	40-44	45-49	50-54	55-59	60-64	over 64	Total >18	Grand Total
0	0	0	0	0	0	0	0	0	0	0	0	0	0
0	0	0	0	0	0	0	0	0	0	0	0	0	0
0	0	0	0	0	0	0	0	0	0	0	0	0	0
0	0	0	0	0	0	0	0	0	0	0	0	0	0
0	0	0	0	0	0	0	0	0	0	0	0	0	0
0	0	0	0	0	0	0	0	0	0	0	0	0 8	0 11
0	0	0	1	0	0	0	0	0	0	0	0	1	1
0	0	0 0	0	1 0	0 0	0 0	0	0	1 0	0	0	3 0	4 0
0	0	0	1 0	0	0	0	0	0	0	0	0	1 0	1 0
0	0	0	0	1	1	0	0	0	0	0	0	3	4
0	0	0	0	0	0	0	0	0	0	0	0	0	0
0	0	0	0	0	0	0	0	0	0	0	0	0	0
0	0	0	0	0	0	0	0	0	0	0	0	0	0
0	0	0	0	0	0	0	0	0	0	0	0	0	0
0	0	0	0	0	0	0	0	0	0	0	0	0	0
0 0	0	0 0	0	0	0	0	0	0	0	0 0	0	0 0	0
0	0	0	0	0	0	0	0	0	0	0	0	0	0
0	0	0	0	0	0	0	0	0	0	0	0	0	0
0	0	0	0	0	0	0	0	0	0	0	0	0	0
0	0	0	0	0	0	0	0	0	0	0	0	0	0
0	0	0	0	0	0	0	0	0	0	0	0	5	0
0	0	0	0	0	1	0	0	0	0	0	0	3	4
0	0	0 0	0	0	0 0	0 0	0	0 0	0	0	0 0	0	0 0
0	0	0 0	0	0	0	0	0	0	0	0	0	0 0	0
1	0	0	3	6	2	2	6	1	2	3	1	31	31
0	0	0	0	2	0	0	0	0	0	0	0	5	6
0	0	0	0	0	0	1	3	0	0	0	0	11	3 12
0	0	0	0	1 0	0	2	0	0	0	0	0	3 0	5
0	0	0	0	0	0	0	0	0	0	0	0	0	0
0	0	0	0	0	0	0	0	0	0	0	0	0	0
1 0	4 0	2 0	1 0	1 2	3 1	5 0	3 0	0	0	2	0	23	26 4
0	0	0	0	0	0	0	1 0	0	0	1	0	2 0	2
0	0	0	0	0	0	0	0	0	0	0	0	0	0
0	0	0	0	0	0	0	0	0	0	0	0	0	0
0	0	0	0	0	0	0	0	0	0	0	0	0	0
2	5	2	9	20	17	12	15	3	4	6	1	112	130

## **Lovelock PD Arrests By Offense and Age**

OFFENSE	SEX	10 & Under	11-12	13-14	15	16	17	Total <18	18	19	20	21
Murder	M F	0	0	0 0	0	0	0	0	0	0	0	0
M. J. J. M. P.	M	0	0	0	0	0	0	0	0	0	0	0
Manslaughter by Negligence	F M	0	0	0	0	0	0	0	0	0	0	0
Forcible Rape	F	0	0	0	0	0	0	0	0	0	0	0
Robbery	M F	0	0	0	0	0	0	0	0	0	0	0
	М	1	0	0	0	0	0	1	0	0	0	2
Aggravated Assault	F M	0	0	0	0	3	0	0 4	0	0	0	0
Other Assaults	F	0	0	0	0	0	0	0	0	0	0	0
Burglary	M F	0	0	0 0	0	2	0	2	1	0	1 0	0
Burgiary	M	0	0	1	1	0	0	2	0	0	0	0
LarcenyTheft	F	1	0	0	0	0	0	1	0	0	0	0
Motor Vehicle Theft	M F	0	0	0 0	0	0	0	0	0	0 1	0	0 0
	М	0	0	0	0	0	0	0	0	0	0	0
Arson	F M	0	0	0	0	0	0	0	0	0	0	0
Forgery & Counterfeiting	F	0	0	0	0	0	0	0	0	0	0	0
Fraud	M F	0	0	0	0	0	0	0	0	0	0	0
Traud	M	0	0	0	0	0	0	0	0	0	0	0
Embezzlement	F	0	0	0	0	0	0	0	0	0	0	0
Stolen Property-Buy, Possess, Receive	M F	0	0	0 0	0	0	0	0	0	0	0	0
	М	0	0	0	0	0	0	0	0	0	0	0
Vandalism	F M	0	0	0	0	0	0	0	0	0	0	0
Weapons-carrying, possession, etc	F	0	0	0	0	0	0	0	0	0	0	0
Prostitution & Commercialized Vice	M F	0	0	0	0	0	0	0	0	0	0	0
Prostitution & Commercialized vice	M	0	0	0	0	0	0	0	0	0	0	0
Other Sex Offenses	F	0	0	0	0	0	0	0	0	0	0	0
Drug Abuse Violations	M F	0	0	0 0	0	0	0	0	0	0	0	0
	М	0	0	0	0	0	0	0	0	0	0	0
Gambling	F M	0	0	0	0	0	0	0	0	0	0	0
Offenses Against Family & Children	F	0	0	0	0	0	0	0	0	0	0	0
Driving Under the Influence	M F	0	0	0 0	0	1 0	0	1 0	0	1 0	1 0	4 0
Driving Order the milderice	M	0	0	7	5	9	6	27	7	6	4	0
Liquor Laws	F M	0	1 0	5	3	7	4 0	20	1	3	1	0
Drunkeness	F	0	0	0 0	0	0	0	0	0	0	0	0
	М	0	0	0	0	0	0	0	0	0	1	0
Disorderly Conduct	F M	0	0	0	0	0	0	0	0	0	0	0
Vagrancy	F	0	0	0	0	0	0	0	0	0	0	0
All Other Offenses (except Traffic)	M F	0	0	0 2	1 0	0	2 0	3 2	2	2	1 0	2
The Other Orienses (except Hallic)	M	0	0	0	0	0	0	0	0	0	0	0
Suspicion	F	0	0	0	0	0	0	0	0	0	0	0
Curfew and Loitering Law Violations	M F	0	0	0 0	0	0	0	0	0	0	0 0	0
Runaway	M F	0	0	0	0	0	0	0	0	0	0	0
-	r											
GRAND TOTAL		2	1	17	10	22	12	64	12	13	9	8

## **Lovelock PD Arrests By Offense and Age**

22	23	24	25-29	30-34	35-39	40-44	45-49	50-54	55-59	60-64	over 64	Total >18	Grand Total
0	0	0	1 0	0	0	0	0	0 0	0	0	0	1 0	1 0
0	0	0	0	0	0	0	0	0	0	0	0	0	0
0	0	0	0	0	0	0	0	0	0	0	0	0	0
0	0	0	0	0	0	0	0	0	0	0	0	0	0
0	0	0	0	0	0	0	0	0	0	0	0	<u>0</u>	0
0	0	0	0	0	0	0	0	0	0	0	0	0	0
0	1 0	1	0	1	2 1	1 0	1 0	1 0	0	0	0	8 4	12 4
0	0	0	0	0	0	0	0	0	0	0	0	0	4 0
0	0	0	0	0	0	0	0	0	0	0	0	0	2
1	1	0	1	0	0	1	0	0	0	0	0	4	4
0	0	0	0	0	0	0	0	0	0	0	0	0	0
0	0	0	0	0	0	0	0	0	0	0	0	0	0
0	0	0	0	0	0	0	0	0	0	0	0	0	0
0	0	0	0	0	0	0	0	0	0	0	0	0	0
0	0 0	0	0	0	0	0 0	0	0	0	0	0	0	0
0	0	0	0	0	0	0	0	0	0	0	0	0	0
0	0	1 0	0	0	0	0	0	0	0	0	0	1 0	1 0
0	0	0	0	0	0	0	0	0	0	0	0	0	0
0	0	0	0	0	0	0	0	0	0	0	0	0	0
0	0	0	0	0	0	0	0	0	0	0	0	0	0
0	0	0	0	0	0	0	0	0	0	0	0	0	0
0	0	0	0	0	1	0	0	0	0	0	0	1 0	0
0	0	0	0	0	0	0	0	0	0	0	0	0	0
0	0	0	0	0	0	0	0	0	0	0	0	0	0
1	0	2	1	2	2	1	4	0	0	0	0	19	20
0	0	0	0	0	0	0	0	0	0	0	0	18	3 45
0	0	0	0	0	0	0	0	0	0	0	0	5	25
0	0	0	0	0	0	0	0	0	0	0	0	0	0
0	0	0	1	0	0	0	0	0	0	0	0	1	1
0	0 0	0	0 0	0	0	0	0	0	0	0	0	0	0
0	0	1	3	1 0	3 2	2	0	1 0	1 0	0	0	19 4	22 6
0	0	0	0	0	0	0	0	0	0	0	0	0	0
0	0	0	0	0	0	0	0	0	0	0	0	0	0
0	0	0	0	0	0	0	0	0	0	0	0	0	0
0	0	0	0	0	0	0	0	0	0	0	0	0	1
4	3	5	10	6	12	6	7	4	1	0	0	100	164

#### **Lyon Co SO Arrests By Offense and Age**

OFFENSE	SEX	10 & Under	11-12	13-14	15	16	17	Total <18	18	19	20	21
Murder	M F	0	0	0	0	0	0	0	0	0	0	0
Manadayahirahirahira	М	0	0	0	0		0	0	0	0	0	0
Manslaughter by Negligence	F M	0	0	0	0	0	0	0	0	0	0	0
Forcible Rape	F M	0	0	0	0	0	0	0	0	0	0	0
Robbery	F	0	0	0	0	0	0	0	0	0	0	0
Aggravated Assault	M F	0	0	0	0	0	0	0	0	0	0	0
Aggravated Assault	M	0	0	0	0	0	0	0	2	1	2	1
Other Assaults	F M	0	0	0	0	0	0	0	0	0	0	0
Burglary	F	0	0	0	0	0	0	0	1	0	0	0
LarcenyTheft	M F	0	0	0	0	0	0	0 0	0	3	0	0
	М	0	0	0	0	0	0	0	0	0	0	1
Motor Vehicle Theft	F M	0	0	0	0	0	0	0	0	0	0	0
Arson	F	0	0	0	0	0	0	0	0	0	0	0
Forgery & Counterfeiting	M F	0	0	0	0	0	0	0 0	1 0	0	0	0
	М	0	0	0	0	0	0	0	0	0	0	0
Fraud	F M	0	0	0	0	0	0	0	0	0	0	0
Embezzlement	F	0	0	0	0	0	0	0	0	0	0	0
Stolen Property-Buy, Possess, Receive	M F	0	0	0	0	0	0	0	3	1 0	0	0
Man dellare	М	0	0	0	0	0	0	0	0	0	0	0
Vandalism	F M	0	0	0	0	0	0	0	0	0	0	0
Weapons-carrying, possession, etc	F M	0	0	0	0	0	0	0	0	0	0	0
Prostitution & Commercialized Vice	F	0	0	0	0	0	0	0	0	0	0	0
Other Sex Offenses	M F	0	0	0	0	0	0	0	0	1 0	0	0
Other Sex Cherises	M	0	0	0	0	0	0	0	12	7	9	5
Drug Abuse Violations	F M	0	0	0	0	0	0	0	2	1 0	0	0
Gambling	F	0	0	0	0	0	0	0	0	0	0	0
Offenses Against Family & Children	M F	0	0	0	0	0	0	0 0	2	2	3	4
	М	0	0	0	0		0	0	0	5	3	3
Driving Under the Influence	F M	0	0	0	0	_	0	0	1	0	0	0
Liquor Laws	F	0	0	0	0	0	0	0	0	0	0	0
Drunkeness	M F	0	0 0	0	0	0	0	0 0	0	0	0	0
	М	0	0	0	0	0	0	0	0	0	0	0
Disorderly Conduct	F M	0	0	0	0	0	0	0	0	0	0	0
Vagrancy	F	0	0	0	0	0	0	0	0	0	0	0
All Other Offenses (except Traffic)	M F	0	0	0	0	0	0	0 0	11 3	17 1	20	16 4
	М	0	0	0	0	0	0	0	0	0	0	0
Suspicion	F M	0	0	0	0	0	0	0	0	0	0	0
Curfew and Loitering Law Violations	F	0	0	0	0	0	0	0	0	0	0	0
Runaway	M F	0	0 0	0	0		0	0 0	0	0	0	0
		0	0	0	0	0	0	0	40	41	42	37

#### **Lyon Co SO Arrests By Offense and Age**

22	23	24	25-29	30-34	35-39	40-44	45-49	50-54	55-59	60-64	over 64	Total >18	Grand Total
0	0	0	0	0	0	0	0	0	0	0	0	0	ll l
0	0	0	0	0	0	0	0	0	0	0	0	0	0
0	0	0	0	0	0	0	0	0	0	0	0	0	0
0	0	0	0	0	0	0	0	0	0	0	0	0 2	0 2
0	0	0	0	0	0	0	0	0	0	0	0	0	0
0	0	0	0	0	0	1 0	0	0	0	0	0	1	1
1	0	0	4 0	4 0	7 0	4 2	2	1	0	1 1	0	30 5	
0	0	0	1	1	0	0	1 0	0	0	0	0	5	
0	0	0	0	0	2	1	0	0	0	0	0	6	6
2	0	1 0	0	1	0	0	0	0	0	0	0	5	5
0	0	0	1 0	0	0	0	0	0	0	0	0	1 0	1 0
0	0	0	0	0	0	0	0	0	0	0	0	0	·
0	0	0	0	0	0	0	0	0	0	0	0	0	1 0
0	0	0	0	0	0	0	0	0	0	0	0	0	0
0	0	0	0	0	0	0	0	0	0	0	0	0	
0	0	0	0	3	0	0	1	0	0	0	0	9	9
0	0	0	1 0	0	0	0	0	0	0	0	0	1 0	1 0
0	0	0	0	0	0	0	0	0	0	0	0	0	0
0	0	0	0	0 1	0	0 0	0	1	0	0	0	2	2 1
0	0	0	0	0	0	0	0	0	0	0	0	0	0
0	0	0	2	0	0	0	2	0	0	0	0	5	5
6	3	3	15	0 8	3	0	0	1	0 4	2	1	91	91
3	1 0	1 0	3	4 0	5	3	4 0	3	0	0	0	34	34
0	0	0	0	0	0	0	0	0	0	0	0	0	0
3	1 0	3 0	13 4	11 1	21 2	13 3	13 4	5 1	5 0	0 0	0	99 16	
5	2	8	17 0	22 3	21 1	19 3	19 6	7 3	15 0	13 0	5 0	164 18	
1	0	0	1	0	2	0	0	0	0	0	0	6	6
0	0	0	0	0	0	0	0	0	0	0	0	0	0
0	0	0	0	0	0	0	0	0	0	0	0	0	
0	0	0	0	0	0	0	0	0	0	0	0	0	0
0	0	0	0	0	0	0 0	0	0 0	0	0 0	0	1 0	
22	21 3	10 3	47 20	46 18	48 16	58 17	38 8	13 6	8	2	4 2	381 108	381 108
0	0	0	0	0	0	0	0	0	0	0	0	0	0
0	0	0	0	0	0	0	0	0	0	0	0	0	
0	0	0	0	0	0	0	0	0	0	0	0	0	
0	0	0	0	0	0	0	0	0	0	0	0	0	
46	32	29	133	123	128	129	107	41	35	21	12	996	996

## **Mesquite PD Arrests By Offense and Age**

OFFENSE	SEX	10 & Under	11-12	13-14	15	16	17	Total <18	18	19	20	21
Murder	M F	0	0	0	0	0	0	0	0	0	0	0
Manslaughter by Negligence	M F	0	0	0	0	0	0	0	0	0	0	0
	М	0	0	0	0	0	0	0	0	1	0	0
Forcible Rape	F M	0	0	0	0	0	0	0	0	0	0	0
Robbery	F	0	0	0	0	0	0	0	0	0	0	0
Aggravated Assault	M F	0	0	0	0	0	0 1	0	0	0	0	0
Other Assaults	M F	0	0	3	4 2	5 2	1	13 8	1	2	7	3
	М	0	0	0	3	1	0	4	2	2	0	1
Burglary	F M	0	0	0	2	0	0	0 13	1 5	3	0	0
LarcenyTheft	F	0	0	4	0	0	0	4 0	0	0	0	0
Motor Vehicle Theft	M F	0	0	0	0 0	0	0	0	0 0	0	0	0
Arson	M F	0	0	0	0	0	0	0	0	0	0	0
	М	0	0	0	0	0	0	0	0	0	0	0
Forgery & Counterfeiting	F M	0	0	0	0	0	0	0	0	6	7	0 3
Fraud	F	0	0	0	0	0	0	0	1	1	1	0
Embezzlement	M F	0	0	0	0	0	0	0	0	0	0	0
Stolen Property-Buy, Possess, Receive	M F	0	0	1	1	0	3	5 0	3	3	2	0
	М	0	0	2	1	3	0	6	1	1	1	0
Vandalism	F M	0	0	0	1	0	0	0	0	0	0	0
Weapons-carrying, possession, etc	F	0	0	0	0	0	0	0	0	0	0	0
Prostitution & Commercialized Vice	M F	0	0	0	0	0	0	0	0	0	0	0
Other Sex Offenses	M F	0	0	0	0	1 0	0	1 0	1	2	0	0
	М	0	0	2	3	5	4	14	10	2	3	6
Drug Abuse Violations	F M	0	0	0	0	0	0	0	2	5	9	1 0
Gambling	F	0	0	0	0	0	1	1	0	0	1	1
Offenses Against Family & Children	M F	0	0	0	0	0	0	0	0	0	0	0
Driving Under the Influence	M F	0	0	0	0	0	1	1 2	3	2 2	2	8
	М	1	0	2	12	5	10	30	20	8	11	2
Liquor Laws	F M	0	0	5	5 0	0	4 0	16 0	0	0	0	0
Drunkeness	F	0	0	0	0	0	0	0	0	0	0	0
Disorderly Conduct	M F	0	0	1 0	1	0	1 0	3	4	0	0	3
	M F	0	0	0	0	0	0	0	0	0	0	0
Vagrancy	М	0	3	9	4	3	2	21	1	3	1	3
All Other Offenses (except Traffic)	F M	0	0	4	0	0	0	5 0	0	0	0	0
Suspicion	F	0	0	0	0	0	0	0	0	0	0	0
Curfew and Loitering Law Violations	M F	0	1 0	9 11	11 8	10 3	10 2	41 24	0	0	0	0
Runaway	M F	0	0	0	0	0	0	0	0	0	0	0
-	1											
GRAND TOTAL		1	8	63	59	42	44	217	59	46	47	34

## **Mesquite PD Arrests By Offense and Age**

22	23	24	25-29	30-34	35-39	40-44	45-49	50-54	55-59	60-64	over 64	Total >18	Grand Total
0	0	0	0	0	0	0	0	0		0	0	0	-
0	0	0	0	0	0	0	0	0	0	0	0	0	
1	0	0	1	0	0	0	0	0	0	0	0	3	3
1	0	0	0	0	1	0	0	0	0	0	0	2	0 2
0	0	0	0	0	1 0	0	0	0	0	0	0	1 0	1 0
0	7	0	0 16	0	0 12	9	0	0	0 4	0	0	0 91	1 104
2	1	1	7	0	5	4	2	0	0	0	0	23	31
1 0	1 0	1 0	2 0	0	1 0	0	0	0	0	0	0	13 1	1
4 0	1 0	0	3 1	4 0	2 1	3 1	0	3 1	0	2	0	31 4	44 8
0	0	0	0	0	0	0	0	0	0	0	0	0	0
0	0	0	0	0	0	0	0	0	0	0	0	0	0
0	0	0	0	0	0	0	0	0	0	0	0	0	0
0	0	1	0	2	0	0	0	0		0	0	0 19	
0	0	0	0	0	0	0	0	0	0	0	0	5 0	5 0
0	0	0	0	0	0	1 0	0	0	0	0	0	14	1 19
0	0	1	1 2	0	0	0	0	0	0	0	0	2	2
0	0	0	0	0	1	0	0	0	0	0	0	1	1
0	0	0	1 0	0	2 0	0 0	0 0	0 0	1 0	0	0 0	5 0	6 0
0	1 0	0	0	0	0	0	0	0	0	0	0	1	1
1 0	0	0	0	0	1	0	0	0	1 0	0	0	6	7
8	7	1	12	9	15	11	2	2	3	0	0	91	105
0	0	0	0	5 0	0	0	1	0		0	0	20 17	22 17
0	0	0	0	0	1	0	0	0	0	0	0	1	3 1
0	0 5	0	0 17	1 12	0 21	0 17	0 10	0		0	0	1 130	1 131
0 2	2	0	1	5	1	<u>4</u> 0	3	2	1	0	0	25 51	27 81
1	0	0	1	2	0	0	0	1	1	0	0	9	25
0	0	0	0	0	0	0	0	0	0	0	0	0	0
4	3	3	8	1	3 2	5 3	2	2 0	0	1 0	0	39 9	42 9
0	0	0	0	0	0	0	0	0	0	0	0	0	
5	1	0	11	8	10	7	3	11	5	1	1	71	92
0	0	0	0	5	0	0	0	0	0	0	0	15	0
0	0	0	0	0	0	0	0	0	0	0	0	0	41
0	0	0	0	0	0	0	0	0	0	0	0	0	
0	0	0	0	0	0	0	0	0	0	0	0	0	0
43	31	17	91	73	85	70	34	35	27	16	9	717	934

# **Mineral Co SO Arrests By Offense and Age**

OFFENSE	SEX	10 & Under	11-12	13-14	15	16	17	Total <18	18	19	20	21
Murder	M F	0	0	0	0	0	0	0	0	0	0	0
	М	0	0	0	0	0	0	0	0	0	0	0
Manslaughter by Negligence	F M	0	0	0	0	0	0	0	0	0	0	0
Forcible Rape	F	0	0	0	0	0	0	0	0	0	0	0
Robbery	M F	0	0	0	0	0	0	0	0	0	0	0
Trobberry	M	0	0	1	0	0	1	2	0	0	0	0
Aggravated Assault	F M	0	0	0	0	0 2	0	0 4	0	1 0	0 2	0
Other Assaults	F	0	1	1	0	1	1	4	0	1	0	0
D. and an a	М	0	0	1	0	0	0	1	2	1	2	0
Burglary	F M	0	0	0	2	0	0	5	0	0	0	0
LarcenyTheft	F	0	0	0	0	0	0	0	0	0	0	0
Motor Vehicle Theft	M F	0	0	0	0	0	1 0	1 0	0	0	0	0
	M	0	0	0	0	0	0	0	0	0	0	0
Arson	F M	0	0	0	0	0	0	0	0	0	0	0
Forgery & Counterfeiting	F	0	0	0	0	0	0	0	0	0	0	0
F1	М	0	0	0	0	0	0	0	0	0	0	0
Fraud	F M	0	0	0	0	0	0	0	0	0	0	0
Embezzlement	F	0	0	0	0	0	0	0	0	0	0	0
Stolen Property-Buy, Possess, Receive	M F	0	0	1 0	0	0	0	1 0	0	0	2 0	0
Choich Froporty Buy, Fossoso, Rossivo	M	0	0	6	0	0	0	6	0	0	0	0
Vandalism	F M	0	0	0	0	0	0	0	0	0	0	0
Weapons-carrying, possession, etc	F	0	0	0	0	0	0	0	0	0	0	0
	M	0	0	0	0	0	0	0	0	0	0	0
Prostitution & Commercialized Vice	F M	0	0	0 2	0	0	0	2	0	2	0	0
Other Sex Offenses	F	0	0	0	0	0	0	0	0	0	0	0
Drug Abuse Violations	M F	0	0	0	1	1 0	1 0	3 0	0	0	0	0
Drug / Dusc Violations	M	0	0	0	0	0	0	0	0	0	0	0
Gambling	F	0	0	0	0	0	0	0	0	0	0	0
Offenses Against Family & Children	M F	0	0	0	0	0	0	0	0	0	0	0
5	M	0	0	0	0	0	0	0	0	0	0	0
Driving Under the Influence	F M	0	0	0	0	0	0	0	0	0	0	0
Liquor Laws	F	0	0	0	1	1	1	3	1	0	0	0
Drunkeness	M F	0	0	0	0	0	0	0	0	1 0	0	0
	M	0	0	0	0	0	0	0	1	1	1	1
Disorderly Conduct	F M	0	0	0	0	0	0	0	0	0	0	0
Vagrancy	F	0	0	0	0	0	0	0	0	0	0	0
All Other Offenses (average Traffic)	М	0	1	0	1	2	3	7	5	3	5	3
All Other Offenses (except Traffic)	F M	0	0	0	0	0	0	0	0	0	0	0
Suspicion	F	0	0	0	0	0	0	0	0	0	0	0
Curfew and Loitering Law Violations	M F	0	1 0	1 0	0 1	1 2	1 0	4 3	0	0	0	0
-	М	0	0	0	0	0	0	0	0	0	0	0
Runaway	F	0	0	0	0	0	0	0	0	0	0	0
GRAND TOTAL		0	5	16	7	12	13	53	11	11	14	5

## **Mineral Co SO Arrests By Offense and Age**

22	23	24	25-29	30-34	35-39	40-44	45-49	50-54	55-59	60-64	over 64	Total >18	Grand Total
0	0	0	0	0	0	0	0	0	0	0	0	0	0
0	0	0	0	0	0	0	0	0	0	0	0	0	0
0	0	0	0	0	0	0	0	1	0	0	0	1	1
0	0	0	0	1	0	0	0	0	0	0	0	2	0 2
0	0 2	0	0	0	0	0	0	0	0	0	0	1 5	7
0	0	0	1	0	0	0	1	0	0	0	0	3	3
2 0	1	0	0 2	3 1	1	3 0	2 0	1	0	0	2	18 9	22 13
0	0	0	0	0	0	0	0	1	0	0	0	6 0	7 0
2 0	0	0	0	0	0	0	0	1 0	0	0	0	5 0	10 0
0	0	0	0	0	0	0	0	0	0	0	0	0	1
0	0	0	0	0	0	0	0	0	0	0	0	1	0
0	0	0	0	0	0	0	0	0	0	0	0	0	1 0
0	0	0	1	0	1	1	0	0	0	0	0	3	3
0	0	0	0	0	0	0	0	0	0	0	0	0	0
0	0	0	0	0	0	0	0	0	0	0	0	0 0	0 0
0	0	0	0	0	0	0	0	0	0	0	0	2	3 1
0	0	0	0	0	0	0	0	0	0	0	0	0	6
0	0	0	0	0	0	0	0	0	0	0	0	0	0
0	0	0	0	0	0	0	0	0	0	0	0	0	0
0	0	0	0	0	0	0	0	0	0	0	0	0 4	0
0	0	0	0	0	0	0	0	0	0	0	0	0	0
1 0	0 1	0 1	0	1 0	0	0	0	0	0	0	0	2 2	5 2
0	0	0	0	0	0	0	0	0	0	0	0	0	0
0	0	0	0	0	0	0	0	0	0	0	0	0	0
0	0	1	1	1	0	1	0	1	0	3	0	8	1 8
0	0	0	0	0	0	0	0	0	0	0	0	0	0
0	0	0	0	0	0	0	0	0	0	0	0	1	4
0	0	0	0	0	0	0	0	0	0	0	0	0	0
0	0	1 0	3 0	0 1	4 0	1 0	3	0	0	1 1	0	19 2	19 2
0	0	0	0	0	0	0	0	0	0	0	0	0	0
2	1	1	3	5	4	4	1	5	1	1	1	45	52
0	0	0	0	0	0	0	5	0	0	0	0	12	15 0
0	0	0	0	0	0	0	0	0	0	0	0	0	0 4
0	0	0	0	0	0	0	0	0	0	0	0	0	3
0	0	0	0	0	0	0	0	0	0	0	0	0	0
10	7	5	12	17	12	12	13	12	1	6	6	154	207

## North Las Vegas PD Arrests By Offense and Age

OFFENSE	SEX	10 & Under	11-12	13-14	15	16	17	Total <18	18	19	20	21
Murder	M F	0	0	0	0	1 0	1 0	2 0	1	1 0	2	0
Manalaushtan hu Namiinana	М	0	0	0	0	0	0	0	0	0	0	0
Manslaughter by Negligence	F M	0	0	0	1	0	1	3	0	0	0	0
Forcible Rape	F M	0	0	0	0 5	0 5	6	0 20	0	0	0	0
Robbery	F	0	0	0	0	0	0	0	0	0	3	0
Aggravated Assault	M F	0	3 1	9	10 1	6 0	7	35 7	11 0	8	10	6
Aggravated Assault	M	1	4	13	9	13	21	61	16	18	24	15
Other Assaults	F M	1 4	3 10	10 12	24	9 16	5 8	32 74	5	3 11	5	7
Burglary	F	0	0	5	0	1	0	6	0	1	0	3
LarcenyTheft	M F	0	11 5	25 8	10 4	14 7	18 3	78 27	13 6	16 2	17 4	10 5
	М	0	1	10	11	8	7	37	8	4	2	2
Motor Vehicle Theft	F M	0	0	1	1	3	1	8 4	0	0	0	0
Arson	F	0	0	0	0	0	0	0	0	0	0	0
Forgery & Counterfeiting	M F	0	0	0	0	1 0	1 2	2 2	4	2	0	4
	М	0	0	0	0	0	1	1	1	1	2	1
Fraud	F M	0	0	0	0	0	0	0	0	0	0	0
Embezzlement	F	0	0	0	0	0	0	0	1	0	1	0
Stolen Property-Buy, Possess, Receive	M F	0	1 0	8	7 0	4 0	6 0	26 3	5 0	6	5	4 0
	M	2	8	11	6	5	6	38	2	4	0	5
Vandalism	F M	0	0	0	5	9	7	1 23	0 15	0 17	12	17
Weapons-carrying, possession, etc	F	0	0	0	0	0	0	0	0	0	1	0
Prostitution & Commercialized Vice	M F	0	0	0	0	0	0	0 0	0	0	0	0
Other Cov Offeren	М	0	1	2	2	2	0	7	0	1	4	1
Other Sex Offenses	F M	0 2	0	0	0	0 16	23	0 57	0 31	31	37	39
Drug Abuse Violations	F	0	0	0	3	4	1	8	12	4	5	3
Gambling	M F	0	0	0	0	0	0	0	0	0	0	0
Offenses Against Family & Children	M F	0	0	0	0	0	0	0	0	0	0	0
Offenses Against Family & Children	M	0	0	0	0	0	1	1	9	16	21	21
Driving Under the Influence	F M	0	0	0	0	0	0	1 7	0	2 5	2	0
Liquor Laws	F	0	0	0	0	0	0	0	0	0	0	1
Drunkeness	M F	0	0	0	0	0	0	0	0	0	0	0
Didireness	M	0	0	1	1	1	1	4	2	3	1	1
Disorderly Conduct	F M	0	1 0	1 0	0	1	3	4	1 10	0	0 4	0 5
Vagrancy	F	0	0	0	0	0	0	0	3	1	3	0
All Other Offenses (except Traffic)	M F	1 0	3 0	23 1	17 6	25 5	36 12	105 24	109 11	102 20	99 24	106 12
	М	0	0	0	0	0	0	0	0	0	0	0
Suspicion	F M	0	0	0	0	0	0 11	0 17	0	0	0	0
Curfew and Loitering Law Violations	F	0	0	0	0	0	0	0	0	0	0	0
Runaway	M F	0	0 0	0	0 0	0 0	0	0 0	0	0	0	0
GRAND TOTAL		12	54	162	143	164	194	729	287	298	309	287

## North Las Vegas PD Arrests By Offense and Age

22	23	24	25-29	30-34	35-39	40-44	45-49	50-54	55-59	60-64	over 64	Total >18	Grand Total
1 0	0	1 0	1 0	0	1 0	1 0	0	0	0	0	0	9	11 0
0	0	0	0	0	0	0	0	0	0	1	0	1	1
0	0	2	0	0	2	4	0	0	1	0	0	10	13
5	3	3	0	0	10	2	0	0	0	0	0	63	0 83
0	0	1 10	1 39	2 28	0 19	0 18	1 12	0	0	0	0	8 194	8 229
2	0	2	15	19	10	6	12	4	2	0	0	78	85
22 4	19 4	17 10	131 26	93 30	108 28	102 22	46 13	14 7	9	5 0	3 1	642 166	703 198
5 0	0	1 0	15 3	9	11 0	12 3	5 0	0	1	0	0	79 13	153 19
10	10	8	51	47	64	57	36	13	6	1	3	362	440
6	3	7	18	15 1	26 4	16 1	0	7	0	0	0	128 26	155 63
0	0	0	0	0	0	0	0	0	0	0	0	1 5	9
0	0	0	0	0	0	0	0	0	0	0	0	0 70	0 72
1	1	2	10	9	5	5	4	1	0	0	0	43	45
1	6	4	3 5	10 3	13 2	5 1	4 0	2	0	1	0	54 20	55 20
0	1 0	2	3	2	3	1	0	0	0	0	0	13 6	13 6
4	3	1	13	5	3	5	2	2	1	1	0	60	86
2	0	0	9	7	1	2	3	1	0	0	0	10 39	13 77
0 14	0 13	0	0 37	0 24	2 18	1 10	2	2	0	0	0	7 196	8 219
0	1	0	1	1	0	0	0	1	1	0	0	6	6
0	0	0	1 0	1 1	1 1	0	0	0	0	0	0	3 2	3 2
0	1 0	3	5	2	2	7 0	1	2	2	2	1	34 2	41 2
38	40	32	150	94	74	51	34	9	6	1	0	667	724
0	0	0	17 0	16 0	14 0	18 0	8	3 0	0	0	0	111	119 0
0	0	0	0	0	0	0	0	0	0	0	0	3	0
1	0	2	2	2	0	2	0	0	0	0	0	9	9
27 1	10 1	23 1	114 7	104 13	84 14	64 15	36 5	24 4	18 0	9	3 1	583 67	584 68
2 0	5 0	0	16 3	19 2	22 2	32 1	25 2	11 0	17 0	2	3	171 11	178 11
0	0	0	0	0	1	2	0	1	1	0	0	5	5
0	0	0	6	6	5	6	5	1	0	0	1	38	0 42
11	0 5	1 4	30	1 27	0 33	0 18	0 13	7	3	0	0	4 179	8 183
1	4	0	6	7	12	7	4	71	1 27	0	0	49	2,428
111 16	101 20	96 18	417 85	326 79	296 55	233 46	202 41	18	3	16 0	11 1	2,323 449	473
0	0	0	0	0	0	0	0	0	0	0	0	0	0 0
0	0	0	0	0	0	0	0	0	0	0	0	0	
0	0	0	0	0	0	0	0	0	0 0 0	0	0 0 0	0	0
296	270	275	1,271	1,026	957	789	543	223	113	43	32	7,019	

## Nye Co SO Arrests By Offense and Age

OFFENSE	SEX	10 & Under	11-12	13-14	15	16	17	Total <18	18	19	20	21
Murder	M F	0	0	0	0		0	0	0	0	0	0 0
Manslaughter by Negligence	M F	0	0	0	0	0	0	0	0	0	0	0
	М	0	0	0	0	0	0	0	0	0	0	0
Forcible Rape	F M	0	0	0	0	0	0	0	0	0	0	0
Robbery	F	0	0	0	0	0	0	0	0	0	0	0
Aggravated Assault	M F	0	0	0	0	0	0	0	0	0	0	0
Other Assaults	M F	0	0	0	0	1	0	1	1 0	0	1 0	3
	М	0	0	0	0	0	0	0	0	0	0	1
Burglary	F M	0	0	0	0	0	1	0 4	0	0	0	0
LarcenyTheft	F	0	0	0	0		0	0	0	0	0	0
Motor Vehicle Theft	M F	0	0	0	0 0	0	0	0	0	0	0	0
Arson	M F	0	0	0	0	0	0	0	0	0	0	0
	М	0	0	0	0	0	0	0	0	0	0	0
Forgery & Counterfeiting	F M	0	0	0	0	0	0	0	0	0	0	0
Fraud	F	0	0	0	0	0	0	0	0	0	0	0
Embezzlement	M F	0	0	0	0	0	0	0	0	1 0	0	0
Stolen Property-Buy, Possess, Receive	M F	0	0	0	0	0	0	0	0	1 0	0	0
	М	0	0	0	0	_	0	0	0	0	0	0
Vandalism	F M	0	0	0	0	0	0	0	0	0	0	0
Weapons-carrying, possession, etc	F	0	0	0	0	0	0	0	0	0	0	0
Prostitution & Commercialized Vice	M F	0	0	0	0	0	0	0	0	0	0	0
Other Sex Offenses	M F	0	0	0	0	0	0	0	0	1 0	0	0
Other Sex Offerises	M	0	0	1	0		0	1	1	2	1	4
Drug Abuse Violations	F M	0	0	0	0	0	0	3	0	0	0	0
Gambling	F	0	0	0	0	0	0	0	0	0	0	0
Offenses Against Family & Children	M F	0	0	0	0		0	0	0	0	0	0
	М	0	0	0	0		0	0	0	0	5	2
Driving Under the Influence	F M	0	0	0	0		0	0	3	3	0	0
Liquor Laws	F M	0	0	1 0	0		0	0	0	3	0	0
Drunkeness	F	0	0	0	0		0	0	0	0	0	0
Disorderly Conduct	M F	0	0	0	0		0	0	0	0	0	0
	М	0	0	0	0	0	0	0	0	1	2	0
Vagrancy	F M	0	0	0	1	0	0	0	0	0	9	10
All Other Offenses (except Traffic)	F	0	0	0	0	0	1	1	0	1	1	5
Suspicion	M F	0	0	0	0		0	0	0	0	0	0
Curfew and Loitering Law Violations	M F	0	0	0	0		0	0	0	0	0	0
-	М	0	0	0	0	0	0	0	0	0	0	0
Runaway	F	0	0	0	0	2	0	2	0	0	0	0
GRAND TOTAL		0	0	4	1	7	4	16	9	15	19	29

## **Nye Co SO Arrests By Offense and Age**

22	23	24	25-29	30-34	35-39	40-44	45-49	50-54	55-59	60-64	over 64	Total >18	Grand Total
0	0	0	0	1 0	0	0	0	0	0	0	0	1 0	
0	0	0	0	0	0	0	0	0	0	0	0	0	-
0	0	0	0	0	0	0	0	0	0	0	0	0	0
0	0	0	0	0	1	0	0	0	0	0	0	4	4
0	3	3	6	9	0 4	6	5	1	0	0	0	37	37
0 3	7	1 13	2 18	1 22	2 21	1 13	0	7	0	0	0	8 117	
3	4	8 5	9	11 10	11	6	4	3	0	0	0	60 33	61
0	0	1	0	0	1	1	0	0	0	0	0	3	3
0	5 2	8	6 1	8 2	0 2	2 0	3 1	0 0	1 0	0	0	33 8	
0	0	2	2	2	0 4	1 0	0	0	0	0	0	7	
0	0	2	1	0	0	1	0	0	0	0	0	4	
0	0	1	1	1	5	2	0	0	0	0	0	10	10
0	0	0	0	1	0	0	0	0	0	0	0	1	
0	0	0	0	0	0	0	0	0	0	0	0	0 4	
0	0 2	0	0	2 5	2	1	0	0	0	0	0	5 22	
1	2	2	2	2	3	1	0	0	0	0	0	13	13
0	0	0 0	0	0	0	0	0	0	0	0	0	0	0
2	0	3	5 1	3	3	1 0	1 0	0	0	0	0	18 1	
0	0	0	0	0	0	0	0	0	0	0	0	0	-
1	1	1	0	5	2	1	0	0	0	0	0	12	12
3	25	23	0 44	0 58	60	22	5	0	0	0	0	248	249
0	0	10	17 0	17 0	9	0	1 0	0	0	0	0	62	
0 4	0	0 5	0	0	0	0 6	0	0	0	0	0	43	
0	1	0	1	1	3	1	0	0	0	0	0	7	7
13	15 2	17 2	24 8	26 7	26 11	22 8	20 1	13 1	6 1	5 1	3 0	197 42	42
3	2	5	5 0	12 1	8 1	4 0	6	0	1 0	0	0	52 9	ll l
4	5	8	6	6 2	10 5	6 0	6	4	0	3	1 0	61 18	61
0	1	0	0	2	0	0	0	0	0	0	0	3	3
2	1	5	6	5	6	6	2	0	1	0	0	38	38
0 22	1 35	2 41	5 58	2 69	1 76	0 68	1 47	0 27	0 17	0 10	3	12 494	
7	11	13	21	22 0	25 0	11 0	5	0	1 0	0	0	125 0	126
0	0	0	0	0	0	0	0	0	0	0	0	0	0
0	0	0	0	0	0	0	0	0	0	0	0	0	0
0	0	0 0	0	0 0	0 0	0 0	0 0	0 0	0	0 0	0	0	ll l
72	137	191	267	327	320	201	120	59	30	22	7	1,825	1,841

# Pershing Co SO Arrests By Offense and Age

OFFENSE	SEX	10 & Under	11-12	13-14	15	16	17	Total <18	18	19	20	21
Murder	M F	0	0	0	0	0	0	0	0	0	0	0
Maraci	M	0	0	0	0	0	0	0	0	0	0	0
Manslaughter by Negligence	F	0	0	0	0	0	0	0	0	0	0	0
Forcible Rape	M F	0	0	0	0	0	0	0	0	0	0	0
Totololo Napo	M	0	0	0	0	0	0	0	0	0	0	0
Robbery	F	0	0	0	0	0	0	0	0	0	0	0
Aggravated Assault	M F	0 0	0	1 0	0	1 0	0	2 0	0	0	0	1
7.99.4.74.04 7.0044.1.	M	0	0	0	0	0	0	0	0	0	0	0
Other Assaults	F	0	0	0	0	0	0	0	0	0	0	0
Burglary	M F	0	0	0	0	0	0	0	0	0	0	0
Durgiary	M	0	1	2	0	0	0	3	0	0	0	1
LarcenyTheft	F	0	0	0	0	0	0	0	0	0	0	0
Motor Vehicle Theft	M F	0 0	0	0	0	0	0	0	0	0	1 0	1
motor verificio filent	M	0	0	0	0	0	0	0	0	0	0	0
Arson	F	0	0	0	0	0	0	0	0	0	0	0
Forgery & Counterfeiting	M F	0	0	0	0	0	0	0	1 0	0	0	0
1 orgery & Counterreiting	M	0	0	0	0	0	0	0	0	0	0	0
Fraud	F	0	0	0	0	0	0	0	0	0	0	0
Embezzlement	M F	0 0	0	0	0	0	0	0	0	0	0	0
Embezziement	<u>г</u> М	0	0	0	0	0	0	0	0	0	0	0
Stolen Property-Buy, Possess, Receive	F	0	0	0	0	0	0	0	0	0	0	0
Non delices	М	0	0	1	0	0	1	2	0	0	0	0
Vandalism	F M	0	0	0	0	0	0	0	0	0	0	0
Weapons-carrying, possession, etc	F	0	0	0	0	0	0	0	0	0	0	0
D 111 11 0 0 111 1111	M	0	0	0	0	0	0	0	0	0	0	0
Prostitution & Commercialized Vice	F M	0	0	0	0	0	0	0	0	0	0	0
Other Sex Offenses	F	0	0	0	0	0	0	0	0	0	0	0
	M	0	0	0	0	0	0	0	0	0	0	0
Drug Abuse Violations	F M	0	0	0	0	0	0	0	0	0	0	0
Gambling	F	0	0	0	0	0	0	0	0	0	0	0
	М	0	0	0	0	0	0	0	0	0	0	0
Offenses Against Family & Children	F M	0	0	0	0	0	0	0	0	0	0	0
Driving Under the Influence	F	0	0	0	0	0	0	0	0	0	0	0
	М	0	0	0	1	3	2	6	5	2	4	0
Liquor Laws	F M	0	0	0	0	0	0	0	0	0	0	0
Drunkeness	F	0	0	0	0	0	0	0	0	0	0	0
	M	0	0	0	0	0	0	0	0	0	0	0
Disorderly Conduct	F M	0	0	0	0	0	0	0	0	0	0	0
Vagrancy	F	0	0	0	0	0	0	0	0	0	0	0
	М	0	0	1	0	0	0	1	0	1	1	0
All Other Offenses (except Traffic)	F M	0	0	0	0	0	0	0	0	0	0	0
Suspicion	F	0	0	0	0	0	0	0	0	0	0	0
	М	0	0	0	0	0	0	0	0	0	0	0
Curfew and Loitering Law Violations	F M	0	0	0	0	0	0	0	0	0	0	0
Runaway	F	0	0	0	0	0	0	0	0	0	0	0

# Pershing Co SO Arrests By Offense and Age

22	23	24	25-29	30-34	35-39	40-44	45-49	50-54	55-59	60-64	over 64	Total >18	Grand Total
0	0	0	0	0	0	0	0	0	0	0	0	0	0
0	0	0	0	0	0	0	0	0	0	0	0	0	0
0	0	0	0	0	0	0	0	0	0	0	0	0	0
0	0	0	0	0	0	0	0	0	0	0	0	0	0
0	0 0	0	0	0	0 0	0 0	0	0 0	0	0	0 0	0	0
0	0	0	0	0	0	0	0	0	0	0	0	1 0	3
1	0	0	0	2	0	0	0	0	0	0	0	3	3
0	0	0	0	0	0	0	0	0	0	0	0	0	0
0	0	0	0	0	0	0	0	0	0	0	0	0	0 4
0	0	0	0	0	0	0	0	0	0	0	0	0	0
0 0	1 0	1	0	0	0	0	0	0	0	0	0	4 0	4 0
0	0	0	0	0	0	0	0	0	0	0	0	0	0
0	0	0	0	0	0	0	0	0	0	0	0	1	1
0	0	0	0	0	0	0	0	0	0	0	0	0	0
0	0	0	0	0	0	0	0	0	0	0	0	0	0
0 0	0 0	0	0 0	0	0	0	0	0	0	0	0	0	0
0	1 0	0	1 0	1 0	0	0	0	0	0	0	0	3 0	3 0
0	0	0	0	0	0	0	0	0	0	0	0	0	2
0	0	0	0	0	2	0	0	0	0	0	0	3	3
0	0	0	0	0	0	0	0	0	0	0	0	0	0
0	0	0	0	0	0	0	0	0	0	0	0	0	0
0 0	0	0	0	0	0	0	0	0	0	0	0	0	0
0	0	0	0	0	0	0	0	0	0	0	0	0	0
0	0	0	0	0	0	0	0	0	0	0	0	0	0
0	0	0	0	0	0	0	0	0	0	0	0	0	0
0	0	0	0	0	0	0	0	0	0	0	0	0	0
0	0 0	0	0 0	0	0	0	0	0	0	1	0	2 0	2 0
0	0	0	0	0	0	0	0	0	0	0	0	11 4	17 8
0	0	0	0	0	0	0	0	0	0	0	0	0	0
0	0	0	0	0	0	0	0	0	0	0	0	0	0
0	0	0	0	0	0	0	0	0	0	0	0	0	0
0	0	0	0	0	0	0	0	0	0	0	0	0	0
3 0	0	0	0	0	0	0	0	0	0	0	0	5 0	6 0
0	0	0	0	0	0	0	0	0	0	0	0	0	0
0	0	0	0	0	0	0	0	0	0	0	0	0	0
0	0	0	0	0	0	0	0	0	0	0	0	0	0
0	0	0	0	0	0	0	0	0	0	0	0	0	0
4	2	1	2	4	2	0	0	0	0	1	0	41	59

#### **Reno PD Arrests By Offenses and Age**

OFFENSE	SEX	10 & Under	11-12	13-14	15	16	17	Total <18	18	19	20	21
Murder	M F	0	0	0	0	0	2	2 0	0	0	0	1 0
Manslaughter by Negligence	M F	0	0	0	0	0	0	0	0	0	0	0
	М	0	2	2	2	1	0	7	0	0	3	1
Forcible Rape	F M	0	0	0	5	0	0 6	20	0 14	12	0	0
Robbery	F	0	0	0	0	7	2	2 18	1	1	0 5	3
Aggravated Assault	M F	0	2 0	3 4	2	2	1	9	7 2	3	2	11 3
Other Assaults	M F	3	17 6	30 23	21 14	6 19	13 7	90 70	13 10	29 11	25 8	32 12
	М	3	10	28	12	12	11	76	13	12	19	13
Burglary	F M	7	1 49	9 58	3 45	5 51	75	22 285	7 58	4 54	3 43	7 30
LarcenyTheft	F M	2	14 0	49 1	36 1	35 1	42 2	178 5	40 3	32 8	15 4	15 3
Motor Vehicle Theft	F	0	0	1	0	0	0	1	1	0	0	1
Arson	M F	0	1 0	2	0	1	0	4 0	0 2	0 2	0	1 0
	М	0	0	0	0	0	0	0	0	0	0	0
Forgery & Counterfeiting	F M	0	0	2	0	1	0	3	0	11	0 21	8
Fraud	F M	0	1 0	2	0	1	3	7 2	6	14 0	8	11
Embezzlement	F	0	0	0	0	2	3	5	5	2	1	0
Stolen Property-Buy, Possess, Receive	M F	0	1 0	7	5 2	1 1	7	21 9	7 1	8	12 1	11 2
Vandalism	M F	3	8	31	7	4	6	59	9	8	3	3
vanualism	M	0	1	1	0	2	2	10	4	1	1	0 4
Weapons-carrying, possession, etc	F M	0	0	0	0	1	0	1 0	0	0	1 0	0
Prostitution & Commercialized Vice	F	0	0	1	3	0	0	4	4	3	4	0
Other Sex Offenses	M F	0	9 1	4 0	4 0	2 0	0	19 1	1 0	3	1 0	6 0
Drug Abuse Violations	M F	1 0	1	5 2	5 3	12 2	8 5	32 12	15 4	15 5	15 4	28 1
	М	0	0	0	0	0	0	0	1	0	0	0
Gambling	F M	0	0	0	0	0	0	2	11	7	0	11
Offenses Against Family & Children	F	0	0	0	0	2	0	2 9	6	2	4	8
Driving Under the Influence	M F	1 0	0	0	0	5 1	3 2	3	16 3	15 7	25 6	46 9
Liquor Laws	M F	0	0 1	19 14	9 10	30 13	40 15	98 53	41 20	52 20	48 18	9
	М	0	0	0	0	0	0	0	0	0	0	0
Drunkeness	F M	0	0	0	0	0	0	0	0	1	0	3
Disorderly Conduct	F	0	0	0	0	0	0	0	0	0	0	0
Vagrancy	M F	0	0	0 0	0	0	0	0	0	0	0	0
All Other Offenses (except Traffic)	M F	0	5 1	37 8	24 11	40 7	37 12	143 39	71 23	137 33	146 39	169 44
	М	0	0	2	3	0	2	7	0	0	0	0
Suspicion	F M	0 2	9	31	5 12	39	36	13 129	0	0	0	0
Curfew and Loitering Law Violations	F	0	6	33	17	20	18	94	0	0	0	0
Runaway	M F	0	3 12	20 51	7 23	14 22	12 16	56 124	0	0	0	0
GRAND TOTAL		24	164	491	297	373	406	1,755	425	522	495	516

#### **Reno PD Arrests By Offenses and Age**

22	23	24	25-29	30-34	35-39	40-44	45-49	50-54	55-59	60-64	over 64	Total >18	Grand Total
0	1 0	0	3	0	0	1 0	0	1	0	0	0	7 2	9 2
0	0	0	0	0	0	0	0	0	0	0	0	0	II - I
0	1	0	0	4	8	4	1	0	2	0	0	24	31
6	7	6	23	12	0 16	0 21	0	2	0	1	0	0 136	
9	0	0 13	6 44	33	7 30	2 35	1 12	0	0 6	0	0	26 230	28 248
3	3	1	6	16	13	4	1	2	1	1	1	62	71
44 11	40 7	43 10	162 39	142 36	127 30	109 39	63 28	50 8	21 6	10 4	14 3	924 262	1,014 332
14	12 0	7	33 30	35 10	24 11	36 4	15 2	3	1 2	0	9	246 85	322 107
34	32 15	13	111	97	94	101 43	59	35	18	8	6	793 398	
19	0	10	3	51 5	49 6	43	18	12 0	14 0	0	0	38	
0	0	0	0	0	2	0	0	0	0	0	0	5	5 9
0	0	0	1	0	0	2	0	0	0	0	0	7	7
2	0	0	2	2	0	1	1	0	0	0	1	10	10
13 11	8 10	16 13	66 41	62 32	67 42	38 32	49 20	15 10	6 3	2	2	385 256	
0 2	2	3 2	6 2	6	5 4	6	1	4	1	1	0	41 41	43 46
13	9	4	49	21	28	24	6	2	0	0	3	197	218
2	11	7	9	10 10	5 11	10	3	3	1 4	0	0	41 99	50 158
1 2	0	0	0 5	0	1 6	7	1	0	0	0	0	5 52	13 62
0	0	0	0	0	0	1	2	0	0	0	0	4	5
1 2	1 4	1	4 12	1 17	2 15	2 19	5 9	2	5 0	0	0	25 93	
4 0	4 0	7	11 1	8	6	9	4 0	3	1 0	1	3	72 4	91 5
11	22	8	37	35	36	26	13	9	1	0	0	271	303
5	0	0	10	11 0	0	9	0	0	0	0	0	69 1	81
0	0 4	0	0 15	0 10	0 15	0 6	0	0	0	0	0	93	
7 38	5 40	3	20	19 100	17	14 91	1 76	1	2	0 18	0	109 772	111
10	9	33 9	112 21	18	82 22	26	26	31 11	34 7	18	15 5	190	193
7	7	4 0	27 2	41 2	80 9	102 17	92 17	69 3	37 1	20 0	18 0	654 109	
0	0	0	0	0	0	0	0	0	0	0	0	0	0
1	2	2	6	4	9	12	14	9	8	7	3	84	85
0	0	0	0	0	0	3	0	0	0	0	0	6	
0 158	0 175	0 122	0 538	0 434	0 580	0 517	0 390	0 243	0 87	0 45	0 40	0 3,852	
27	26	28	110	116	150	153	85	29	21	7	6	897	936
0	0	0	0	0	0	0	0	0	0	0	0	0	
0	0	0	0	0	0	0	0	0	0	0	0	0	
0	0	0	0	0	0	0	0	0	0	0	0	0	56
470	471	379	1,643	1,417	1,623	1,541	1,033	586	293	133	138	11,685	

## **Sparks PD Arrests By Offenses and Ages**

OFFENSE	SEX	10 & Under	11-12	13-14	15	16	17	Total <18	18	19	20	21
Murder	M F	0	0	0	0	0	0	0	0	1 0	0	0
Manslaughter by Negligence	M F	0	0	0	0	0	0	0	0	0	0	0
Mansiauginer by Negligence	M	0	0	0	1	0	0	1	2	0	1	0
Forcible Rape	F M	0	0	0	0	7	0	0 15	0	0	0	0
Robbery	F	0	0	1	0	0	1	2	0	1	0	0
Aggravated Assault	M F	0	1 0	1	0 1	1 3	2	5 7	1 0	4 1	2 0	5 0
Other Assaults	M F	0	11 4	25 18	7 12	8	6 5	57 48	11 3	8	6	17 3
Other Assaults	М	1	6	14	10	13	6	50	8	5	9	4
Burglary	F M	3	1 31	3 40	28	13	1 15	7 130	0 11	1 8	7	1 8
LarcenyTheft	F	2	12	32	17	14	11	88	5	4	3	4
Motor Vehicle Theft	M F	0	0	1 0	2	4 1	3	10 3	4	2 0	1 0	2 0
Arson	M F	0	0	0	0	0	0	0	0	0	0	0
	М	0	0	1	0	2	0	3	3	2	1	1
Forgery & Counterfeiting	F M	0	0	0	0	0	0	3	0	3	1 0	0
Fraud	F	1	0	1	1	0	0	3	0	3	0	1
Embezzlement	M F	0	0	0	0	1 0	2 0	3	1 0	0 2	0	4 2
Stolen Property-Buy, Possess, Receive	M F	0	1	0	1	1 0	8	11	7	2	7	1
	М	0	6	17	4	13	14	54	7	8	1	0
Vandalism	F M	0	0	3	4 0	1	1	12	0 5	0	0	3 2
Weapons-carrying, possession, etc	F	0	0	0	1	0	0	1	0	0	0	0
Prostitution & Commercialized Vice	M F	0	0	0	0	0	0	0	0	0	0	0
Other Sex Offenses	M F	0	2	3	1	4	1 0	11 1	5 0	0	0	1 0
	М	0	0	4	7	16	19	46	22	25	17	15
Drug Abuse Violations	F M	0	0	3	5 0	7	6	21	7	9	0	0
Gambling	F	0	0	0	0	0	0	0	0	0	0	0
Offenses Against Family & Children	M F	0	0	1	2 1	0	1	3	10 0	6 1	5 0	9 4
Driving Under the Influence	M F	0	0	0	1	0	2	3	5 0	10 1	11 0	14 3
	М	0	0	5	18	29	46	98	49	41	23	4
Liquor Laws	F M	0	0	17 0	21 0	25 0	24	87 0	9	17	7	0
Drunkeness	F	0	0	0	0	0	0	0	0	0	0	0
Disorderly Conduct	M F	0	1	6 0	6 2	4 1	6	23 5	6 1	4 1	2	6 0
Vagranay	M F	0	0	0	0	0	0	0	1	0	0	0
Vagrancy	М	4	30	34	28	33	28	157	20	10	22	23
All Other Offenses (except Traffic)	F M	0	6	37 0	22 0	15 0	9	89 0	6	5	3	7
Suspicion	F	0	0	0	0	0	0	0	0	0	0	0
Curfew and Loitering Law Violations	M F	0	5 2	18 17	22 10	34 24	27 19	106 72	0	0	0	0
Runaway	M F	1 0	3	20 45	13 26	6 25	12 9	55 106	0	0	0	0
-	Г											
GRAND TOTAL		13	124	374	280	319	293	1,403	217	196	142	152

## **Sparks PD Arrests By Offenses and Ages**

22	23	24	25-29	30-34	35-39	40-44	45-49	50-54	55-59	60-64	over 64	Total >18	Grand Total
1 0	1 0	0	1	4 0	0	0	0	0	0	0	0	8	8
0	0	1	0	0	0	0	0	0	0	0	0	1 0	1 0
2	0	1	1	1	1	0	1	0	0	0	0	10	11
0	3	0	3	4	0 4	1	0	1	0	0	0	24	39
5	8	1	11	12	0	6	3	2	0	0	0	68	73
0 26	0 16	0 11	2 57	1 78	4 65	1 49	0 38	0 13	0	0	0	9 406	16 463
7 10	3	3	15 13	19 7	13 14	17 12	9	6	2	0	0	114 97	162 147
2	0	0	2	4	3	0	2	0	0	0	0	15	22
3 8	3 1	4 2	6 1	10 4	21 13	15 11	9	8 4	1 2	1 0	3 0	118 66	248 154
0	0	0	0	2	2	0	0	2	1 1	0	0	16 2	26 5
0	0	0	0	0	1	0	0	0	1	0	0	2	2
2	3	1	6	2	4	3	1	0	0	0	0	29	32
0	1	0	9	6	7	14	6	2	0	0	0	18 52	18 55
0	0	0	1	2	0	3	0	0	0	0	0	13 14	16 17
1	0	0	1	3	1	1 6	1	0	1	0	0	13 69	13 80
0	0	0	11 7	6	15 1	2	0	0	1	0	2	22	23
0	2	2	5 0	3 0	4 2	1 0	4 0	0	0	1 0	0	38 6	92 18
0	3	5 0	12 1	0	9	1 0	1 0	5 0	0	0	0	47 1	49 2
0	0	0	0	0	1	0	0	0	0	0	0	1 0	1
3	0	0	4	3	9	3	2	2	0	0	1	33	0 44
16	0 15	12	0 44	0 43	32	26	21	0 6	0	0	0	0 295	341
5	3	8	18 0	22 0	21 0	24	11	0	1 0	0	0	139 0	160
0	0	0	0	0	0	0	0	0	0	0	0	0	0
1 4	9	1	5 6	2 8	6 2	2	4	0 1	0	0	1 0	63 37	40
13 4	14 3	8	38 3	23 18	25 6	21 21	23 10	18 8	16 2	8 1	5 2	252 82	255 82
1	4	0	8	0	3	7 2	6 2	2	1	6	0	155 53	253 140
0	0	0	0	0	0	0	0	0	0	0	0	0	0
5	0	1	12	5	0 4	7	7	8	1	0	0	72	95
0	1 0	0	1	8	6 1	3 1	0	3 2	0	1 0	0	32 7	37 7
0 17	0 22	0 11	0 43	0 55	2 61	0 52	0 48	0 18	9	0	0 5	2 419	2 576
2	2	2	11	9	9	8	6	2	0	0	0	72	161
0	0	0	0	0	0	0	0	0	0	0	0	0	0
0	0	0	0	0	0	0	0	0	0	0	0	0	
0	0	0	0	0	0	0	0	0	0	0	0	0	55
150	138	83	369	381	381	326	233	120	55	26	25	2,994	4,397

#### **Storey Co SO Arrests By Offense and Age**

OFFENSE	SEX	10 & Under	11-12	13-14	15	16	17	Total <18	18	19	20	21
Mandag	М	0	0	0	0	0	0	0	0	0	0	0
Murder	F M	0	0	0	0	0	0	0	0	0	0	0
Manslaughter by Negligence	F	0	0	0	0	0	0	0	0	0	0	0
Forcible Rape	M F	0	0	0	0	0	0	0	0 0	0	0	0 0
Totololo Nape	M	0	0	0	0	0	0	0	0	0	0	0
Robbery	F	0	0	0	0	0	0	0	0	0	0	0
Aggravated Assault	M F	0	0	0	0	0	0	0	0	0	0 0	0
	M	0	0	0	0	0	0	0	0	0	0	0
Other Assaults	F M	0	0	0	0	0	0	0	0	0	0	0
Burglary	F	0	0	0	0	0	0	0	0	0	0	0
LarcenyTheft	M F	0	0	1 0	0	0	1 0	2 0	0	1 0	0	1 0
Larceny men	M	0	0	0	0	0	0	0	0	0	0	0
Motor Vehicle Theft	F	0	0	0	0	0	0	0	0	0	0	0
Arson	M F	0	0	0	0	0	0	0	0 0	0	0	0 0
	М	0	0	0	0	0	0	0	0	0	0	0
Forgery & Counterfeiting	F M	0	0	0	0	0	0	0	0	0	0	0
Fraud	F	0	0	0	0	0	0	0	0	0	0	0
	М	0	0	0	0	0	0	0	0	0	0	0
Embezzlement	F M	0	0	0	0	0	0	0	0	0	0	0
Stolen Property-Buy, Possess, Receive	F	0	0	0	0	0	0	0	0	0	0	0
Vandalism	M F	0	0	0	0	0	0	0	0	0	0	0
vanualism	M	0	0	0	0	0	0	0	0	0	0	0
Weapons-carrying, possession, etc	F	0	0	0	0	0	0	0	0	0	0	0
Prostitution & Commercialized Vice	M F	0	0	0	0	0	0	0	0 0	0	0	0 0
	М	0	0	0	0	0	0	0	0	0	0	0
Other Sex Offenses	F M	0	0	0	0	0	0	0	0	0	0	0
Drug Abuse Violations	F	0	0	0	0	0	0	0	0	0	1	0
	М	0	0	0	0	0	0	0	0	0	0	0
Gambling	F M	0	0	0	0	0	0	0	0	0	0	0
Offenses Against Family & Children	F	0	0	0	0	0	0	0	0	0	0	0
Driving Under the Influence	M F	0	0	0	0	0	0	0	0 0	0	0	0 0
Enving ender the militaries	M	0	0	0	0	0	0	0	0	0	0	0
Liquor Laws	F	0	0	0	0	0	0	0	0	0	0	0
Drunkeness	M F	0	0	0	0	0	0	0	0	0	0 0	0 0
	М	0	0	0	0	0	0	0	0	0	0	0
Disorderly Conduct	F M	0	0	0	0	0	0	0	0	0	0	0
Vagrancy	F	0	0	0	0	0	0	0	0	0	0	0
All Other Offenses (except Traffic)	M F	0	1	0	0	0	0	1	0	0	0	0
All Other Orienses (except Trainc)	M	0	0	0	0	0	0	0	0	0	0	0
Suspicion	F	0	0	0	0	0	0	0	0	0	0	0
Curfew and Loitering Law Violations	M F	0	0	0	0	0	0	0	0	0	0	0
-	М	0	0	0	0	0	0	0	0	0	0	0
Runaway	F	0	0	0	0	0	0	0	0	0	0	0
GRAND TOTAL		0	1	1	0	0	3	5	0	2	1	1

#### **Storey Co SO Arrests By Offense and Age**

22	23	24	25-29	30-34	35-39	40-44	45-49	50-54	55-59	60-64	over 64	Total >18	Grand Total
0	0	0	0	0	0	0	0	0	0	0	0	0	0
0	0	0	0	0	0	0	0	0	0	0	0	0	0
0	0	0	0	0	0	1	0	0	0	0	0	1	0
0	0	0	0	0	0	0	0	0	0	0	0	0	0
0	0	0	0	0	0 2	0	0	0	0	0	0	0 8	0 8
0	0	0	0	0	1	0	0	1	0	0	0	2	2
0 0	0 0	0	0	0	0	0	1 0	0	0	0	0	1 0	1 0
0	0	0	0	0	0	0	0	0	0	0	0	0	0
0	0	0	0	0	0	0	0	0	0	0	0	2	4
0	0	0	0	1	1	0	0	0	0	0	0	2	1 2
0	0	0	0	0	0	0	0	0	0	0	0	0	0
0	0	0	0	0	0	0	0	0	0	0	0	0	0
0	0	0	0	0	0	0 0	0	0	0	0	0	0	0
0	0	0	0	0	0	0	0	0	0	0	0	1	1
0	0	0	0	0	0	0	0	0	0	0	0	0	0
0	0	0	0	0	0	0	0	0	0	0	0	0	0
0	0	0	0	0	0	0	0	0	0	0	0	0	0
0	0	0	0	0	0	0	0	0	0	0	0	0	0
0	0 0	0 0	0	0 0	0	0 0	0	0 0	0	0	0 0	0	0
0	0	0	0	0	0	0	0	0	0	0	0	0	0
1	0	0	0	0	0	0	0	0	0	0	0	1	1
0	0	0	0	0	0	2	1	0	0	0	0	3	0 4
0	0	0	0	0	0	0	0	0	0	0	0	0	0
0	0	0	0	0	0	0	0	0	0	0	0	0	0
0	0	0	0	0	0	0	0	0	0	0	0	0	0
1 0	0 0	0	1	2	6 0	2 1	1 1	0	0	0	0	13 5	13 5
0	0	0	0	0	0	0	0	0	0	0	0	0	0
0	0	0	0	0	0	0	0	0	0	0	0	0	0
1	0	0	0	0	0	0	0	0	0	0	0	1	0
0	0	0	0	0	0	0	0	0	0	0	0	0	0
0	0	0	0	0	0	0	0	0	0	0	0	0	0
0	0	0	1 0	0	1 2	0 0	0	0 1	0	0	0	6	3 7
0	0	0	0	0	0	0	0	0	0	0	0	0	0
0	0	0	0	0	0	0	0	0	0	0	0	0	0
0	0	0	0	0	0	0	0	0	0	0	0	0	0
0	0	0	0	0	0	0	0	0	0	0	0	0	0
3	2	0	4	9	14	6	8	3	2	0	0	55	60

## **TMCC PD Arrests By Offenses and Age**

		Under	11-12	13-14	15	16	17		18	19	20	21
Murder	M F	0	0	0 0	0	0	0	0	0	0	0	0
	М	0	0	0	0	0	0	0	0	0	0	0
Manslaughter by Negligence	F M	0	0	0	0	0	0	0	0	0	0	0
Forcible Rape	F	0	0	0	0	0	0	0	0	0	0	0
Robbery	M F	0	0	0 0	0	0 0	0	0	0	0	0	0
Robbery	M	0	0	0	0	0	0	0	0	0	0	0
Aggravated Assault	F	0	0	0	0	0	0	0	0	0	0	0
Other Assaults	M F	0 0	0	0	0	0	0	0	0	0	0	1 0
	М	0	0	0	0	0	0	0	0	0	0	0
Burglary	F M	0	0	0	0	0	0	0	0	0	0	0
LarcenyTheft	F	0	0	0	0	0	0	0	0	0	0	0
Matar Mahiala Thaff	М	0	0	0	0	0	0	0	0	0	0	0
Motor Vehicle Theft	F M	0	0	0	0	0	0	0	0	0	0	0
Arson	F	0	0	0	0	0	0	0	0	0	0	0
Forgery & Counterfeiting	M F	0	0	0 0	0	0	0	0	0	0	0	0
Torgery a double monthly	M	0	0	0	0	0	0	0	0	0	0	0
Fraud	F M	0	0	0	0	0	0	0	0	0	0	0
Embezzlement	F	0	0	0	0	0	0	0	0	0	0	0
	M	0	0	0	0	0	0	0	0	0	0	0
Stolen Property-Buy, Possess, Receive	F M	0	0	0	0	0	0	0	0	0	0	0
Vandalism	F	0	0	0	0	0	0	0	0	0	0	0
Weapons-carrying, possession, etc	M F	0	0	0	0	0	0	0	0	0	0	0
veapons-carrying, possession, etc	M	0	0	0	0	0	0	0	0	0	0	0
Prostitution & Commercialized Vice	F	0	0	0	0	0	0	0	0	0	0	0
Other Sex Offenses	M F	0 0	0	0	0	0	0	0	0	0	0	0
	М	0	0	0	0	0	0	0	0	0	0	0
Drug Abuse Violations	F M	0	0	0	0	0	0	0	0	0	0	0
Gambling	F	0	0	0	0	0	0	0	0	0	0	0
Office and American Francisco & Obilidada	М	0	0	0	0	0	0	0	0	0	0	0
Offenses Against Family & Children	F M	0	0	0	0	0	0	0	0	0	0	0
Driving Under the Influence	F	0	0	0	0	0	0	0	0	0	0	0
Liquor Laws	M F	0	0	0 0	0	0 0	0	0	0	0	0	0
Elquor Eawo	M	0	0	0	0	0	0	0	0	0	0	0
Drunkeness	F M	0	0	0	0	0	0	0	0	0	0	0
Disorderly Conduct	F	0	0	0	0	0	0	0	0	0	0	0
.,	M	0	0	0	0	0	0	0	0	0	0	0
Vagrancy	F M	0	0	0	0	0	0	0	0	0	0	0
All Other Offenses (except Traffic)	F	0	0	0	0	0	0	0	0	0	0	0
Suspicion	M F	0	0	0 0	0	0 0	0	0	0	0	0	0
σασρισιστι	M	0	0	0	0	0	0	0	0	0	0	0
Curfew and Loitering Law Violations	F	0	0	0	0	0	0	0	0	0	0	0
Runaway	M F	0	0	0 0	0	0 0	0	0	0	0 0	0 0	0 0
GRAND TOTAL		0	0	0	0	0	0	0	0	0	0	1

## **TMCC PD Arrests By Offenses and Age**

22	23	24	25-29	30-34	35-39	40-44	45-49	50-54	55-59	60-64	over 64	Total >18	Grand Total
0	0	0	0	0	0	0	0	0	0	0	0	0	0
0	0	0	0	0	0	0	0	0	0	0	0	0	0
0	0	0	0	0	0	0	0	0	0	0	0	0	0
0	0	0	0	0	0	0	0	0	0	0	0	0	0
0 0	0 0	0	0	0	0	0	0	0	0	0	0	0 0	0
0	0	0	0	0	0	0	0	0	0	0	0	0	0
0	0	0	0	0	0	0	0	0	0	0	0	1	1
0	0	0	0	0	0	0	0	0	0	0	0	0	0
0	0	0	0	0	0	0	0	0	0	0	0	0	0
0	0	0 0	0 0	0	0	0	0	0	0	0	0	0	0
0	0	0	0	0	0	0	0	0	0	0	0	0	0
0	0	0	0	0	0	0	0	0	0	0	0	0	0
0	0	0	0	0	0	0	0	0	0	0	0	0	0
0	0	0	0	0	0	0	0	0	0	0	0	0	0
0	0	0	0	0	0	0	0	0	0	0	0	0	0
0 0	0 0	0	0	0	0	0	0	0	0	0	0	0 0	0
0	0	0	0	0	0	0	0	0	0	0	0	0	0
0	0	0	0	0	0	0	0	0	0	0	0	0	0
0	0	0	0	0	0	0	0	0	0	0	0	0	0
0	0	0	0	0	0	0	0	0	0	0	0	0	0
0 0	0 0	0 0	0	0 0	0	0	0	0	0	0	0	0	0
0	0	0	0	0	0	0	0	0	0	0	0	0	0
0	0	0	0	0	1	0	0	0	0	0	0	1	1
0	0	0	0	0	0	0	0	0	0	0	0	0	0
0	0	0	0	0	0	0	0	0	0	0	0	0	0
0	0	0 0	0	0	0 0	0 0	0	0	0	0	0	0	0
0 0	0	0 0	0	0	0	0	0	0	0	0	0	0 0	0
0	0	0	0	0	0	0	0	0	0	0	0	0	0
0	0	0	0	0	0	0	0	0	0	0	0	0	0
0	0	0	0	0	0	0	0	0	0	0	0	0	0
0	0	0	0	0	0	0	0	0	0	0	0	0	0
0 0	0 0	0 0	0	0	0	0	0	0	0	0	0	0	0
0	0	1	0	0	0	0	0	0	0	0	0	1	1
0	0	0	0	0	0	0	0	0	0	0	0	0	0
0	0	0	0	0	0	0	0	0	0	0	0	0	0
0	0	0	0	0	0	0	0	0	0	0	0	0	0
0	0	0 0	0	0	0 0	0 0	0	0	0	0 0	0	0	0
0	0	1	0	0	1	0	0	0	0	0	0	3	3

## **UNLV PD Arrests By Offenses and Age**

OFFENSE	SEX	10 & Under	11-12	13-14	15	16	17	Total <18	18	19	20	21
Murder	M F	0	0	0	0	0	0	0	0	0 0	0	0
Muldel	M	0	0	0	0	0	0	0	0	0	0	0
Manslaughter by Negligence	F	0	0	0	0	0	0	0	0	0	0	0
Forcible Rape	M F	0	0	0	0	0	0	0	0	0 0	0 0	0 0
5.11	М	0	0	0	0	0	0	0	0	0	0	0
Robbery	F M	0	0	0	0	0	0	0	0	0	0	0
Aggravated Assault	F	0	0	0	0	0	0	0	0	0	0	0
Other Assaults	M F	0	0	0	0	0	1 0	1 0	0	1 0	3	0
	М	0	0	0	0	0	0	0	1	0	0	0
Burglary	F M	0	0	0	0	0	0	0	0	3	0	0
LarcenyTheft	F	0	0	0	0	0	0	0	0	0	0	1
Motor Vehicle Theft	M F	0	0	1 0	0	0	3 0	4 0	3	0	1	0
Motor vehicle men	M	0	0	0	0	0	0	0	0	0	0	0
Arson	F	0	0	0	0	0	0	0	0	0	0	0
Forgery & Counterfeiting	M F	0	0	0	0	0	0	0	0	0 0	0	0 0
	М	0	0	0	0	0	2	2	1	3	0	0
Fraud	F M	0	0	0	0	0	0	0	0	0	0	0
Embezzlement	F	0	0	0	0	0	0	0	0	0	0	0
Stolen Property-Buy, Possess, Receive	M F	0	0	1 0	0	0	0	1 0	0	0	1 0	0 0
Stolen Property-Buy, Possess, Necelve	M	1	2	0	1	1	0	5	0	0	0	0
Vandalism	F	0	1	0	0	0	0	1	0	0	0	0
Weapons-carrying, possession, etc	M F	0	0	0	0	0	0	0	0	1 0	1 0	0 0
	М	0	0	0	0	0	0	0	0	0	0	0
Prostitution & Commercialized Vice	F M	0	0	0	0	0	0	0	0	1	0	0
Other Sex Offenses	F	0	0	0	0	0	0	0	0	0	0	0
Drug Abuse Violations	M F	0	0	0	0	1 0	0	1 0	7 1	5 1	4 0	3
Drug Abuse Violations	M	0	0	0	0	0	0	0	0	0	0	0
Gambling	F	0	0	0	0	0	0	0	0	0	0	0
Offenses Against Family & Children	M F	0	0	0	0	0	0	0	0	0 0	0 0	0
	M	0	0	0	0	0	0	0	1	1	1	1
Driving Under the Influence	F M	0	0	0	0	0	0 4	5	1 5	9	0 5	1
Liquor Laws	F	0	0	0	0	0	0	0	0	1	2	0
Drunkeness	M F	0	0	0	0	0	0	0	0	0 0	0	0 0
	М	0	0	0	0	0	0	0	1	0	0	0
Disorderly Conduct	F M	0	0	0	0	0	0	0	0	0	0	0
Vagrancy	F	0	0	0	0	0	0	0	0	0	0	0
All Other Offenses (average Traffic)	М	0	0	3	5	1	1	10	5	8	6	4
All Other Offenses (except Traffic)	F M	0	0	0	0	0	0	0	0	0	0	0
Suspicion	F	0	0	0	0	0	0	0	0	0	0	0
Curfew and Loitering Law Violations	M F	0	0	0	0	0	0	0	0	0 0	0	0
Runaway	M F	0 0	0	0	0	0	0 0	0	0	0	0	0
	Г											
GRAND TOTAL		2	3	5	6	4	11	31	28	37	26	17

# **UNLV PD Arrests By Offenses and Age**

22	23	24	25-29	30-34	35-39	40-44	45-49	50-54	55-59	60-64	over 64	Total >18	Grand Total
0	0	0	0	0	0	0	0	0	0	0	0	0	0
0	0	0	0	0	0	0	0	0	0	0	0	0	0
0	0	0	0	0	0	0	0	0	0	0	0	0	0
0	0	0	0	0	0	0	0	0	0	0	0	0	0
0	0	0	0	0	0	0	0	0	0	0	0	0	0
1 0	0 0	0	0 0	0	0	0	0	0	0	0	0	3	3 0
0	4 0	1	4	7 1	1 2	3	2	0	1 0	0	0	27 7	28 7
0	1	0	1	0	0	0	0	0	0	0	0	3	3
0	0	0	2	2	3	0	0	1	0	0	0	14	0 15
0	0	0	0	0	0	1 0	0	0	0	0	0	2	2 8
0	0	0	0	0	0	0	0	0	0	0	0	0	0
0	0 0	0	0	0	0 0	0 0	0	0	0	0	0 0	0 0	0
0	0	0	0	0	0	0	0	0	0	0	0	0	0
0	1	0	1	4	2	6	2	1	0	0	0	21	23
0	0	0	0	0	0	0	0	0	0	0	0	0	0
0	0	0	0	0	3	0	0	0	0	0	0	<u>0</u> 5	0
0	0	0	0	1	0	0	0	0	0	0	0	1	1
0	0 0	0	0	0	0	0 0	0	0	0	0	0	0	5 1
0	0	0	1 0	1	0	0	2	0	0	0	0	6	6
0	0	0	0	0	0	0	0	0	0	0	0	0	0
0	0	0	3	0	1	2	1	1	1	0	0	11	11
0	0	0	0 5	0 6	0	3	0	0	0	0	0	0 46	0 47
0	0	0	0	1	1	0	0	0	0	0	0	5	5
0	0	0	0	0	0	0	0	0	0	0	0	0	0
0 0	0	0	0	0	0	0	0	0	0	0	0	0	0
3	3	2	14	4	1	5	4	3	1	0	0	44	44
0	1	0	1	1	2	1	1	0	0	0	0	27	32
0	0	0	0	0	0	0	0	0	0	0	0	0	3 0
0	0	0	0	0	0	0	0	0	0	0	0	0	0
0	0	0	0	0	0	0	0	0	1	0	0	1	1
0 0	0 0	0	0 0	0	0	0	0	0	0	0	0	0	0
6	3	5 0	7	12 1	28 0	22 1	14 1	6 1	3	1 2	1 0	131 13	141 13
0	0	0	0	0	0	0	0	0	0	0	0	0	0
0	0	0	0	0	0	0	0	0	0	0	0	0	0
0	0	0	0	0	0	0	0	0	0	0	0	0	0
0	0	0	0	0	0	0	0	0	0	0	0	0	0
14	17	12	42	42	49	45	28	13	9	3	2	384	415

## **UNR PD Arrests By Offenses and Age**

OFFENSE	SEX	10 & Under	11-12	13-14	15	16	17	Total <18	18	19	20	21
Murder	M F	0	0	0	0	0	0	0	0	0	0	0
	М	0	0	0	0	0	0	0	0	0	0	0
Manslaughter by Negligence	F	0	0	0	0	0	0	0	0	0	0	0
Forcible Rape	M F	0	1 0	0	0	0	0	1 0	0	0	0	0
	М	0	0	0	0	0	0	0	0	0	0	0
Robbery	F	0	0	0	0	0	0	0	0	0	0	0
Aggravated Assault	M F	0	0	0	0	0	0	0	0	0	1 0	0
	M	0	0	2	1	1	0	4	0	0	1	0
Other Assaults	F M	0	0	0	0	0	0	0	0	0	0	0
Burglary	F	0	0	0	0	0	0	0	0	0	0	0
LarcenyTheft	M F	0	0	0	0	1 0	0	1 0	0	0	0	0
zarosny mon	M	0	0	0	0	0	0	0	0	1	0	0
Motor Vehicle Theft	F	0	0	0	0	0	0	0	0	0	0	0
Arson	M F	0	0	0	0	0	0	0	0	1 0	0 0	0
	M	0	0	0	0	0	0	0	0	0	0	0
Forgery & Counterfeiting	F M	0	0	0	0	0	0	0	10	0 15	0	0
Fraud	F	0	0	0	0	0	0	0	1	2	0	0
Embezzlement	M F	0	0	0	0	0	0	0	0	0	0	0
Linbezzienient	M	0	0	0	0	0	0	0	0	0	0	0
Stolen Property-Buy, Possess, Receive	F	0	0	0	0	0	0	0	0	1	0	0
Vandalism	M F	0	0	2 0	0	1 0	0	3 0	2	0	0	0
	M	0	0	0	0	0	0	0	1	1	0	0
Weapons-carrying, possession, etc	F M	0	0	0	0	0	0	0	0	0	0	0
Prostitution & Commercialized Vice	F	0	0	0	0	0	0	0	0	0	0	0
	М	0	0	0	0	0	0	0	0	0	0	0
Other Sex Offenses	F M	0	0	0	1	0	2	3	2	0 6	0	1
Drug Abuse Violations	F	0	0	0	0	0	0	0	0	0	0	0
Combling	М	0	0	0	0	0	0	0	0	0	0	0
Gambling	 М	0	0	0	0	0	0	0	0	1	0	0
Offenses Against Family & Children	F	0	0	0	0	0	0	0	0	0	0	0
Driving Under the Influence	M F	0	0	0	0	0	0	0	0	5 3	9 4	6 0
	М	0	0	1	0	1	2	4	18	19	14	1
Liquor Laws	F M	0	0	0	0	0	0	0	2	3	1 3	0
Drunkeness	F	0	0	0	0	0	0	0	1	1	2	0
Disordarly Conduct	М	0	0	1	0	0	0	1	0	0	0	0
Disorderly Conduct	F M	0	0	0	0	0	0	0	0	0	0	0
Vagrancy	F	0	0	0	0	0	0	0	0	0	1	0
All Other Offenses (except Traffic)	M F	0	1 0	2	0	2	3	8 1	6 0	5 2	7 2	9 1
The Street Streets (except trailie)	M	0	0	0	0	0	0	0	0	0	0	0
Suspicion	F	0	0	0	0	0	0	0	0	0	0	0
Curfew and Loitering Law Violations	M F	0	0	0	0	2 0	2	4 0	0	0	0	0
-	M F	0	0	0	0	0	0	0	0	0	0	0
Runaway	r	0	0	0	0	0	0	0	0	0	0	0
GRAND TOTAL		0	2	8	2	8	11	31	46	68	62	18

## **UNR PD Arrests By Offenses and Age**

22	23	24	25-29	30-34	35-39	40-44	45-49	50-54	55-59	60-64	over 64	Total >18	Grand Total
0	0	0 0	0	0	0	0	0	0	0	0	0 0	0	0
0	0	0	0	0	0	0	0	0	0	0	0	0	0
0	0	0	0	0	0	0	0	0	0	0	0	0	0
0	0	0	0	0	0	0	0	0	0	0	0	0	0
0	0	0	0	0	0	0	0	0	0	0	0	0	0
0	0 0	0 0	0	0	0	0	0	0	0	0 0	0	1 0	1 0
0	1 0	0	2	0	0	0	0	0	0	0	0	4	8
0	0	0	0	0	0	0	0	0	0	0	0	0	0
0	0	0	0	1	0	1	0	0	0	0	0	3	0 4
0	0	0	0	0	0	0	0	0	0	0	0	0 2	0 2
0	0	0	0	0	0	0	0	0	0	0	0	0	0
0	0	0	0	0	0	0	0	0	0	0 0	0	1 0	1 0
0	0	0	0	0	0	0	0	0	0	0	0	0	0
1	1	0	1	2	0	0	0	0	0	0	0	38	38
0	0	0	0	0	0	0	0	0	0	0	0	3	3
0	0	0	0	1	0	0	0	0	0	0	0	1 8	1 8
0	0	0	0	0	0	0	0	0	0	0	0	1	1
0 0	2 0	0	0	1 0	0	0	0	0	0	1 0	0	6 0	9
0	1	0	0	0	0	0	0	0	0	0	0	3	3
0	0	0	0	0	0	0	0	0	0	0	0	0	0
0	0	0	0	0	0	0	0	0	0	0	0	0	0
0	0	0	0	0	0	0	0	0	0	0	0	0	0
3	6 0	1 0	8	4 1	8 2	4 2	1 0	1 0	0	0	0	53 8	56 8
0 0	0 0	0	0	0	0	0	0	0	0	0	0	0 0	0
0	0	0	0	0	0	0	0	0	0	0	0	1	1
5	5	2	19	13	4	7	4	1	0	1	1	82	0 82
3	4 0	0	2	1	1	0	0	3 1	0	0	0	25 57	26 61
0	0	0	0	0	2	0	0	0	0	0	0	9	9
0 0	0	0	0	0	0	0	0	0	0	0	0	5	5
0 0	0 0	0 0	0	0	0	0 0	0	0	0	0	0	0	1 0
0	0	0	0	0	2	1	0	0	0	0	0	4	4
13	8	0 4	23	13	11	18	7	5	1	0	1	131	139
1 0	1 0	0	3	5	6	1 0	1 0	0	0	1 0	0	24	25 0
0	0	0	0	0	0	0	0	0	0	0	0	0	0
0	0	0	0	0	0	0	0	0	0	0	0	0	4 0
0	0	0 0	0	0 0	0 0	0 0	0	0 0	0	0	0 0	0 0	0
27	30	7	63	49	40	35	16	11	2	3	2	479	510

#### **Washoe Schools PD Arrests By Offenses and Age**

OFFENSE	SEX	10 & Under	11-12	13-14	15	16	17	Total <18	18	19	20	21
Mundon	M F	0	0	0	0	0	0	0	0	0	0	0
Murder	M	0	0	0	0	0	0	0	0	0	0	0
Manslaughter by Negligence	F	0	0	0	0	0	0	0	0	0	0	0
Forcible Rape	M F	0	0	0	0	0	0	0 0	0	0	0	0
·	М	0	0	3	0	2	0	5	0	0	0	0
Robbery	F M	0	0	0	1	0	0	0 8	0	0	0	0
Aggravated Assault	F	0	0	0	0	0	0	0	0	0	0	0
Other Assaults	M F	14	46 12	48 37	41 27	28 10	11	188 98	3 2	0	1 0	0
	М	0	0	0	0	0	0	0	0	0	0	0
Burglary	F M	6	9	0 11	7	0	0 4	0 45	0	0	0	0
LarcenyTheft	F	0	1	5	2	0	0	8	0	0	0	0
Motor Vehicle Theft	M F	0	0	0	1	0	0	1 0	0	0	0	0
World Vehicle Their	M	0	0	1	1	1	0	3	0	0	0	0
Arson	F M	0	0	0	0	0	0	0	0	0	0	0
Forgery & Counterfeiting	F	0	0	0	0	0	0	0	0	0	0	0
F1	М	0	0	0	0	0	0	0	0	0	0	0
Fraud	F M	0	0	0	0	0	0	0	0	0	0	0
Embezzlement	F	0	0	0	0	0	0	0	0	0	0	0
Stolen Property-Buy, Possess, Receive	M F	0	0	0	0	3	2	5 5	0	0	0	0
	М	2	4	11	16	10	3	46	1	0	0	0
Vandalism	F M	0	1	9	6	12	7	3 37	0	0	0	0
Weapons-carrying, possession, etc	F	0	0	0	0	1	0	1	0	0	0	0
Prostitution & Commercialized Vice	M F	0	0	0	0	0	0	0	0	0	0	0
Prostitution & Commercialized vice	M	0	0	4	3	0	2	9	1	0	0	0
Other Sex Offenses	F	0	0	1	1	0	0	91	0	0	0	0
Drug Abuse Violations	M F	0	11 1	31 13	18 3	21 9	10	29	1 0	0	1 0	0
O a seek like as	М	0	0	0	0	0	0	0	0	0	0	0
Gambling	F M	0	0	0	0	0	0	0	0	0	0	0
Offenses Against Family & Children	F	0	0	0	1	0	1	2	0	0	0	0
Driving Under the Influence	M F	0	0	2	1 1	1 0	1 0	5 1	0	0	0	0
-	М	0	0	3	8	4	5	20	1	1	0	0
Liquor Laws	F M	0	0	1 0	0	0	0 2	2 4	0	0	0	0
Drunkeness	F	0	0	0	0	0	0	0	0	0	0	0
Disorderly Conduct	M F	9	17 4	34 10	19 8	21 2	9	109 25	0	0	0	0
Disorderly conduct	M	0	0	0	0	0	0	0	0	0	0	0
Vagrancy	F	7	0	0	0	0	0	0 419	0	0	0	0
All Other Offenses (except Traffic)	M F	1	42 5	119 59	106 36	81 31	64 13	419 145	11 2	2 0	1 0	2
	М	0	0	0	0	0	0	0	0	0	0	0
Suspicion	F M	0	0	0	1	0	0 2	0	0	0	0	0
Curfew and Loitering Law Violations	F	0	0	0	0	0	0	0	0	0	0	0
Runaway	M F	0	1 0	0	0	0	0	1 0	0	0	0	0
GRAND TOTAL		44	159	408	310	252	151	1,324	27	5	3	2

## **Washoe Schools PD Arrests By Offenses and Age**

22	23	24	25-29	30-34	35-39	40-44	45-49	50-54	55-59	60-64	over 64	Total >18	Grand Total
0	0	0	0	0	0	0	0	0	0	0	0	0	0
0	0	0	0	0	0	0	0	0	0	0	0	0	0
0	0	0	0	0	0	0	0	0	0	0	0	0	0
0	0	0	0	0	0	0	0	0	0	0	0	0	0 5
0	0	0	0	0	0	0	0	0	0	0	0	0	0
0	0	0	0	0	0	0	0	0	0	0	0	0 0	8
0	0	0	0	0	1	0	0	0	0	0	0	5 3	193 101
0	0	0	0	0	0	0	0	0	0	0	0	0	0
0	0	0	0	0	0	1	0	0	0	0	0	3	48
0	0	0	0	0	0	0	0	0	0	0	0	0	8 1
0	0	0	0	0	0	0	0	0	0	0	0	0	0
0	0	0	0	0	0	0	0	0	0	0	0	0	3
0	0	0	0	0	0	0	0	0	0	0	0	0	1 0
0	0	0	0	0	0	0	0	0	0	0	0	0	0
0	0	0	0	0	0	0	0	0	0	0	0	0	1
0	0	0	0	0	0	0	0	0	0	0	0	1 0	1 5
0	0	0	0	0	0	0	0	0	0	0	0	0	5 47
0	0	0	0	0	0	0	0	0	0	0	0	0	3
0	0	0	0	0	0	0	0	0	0	0	0	4 0	41 1
0	0	0	0	0	0	0	0	0	0	0	0	0	0
0	0	0	0	0	0	0	0	0	0	0	0	1	10
0	0	0	0	0	0	0	0	0	0	0	0	0	93
0	0	0	0	0	0	0	0	0	0	0	0	0	29 0
0	0	0	0	0	0	0	0	0	0	0	0	0	0
0	0	0	0	0	0	0	0	0	0	0	0	0 1	1 3
0	0	0	0	0	0	0	0	0	0	0	0	0	5 1
0	0	0	0	0	0	0	0	0	0	0	0	2	22
0	0	0	0	0	0	0	0	0	0	0	0	0	3 4
0	0	0	0	0	0	0	0	0	0	0	0	0	0 109
0	0	0	0	0	0	0	0	0	0	0	0	0	25
0	0	0	0	0	0	0	0	0	0	0	0	0	0
1 0	0	1	1 0	2	1	1 0	0	0	0	0	1	24 3	443 148
0	0	0	0	0	0	0	0	0	0	0	0	0	0
0	0	0	0	0	0	0	0	0	0	0	0	0	4
0	0	0	0	0	0	0	0	0	0	0	0	0	0
0	0	0	0	0	0	0	0	0	0	0	0	0	0
1	0	1	1	2	5	3	0	0	0	0	1	51	1,375

## Washoe Co SO Arrests By Offenses and Age

OFFENSE	SEX	10 & Under	11-12	13-14	15	16	17	Total <18	18	19	20	21
Murder	M F	0	0	0	0	0	0	0	0	0	0	0
	М	0	0	0	0	0	0	0	0	0	0	0
Manslaughter by Negligence	F M	0	0	0	0	0	0	0	0	0	0	0
Forcible Rape	F M	0	0	0	0	0	0	0	0	0	0	0
Robbery	F	0	0	0	0	0	1	1	0	0	0	1
Aggravated Assault	M F	0	0	0	1	1 2	0	2 6	1 0	2	1 0	4
	М	2	7	7	5	6	7	34	0	5	10	14
Other Assaults	F M	0	1	5 2	2	5	0	20 12	0	6	5	1
Burglary	F	0	0	0	0	0	0	0	0	0	0	2
LarcenyTheft	M F	0	1 0	2 0	4 0	1 0	2	10 0	3 1	8	9	2 0
Motor Vehicle Theft	M F	0	0	0	0	2	1	3 2	2	1 2	0	1
Motor verificie Their	M	0	2	1	0	0	1	4	0	0	0	0
Arson	F M	0	0	0	0	0	0	0	0	0	0	0
Forgery & Counterfeiting	F	0	0	0	0	0	0	0	0	0	1	0
Fraud	M F	0	0	0	0	1 0	0	1 0	0	5 2	4 8	4
	М	0	0	0	0	0	0	0	1	0	1	0
Embezzlement	F M	0	0	0	0	0	0	7	0	5	7	0
Stolen Property-Buy, Possess, Receive	F	0	0	0	0	0	0	0	0	2	2	0
Vandalism	M F	0	0	0	0	0	3 1	3 1	0	1 0	2	2
Manage counting passesies at	M F	0	0	0	1	1	3	5	5	6	3	0
Weapons-carrying, possession, etc	M	0	0	0	0	0	0	0	0	0	0	0
Prostitution & Commercialized Vice	F M	0	0	0	0	0	0	0	0	0	0 2	0
Other Sex Offenses	F	0	0	0	0	0	0	0	0	0	0	0
Drug Abuse Violations	M F	0	0	2	0	7	8	17 5	8 2	22 2	17	14 5
	М	0	0	0	0	0	0	0	1	1	1	2
Gambling	F M	0	0	0	0	0	0	0	1	1 4	2	0
Offenses Against Family & Children	F	0	0	0	0	0	0	0	0	0	0	2
Driving Under the Influence	M F	0	0	0	1 0	5 1	5 2	11 3	2	23 1	19	26 2
Liquor Laws	M F	0	0	5 5	6 4	8	14 4	33 16	11 1	9	6	5 0
Liquoi Laws	M	0	0	0	0	0	0	0	0	1	0	0
Drunkeness	F M	0	0	0	0	0	0	0	0	0	0	0
Disorderly Conduct	F	0	0	0	0	0	0	0	0	0	0	0
Vagrancy	M F	0	0	0	0	0	0	0	0	2	3	2
	М	0	11	29	20	14	23	97	0	7	11	11
All Other Offenses (except Traffic)	F M	3	5 0	16 0	9	6	10	49 1	0	0	0	0
Suspicion	F	0	0	0	0	0	0	0	0	0	0	0
Curfew and Loitering Law Violations	M F	0	0 1	0 1	0 1	2	1 0	3 6	0	0	0	0
Runaway	M F	3	1 0	11 22	6	11 12	6 4	38 44	0	0	0	0
	•	9	32	115	76	102	105	439	48	128	128	116

## **Washoe Co SO Arrests By Offenses and Age**

22	23	24	25-29	30-34	35-39	40-44	45-49	50-54	55-59	60-64	over 64	Total >18	Grand Total
0	0	0	0	1 0	0	0	0	0	0	0	0	1 0	1 0
0	0	0	0	0	0	0	0	0	0	0	0	0	0
1	0	0	0	0	0	0	1	0	0	0	0	2	0 2
0 2	0	0	1 2	0	0	0	0	0	0	0	0	1 12	1 15
0	0	0	0	0	0	0	0	0	0	0	0	1	2
1 0	1	0	3 0	6 1	7 1	4 0	6 3	0 1	3 0	1 0	1 0	41 7	43 13
8	10 0	8	65 8	64 14	60 15	64 16	26 8	21 3	7 4	4 1	6 0	372 85	406 105
3	2	3	2	11	7	6	3	1	1	0	1	54	66
7	0	1 2	7	10	7	5	7	3	1	2	0	10 73	10 83
0	2	0	1 0	7	2	1	3	1	0	0	0	28 15	28 18
0	0	0	1	0	0	1	0	0	0	0	1	5	7
0	0 0	0	0	0	1 0	0	0	0	0	1 0	0	2 0	6 0
1 0	1 0	1 0	1 2	1 1	2 6	1 1	2	1 0	1 0	0	1 1	14 12	14 12
2	4	3	20	13	23	13	10	5	3	0	0	109	110
6 2	3	1	16 1	11	13	13 2	1	2	2	0	0	94 22	94
0	0	1	0 18	1 12	0	1 8	0	1 0	0	0	0	71	4 78
1	0	0	0	2	1	1	0	2	0	1	0	12	12 17
0	0	1 0	1 0	4 0	1 2	1 0	1 0	0	0	0	0	14 3	4
1 0	2	1	3	0	2	1 0	2	1 0	1 0	1	0	29 2	34 3
0	0	0	0	0	1	0	0	0	0	1	0	2	2
0 4	0	1	2	3	2	0	2	3	1	1	2	31	32
0 21	0 14	0 10	0 59	1 48	2 45	36	0 26	1 6	0	0	0	6 332	6 349
5	2	2	14	13	11	14	6	4	1	0	0	84	89 14
0	0	0	0 2	1	1 0	3 1	1 0	0	0	1 0	0	14 8	8
1 0	0 2	1 0	6 8	2 5	4	4	3	0	1 0	2	0	35 22	35 22
17	30	24	116	104	100	103	83	38	37	11	8	741	752
3 2	2	6	9	17 0	18 5	15 1	15 4	7	0	0	0	109 50	
0	0	0	1 0	0	1 0	1 0	0	0	0	0	1 0	6	22
0	0	0	0	0	0	0	0	0	0	0	0	0	
0	0 0	3 0	4 0	0	0	1 1	1 0	1 0	0	0	0	13 1	1
1 0	2	0	4 1	6 0	2	2	1	2 1	0	1	0	28 5	28 5
9	6	10	46	39	51	39	25	12	8	4	1	279	376
0	0	0	0	7	0	6	0	0	0	0	0	41 0	
0	0	0	0	0	0	0	0	0	0	0	0	0	
0	0	0	0	0	0	0	0	0	0	0	0	0	6
0	0 0	0	0	0	0	0	0	0	0	0	0	0	
105	102	92	438	414	419	379	258	126	88	34	29	2,904	3,343

## **West Wendover PD Arrests By Offenses and Age**

OFFENSE	SEX	10 & Under	11-12	13-14	15	16	17	Total <18	18	19	20	21
Mandan	М	0	0	0	0	0	0	0	0	0	0	0
Murder	F M	0	0	0	0	0	0	0	0	0	0	0
Manslaughter by Negligence	F	0	0	0	0	0	0	0	0	0	0	0
Forcible Rape	M F	0	0	0	0	0	0	0	0	0	0	0 0
Totale Nape	M	0	0	0	0	0	0	0	1	0	1	0
Robbery	F	0	0	0	0	0	0	0	0	0	0	0
Aggravated Assault	M F	0	0	0	0	0	1 0	1 0	0	0	0	0 0
	М	1	1	2	1	1	2	8	0	0	0	1
Other Assaults	F M	0	0	0	0	0	0	0	0	1	7	0
Burglary	F	0	0	0	1	0	0	1	0	0	0	0
<i>- -</i>	M	0	1	3	3	1	0	8	1	0	1	2
LarcenyTheft	F M	0	0	0	0	0	0	0	0	0	0	0
Motor Vehicle Theft	F	0	0	0	0	0	0	0	0	0	0	0
Aroon	M F	0	0	0	0	0	0	0	0	0	0	0
Arson	 М	0	0	0	0	0	0	0	0	2	0	0
Forgery & Counterfeiting	F	0	0	0	0	0	0	0	0	0	1	0
Fraud	M F	0	0	0	0	0	1 1	1 1	0	0	0	1
Traud	M	0	0	0	0	0	0	0	2	1	1	0
Embezzlement	F	0	0	0	0	0	0	0	0	0	0	0
Stolen Property-Buy, Possess, Receive	M F	0	1 0	1 0	0	0	0	2 0	0	1 0	5 0	0 0
Cloter Fragerty Buy, Fossess, Reserve	M	1	1	0	1	1	1	5	0	0	1	1
Vandalism	F	0	0	0	0	1	0	1	0	1	0	0
Weapons-carrying, possession, etc	M F	0	0	0	0	0	1 0	1 0	1 0	1 0	1 0	0 0
Treapene can jing, peessesien, ciem	M	0	0	0	0	0	0	0	0	0	0	0
Prostitution & Commercialized Vice	F	0	0	0	0	0	0	0	0	0	0	0
Other Sex Offenses	M F	1 0	0	0	0	0	0	1 0	1 0	0	0	0 0
	М	0	0	0	0	1	0	1	0	0	2	1
Drug Abuse Violations	F M	0	0	0	0	0	0	0	0	0	0	0
Gambling	F	0	0	0	0	0	0	0	0	0	0	0
	М	0	0	0	0	0	2	2	0	2	3	4
Offenses Against Family & Children	F M	0	0	0	0	0	0	3	1	0	1	1 0
Driving Under the Influence	F	0	0	0	0	0	0	0	0	0	0	0
Lieuerteue	М	0	0	0	0	0	5	5	4	5	1	1
Liquor Laws	F M	0	0	0	0	0	0	0	0	0	0	0
Drunkeness	F	0	0	0	0	0	0	0	0	0	0	0
Disorderly Conduct	M F	0	0	0	0	0	0	0	0	0	1	2
Disorderly Conduct	M	0	0	0	0	0	0	0	0	0	0	0
Vagrancy	F	0	0	0	0	0	0	0	0	0	0	0
All Other Offenses (except Traffic)	M F	0	0	1 1	1 2	1 2	4	7 9	1	0	3 0	1 0
7 Onto Onorises (except frame)	M	0	0	0	0	0	0	0	0	0	0	0
Suspicion	F	0	0	0	0	0	0	0	0	0	0	0
Curfew and Loitering Law Violations	M F	0	0	0	0 2	1 3	0 2	1 7	0	0	0	0
-	M F	0	0	4	0	1	0	5	0	0	0	0
Runaway	-	0	1	2	5	1	1	10	0	0	0	0
GRAND TOTAL		3	5	18	16	14	27	83	14	20	32	18

# West Wendover PD Arrests By Offenses and Age

22	23	24	25-29	30-34	35-39	40-44	45-49	50-54	55-59	60-64	over 64	Total >18	Grand Total
0	1 0	0	0	0	0	0 0	0	0	0	0	0	1 0	1 0
0	0	0	0	0	0	0	0	0	0	0	0	0	0
0	0	0	0 2	0	0	0	0	0	0	0	0	3	3
0	0	0	0	0	0	0	0	0	0	0	0	0	0
0	0	0	0 0	0	0	0	0	0	0	0	0	2 0	2
1	1	0	0	0	4	0	0	0	0	0	0	6	7
2	0	0	2 8	3	3	1	0 2	0	0	0	0	22	30
0	0	0	0	3	1	0	0	0	0	1	0	6	6
0	0	0	1 0	0	0	0	0	0	0	0	0	9 2	10 3
2	0	0	2	3	1	2	0	0	1	0	1	16	24
0	0	0	5	0	0	0	0	0	0	0	0	11	11
0	0	0	0	0	1	0	0	0	0	0	0	1	1
0	0	0	0 0	0	0	0	0	0	0	0	0	0	0
1	2	2	4	2	1	0	0	0	0	0	0	17	17
0	0	0	2 2	0	0	1	0	0	0	0	0	7	8
0	0	1	4	5	2	0	0	0	0	0	0	13	14
1 0	0	0	1 0	1 0	1	0	1 0	0	1 0	0	0	10	10 1
0	0	0	1	1	0	1	0	0	0	0	0	9	11
0	0	0	1 5	3	0	0	0	0	0	0	0	1 14	19
0	0	0	1	0	0	0	0	0	0	0	0	2	3
0	0	0	0 0	0	0	0	0	0	0	0	0	3 0	4 0
0	0	0	0	0	0	0	0	0	0	0	0	0	0
0	0	0	0 2	0	0	0	0	0	0	0	0	7	8
0	0	0	0	0	0	0	0	1	0	0	0	1	1
1 0	1 0	0	1 0	2	0	2	0	0	0	0	0	10	11 3
1	0	0	2	1	3	4	0	0	0	0	0	12	12
5	0	3	11	7	5	9	1 2	0	0	0	0	52	3 54
0	0	1	9	2	6	2	0	0	0	0	0	24	27
2	2 0	1 1	7 4	7 2	1 7	5 1	1 1	1	1 0	1 0	1 1	34 19	34 19
1	0	0	1	0	0	0	0	0	0	0	0	13	18
0	0	0	0	0	0	0	0	0	0	0	0	0	0
0	0	0	0	0	0	0	0	0	0	0	0	0	0
1 0	3 0	1	10 0	2	1	0	2	1 0	1 0	0	0	25 1	25 2
0	0	0	0	0	0	0	0	0	0	0	0	0	0
6	0 2	2	12	6	5	2	0	3	0	0	2	47	54
2	0	1	2	0	3	0	0	0	0	0	0	8	17
0	0 0	0	0 0	0	0	0	0	0	0	0	0	0 0	0
0	0	0	0	0	0	0	0	0	0	0	0	0	1
0	0	0	0	0	0	0	0	0	0	0	0	0	5
0	0	0	0	0	0	0	0	0	0	0	0	0	10
28	15	15	102	55	54	39	15	8	5	4	5	429	512

# White Pine Co SO Arrests By Offenses and Age

Murder F Muscale	Under 0 0 0 0 0 0 0 0 0 0 0 0 1 1	0 0 0 0 0 0 0	0 0 0 0 0	0 0 0 0 0	0 0 0 0	0 0 0 0	0 0 0 0	0 0 0	0 0	0 0 0	0 0
Manslaughter by Negligence F  Forcible Rape F  Robbery F  M  Aggravated Assault F  Other Assaults F  Burglary F  LarcenyTheft F  Motor Vehicle Theft F  Arson F  Forgery & Counterfeiting F  Embezzlement F  M  Stolen Property-Buy, Possess, Receive F  M  M  M  M  Stolen Property-Buy, Possess, Receive F	0 0 0 0 0 0 0 0 0 5	0 0 0 0 0	0 0 0 0	0 0	0 0	0	0	0	0	0	
Forcible Rape  F  Robbery  F  M  Aggravated Assault  F  Other Assaults  F  Burglary  F  M  LarcenyTheft  M  Motor Vehicle Theft  F  Arson  F  Forgery & Counterfeiting  F  Fraud  F  Embezzlement  M  Stolen Property-Buy, Possess, Receive  F	0 0 0 0 0 0 0 5	0 0 0 0	0 0 0	0			0	0	۱	1	
Forcible Rape  F  Robbery  F  Robbery  F  M  Aggravated Assault  F  Other Assaults  F  Burglary  F  M  LarcenyTheft  M  Motor Vehicle Theft  F  Arson  F  Forgery & Counterfeiting  F  Fraud  F  Embezzlement  M  Stolen Property-Buy, Possess, Receive  F  M  M  M  Stolen Property-Buy, Possess, Receive  M  M  M  M  M  M  M  M  M  M  M  M  M	0 0 0 0 0 5 1	0 0 0	0		0				0	0	0
Robbery F  M Aggravated Assault F  Other Assaults F  Burglary F  LarcenyTheft F  Motor Vehicle Theft F  Arson F  Forgery & Counterfeiting F  Fraud F  Embezzlement F  Stolen Property-Buy, Possess, Receive F	0 0 0 0 5 1	0 0 0	0		0	0 0	0	0	0 0	0 0	0
Aggravated Assault  F  Other Assaults  F  Burglary  F  LarcenyTheft  M  Motor Vehicle Theft  F  Arson  F  Forgery & Counterfeiting  F  Embezzlement  F  M  Stolen Property-Buy, Possess, Receive  M  M  M  M  M  M  M  M  M  M  M  M  M	0 0 5 1	0	^	0	0	0	0	1	0	1	0
Aggravated Assault F  Other Assaults F  Burglary F  LarcenyTheft F  Motor Vehicle Theft F  Arson F  Forgery & Counterfeiting F  Fraud F  Embezzlement F  Stolen Property-Buy, Possess, Receive F	0 5 1		0	0	0	0	0	0	0	0	0
Other Assaults F  Burglary F  LarcenyTheft F  Motor Vehicle Theft F  Arson F  Forgery & Counterfeiting F  Fraud F  Embezzlement F  Stolen Property-Buy, Possess, Receive F	1	0	0	0	0	0	0	0	0	0	0
Burglary F  M  LarcenyTheft F  M  Motor Vehicle Theft F  Arson F  Forgery & Counterfeiting F  Fraud F  Embezzlement F  Stolen Property-Buy, Possess, Receive F		10	4	2	5	1	27	1	2	2	0
LarcenyTheft F  M Motor Vehicle Theft F  Arson F  Forgery & Counterfeiting F  Fraud F  Embezzlement F  Stolen Property-Buy, Possess, Receive F	0	0	0	0	0	0	9	0	0	1	0
LarcenyTheft         F           M         M           Motor Vehicle Theft         F           M         M           Arson         F           M         Forgery & Counterfeiting           Fraud         F           M         Embezzlement           F         M           Stolen Property-Buy, Possess, Receive         F           M         M	0	0	0	0	0	0	0	0	0	0	0
M M M M M M M M M M M M M M M M M M M	1 0	4 2	3 2	4 2	0	2 1	14 8	2 0	0 0	0 0	0 0
Arson F  Forgery & Counterfeiting F  Fraud F  Embezzlement F  Stolen Property-Buy, Possess, Receive F	0	0	0	0	1	1	2	0	0	0	0
Arson         F           M         M           Forgery & Counterfeiting         F           M         M           Fraud         F           M         M           Embezzlement         F           M         M           Stolen Property-Buy, Possess, Receive         F           M         M	0	0	1	0	0	0	7	0	0	0	0
Forgery & Counterfeiting F  M Fraud F  Embezzlement F  Stolen Property-Buy, Possess, Receive F  M	1 1	5 0	1 0	0	0 0	0	1	0 0	0 0	0	0 0
Fraud F  Embezzlement F  Stolen Property-Buy, Possess, Receive F  M	0	0	0	0	0	0	0	0	0	0	1
Fraud F  M Embezzlement F  Stolen Property-Buy, Possess, Receive F  M	0	0	0	0	0	0	0	0	0	0	0
Embezzlement F  M Stolen Property-Buy, Possess, Receive F  M	0	0	0	0	0	0	0	0	0	0	0
Stolen Property-Buy, Possess, Receive F M	0	0	0	0	0	0	0	0	0	0	0
M	0	0	0	0	0	0	1	0	0	0	0
	0	0	0	0	0	0	0	0	0	0	0
	2 0	5 0	3 0	0	0 0	2 0	12 0	1 0	0 0	0 0	1 0
M	0	0	0	1	0	0	1	0	0	0	0
Weapons-carrying, possession, etc F	0	0	0	0	0	0	0	0	0	0	0
Prostitution & Commercialized Vice F	0	0	0	0	0	0	0	0	0	0	0
M	0	1	0	0	0	0	1	0	0	0	0
Other Sex Offenses F	0	0	0	0	0	0	0	0 2	0	0	0
Drug Abuse Violations F	0	0	0	0	0	0	0	0	1	0	0
Gambling F	0 0	1 0	0 0	0	0 0	0	1 0	0 0	0 0	0 0	0 0
M	1	0	1	1	2	0	5	0	0	1	0
Offenses Against Family & Children F	0	0	1 0	0	0	0	1 0	1	1	0	0
Driving Under the Influence F	0	0	0	0	0	0 0	0	1	0 0	1 0	3 0
M	0	0	0	0	1	1	2	0	1	1	0
Liquor Laws F M	0	0	0	3	3	0 2	0 8	2	0 2	0	0
Drunkeness F	0	0	1	1	3	2	7	0	0	0	0
M Disorderly Conduct F	5 0	12 2	6	2 1	1 1	4 2	30 7	0	0 0	1 0	2 0
M M	0	0	0	0	0	0	0	0	0	0	0
Vagrancy F	0	0	0	0	0	0	0	0	0	0	0
All Other Offenses (except Traffic) F	2 0	7 0	6 6	10 5	10 8	9 1	44 20	2 0	1 0	0 0	0
M	1	4	7	0	3	2	17	0	0	0	0
Suspicion F M	0	1	3	4 5	7 5	0	15 29	0	0	0	0
Curfew and Loitering Law Violations F	0	1	7	5 4	10	6	29	0	0	0	0
M Runaway F			, ,	4	10						
GRAND TOTAL	0 0	0	1 6	3 2	2 5	4 2	10 16	0	0	0	0

# White Pine Co SO Arrests By Offenses and Age

22	23	24	25-29	30-34	35-39	40-44	45-49	50-54	55-59	60-64	over 64	Total >18	Grand Total
0	0	0	0	0	0	0	0	0	0	0	0	0	0
0	0	0	0	0	0	0	0	0	0	0	0	0	0
0	0	0	0	0	0	0	0	0	0	0	0	0	0
0	0	0	1	0	0	0	0	0	0	0	0	3	3
0	0	0	0	0	0 2	0	0	0	0	0	0	0	7
0	0	0	0	0	0	0	0	0	0	0	0	0	0 46
0	0	1	0	0	1	0	0	0	0	0	0	3	12
0	0	0	1 0	1 0	0	0 0	0	0	0	0	0	4 0	4 0
0	1 0	0	0	0	1	0	0	0	0	0	0	4	18 9
0	0	0	0	0	0	0	0	0	0	0	0	0	2
0	0	0	0	0	0	0	0	0	0	0	0	0	7
0	0	0	0	1	0	0	0	0	0	0	0	2	1 2
0	0	0	0	0	0	0	0	0	0	0	0	0	0
0	0	0	0	0	0	0	0	0	0	0	0	0	0
0	0	0	0	0	1	0	1	0	0	0	0	3	3
0 0	0 0	0	0	0 1	1 0	0	0	0	0	0 0	0	1 1	2
0	0	0	1 0	0	0	0	0	0	0	0	0	3 0	15 0
0	0	0	0	0	0	0	1	0	0	0	0	1	2 0
0	0	0	0	0	0	0	0	0	0	0	0	0	0
0	0	0	0	0	0	0	0	0	0	0	0	3	0 4
0	0	0	0	0	0	0	0	0	0	0	0	0	7
0	0	0	1	0	0	0	1	0	0	0	0	3	3
0	0	0	0	0	0	0	0	0	0	0	0	0	1 0
0	0	0	0	1 1	1 1	4 0	0	0	1 0	0	0	8 5	13 6
0	2	1	2	2	4 2	6 1	1 0	2	3 1	2	0	30 8	30 8
0	0	0	0	0	0	0	0	0	0	0	0	2	4
0	0	0	0	0	0	0	0	0	0	0	0	5	13
0	0	1	3	0	0	2	0	0	0	0	0	13	7 43
0	0	0	0	0	1 0	0	0	0	0	0	0	3	10
0	0	0	0	0	0	0	0	0	0	0	0	0	0
0	0	1	1	1	5 1	1	0	2	1 0	0	0	17 2	61 22
0	0	0	0	0	0	0	0 0	0	0	0 0	0	0	17 15
0	0	0	0	0	0	0	0	0	0	0	0	0	29 28
0 0	0	0 0	0	0	0	0 0	0	0 0	0 0	0	0 0	0 0	10
0	4	6	21	13	26	16	11	4	8	4	2	159	485

# Winnemucca PD Arrests By Offenses and Age

OFFENSE	SEX	10 & Under	11-12	13-14	15	16	17	Total <18	18	19	20	21
Murder	M F	0	0	0	0 0	0	0	0	0	0	0	0
Manada and Alanka and	М	0	0	0	0	0	0	0	0	0	0	0
Manslaughter by Negligence	F M	0	0	0	0	0	0	0	0	0	0	0
Forcible Rape	F M	0	0	0	0	0	0	0	0	0	0	0
Robbery	F	0	0	0	0	0	0	0	0	0	0	0
Aggravated Assault	M F	0	0	0 0	0	0	0	0	0	0	0	0
Aggravateu Assault	M	0	0	1	1	0	3	5	2	1	4	0
Other Assaults	F M	0	0	0	0	0	1	7	0	0	0	0
Burglary	F	1	0	0	0	1	0	2	1	1	0	0
LarcenyTheft	M F	0	1 0	5 0	2 1	1	5 2	14 4	2	0	1 0	1 0
Larceny men	M	0	0	0	0	1	1	2	0	1	0	0
Motor Vehicle Theft	F M	0	0	0	0	0	0	0	0	0	0	0
Arson	F	0	0	0	0	0	0	0	0	0	0	0
Forgery & Counterfeiting	M F	0	0	0	0	0	0	0	0	0	0	1
Forgery & Counterfeiting	M	0	0	0	0	0	0	0	0	0	0	0
Fraud	F M	0	0	0	0	0	0	0	0	1 0	1 0	0
Embezzlement	F	0	0	0 0	0	0	0	0	0	0	1	0
Stelen Branarty Buy Decess Bassiya	M F	0	0	0	0	0	1	1	0	0	1	0
Stolen Property-Buy, Possess, Receive	M	0	0	0	1	3	1	5	0	0	0	0
Vandalism	F	0	0	0	0	0	0	0	0	0	0	0
Weapons-carrying, possession, etc	M F	0	0	0 0	0	0	0	0	0	0	1 0	0 0
Donath star 0. Communication of Visc	М	0	0	0	0	0	0	0	0	0	0	0
Prostitution & Commercialized Vice	F M	0	0	0	0	0	0	0	0	0	0	0
Other Sex Offenses	F	0	0	0	0	0	0	0	0	0	0	0
Drug Abuse Violations	M F	0	0	0 0	0	2	3	5 2	1 0	2 0	0 0	0
	M	0	0	0	0	0	0	0	0	0	0	0
Gambling	F M	0	0	0	0	0	0	0	0	0	0	0
Offenses Against Family & Children	F	0	0	0	0	0	0	0	0	0	0	0
Driving Under the Influence	M F	0	0	0 0	0	1 0	1 0	2	1 0	2 0	0 0	0
Linna Laura	М	0	0	0	0	0	2	2	3	1	0	0
Liquor Laws	F M	0	0	0	1	0	1	3	0	0	0	0
Drunkeness	F	0	0	0	0	0	0	0	0	0	0	0
Disorderly Conduct	M F	0	2 0	2 0	5 2	0	0	9	1 0	1 0	0 0	4 0
	М	0	0	0	0	0	0	0	0	0	0	0
Vagrancy	F M	0	0	0	0	0	2	2	0	3	0	0 2
All Other Offenses (except Traffic)	F	0	0	0	0	0	0	0	1	0	0	2
Suspicion	M F	0	0	0 0	0	0	0	0	0	0	0 0	0
	М	0	0	1	0	2	0	3	0	0	0	0
Curfew and Loitering Law Violations	F M	0	0	0	1 2	5	3	1 12	0	0	0	0
Runaway	F	0	0	5	2	3	2	12	0	0	0	0
GRAND TOTAL		1	4	19	19	23	31	97	13	15	15	11

# Winnemucca PD Arrests By Offenses and Age

22	23	24	25-29	30-34	35-39	40-44	45-49	50-54	55-59	60-64	over 64	Total >18	Grand Total
0	0	0	0	0	0	0 0	0	0	0	0	0	0	0
0	0	0	0	0	0	0	0	0	0	0	0	0	0
0	0	0	0	0	0	0	0	0	0	0	0	0	0
0	0	0	0	0	0	0	0	0	0	0	0	0	0
0	0	0	0 0	0	0	0	0	0	0	0	0	0	0
0	0	0	0	0	0	0	0	0	0	0	0	0	0
5	3	1	2	5	6	6	2	0	1	0	0	38	43
0	0	0	0	3	2	5	1	0	1	0	0	12	13
0	0 0	2	0	0	1 0	1 0	0	0 0	0	0	0 0	9 2	16 4
0	0	1	2 2	1 0	2	1 2	0	1 0	0	0	0	12 6	26 10
1	0	0	0	0	0	0	0	0	0	0	0	2	4
0	0	0	0	0	0	0	0	0	0	0	0	0	0
0	0	0	0	0	0	0	0	0	0	0	0	0	0
0	0	1	0 0	2	0	0	0	0	0	0	0	4 2	4 2
0	0	0	1	0	0	3	0	0	0	0	0	5	5
0	0	0	0	0	0	0	0	0	0	0	0	3	0
0	0	0	0	0	0	0	0	0	0	0	0	1	1
1 0	0 0	0	0 0	1 0	0	0	0	0	0	0	0	3 0	4 0
0	0	0	0	1	0	0	0	0	0	0	1	2	7
0	0	0	0	0	1	2	1	0	0	0	0	5	5
0	0	0	0	0	0	0	0	0	0	0	0	0	0
0	0	0	0	0	0	0	0	0	0	0	0	0	0
0	1 0	0	0 0	0	0	0	0	0	0	0	0	0	2
1	0	0	2	0	0	1	0	0	1	0	0	8	13
0	0	0	0	0	0	0	0	0	0	0	0	0	0
0	0	0	0	0	0	0	0	0	0	0	0	0	0
0 0	0	0	0 0	0	0	0	0	0	0	0	0	0	0
0	0	0	1	2	0	5	2	4	2	1	0	20	22
0	0	0	0	0	0	0	0	0	0	0	0	4	6
0	0	0	1 0	0	0	0	0	0	0	0	0	2	3 4
0	0	0	0	0	0	0	0	0	0	0	0	0	0
1 0	2	1 0	3 0	5 1	4	1 1	2	0 1	1 0	0	1 0	27 8	36 10
0	0	0	0	0	0	0	0	0	0	0	0	0	0
0	0	0	0	0 4	7	7	3	0 2	0	0	0	0 44	0 46
0	0	1	0	2	1	0	0	0	0	0	0	7	7
0	0 0	0	0 0	0	0	0	0	0	0	0	0	0	0
0	0	0	0	0	0	0	0	0	0	0	0	0	3
0	0	0	0	0	0	0	0	0	0	0	0	0	1 12
0	0	0	0	0	0	0	0	0	0	0	0	0	12
10	7	12	21	30	30	36	12	9	9	2	3	235	332

# **Yerington PD Arrests By Offenses and Age**

OFFENSE	SEX	10 & Under	11-12	13-14	15	16	17	Total <18	18	19	20	21
Murder	M F	0	0	0	0	0	0	0	0	0	0	0
	М	0	0	0	0	0	0	0	0	0	0	0
Manslaughter by Negligence	F M	0	0	0	0	0	0	0	0	0	0	0
Forcible Rape	F	0	0	0	0	0	0	0	0	0	0	0
	М	0	0	0	0	0	0	0	0	0	0	0
Robbery	F M	0	0	0	0	0	0	0	0	0	0	0
Aggravated Assault	F	0	0	0	0	0	0	0	0	0	0	0
Other Assaults	M F	0	0	0	0	0	0	0	0	0	0	0
Other Assaults	<u>г</u> М	0	0	0	0	0	0	0	0	0	0	0
Burglary	F	0	0	0	0	0	0	0	0	1	0	0
LarcenyTheft	M F	0	0	0	0	0	0	0	0	0	0	0 0
Larceny-There	M	0	0	0	0	0	0	0	0	0	0	0
Motor Vehicle Theft	F	0	0	0	0	0	0	0	0	0	0	0
Arson	M F	0	0	0	0	0	0	0	0	0	0	0 0
7	M	0	0	0	0	0	0	0	0	0	0	0
Forgery & Counterfeiting	F	0	0	0	0	0	0	0	0	1	0	0
Fraud	M F	0	0	0	0	0	0	0	0	0	0	0 0
	М	0	0	0	0	0	0	0	0	0	0	0
Embezzlement	F M	0	0	0	0	0	0	0	0	0	0	0
Stolen Property-Buy, Possess, Receive	F	0	0	0	0	0	0	0	0	0	0	0
	М	0	0	0	0	0	0	0	0	0	0	0
Vandalism	F M	0	0	0	0	0	0	0	0	0	0	0
Weapons-carrying, possession, etc	F	0	0	0	0	0	0	0	0	0	0	0
	М	0	0	0	0	0	0	0	0	0	0	0
Prostitution & Commercialized Vice	F M	0	0	0	0	0	0	0	0	0	0	0
Other Sex Offenses	F	0	0	0	0	0	0	0	0	0	0	0
	M	0	0	0	0	0	0	0	0	0	0	0
Drug Abuse Violations	F M	0	0	0	0	0	0	0	0	0	0	0
Gambling	F	0	0	0	0	0	0	0	0	0	0	0
Offeren Against Family 9 Children	M F	0	0	0	0	0	0	0	0	0	0	0
Offenses Against Family & Children	M	0	0	0	0	0	0	0	0 2	0	0	0
Driving Under the Influence	F	0	0	0	0	0	0	0	0	0	0	0
Liquor Laws	M F	0	0	0	0	0	0	0	0	0	0	0 0
Liquoi Laws	M	0	0	0	0	0	0	0	0	0	0	0
Drunkeness	F	0	0	0	0	0	0	0	0	0	0	0
Disorderly Conduct	M F	0	0	0	0	0	0	0	0	0	0	0 0
Disorderly Conduct	M	0	0	0	0	0	0	0	0	0	0	0
Vagrancy	F	0	0	0	0	0	0	0	0	0	0	0
All Other Offenses (except Traffic)	M F	0	0	0	0	0	0	0	0	0	0	1 0
and the second (except frame)	M	0	0	0	0	0	0	0	0	0	0	0
Suspicion	F	0	0	0	0	0	0	0	0	0	0	0
Curfew and Loitering Law Violations	M F	0	0	0	0	0	0	0	0	0	0	0 0
-	М	0	0	0	0	0	0	0	0	0	0	0
Runaway	F	0	0	0	0	0	0	0	0	0	0	0
GRAND TOTAL		0	0	0	0	0	0	0	2	2	0	2

# **Yerington PD Arrests By Offenses and Age**

22	23	24	25-29	30-34	35-39	40-44	45-49	50-54	55-59	60-64	over 64	Total >18	Grand Total
0	0	0	0	0	0	0	0	0	0	0	0	0	0
0	0	0	0	0	0	0	0	0	0	0	0	0	0
0	0	0	0	0	0	0	0	0	0	0	0	0	0
0	0	0	0	0	0	0	0	0	0	0	0	0	0
0	0	0	0	0	0	0	0	0	0	0	0	5	5
0	0	0	0	0	1	0	1 0	0	0	0	0	2	2
0	0	0	0	0	0	0	0	0	0	0	0	0	0
0	0 0	0 0	0	0	0	2	0	0	0	0	0	1	2 1
0	0	0	0	0	1 0	1	0	0	0	0	0	2 0	2 0
0	0	0	0	0	0	0	0	0	0	0	0	0	0
0	0	0	0	0	0	0	0	0	0	0	0	0	0
0	0	0	0	0	0	0	0	0	0	0	0	0	0
0	0	0	0	0	0	0	0	0	0	0	0	1 0	1 0
0	0	0	0	0	0	0	0	0	0	0	0	0	0
0	0	0	0	0	0	0	0	0	0	0	0	0	0
0	0 0	0	0	0	0	0	0	0	0	0	0	0	0
0	0	0	0	0	0	0	0	0	0	0	0	0	0
0	0	0	0	0	0	0	0	0	0	0	0	0	0
0	0	0	0	0	0	0	0	0	0	0	0	0	0
0	0	0	0	0	0	0	0	0	0	0	0	0	0
0	0	0	0	0	0	0	0	0	0	0	0	0	0
0	0	0	0	0	0	0	0	0	0	0	0	0	0
0	0	0 0	0	0	0	0 0	0	0	0	0	0	0	0
0	0	0	0	0	0	0	0	0	0	0	0	0	0
0	1	2	5	4	5	3	3	3	1	1	1	31 6	31
0	0	0	0	0	0	0	0	0	0	0	0	0	0
0	0	0	0	0	1	0	0	0	0	0	0	1	0
0	0	0	0	0	0	0	0	0	0	0	0	0	0
0	0	0	0	0	0	0	0	0	0	0	0	0	0
0	0	0	0	0	0	0	0	0	0	0	0	0	0
0	1 0	0 0	1 0	0	0	3 1	1 0	0	1 0	0	0	8	8 1
0	0	0	0	0	0	0	0	0	0	0	0	0	0
0	0	0	0	0	0	0	0	0	0	0	0	0	0
0	0	0	0	0	0	0	0	0	0	0	0	0	0
0	0	0	0	0	0	0	0	0	0	0	0	0	0
0	3	2	7	5	11	10	5	5	3	2	1	60	60

# Hate Crime



# Department of Public Safety Division of Information Technology

PSIT's John Turcich staffs DPS display during 2003 legislative session

#### **Hate Crimes**

#### 2002

--It shall be unlawful for any person, maliciously and with specific intent to intimidate, harass, cause physical injury, or damage real or personal property of another person because of that person's race, color, religion, ancestry, or national origin.--

In April, 1990, a federal mandate to collect and report hate/bias crimes was passed by Congress.

Unlike other Uniform Crime Reporting data, which account for actual reported numbers of definite offenses, hate crime reporting requires rather subjective opinions regarding sensitive issues. This requires various law enforcement administrators to develop and utilize viable and appropriate responsive policies.

Accurate data collection for hate crime requires proper training of enforcement personnel in incident recognition as well as cooperation and desire of enforcement communities to report these offenses without influence of special interest groups, media and politics.

Criteria for recognizing and reporting hate crimes have been prepared and distributed to all law enforcement agencies in Nevada. Enforcement personnel training is periodically offered by the Nevada UCR Program and the Federal Bureau of Investigation.

Information reported in this category includes the offense in relation to the bias incident, motivation (anti-race, anti-religion, anti-sexual orientation, anti-ethnicity, etc.) and identification of victims' and offenders' sex, race and ethnicity.

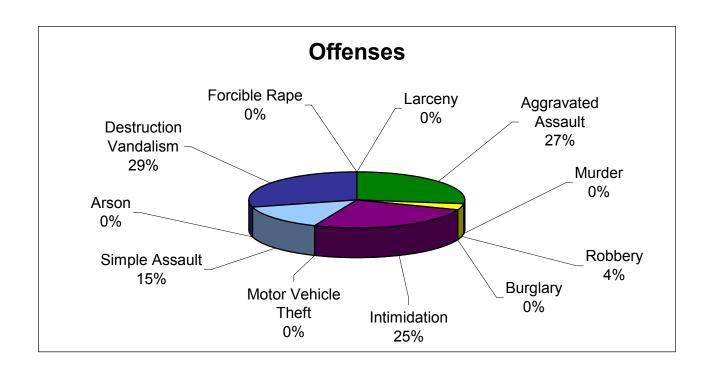
Nevada enforcement agencies reported 61 hate/bias incidents in 2002. There were 72 reported in 2001 and 85 in 2000.

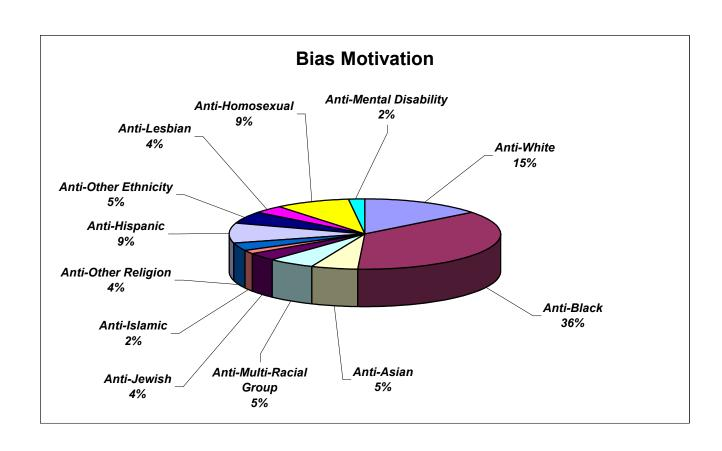
#### **Reported Hate Crimes**

MONTH	AGENCY	OFFENSE	LOCATION	MOTIVATION (ANTI)	VICTIM/ NUMBER	OFFENDER/ NUMBER
Jan	Reno PD	Burglary and	Drug Store/Medical Facilities	Anti Homosexual	Individual - 1	Unknown
		Intimidation				
	Las Vegas Metro PD	Forcible Rape	Parking Lot/Garage	Anti-Homosexual	Individual - 1	White - 1
	Las Vegas Metro PD	Destruction/Vandalism	Church/Synagogue/Temple	Anti-Islamic	Religious Org	Unknown
	Las Vegas Metro PD	Destruction/Vandalism	Residence/Home	Anti-Other Religion	Individual - 1	Unknown
	Las Vegas Metro PD	Destruction/Vandalism	Church/Synagogue/Temple	Anti-Other Religion	Religious Org	Unknown
	Las Vegas Metro PD	Destruction/Vandalism	Commercial/Office Building	Anti-Black	Individual - 1	Unknown
	Nye Co SO	Intimidation	Residence/Home	Anti-Other Ethnicity	Individual - 1	White - 2
Feb	Las Vegas Metro PD	Intimidation	Residence/Home	Anti-Black	Individual - 1	Unknown
	Las Vegas Metro PD	Simple Assault	Highway/ Alley/Street	Anti-Black	Individual - 1	White - 1
	Las Vegas Metro PD	Aggravated Assault	Highway/ Alley/Street	Anti-Black	Individual - 1	White - 1
	Las Vegas Metro PD	Destruction/Vandalism	Residence/Home	Anti-White	Individual - 1	Unknown
	Las Vegas Metro PD	Destruction/Vandalism	Residence/Home	Anti-Black	Individual - 1	Unknown
Mar	Reno PD	Robbery	Highway/ Alley/Street	Anti-Homosexual	Individual - 1	Black - 1
	Las Vegas Metro PD	Intimidation	Residence/Home	Anti-Hispanic	Individual - 1	Unknown
	Las Vegas Metro PD	Forcible Rape	Residence/Home	Anti-Jewish	Individual - 2	Unknown
	Las Vegas Metro PD	Destruction/Vandalism	Residence/Home	Anti-Black	Individual - 1	Unknown
	Las Vegas Metro PD	Simple Assault	Residence/Home	Anti-Hispanic	Individual - 1	Black - 1
	Las Vegas Metro PD	Intimidation	Residence/Home	Anti- Homosexual	Individual - 1	White - 1
	Las Vegas Metro PD	Intimidation	Residence/Home	Anti-Jewish	Individual - 2	Unknown
	Las Vegas Metro PD	Aggravated Assault	Residence/Home	Anti-Hispanic	Individual - 1	Black - 1
	North Las Vegas PD	Destruction/Vandalism	Church/Synagogue/Temple	Anti-Other Religion	Religious Org.	Unknown

MONTH	ACENCY	OFFENSE	LOCATION	MOTIVATION (ANTI)	VICTIM/	OFFENDER/
	AGENCY	OFFENSE	LOCATION	MOTIVATION (ANTI)		NUMBER
Apr	Las Vegas Metro PD	Simple Assault	Highway/Alley Street	Anti-Mental Disability	Individual/1	White/1
	Las Vegas Metro PD	Destruction/Damage/	Church/Synagogue/Ter	Other/Unknown	Multi-Racial	Unknown
		Vandalism			Group	
	Las Vegas Metro PD	Intimidation	Residence/Home	Anti-Black	Individual/1	White/1
	Washoe Co School	Destruction/Damage/	School/College	Anti-Hispanic	Society/Public	Unknown
		Vandalism				
	Washoe Co School	Destruction/Damage/	School/College	Anti-Hispanic	Society/Public	White/1
		Vandalism				
May	Las Vegas Metro PD	Intimidation	Convenience Store	Anti-Black	Individual/1	White/3
	Las Vegas Metro PD	Simple Assault	Hotel/Motel/etc.	Anti-Lesbian	Individual/1	Black/1
	Las Vegas Metro PD	Intimidation	Residence/Home	Anti-Black	Individual/1	White/1
	Reno PD	Intimidation	Residence/Home	Anti-Gay	Individual/1	White/1
Jun	Las Vegas Metro PD	Simple Assault	Highway/Alley/Street	Anti-Hispanic	Individual/1	White/1
	Las Vegas Metro PD	Aggravated Assault	Highway/Alley/Street	Anti-Homosexual	Individual/1	Black/1
	Las Vegas Metro PD	Aggravated Assault	Highway/Alley/Street	Anti-Black	Individual/1	White/1
	Reno PD	Destruction/ Vandalism	Hotel/Motel/etc.	Anti-Islamic	Individual/1	Unknown
Jul	Las Vegas Metro PD	Aggravated Assault	Highway/Alley/Street	Anti-Black	Individual/1	White/1
	Las Vegas Metro PD	Simple Assault	Highway/Alley/Street	Anti-White	Individual/1	Black/8
	Reno PD	Destruction/ Vandalism	Residence/Home	Anti-White	Individual/1	Unknown
	Reno PD	Aggravated Assault	Residence/Home	Anti-White	Individual/6	White/4
Aug	Reno PD	Intimidation	Residence/Home	Anti-Hispanic	Individual/2	White/1
Aug	North Las Vegas PD		Other/Unknown	Anti-Mhite	Individual/1	Black/2
		Aggravated Assault				
	Las Vegas Metro PD	Intimidation	Parking Lot/Garage	Anti-Black	Individual/1	Asian/4
	Las Vanas Matra DD	Dabban	0	A 4: A A 14: D i - l	Long allie di ale e a 174	Pacific Islander
	Las Vegas Metro PD	Robbery	Grocery/Supermarket	Anti-Multi-Racial	Individual/1	White/1
	Las Vegas Metro PD	Destruction/ Vandalism	Residence/Home	Anti-Black	Individual/1	Unknown
	Las Vegas Metro PD	Intimidation	Restaurant	Anti-Black	Individual/1	White/1
	Las Vegas Metro PD	Aggravated Assault	Restaurant	Anti-Other Ethnicity	Individual/3	White/1
	Las Vegas Metro PD	Aggravated Assault	Bar/Night Club	Anti-Black	Individual/1	White/1
	Las Vegas Metro PD	Simple Assault	Service/Gas Station	Anti-Asian/Pacific	Individual/1	White/1
				Islander		
Sep	Reno PD	Aggravated Assault	Highway/Alley/Street	Anti-Homosexual	Individual/2	White/3
	Las Vegas Metro PD	Destruction/ Vandalism	Residence/Home	Anti-Black	Individual/2	Unknown
	Las Vegas Metro PD	Intimidation	Church/Synagogue/Ten	Anti-Jewish	Individual/1	Unknown
Oct	Humboldt Co SO	Aggravated Offense	Field/Woods	Anti-American Indian	Individual/1	White/2
		Larceny/Intimidation				
	Las Vegas Metro PD	Destruction/ Vandalism	Construction Site	Anti-Black	Individual/1	Unknown
	Las Vegas Metro PD	Destruction/ Vandalism	Parking Lot/Garage	Anti-Black	Individual/1	Unknown
	Las Vegas Metro PD	Destruction/ Vandalism	Residence/Home	Anti-Multi-Racial	Individual/1	Unknown
Nov	Reno PD	Destruction/ Vandalism	Residence/Home	Anti-Homosexual	Individual/1	White
	Reno PD	Simple Assault	Parking Lot/Garage	Anti-Black	Individual/1	White/1
	Las Vegas Metro PD	Destruction/ Vandalism	Church/Synagogue/Ten		Religious Org/1	
	Las Vegas Metro PD	Intimidation	Residence/Home	Anti-Asian	Individual/1	White/2
	University of NV Reno	Intimidation	School/College	Anti-Lesbian	Individual/1	Unknown
Dec	Las Vegas Metro PD	Destruction/ Vandalism	Specialty Store	Anti-Other Ethnicity	Business/1	Unknown
Dec						
	Las Vegas Metro PD	Aggravated Assault	Parking Lot/Garage	Anti-Black	Individual/2	White/1

### Hate Crime by Offense and Bias Motivation





# **Drug & Liquor Arrests**



### **Nevada Division of Investigation**

2003 Tri Net Narcotics Task Force

### **ARRESTS - DRUG AND LIQUOR VIOLATIONS**

#### 2002

Due to the nature of the violations, along with exceptional interest and concern by public officials and citizens of Nevada, a special review is provided for drug and alcohol-related arrests. Tables on the following pages display the number and age of people arrested in 2002. Nevada Highway Patrol numbers are provided separately.

The information provided here should be of interest to social agencies involved in the study of drugs and alcohol problems in Nevada. The information pinpoints the predominant drug and liquor arrests in Nevada by age and identifies potential problem areas.

Nevada drug arrests for all agencies totalled 10,515 (includes arrests by Nevada Highway Patrol (NHP) and Nevada Division of Investigations (NDI). DUI arrests for all agencies totalled 13,590 (includes arrests by NHP).

Facts revealed by the table on drug violations for county and municipal agencies:

- 86.32% of juvenile arrests involved possession violations, 13.68% involved sale / manufacturing.
- 73.96% of adult arrests involved possession violations, 26.04% involved sale / manufacturing.
- -- Of the 9,621 drug arrests, 7,683 were male and 1,938 were female.
- The age group 21-29 accounted for most drug possession violations at 2,191 (30.1%).
- The age group 21-29 accounted for most drug sales/manufacturing violations at 823 (35.5%).

Facts revealed by the table on liquor violations for county and municipal agencies:

- 94.4% of juvenile arrests involved liquor laws, 5.6% were for driving under the influence (DUI).
- 41.8% of adult arrests involved liquor laws, 58.2% were for driving under the influence (DUI).
- A total of 9,100 adults were arrested for DUI, 81 juveniles were arrested.
- **Of** 9,181 DUI arrests in 2002, 7,579 were male, 1,602 were female.

Facts revealed by the tables on drug and DUI arrests for the Nevada Highway Patrol:

- A total of 747drug arrests and 4,409 DUI arrests.
- Of NHP drug arrests, 90.8% involved persons 18 years of age and older.
- **--** Of NHP DUI arrests, 97.6% involved persons 18 years of age and older.
- The age group 21-29 accounted for most NHP drug arrests with 281 (37.6%).
- The age group 21-29 accounted for most NHP DUI arrests with 755 (28.7%).

Facts revealed by the tables on drug arrests by NDI

- The age group 21-29 accounted for most NDI drug arrests with 108 (33.3%)
- A total of 324 drug arrests .


	Count	y and Munici	pal Drug an	nd Liquor A	rrests by Age -	2002	
Age	Sales & Manufacturing	Possession	Total	DUI	Liquor Laws	Total	Total Drug & Liquor Arrests
Under 10	0	6	6	1	2	3	9
10-12	7	37	44	0	11	11	55
13-14	42	238	280	3	161	164	444
15	29	252	281	7	219	226	507
16	60	326	386	22	347	369	755
17	61	397	458	48	635	683	1,141
Total Juvenile Arrests	199	1,256	1,455	81	1,375	1,456	2,911
18	84	279	363	124	536	660	1,023
19	96	365	461	209	705	914	1,375
20	93	326	419	237	543	780	1,199
21-29	823	2,191	3,014	2,667	963	3,630	6,644
30-39	606	1,730	2,336	2,483	1,218	3,701	6,037
40-49	330	942	1,272	2,111	1,606	3,717	4,989
50-59	68	164	232	900	744	1,644	1,876
60 & Over	16	12	28	369	209	578	606
Total Adult Arrests	2,116	6,009	8,125	9,100	6,524	15,624	23,749
Grand Total	2,315	7,265	9,580	9,181	7,899	17,080	26,660

		N	levada	a Divi	sion o	of Inve	estiga	tion A	rrest	s for I	Drug	Violat	ions,	2002				
		<10	10-12	13-14	15	16	17	Total <18	18	19	20	21-29	30-39	40-49	50-59	60+	Total	Total All Ages
Sales/Manufacturing Violations																		
Opium or cocaine and their derivatives	М	0	0	0	0	0	0	0	0	0	1	4	2	1	0	0	8	8
(morphine, heroin, codeine)	F	0	0	0	0	0	0	0	0	0	0	1	0	0	0	0	1	,
Marijuana	М	0	0	0	0	0	0	0	0	3	1	2	7	2	0	0	15	15
	F	0	0	0	0	0	0	0	0	0	0	0	1	3	0	0	4	4
Synthetic narcotics - Manufactured narcotics	м	0	0	0	0	0	1	1	4	4	3	36	27	10	4	2	90	91
that can cause true drug addiction (Demerol, meth)	F	0	0	0	0	1	0	1	1	2	2	9	7	5	1	0	27	28
Other dangerous, non- narcotic drugs	М	0	0	0	0	0	0	0	0	0	0	3	2	1	0	0	6	6
(barbiturates, Benzedrine)	F	0	0	0	0	0	0	0	0	0	0	0	1	0	0	0	1	1
Total Sales & Manufacturing		0	0	0	0	1	1	2	5	9	7	55	47	22	5	2	152	154
Possession Violations																	0	
	М	0	0	0	0	0	0	0	0	0	0	0	0	0	0	0	0	(
(morphine, heroin, codeine)	F	0	0	0	0	0	0	0	0	0	0	0	0	0	0	0	0	(
Marijuana	М	0	0	0	0	0	4	4	0	2	2	14	9	1	2	0	30	34
	F	0	0	0	0	0	1	1	2	0	0	1	5	1	0	0	9	1(
Synthetic narcotics - Manufactured narcotics	М	0	0	0	0	1	0	1	2	3	4	20	20	16	0	1	66	67
that can cause true drug addiction (Demerol, meth)	F	0	0	0	0	0	1	1	3	0	3	10	7	7	1	0	31	32
Other dangerous, non-	М	0	0	0	0	0	0	0	3	1	1	5	3	5	0	0	18	18
narcotic drugs (barbiturates, Benzedrine)	F	0	0	0	0	0	0	0	1	0	0	3	4	1	0	0	9	Ç
Total Possession		0	0	0	0	1	6	7	11	6	10	53	48	31	3	1	163	170
Total		0	0	0	0	2	7	9	16	15	17	108	95	53	8	3	315	324

			Ne	vada	High	way F	Patrol	Drug	Arre	ests k	оу Со	unty	/Age	2002	2			
	<10	10-12	13-14	15	16	17	Total <18	18	19	20	21-29	30-39	40-49	50-59	60+	Total >18	Age Unknown	Total All Ages
Carson	0	0	0	0	0	2	2	0	3	0	16	7	16	0	1	43	5	50
Churchill	0	0	0	0	0	0	0	0	0	0	1	4	2	0	0	7	0	7
Clark	0	0	0	2	2	1	5	5	11	0	99	69	45	7	3	239	16	260
Douglas	0	0	0	0	0	0	0	0	0	0	0	2	1	2	0	5	0	5
Elko	0	0	0	3	0	2	5	2	1	0	8	2	2	0	0	15	0	20
Esmeralda	0	0	0	0	0	0	0	0	0	0	3	9	4	1	0	17	0	17
Eureka	0	0	0	0	0	0	0	0	0	0	0	0	0	0	0	0	0	0
Humboldt	0	0	0	0	0	0	0	0	0	0	0	7	3	1	0	11	0	11
Lander	0	0	0	0	0	1	1	0	0	0	5	3	1	0	0	9	0	10
Lincoln	0	0	0	0	0	0	0	0	0	0	2	5	0	0	0	7	0	7
Lyon	0	0	0	0	0	0	0	0	0	0	4	2	3	0	0	9	1	10
Mineral	0	0	0	0	0	0	0	1	0	0	0	3	2	1	0	7	0	7
Nye	0	0	0	0	0	0	0	0	0	0	1	2	2	0	0	5	1	6
Pershing	0	0	0	0	0	0	0	0	0	0	2	2	1	0	0	5	0	5
Storey	0	0	0	0	0	0	0	0	0	0	0	0	1	0	0	1	0	1
Washoe	0	0	0	1	2	0	3	5	13	0	109	68	28	7	1	231	26	260
White Pine	0	0	0	0	0	0	0	0	0	0	6	1	1	0	0	8	0	8
Unk County*	0	0	0	0	0	2	2	0	4	0	25	14	10	5	1	59	2	63
Total	0	0	0	6	4	8	18	13	32	0	281	200	122	24	6	678	51	747

				Neva	da H	ighw	ay Patr	ol D	JI Ar	rests	by C	ount	y/Ag	e, 20	02			
	<10	10-12	13-14	15	16	17	Total <18	18	19	20	21-29	30-39	40-49	50-59	60+	Total >18	Age Unknown	Total All Ages
Carson	0	0	0	0	0	0	0	1	2	0	46	49	59	23	9	189	4	193
Churchill	0	0	0	0	0	0	0	0	1	0	6	9	10	3	0	29	1	30
Clark	0	0	0	0	0	3	3	6	7	0	321	265	202	67	35	903	17	923
Douglas	0	0	0	0	0	0	0	0	0	0	4	7	11	10	2	34	1	35
Elko	0	0	0	0	1	2	3	1	2	0	47	33	27	16	8	134	2	139
Esmeralda	0	0	0	0	1	0	1	0	0	0	0	2	4	0	0	6	0	7
Eureka	0	0	0	0	0	0	0	0	0	0	0	1	1	0	1	3	0	3
Humboldt	0	0	0	0	0	0	0	0	0	0	4	6	11	4	6	31	0	31
Lander	0	0	0	0	0	0	0	0	0	0	3	4	4	3	2	16	0	16
Lincoln	0	0	0	0	0	0	0	0	0	0	2	3	4	3	1	13	0	13
Lyon	0	0	0	0	0	0	0	0	1	0	10	15	14	6	6	52	0	52
Mineral	0	0	0	0	0	0	0	0	0	0	0	2	5	1	0	8	0	8
Nye	0	0	0	0	0	0	0	0	0	0	3	8	16	8	1	36	1	37
Pershing	0	0	0	0	0	0	0	0	0	0	2	0	2	0	0	4	0	4
Storey	0	0	0	0	0	0	0	0	0	0	1	1	3	0	0	5	0	5
Washoe	1	0	0	1	3	0	5	6	20	0	225	220	197	77	30	775	13	793
White Pine	0	0	0	0	0	0	0	2	0	0	3	4	5	4	4	22	0	22
Unknown Co	0	0	0	0	0	5	5	5	8	0	78	76	86	31	16	300	6	311
Total	1	0	0	1	5	10	17	21	41	0	755	705	661	256	121	2,560	45	2622

# **Stolen Property**



### **Nevada Highway Patrol**

Las Vegas Dispatchers Freda McNight and Brandy Estes discuss a call

### STOLEN AND RECOVERED PROPERTY VALUES

2002

Supplementary reports relating to stolen and recovered property provide information on the estimated value of such property. Investigating officers have the obligation to assess the value of property stolen and recovered in each crime index offense. Officers are guided by the following instructions:

- 1. Use fair market value for items subject to depreciation
- 2. Use wholesale cost of goods stolen from retail establishments
- 3. Use victim's evaluation of non-depreciable items
- 4. Use cost of replacement to victims for new or almost new items

There was over \$181 million dollars worth of property reported stolen in Nevada during 2002. This value does not include the value of property damaged due to vandalism, malicious mischief or arson. Following are some pertinent facts regarding stolen property in Nevada in 2002:

- Property stolen totaled \$206,892,643
- Property recovered totaled \$54,621,926
- The rate of recovery was 26.4
- The property type with the highest recovery percentage was motor vehicles at 50.58%
- The average rate of recovery for property stolen excluding motor vehicles was 3.05
- Stolen property, excluding motor vehicles, was valued at \$105,251,640 with \$3,214,274 recovered

### Breakdown by Type and Value of Property Stolen and Recovered

Property Type	199	98	199	99	200	00	200	)1	2002		
	Stolen	Recovered									
Currency, Notes, Etc	\$15,626,405	\$201,631	\$15,107,180	\$130,677	\$15,543,755	\$400,663	\$19,313,306	\$189,382	\$17,029,244	\$267,407	
Jewelry, Precious Metals	\$19,112,906	\$691,038	\$15,252,607	\$573,894	\$15,669,206	\$377,306	\$23,888,197	\$363,900	\$21,071,680	\$265,508	
Clothing & Furs	\$3,916,724	\$377,405	\$3,040,100	\$239,740	\$4,562,063	\$371,402	\$3,237,617	\$325,351	\$3,695,333	\$281,788	
Locally Stolen Motor Vehicles	\$101,053,201	\$50,014,196	\$62,908,487	\$39,935,047	\$55,873,455	\$32,600,713	\$75,386,587	\$36,678,685	\$101,641,004	\$51,407,652	
Office Equipment	\$5,264,697	\$124,951	\$4,236,565	\$180,797	\$5,146,771	\$250,954	\$4,298,960	\$131,967	\$5,912,897	\$128,044	
TVs, Radios, VCRs, Cameras	\$9,617,768	\$253,275	\$9,776,186	\$252,785	\$10,711,999	\$319,684	\$11,662,327	\$244,505	\$13,732,936	\$311,624	
Firearms	\$1,446,103	\$111,925	\$895,979	\$121,846	\$950,716	\$88,925	\$1,028,364	\$65,128	\$1,221,959	\$89,266	
Household Goods	\$2,381,701	\$112,021	\$1,791,135	\$95,958	\$2,175,631	\$82,325	\$2,167,093	\$169,572	\$2,766,646	\$68,015	
Consumable Goods	\$344,583	\$72,636	\$1,753,576	\$972,517	\$710,198	\$89,111	\$7,240,303	\$157,787	\$2,010,281	\$213,783	
Livestock	\$108,822	\$14,837	\$670,502	\$32,838	\$590,571	\$134,573	\$51,908	\$5,216	\$108,820	\$8,650	
Miscellaneous	\$31,817,674	\$1,652,030	\$26,778,617	\$2,313,272	\$29,638,367	\$1,961,428	\$33,447,226	\$1,421,254	\$37,701,844	\$1,580,190	
	1	,		,		1		1			
Total	\$190,690,584	\$53,625,945	\$142,210,934	\$44,849,372	\$141,572,731	\$36,677,083	\$181,721,890	\$39,752,745	\$206,892,643	\$54,621,926	

	Boulder	Carlin	Carson	Churchill	Clark Co	Douglas			Esmeralda
Property Type	PD	PD	so	so	Schl Dist PD	so	Elko PD	Elko SO	so
Currency									
Stolen	\$7,186	\$1,877	\$135,252	\$20,180	\$38,212	\$128,614	\$33,716	\$20,103	\$50
Recovered	\$2,367	\$180	\$3,836	\$12	\$1,418	\$10,340	\$323	\$154	\$0
% Recovered	32.9%	9.6%	2.8%	0.1%	3.7%	8.0%	1.0%	0.8%	0.0%
Jewelry									
Stolen	\$43,024	\$31,573	\$197,071	\$10,805	\$7,007	\$101,787	\$47,499	\$34,354	\$0
Recovered	\$0	\$0	\$290	\$4,600	\$450	\$2,356	\$1,833	\$2,949	\$0
% Recovered	0.0%	0.0%	0.1%	42.6%	6.4%	2.3%	3.9%	8.6%	0.0%
Clothing									
Stolen	\$0	\$35	\$9,331	\$26,894	\$3,110	\$14,643	\$19,937	\$2,064	\$0
Recovered	\$0	\$35	\$1,165	\$540	\$300	\$588	\$539	\$149	\$0
% Recovered	0.0%	100.0%		2.0%	9.6%		2.7%	7.2%	
Motor Vehicle									
Stolen	\$440,700	\$20,700	\$3,906,911	\$186,660	\$545,360	\$469,623	\$262,983	\$308,400	\$250
Recovered	\$350,038	\$20,700	\$1,577,208	\$140,000	\$449,741	\$330,003			\$250
% Recovered	79.4%	100.0%		75.0%	82.5%		92.9%	97.8%	100.0%
Office Equipm									
Stolen	\$5,024	\$3,098	\$14,132	\$1,500	\$94,551	\$17,450	\$11,232	\$3,011	\$500
Recovered	\$3,000	\$3,098	\$0	\$0	\$23,699	\$0	\$330	\$186	\$0
% Recovered	59.7%	100.0%		0.0%	25.1%	•	2.9%		
TV, VCR, Cam		100.070	0.070	0.070	20.170	0.070	2.070	0.270	0.070
Stolen	\$4,778	\$1,825	\$235,847	\$16,615	\$206,930	\$95,880	\$37,679	\$14,203	\$160
Recovered	\$0	\$3	\$7,582	\$1,800	\$25,722	\$6,374	\$3,271	\$1,600	\$160
% Recovered	0.0%	0.2%		10.8%	12.4%		8.7%	11.3%	
Firearm	0.070	0.270	0.270	10.070	12.470	0.070	0.1 70	11.070	100.070
Stolen	\$3,910	\$600	\$14,179	\$2,212	\$0	\$18,555	\$4,744	\$7,875	\$0
Recovered	\$2,185	\$150	\$2,500	\$200	\$0	\$3,800	\$575	\$500	\$0
% Recovered	55.9%	25.0%		9.0%	0.0%		12.1%		
Household Go		20.070	17.070	0.070	0.070	20.070	12.170	0.070	0.070
Stolen	\$0	\$175	\$4,614	\$11,160	\$0	\$2,879	\$15,449	\$47,996	\$0
Recovered	\$0	\$0	\$50	\$3,330	\$0 \$0	\$0	\$421	\$295	\$0 \$0
% Recovered	0.0%	0.0%		29.8%	0.0%		2.7%	0.6%	0.0%
Consumable (		0.070	1.170	20.070	0.070	0.070	2.1 /0	0.070	0.070
Stolen	\$1,230	\$652	\$5,342	\$21,459	\$622	\$2,306	\$4,023	\$2,443	\$0
Recovered	\$2,525	\$0	\$2,055	\$1,422	\$191	\$997	\$1,407	\$1,598	\$0 \$0
% Recovered	205.3%	0.0%		6.6%	30.7%		35.0%	φ1,550 65.4%	
Livestock	200.070	0.070	30.570	0.070	30.7 70	TO.2 /0	33.070	00.470	0.070
Stolen	\$0	\$495	\$208	\$3,105	\$0	\$4,000	\$0	\$1,200	\$0
Recovered	\$300	\$200	\$0	\$2,145	\$0 \$0	\$4,000	\$0	\$0	\$0 \$0
% Recovered	0.0%	40.4%		69.1%	0.0%		0.0%		
Misc.	0.076	40.4 /0	0.076	03.170	0.0 /6	100.076	0.0 /6	0.0 /6	0.0 /6
Stolen	¢205 /10	\$9,911	¢404 500	¢E6 0E2	¢404_400	¢267.252	¢00 60E	\$115,790	¢16 920
Recovered	\$385,419 \$120,420	\$9,911 \$4,221	\$491,589 \$2,000	\$56,853 \$11,010	\$401,499 \$6,175	\$267,353 \$34,394	\$17,608	\$6,604	\$16,820 \$40
% Recovered	31.2%	\$4,221 42.6%		19.4%	\$6,175 1.5%		17.8%		
TOTALS	31.270	42.0%	0.4%	13.470	1.0%	12.370	17.0%	3.1 %	U.Z 70
	¢004.074	¢70.044	¢5 04 4 470	¢0F7 / 40	¢1 207 204	¢1 100 000	¢525 0.47	¢EE7 400	¢47 700
Stolen	\$891,271	\$70,941	\$5,014,476 \$1,506,686	\$357,443	\$1,297,291	\$1,123,090	\$535,947		\$17,780
Recovered	\$480,835	\$28,587	\$1,596,686	\$165,059	\$507,696	\$392,852			\$450
% Recovered	53.9%	40.3%	31.8%	46.2%	39.1%	35.0%	50.5%	56.6%	2.5%

Property Type	Eureka SO	Fallon PD	Henderson PD	Humboldt SO	Lander SO	LV Metro PD	Lincoln SO	Lovelock PD	Lyon SO
Currency									
Stolen	\$0	\$19,995	\$895,780	\$31,802	\$5,961	\$13,680,351	\$2,710	\$2,138	\$37,509
Recovered	\$0	\$891	\$30,413	\$0	\$241	\$49,446	\$691	\$0	\$1,507
% Recovered	0.0%	4.5%		0.0%	4.0%	0.4%	25.5%	0.0%	4.0%
Jewelry									
Stolen	\$0	\$4,084	\$1,292,029	\$16,400	\$3,055	\$15,860,363	\$31	\$0	\$95,271
Recovered	\$0	\$995	\$29,787	\$0	\$0	\$153,007	\$0	\$0	\$11,884
% Recovered	0.0%	24.4%	. ,	0.0%	0.0%	1.0%	0.0%	0.0%	12.5%
Clothing									
Stolen	\$500	\$1,730	\$261,502	\$869	\$880	\$2,843,938	\$996	\$6,125	\$3,617
Recovered	\$0	\$18	\$19,968	\$0	\$0	\$221,165	\$0	\$0	\$130
% Recovered	0.0%	1.0%		0.0%	0.0%	7.8%	0.0%	0.0%	3.6%
Motor Vehicle									
Stolen	\$4,850	\$99.516	\$12,309,791	\$29,850	\$18,503	\$55,602,945	\$5,500	\$5,000	\$290,833
Recovered	\$4,850	\$92,195	\$9,984,192	\$27,800	\$12,002	\$17,124,428	\$3,500	\$5,000	\$232,015
% Recovered	100.0%	92.6%		93.1%	64.9%	30.8%	63.6%	100.0%	79.8%
Office Equipm		02.070	01.170	00.170	01.070	00.070	00.070	100.070	10.070
Stolen	\$730	\$1,259	\$355,714	\$0	\$5,735	\$4,667,565	\$0	\$155	\$3,795
Recovered	\$0	\$100	\$3,809	\$0	\$0	\$55,497	\$0	\$0	\$0
% Recovered	0.0%	7.9%		0.0%	0.0%	1.2%	0.0%	0.0%	0.0%
TV, VCR, Cam			1.170	0.070	0.070	1.270	0.070	0.070	0.070
Stolen	\$100	\$6,557	\$1,039,785	\$20,251	\$10,603	\$8,143,853	\$132	\$1,905	\$97,725
Recovered	\$0	\$448	\$24,219	\$0	\$339	\$140,677	\$132	\$100	\$4,362
% Recovered	0.0%	6.8%		0.0%	3.2%	1.7%	100.0%	5.2%	4.5%
Firearm	0.070	0.070	2.570	0.070	J.Z /0	1.770	100.070	J.Z /0	7.570
Stolen	\$0	\$3,410	\$68,395	\$4,620	\$3,225	\$648,437	\$1,110	\$200	\$9,764
Recovered	\$0 \$0	\$350	\$24,108	ψ <del>4</del> ,020 \$0	\$600	\$5,564	\$0	\$0	\$3,400
% Recovered	0.0%	10.3%		0.0%	18.6%	0.9%	0.0%	0.0%	34.8%
Household Go		10.570	33.270	0.070	10.070	0.570	0.070	0.070	34.070
Stolen	\$225	\$2,315	\$139,199	\$1,886	\$17,924	\$1,379,633	\$207	\$50	\$20,042
Recovered	\$0	\$150	\$6,794	\$1,000	\$1,039	\$15,529	\$6	\$30 \$0	\$210
% Recovered	0.0%	6.5%		0.0%	ψ1,039 5.8%	1.1%	2.9%	0.0%	1.0%
Consumable (		0.5 /6	4.570	0.076	3.0 /0	1.170	2.970	0.076	1.0 /0
Stolen	\$1,051	\$308	\$90,117	\$4,212	\$1,793	\$511,194	\$3	\$152	\$6,541
Recovered	\$1,031 \$24	\$300 \$194	\$95,893	\$50	ψ1,795 \$25	\$79,938	\$0	\$40	\$809
% Recovered	2.3%	63.0%		1.2%	1.4%	15.6%	0.0%	26.3%	12.4%
Livestock	2.3 /0	03.0 /0	100.476	1.2/0	1.4 /0	13.0 /6	0.0 /6	20.376	12.470
Stolen	\$0	\$0	\$300	\$45,000	\$0	¢24 452	\$0	\$0	<b>¢e 500</b>
Recovered						\$21,452			\$6,500 \$1,700
	\$0	\$0	\$0	\$0	\$0	\$300	\$0	\$0 0.0%	\$1,700
% Recovered Misc.	0.0%	0.0%	0.0%	0.0%	0.0%	1.4%	0.0%	0.0%	26.2%
	<b>ድጋድ 240</b>	<b>CO2 246</b>	<b>\$2.492.026</b>	<b>¢</b> E0 117	¢42.004	¢24 520 452	¢E 440	¢4.700	¢240.004
Stolen	\$25,348	\$82,316	\$2,183,926	\$58,117 \$245	\$43,801 \$0.305	\$24,530,152 \$624,176	\$5,440 \$121	\$4,780 \$301	\$349,094 \$31,572
Recovered % Recovered	\$269 1.1%	\$12,423 15.1%	\$104,936	\$845 1.5%	\$9,395	\$624,176 2.5%	\$121 2.2%	\$391 8.3%	\$31,572
TOTALS	1.1%	15.1%	4.8%	1.5%	21.4%	2.5%	2.2%	8.2%	9.0%
	¢22.004	¢224_400	¢10 coc coc	¢242.007	¢111 400	¢127 000 000	¢16 100	<u></u>	¢000 600
Stolen	\$32,804		\$18,636,538	\$213,007	\$111,480	\$127,889,883	\$16,129	\$20,505	\$920,692
Recovered	\$5,143 15.7%		\$10,324,119	\$28,695	\$23,641	\$18,469,727	\$4,450 27.6%	\$5,531	\$287,588
% Recovered	15.7%	48.7%	55.4%	13.5%	21.2%	14.4%	27.6%	27.0%	31.2%

					-		•			
Property Type	Mesquite PD	Mineral SO	NLVPD	Nye SO	Pershing SO	Reno PD	Sparks PD	Storey SO	TMCC PD	UNLV PD
Currency										
Stolen	\$16,930	\$6,773	\$631,956	\$38,202	\$2,343	\$636,438	\$341,453	\$4,385	\$180	\$18,755
Recovered	\$780	\$2,062	\$9,435	\$2,288	\$71	\$38,662	\$107,183	\$122	\$0	\$502
% Recovered	4.6%	30.4%	1.5%	6.0%	3.0%	6.1%	31.4%	2.8%	0.0%	2.7%
Jewelry										
Stolen	\$116,493	\$7,285	\$1,321,977	\$15,450	\$3,760	\$1,073,006	\$400,306	\$1,331	\$500	\$62,811
Recovered	\$2,500	\$500	\$9,381	\$3,000	\$0	\$10,906	\$28,521	\$0	\$0	\$0
% Recovered	2.1%	6.9%	0.7%	19.4%	0.0%	1.0%	7.1%	0.0%	0.0%	0.0%
Clothing										
Stolen	\$440	\$214	\$207,169	\$8,870	\$360	\$158,562	\$48,484	\$0	\$135	\$9,159
Recovered	\$430	\$0	\$4,170	\$2,385	\$0	\$13,654	\$7,524	\$0	\$125	\$1,685
% Recovered	97.7%	0.0%	2.0%	26.9%		8.6%	15.5%	0.0%	92.6%	18.4%
Motor Vehicle										
Stolen	\$51,000	\$0	\$14,324,075	\$538,280	\$29,200	\$7,596,817	\$2,490,217	\$1,000	\$7,000	\$345,445
Recovered	\$41,000	\$0	\$10,533,263	\$423,850	\$700	\$6,183,468	\$2,099,977	\$1,000	\$7,000	\$206,460
% Recovered	80.4%	0.0%	73.5%	78.7%		81.4%	84.3%	100.0%	100.0%	59.8%
Office Equipm		0.070	. 0.0 / 0	1 0.1. 70	=::/0	0,0	0070		100.070	00.070
Stolen	\$880	\$0	\$48,289	\$14,345	\$0	\$352,770	\$159,601	\$0	\$5,600	\$7,706
Recovered	\$0	\$0	\$715	\$8,200	\$0	\$13,136	\$8,468	\$0	\$0	\$0
% Recovered	0.0%	0.0%	1.5%	57.2%	•	3.7%	5.3%	0.0%	0.0%	0.0%
TV, VCR, Cam		0.070	1.070	07.270	0.070	0.770	0.070	0.070	0.070	0.070
Stolen	\$6,663	\$5,101	\$1,736,023	\$23,670	\$7,198	\$922,619	\$614,213	\$15,858	\$10,004	\$81,316
Recovered	\$1,009	\$1,256	\$28,198	\$12,850	\$0	\$10,566	\$27,982	\$430	\$110	\$2,636
% Recovered	15.1%	24.6%	1.6%	54.3%	•	1.1%	4.6%	2.7%	1.1%	3.2%
Firearm	10.170	24.070	1.070	04.070	0.070	1.170	4.070	2.1 70	1.170	0.270
Stolen	\$150	\$175	\$129,647	\$30,150	\$1,300	\$122,425	\$74,042	\$0	\$0	\$0
Recovered	\$0	\$0	\$700	\$11,700	\$0	\$4,210	\$22,135	\$0 \$0	\$0 \$0	\$0 \$0
% Recovered	0.0%	0.0%	0.5%	38.8%		3.4%	29.9%	0.0%	0.0%	0.0%
Household Go		0.070	0.570	30.070	0.070	3.470	23.370	0.070	0.070	0.070
Stolen	\$43	\$1,456	\$188,686	\$17,820	\$0	\$223,901	\$577,956	\$9,861	\$0	\$0
Recovered	\$0	\$1,430	\$1,972	\$8,745	\$0 \$0	\$4,846	\$22,088	\$0	\$0 \$0	\$0 \$0
% Recovered	0.0%	0.0%	1.0%	49.1%		2.2%	3.8%	0.0%	0.0%	0.0%
Consumable (		0.0 /6	1.076	43.170	0.076	2.2 /0	3.0 /6	0.076	0.076	0.0 /6
Stolen	\$1,266	\$1,117	\$589,633	\$434	\$87	\$23,172	\$719,270	\$0	\$0	\$644
Recovered	\$1,200	\$22	\$11,537	\$430	\$0 \$0	\$7,388	\$5,486	\$0 \$0	\$0 \$0	\$0
% Recovered	6.9%	۶۷۷ 2.0%		99.1%		31.9%	0.8%		0.0%	
Livestock	0.9%	2.0%	2.0%	99.176	0.076	31.9%	0.6%	0.0%	0.0%	0.0%
Stolen	¢ο	<b>ም</b> ስ	¢12.070	<b>ም</b> ለ	<b>\$700</b>	¢1 065	<b>\$</b> 0	ΦO	ΦO	¢ο
	\$0 ©0	\$0 \$0	\$12,970	\$0 \$0	\$700	\$1,965	\$0 \$0	\$0 ©0	\$0 \$0	\$0 ©0
Recovered	\$0	\$0	\$0	\$0	\$0	\$0	\$0	\$0	\$0	\$0
% Recovered	0.0%	0.0%	0.0%	0.0%	0.0%	0.0%	0.0%	0.0%	0.0%	0.0%
Misc.	<b>000 045</b>	<b>#04.004</b>	<b>60.040.470</b>	<b>0457.070</b>	£40.000	<b>¢</b> 0 FF0 000	<b>0040.070</b>	<b>#</b> 20,000	<b>ው</b> ር ዕዕር	<b>#</b> 00 000
Stolen	\$33,045	\$21,604	\$2,949,179	\$157,673	\$49,663	\$3,556,902	\$616,376 \$374,430	\$32,922	\$5,335	\$69,906
Recovered	\$3,156	\$2,924	\$114,102	\$77,472	\$2,583	\$64,010	\$274,120	\$1,000	\$0	\$7,446
% Recovered	9.6%	13.5%	3.9%	49.1%	5.2%	1.8%	44.5%	3.0%	0.0%	10.7%
TOTALS	M000 045	<b>0.40. 7</b> 0.5	Фоо 400 oo :	<b>MO4433</b> :	00101	<b>044000 ===</b>	<b>MO 044 045</b>	<b>005.05</b>	#00 == <i>i</i>	<b>0505 7</b> 15
Stolen	\$226,910	\$43,725	\$22,139,604	\$844,894	\$94,611	\$14,668,577	\$6,041,918	\$65,357	\$28,754	\$595,742
Recovered	\$48,962	\$6,764	\$10,713,473	\$550,920	\$3,354	\$6,350,846	\$2,603,484	\$2,552	\$7,235	\$218,729
% Recovered	21.6%	15.5%	48.4%	65.2%	3.5%	43.3%	43.1%	3.9%	25.2%	36.7%

Property Type	UNR PD	Washoe SO	Washoe Schools PD	Wendover PD	White Pine SO	Winnemucca PD	Yerington PD	Total By Property
Currency								
Stolen	\$6,363	\$136,989	\$6,276	\$38,410	\$14,870	\$42,248	\$25,237	\$17,029,244
Recovered	\$0	\$66	\$448	\$640	\$1,828	\$1,502	\$0	\$267,407
% Recovered	0.0%	0.0%	7.1%	1.7%	12.3%	3.6%	0.0%	· ·
Jewelry								
Stolen	\$230	\$309,024	\$1,487	\$7,875	\$412	\$5,380	\$0	\$21,071,680
Recovered	\$200	\$1,777	\$180	\$0	\$112	\$280	\$0	\$265,508
% Recovered	87.0%	0.6%	12.1%	0.0%	27.2%	5.2%	0.0%	1.3%
Clothing								
Stolen	\$515	\$55,389	\$559	\$1,761	\$165	\$7,240	\$140	\$3,695,333
Recovered	\$1	\$79	\$259	\$300	\$135	\$6,344	\$100	\$281,788
% Recovered	0.2%	0.1%	46.3%	17.0%	81.8%	87.6%	71.4%	7.6%
<b>Motor Vehicle</b>								
Stolen	\$17,267	\$1,290,318	\$15,000	\$188,500	\$21,250	\$217,260	\$0	\$101,641,004
Recovered	\$12,500	\$636,557	\$0	\$137,500	\$12,100	\$212,460	\$0	\$51,407,652
% Recovered	72.4%		0.0%	72.9%	56.9%	97.8%	0.0%	
Office Equipm								
Stolen	\$30,528	\$89,694	\$10,437	\$5,814	\$0	\$0	\$1,782	\$5,912,897
Recovered	\$0	\$6,235	\$1,471	\$100	\$0	\$0	\$0	\$128,044
% Recovered	0.0%	7.0%	14.1%	1.7%	0.0%	0.0%	0.0%	· ·
TV, VCR, Came								
Stolen	\$43,616	\$260,001	\$11,502	\$10,582	\$29,738	\$17,674	\$2,330	\$13,732,936
Recovered	\$1,391	\$5,337	\$260	\$1,783	\$275	\$753	\$0	\$311,624
% Recovered	3.2%	2.1%	2.3%	16.8%	0.9%	4.3%	0.0%	· ·
Firearm								
Stolen	\$0	\$56,264	\$0	\$1,150	\$2,350	\$12,660	\$410	\$1,221,959
Recovered	\$0	\$3,464	\$0	\$200	\$0	\$2,925	\$0	\$89,266
% Recovered	0.0%	6.2%	0.0%	17.4%	0.0%	23.1%	0.0%	
Household Go								
Stolen	\$80	\$82,919	\$1,798	\$5,009	\$2,663	\$9,046	\$1,655	\$2,766,646
Recovered	\$0	\$2,006	\$0	\$396	\$93	\$45	\$0	\$68,015
% Recovered	0.0%	2.4%	0.0%	7.9%	3.5%	0.5%	0.0%	· ·
Consumable G								
Stolen	\$2	\$6,421	\$13	\$679	\$2,214	\$10,890	\$991	\$2,010,281
Recovered	\$0	\$824	\$13	\$92	\$87	\$649	\$0	\$213,783
% Recovered	0.0%		100.0%	13.5%	3.9%	6.0%	0.0%	
Livestock								
Stolen	\$325	\$10,600	\$0	\$0	\$0	\$0	\$0	\$108,820
Recovered	\$0	\$0	\$0	\$0	\$0	\$5	\$0	\$8,650
% Recovered	0.0%		0.0%	0.0%	0.0%	0.0%	0.0%	· ·
Misc.								
Stolen	\$36,174	\$887,464	\$16,471	\$28,806	\$18,106	\$92,306	\$3,018	\$37,701,844
Recovered	\$1,300	\$32,226	\$2,836	\$2,789	\$4,156	\$3,240	\$230	\$1,580,190
% Recovered	3.6%		17.2%	9.7%	23.0%	3.5%	7.6%	
TOTALS			,,,	- /-				
Stolen	\$135,099	\$3,185,083	\$63,543	\$288,586	\$91,767	\$414,704	\$35,563	\$206,892,643
Recovered	\$15,392	\$688,571	\$5,467	\$143,800	\$18,785	\$228,203	\$330	\$54,621,926

# **Enforcement Personnel**



### **Nevada Highway Patrol**

NHP Honor Guard 2003

#### **ENFORCEMENT PERSONNEL EMPLOYMENT DATA**

2002

The Uniform Crime Reporting Program in Nevada compiles information on enforcement personnel statewide. Included are the total number of sworn and civilian support personnel with each agency broken out by gender. Also provided in this section are ratios of police to population.

A wide variety of factors unique to different jurisdictions affect the number of employees utilized by various law enforcement agencies to enable them to fulfill their service requirements. Because of this, persons attempting to make comparisons of population/enforcement personnel ratios between agencies/jurisdictions should do so cautiously. The State of Nevada, especially, with highly transient and seasonal population variations, has enforcement requirements which differ from many other jurisdictions.

Usage of the term "full-time sworn", when referring to enforcement personnel, does not necessarily mean they are engaged in what the public generally perceives as "regular" police duties, such as investigations, patrol, deterrence, etc. The number of personnel available for "regular" duties is affected by regulatory, correctional, administrative and special assignments. Consideration of in-house duties and responsibilities should temper comparisons of agencies.

#### **Sworn Personnel**

- During 2002, there were 3,211 full-time sworn municipal personnel in Nevada, providing 1.72 officers per 1,000 residents for urban population areas.
- There were 981 full-time sworn deputies employed by Nevada's 16 sheriff's departments in 2002, and 715 troopers with the Nevada Highway Patrol. The ratio of enforcement personnel for every 1,000 population in the rural areas was 4.93.
- Statewide, there were 4,907 full-time sworn law enforcement officers in 2002. This represents an overall ratio of 2.22 officers per 1,000 Nevada residents.
- Nationally in 2001, the latest full year of data available, the average number of municipal officers per 1,000 inhabitants ranged from 1.8 to 3.5. For suburban areas the number was 2.7 and for rurals the figure was 2.5.
- Regionally, the highest ratios of sworn officers to population in 2001 were recorded in the
   Northeastern and Southern states, where there were 2.8 and 2.7 per 1,000 inhabitants respectively. The Western states had the lowest ratio of 1.7 per 1,000.
- The nation's law enforcement community overall, in 2001, had an average of 2.4 full-time sworn personnel for every 1,000 inhabitants.

#### **Civilian Personnel**

- Municipal police departments in Nevada in 2002 employed a total of 1,811 full-time civilians.
- Sheriff's departments statewide maintained 465 full-time civilian employees in 2002. The Nevada Highway Patrol employed a total of 534.
- The total number of full-time civilian support personnel employed statewide in 2002 was 2.810.

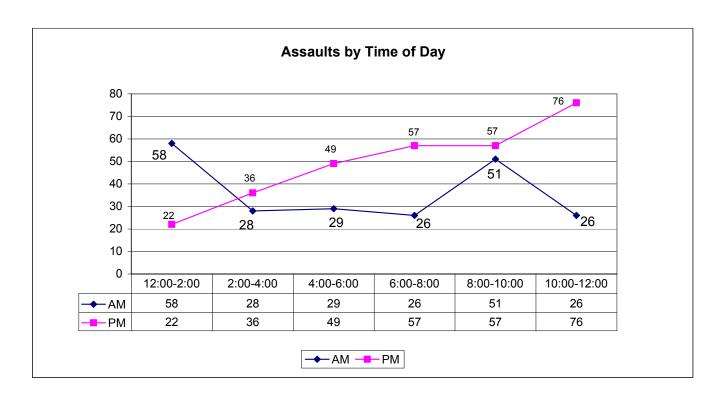
Nevada Full-time Enforcement Employees As of October 31, 2002													
Agency	Swo	orn Employe	es	Civ	ilian Emplo	yees	Total Employees						
	Male	Female	Total	Male	Female	Total	Male	Female	Total				
Boulder City PD	27	2	29	0	12	12	27	14	41				
Carlin PD	5	0	5	0	2	2	5	2	7				
Carson City SO	83	8	91	4	32	36	87	40	127				
Churchill SO	35	2	37	0	7	7	35	9	44				
Clark Co School PD	106	10	116	5	9	14	111	19	130				
Douglas SO	91	4	95	0	15	15	91	19	110				
Elko SO	46	5	51	3	8	11	49	13	62				
Elko PD	32	3	35	0	4	4	32	7	39				
Esmeralda SO	10	1	11	1	4	5	11	5	16				
Eureka SO	10	3	13	0	3	3	10	6	16				
Fallon PD	21	1	22	3	9	12	24	10	34				
Henderson PD	249	35	284	18	72	90	267	107	374				
Humboldt SO	18	2	20	7	19	26	25	21	46				
Lander SO	17	4	21	11	0	11	28	4	32				
Las Vegas Metro PD	1,788	163	1,951	318	1,017	1,335	2,106	1,180	3,286				
Lincoln SO	15	2	17	0	2	2	15	4	19				
Lovelock PD	5	0	5	0	1	1	5	1	6				
Lyon SO	63	3	66	8	19	27	71	22	93				
Mesquite PD	18	2	20	9	7	16	27	9	36				
Mineral SO	15	1	16	0	6	6	15	7	22				
Nevada Highway Patrol	621	94	715	139	395	534	760	489	1,249				
North Las Vegas PD	178	27	205	19	70	89	197	97	294				
Nye SO	67	15	82	4	31	35	71	46	117				
Pershing SO	12	0	12	1	6	7	13	6	19				
Reno PD	287	24	311	29	130	159	316	154	470				
Sparks PD	87	6	93	1	42	43	88	48	136				
Storey SO	13	5	18	1	0	1	14	5	19				
TMCC PD	4	1	5	0	0	0	4	1	5				
UNLV PD	27	1	28	4	9	13	31	10	41				
UNR PD	19	2	21	1	4	5	20	6	26				
Washoe School PD	23	6	29	0	2	2	23	8	31				
Washoe SO	348	75	423	97	171	268	445	246	691				
West Wendover PD	11	2	13	2	6	8	13	8	21				
White Pine SO	25	1	26	0	6	6	25	7	32				
Winnemucca PD	14	0	14	0	4	4	14	4	18				
Yerington PD	7	0	7	0	1	1	7	1	8				
Total	4,397	510	4,907	685	2,125	2,810	5,082	2,635	7,717				

#### ASSAULTS ON LAW ENFORCEMENT PERSONNEL

Nevada UCR compiles detailed monthly data regarding the problem of assaults on law enforcement personnel. The following displays more noticeable points on this issue.

#### Facts - 2002 Assaults

- There were a total of 515 assaults on law enforcement personnel in Nevada (468 in 2001).
- The ratio of assaults per 100 officers was 10.5 (10.8 in 2001).
- The greatest number of officer assaults occurred while responding to domestic and other disturbance calls--217 or 42.1% of the total. (166 35.5% in 2001).
- Most assaults on officers involved the use of hands, fists, feet, etc., accounting for 435 incidents or 84.4% (397--84.8% in 2001).
- Personal injury to officers occurred in 69 (13.4%) of the 515 incidents, while 446 (86.6%) escaped injury.
- 23.3% or 120 of the assaults were aimed at officers who were alone, while 397 (77.1%) involved assisted personnel.
- The time period during which the most assaults occurred was between 8:00 p.m. and 12:00 p.m., with 133 incidents or 25.7%. Another 106 (20.5%) took place between 4:00 p.m. and 8:00 p.m.
- **Law** enforcement cleared 512 (99.4%) of all assaults on personnel.




### Officer Assaults by Activity/Weapon/Assignment - 2002

				14 14 10 111	Other	Hands,		1-Officer	1-Officer	5.40	Det./Spec/	0.1	0.1
A ativita . To us a	Total	Number	F:	Knife/Cutting		Fists, Feet,	2-Officer	Vehicle-	Vehicle-	Det./Spec/	Assign	Other-	Other-
Activity Type	Assaults	Cleared	Firearm	Device	Weapon	Etc.	Vehicle	Alone	Assisted	AssignAlone	Assisted	Alone	Assisted
Domestic/Other													
Disturbance	217	215	7	2	22	186	99	37	58	0	1	1	21
Burglary in Progress	4	4	0	0	0	4	4	0	0	0	0	0	0
Robbery in Progress	13	13	2	0	2	9	6	0	3	1	1	0	2
Attamating other Arrest	13	40	0	0	1	12	2	6	-	0	0	0	0
Attempting other Arrest	13	13	0	U	ı	12	2	0	5	U	U	U	U
Civil Disorder	2	2	0	1	0	1	1	0	1	0	0	0	0
Olvii Bioordor	_	_		·	Ŭ		•	Ŭ		Ŭ	Ŭ		
Handling Prisoner	88	87	0	0	3	85	19	10	17	1	2	14	26
Investigate Suspicious Persons/Circumstances	29	29	0	1	3	25	14	4	9	1	0	0	1
reisons/Circumstances	29	29	0	'	3	25	14	4	9	'	U	0	l l
Ambush-No Warning	2	2	0	0	0	2	0	1	1	0	0	0	0
	_	_			ŭ	_	· ·	·	·		ŭ		
Mentally Deranged	5	5	0	0	1	4	2	1	2	0	0	0	1
Traffic Pursuits/Stops	77	77	1	0	19	57	20	19	29	0	0	1	8
All Other	65	65	7	1	7	50	18	12	12	2	5	9	7
Totals	515	512	17	5	58	435	185	90	137	5	9	25	66
101113	010	012	17	<u> </u>	- 00	Hands,	100	00	107		<u> </u>		
	Total			Knife/Cutting	Other	Fists,							
	Assaults		Firearm	Item	Weapon	Feet,Etc.							

With Injury

Without Injury

# Offense Classification



**Division of Emergency Management** 

DEM's Pete Reinschmidt at Emergency Operations Center

#### CLASSIFICATION OF OFFENSES

Uniformity in reporting under the Nevada Uniform Crime Reporting System is based on the proper classification of offenses reported to or known by the police. The adoption of the National System of Uniform Crime Reporting included the utilization of the offense classifications of that system. Law enforcement in this State has made accurate application of those classifications in the reports submitted to the Nevada Uniform Crime Reporting Program. In view of the need for compatibility with the National System, "offenses" under the program are not distinguished by designation of "misdemeanors", "felonies" or violations of municipal ordinances. The explanations of offense classifications may vary slightly from language used by those familiar with Nevada State Law. However, the major categories of offense classification remain the same between the national and state level.

#### **PARTIOFFENSES**

Offense data consists of information that has been extracted from reports of Part I crimes that have come to the attention of Nevada Law Enforcement Agencies. In general, Part I crimes are usually reported to law enforcement agencies. Part I crimes are comprised of the following offenses.

#### 1. HOMICIDE

1a. Murder and Non-Negligent Manslaughter - The unlawful killing of a human being with malice aforethought.

General Rule - Any death due to a fight, quarrel, argument, assault or commission of a crime.

1b. Manslaughter by Negligence - The unlawful killing of a human being, by another, through gross negligence.

General Rule - The killing may result from the commission of an unlawful act or from a lawful act performed with gross negligence.

#### 2. FORCIBLE RAPE

2a. Rape by Force -The carnal knowledge of a female forcibly and against her will.

General Rule - Forcible rape of a female, excluding carnal abuse (statutory rape) or other sex offenses.

2b. Attempted Forcible Rape - All assaults and attempts to rape.

#### 3. ROBBERY

The felonious and forcible taking of the property of another, against his will, by violence or by putting him in fear. Includes all attempts.

- 3a. Gun All robberies and attempted robberies involving the use of any type firearm (revolvers, automatic pistols, shotguns, zip guns, rifles, pellet guns, etc.)
- 3b. Knife or Cutting Instrument All robberies and attempted robberies involving the use of cutting or stabbing objects (knife, razor, hatchet, axe, scissors, glass, dagger, ice pick, etc.)
- 3c. Other Dangerous Weapon All robberies or attempted robberies when any other object or thing is used as a weapon. (This includes clubs, bricks, jack handles, explosives, acid, etc.)
- 3d. Strong Arm-Hands, Fists, Feet, etc. All robberies which include mugging and similar offenses where no weapon is used, but strong-arm tactics are employed to deprive the victim of his property. This is limited to hands, arms, fists, feet, etc. As in armed robbery, all attempts are included.

#### 4. ASSAULT

An assault is an attempt or offer, with unlawful force or violence, to do physical injury to another.

- General Rule All assaults will be classified in the following categories excluding assaults with intent to rob or rape.
- 4a. Gun All assaults and attempted assaults involving the use of any type of firearm (revolvers, automatic pistols, shotguns, zip guns, etc.)
- 4b. Knife or Cutting Instrument All assaults and attempted assaults, involving the use of cutting or stabbing objects (knife, razor, hatchet, axe, scissors, glass, dagger, ice pick, etc.)
- 4c. Other Dangerous Weapon All assaults or attempted assaults when any other object or thing is used as a weapon (clubs, bricks, jack handles, explosives, acid, poison, burning, and cases of attempted drowning, etc.)
- 4d. Hands, Fists, Feet, Etc. Aggravated Assaults which are of an aggravated nature when hands, fists, feet, etc., are used. To be classified as aggravated assault, the attack must result in serious injury.

#### BURGLARY

Breaking and Entering - Unlawful entry or attempted forcible entry of any structure to commit a felony or larceny.

- Note: For Uniform Crime Reporting purposes the terms "Burglary" and "Breaking and Entering" are considered synonymous. All such offenses and attempts are scored as burglary. Breaking and Entering of a motor vehicle is classified as a larceny for Uniform Crime Reporting purposes.
- General Rule Any unlawful entry or attempted forcible entry of any dwelling house, attached structure, public building, shop, office, factory, storehouse, apartment, house trailer (considered to be a permanent structure), warehouse, mill, barn, camp, other building, ship or railroad car.
- 5a. Forcible Entry All offenses where force of any kind is used to enter unlawfully a locked structure, with intent to steal or commit a felony. This includes entry by use of a master key, celluloid, or other device that leaves no outward mark but is used to open a lock. Concealment inside a building, followed by the breaking out of the structure is also included.
- 5b. Unlawful Entry No Force Any unlawful entry without any evidence of forcible entry.
- 5c. Attempted Forcible Entry When determined that forcible entry has been attempted.

#### 6. LARCENY-THEFT (except auto theft)

The unlawful taking of the property of another with intent to deprive him of ownership.

General Rule - All larcenies and thefts resulting from pocket-picking, purse-snatching, shoplifting, larceny from auto, larceny of auto parts and accessories, theft of bicycles, larceny from buildings, and from coin-operated machines. Any theft that is not a robbery or the result of breaking and entering is included. Embezzlement, larceny by bailee, fraud or bad check cases is excluded.

#### 7. MOTOR VEHICLE THEFT

The larceny or attempted larceny of a motor vehicle.

General Rule - This classification includes the theft or attempted theft of a motor vehicle which, for Uniform Crime Reporting designation, is described as a self- propelled vehicle that runs on the surface of the land and not on rails. Excludes reported offenses where there is a lawful access to the vehicle, such as a family situation or unauthorized use by others with lawful access to the vehicle (chauffeur, employees, etc.) Includes "Joy Riding." Excluded from this category are airplanes, boats, farm equipment and heavy construction vehicles, which are scored in the larceny category.

#### 8. ARSON

The willful or malicious burning to defraud, a dwelling house, church, college, jail, meeting house, public building, or any building, ship or vessel, motor vehicle or aircraft, contents of buildings, personal property of another, goods or chattels, crops, trees, fences, gates, lumber, woods, bogs, marshes, meadows, etc., are scored as arson.

Include all arrests for violations of state laws and municipal ordinances relating to arson and attempted arson.

#### PART II OFFENSES

The Part II offenses encompass all other crime classifications outside of those defined as Part I offenses. In November 1932, the national UCR Program adopted a Standard Classification of Offenses for the compilation of criminal statistics. This classification was devised and adopted in order that law enforcement, judicial and penal statistics might be uniformly compiled in terms of a single classification of offenses. The definitions of the Part II offenses that follow include some of the offense titles described in NRS and in county or municipal code. These titles have been included as descriptive data to aid in determining the offenses that are included or excluded from each classification.

#### 9. OTHER ASSAULTS

Assaults and attempted assaults where no weapon was used or which did not result in serious or aggravated injury to the victim are included as other assaults.

Examples of local jurisdiction offense titles which would be included in "other assaults" are:

- A. Simple assault
- B. Minor assault
- C. Assault and battery
- D. Injury by culpable negligence
- E. Resisting or obstructing an officer
- F. Intimidation
- G. Coercion
- H. Hazing
- I. Attempts to commit the above

#### 10. FORGERY AND COUNTERFEITING

In the majority of states, forgery and counterfeiting are treated as allied offenses. Placed in this class are all offenses dealing with the making, altering, uttering or possessing, with intent to defraud, anything false in the semblance of that which is true. Including:

- A. Altering or forging public or other records
- B. Making, altering, forging or counterfeiting bills, notes, drafts, tickets, checks, credit cards, etc.
- C. Forging wills, deeds, bonds, seals, trademarks, etc.
- D. Counterfeiting coins, plates, bank notes, checks, etc.
- E. Possessing or uttering forged or counterfeited instruments
- F. Erasures
- G. Signing the name of another or fictitious person with intent to defraud
- H. Using forged labels
- I. Possession, manufacture, etc., of counterfeiting apparatus
- J. Selling goods with altered, forged, or counterfeited trademarks
- K. All attempts to commit above

#### 11. FRAUD

Fraudulent conversion and obtaining money or property by false pretense. Include:

- A. Bad checks, except forgeries or counterfeiting
- B. Confidence games
- C. Leaving full-service gas station without paying attendant
- D. Unauthorized withdrawal of money from an automatic teller machine
- E. Attempts to commit the above

#### 12. EMBEZZLEMENT

Misappropriation or misapplication of money or property entrusted to one's care, custody or control. Attempts are included.

#### 13. STOLEN PROPERTY; BUYING, RECEIVING, POSSESSING

Included in this class are all offenses of buying, receiving, and possessing stolen property, as well as all attempts to commit any of these offenses.

#### 14. VANDALISM

Vandalism consists of the willful or malicious destruction, injury, disfigurement or defacement of any public or private property, real or personal, without consent of the owner or person having custody or control by cutting, tearing, breaking, marking, painting, covering with filth, or any other such means as may be specified by local law. This offense covers a wide range of malicious behavior directed at property, such as: cutting auto tires, drawing obscene pictures on public restrooms walls, smashing windows, destroying school records, tipping over gravestones, defacing library books, etc. Attempts are included.

#### 15. WEAPONS; CARRYING, POSSESSING, CONCEALING

This class deals with weapons offenses, regulatory in nature such as:

- A. Manufacture, sale, or possession of deadly weapons
- B. Carrying deadly weapons, concealed or openly
- C. Using, manufacturing, etc., silencers
- D. Furnishing deadly weapons to minors
- E. Aliens possessing deadly weapons
- F. All attempts to commit any of the above

#### 16. PROSTITUTION & COMMERCIALIZED VICE

Included in this class are sex offenses of a commercialized nature such as:

- A. Prostitution
- B. Keeping a bawdyhouse, disorderly house or house of ill repute
- C. Pandering, procuring, transporting or detaining women for immoral purposes
- D. All attempts to commit the above

#### 17. SEX OFFENSES (except forcible rape, prostitution, commercialized vice)

Includes offenses against chastity, common decency, morals, and the like, such as:

- A. Adultery and fornication
- B. Buggery

- C. Incest
- D. Indecent exposure
- E. Indecent liberties
- F. Seduction
- G. Sodomy or crime against nature
- H. Statutory rape (no force)
- I. All attempts to commit any of the above

#### 18. DRUG ABUSE VIOLATIONS

Drug abuse violation arrests are requested on the basis of the narcotics used. Included are all arrests for violations of state and local ordinances, specifically those relating to the unlawful possession, sale, use, growing, manufacturing and making of narcotic drugs.

#### SALE / MANUFACTURING

- A. Opium or cocaine and their derivatives (morphine, heroin, codeine)
- B. Marijuana
- C. Synthetic narcotics manufactured narcotics which can cause true drug addiction (Demerol, Methadones)
- D. Dangerous non-narcotic drugs (barbiturates, Benzedrine)

#### **POSSESSION**

- E. Opium or cocaine and their derivatives (morphine, heroin, codeine)
- F. Marijuana
- G. Synthetic narcotics manufactured narcotics which can cause true drug addiction (Demerol, Methadones)
- H. Dangerous non-narcotic drugs (barbiturates, Benzedrine)

Includes all attempts to sell, manufacture, or possess any of the above

#### 19. GAMBLING

All charges which relate to promoting, permitting or engaging in gambling. To provide a more refined collection of gambling arrests, the following break - downs are furnished:

- A. Bookmaking (horse and sport books)
- B. Numbers and lottery
- C. All other

#### 20. OFFENSES AGAINST FAMILY & CHILDREN

Included are all charges of non-support and neglect of family and children, such as:

- A. Desertion, abandonment, or non-support of spouse or child
- B. Neglect or abuses of spouse or child (if injury is serious, score as aggravated assault)
- C. Non-payment of alimony
- D. All attempts to commit any of the above

Note: Not counted are victims of these charges who are merely taken into custody for their own protection.

#### 21. DRIVING UNDER THE INFLUENCE

This class is limited to the driving or operating of any vehicle while drunk or under the influence of liquor or narcotic drugs. It includes:

- A. Operating a motor vehicle while under the influence
- B. Operating an engine, train, streetcar, boat, etc., while under the influence

#### 22. LIQUOR LAWS

With the exception of "Drunkenness" (offense 23) and "Driving under the Influence" (offense 21), liquor law violations, state or local, are placed in this class, excluding federal violations. It includes:

- A. Manufacturing, sale, transportation, furnishing, possessing, etc., intoxicating liquor
- B. Maintaining unlawful drinking places
- C. Bootlegging
- D. Operating a still
- E. Furnishing liquor to a minor or intemperate person
- F. Using a vehicle for illegal transportation of liquor
- G. Drinking on train or public conveyance
- H. All attempts to commit any of the above

#### 23. DRUNKENNESS

Included in this class are all offenses of drunkenness or intoxication, with the exception of "Driving under the Influence" (offense 21).

- A. Drunkenness
- B. Drunk and disorderly
- C. Common or habitual drunkard
- D. Intoxication

#### 24. DISORDERLY CONDUCT

In this class are placed all charges of committing a breach of the peace. Include:

- A. Affray
- B. Unlawful assembly
- C. Disturbing the peace
- D. Disturbing meetings
- E. Disorderly conduct in state institutions, at court, at fairs, on trains or public conveyances, etc.
- F. Blasphemy, profanity, and obscene language
- G. Desecrating the flag
- H. Refusing to assist an officer
- I. All attempts to commit the above

#### 25. VAGRANCY

Persons prosecuted on the charge of being, "a suspicious person, etc.," are included in this class. Include:

- A. Vagrancy
- B. Begging
- C. Loitering, (persons 18 and over)
- D. Vagabondage

#### 26. ALL OTHER OFFENSES

Included in this class are all other state or local offenses (except traffic violations) not included in offenses 1 through 25.

- A. Admitting minors to improper places
- B. Abduction and compelling to marry
- C. Bigamy and polygamy
- D. Blackmail and extortion

- E. Bribery
- F. Combination in restraint of trade; trusts, monopolies
- G. Contempt of court
- H. Criminal anarchism
- I. Criminal syndicalism
- J. Discrimination, unfair competition
- K. Kidnapping
- L. Marriage within prohibited degrees
- M. Offenses contributing to juvenile delinquency (except as provided for in offenses 1 to 25), such as employment of children in immoral vocations or practices, admitting minors to improper places
- N. Perjury and subornation of perjury
- O. Possession, repair, manufacture, etc. of burglar's tools
- P. Possession of drug paraphernalia
- Q. Possession or sale of obscene literature, pictures, etc.
- R. Public nuisances
- S. Riot and rout
- T. Trespass
- U. Unlawfully bringing weapons into prisons or hospitals
- V. Unlawfully bringing drugs or liquor into state prisons, hospitals, etc.; furnishing to convicts
- W. Unlawful disinterment of the dead and violation of sepulture
- X. Unlawful use, possession, etc. of explosives
- Y. Violations of state regulatory laws and municipal ordinances
- Z. Violation of quarantine
- AA. All offenses not otherwise classified and all attempts to commit any of the above

#### 27. SUSPICION

While "suspicion" is not an offense, it is the grounds for many arrests in those jurisdictions where the law permits. After examination by law enforcement officers, the prisoner is either formally charged or released. Those formally charged are entered in one of the Part I or Part II offense classes. This class is limited to "suspicion" arrests where persons arrested are released by police.

#### 28. CURFEW AND LOITERING LAWS (persons under 18)

Contains all arrests made for violations of local curfew or loitering ordinances where such laws exist.

#### 29. RUNAWAY (persons under 18)

For purposes of the UCR program, reported in this category are apprehensions for protective custody as defined by local statute. Arrests of runaways from one jurisdiction by another agency are counted by the home jurisdiction. Protective custody actions with respect to runaways taken for other jurisdictions are not included.

#### CALCULATION OF RATES

The Uniform Crime Reporting Program provides data for police executives to measure local problems. To facilitate this function, local data must be converted into terms of rates and percentages. Simple formulas are displayed here which may assist in these computations.

#### **CRIME RATES**

One of the most meaningful crime statistics is the crime rate. This is the number of Part I offenses per 1,000 inhabitants. This rate can be calculated for any city, town or county.

To compute crime rates, divide the community population by 1,000 and divide the number of offenses in each class by that number. The answer is the number of offenses per 1,000 population and is the crime rate for that particular offense.

#### **Example:**

a. Population - 75,000

b. Number of burglaries - 215
 Divide: 75,000 by 1,000 = 75.0
 Divide: 215 by 75.0 = 2.87

The crime rate for burglary is 2.87 per 1,000 inhabitants.

#### **CLEARANCE RATES**

The percentage of crimes cleared is obtained by dividing the number of offenses cleared by the number of offenses known. This answer is then multiplied by 100.

#### **Example:**

a. Number of clearances in robbery - 38

b. Number of total robberies - 72
 Divide: 38 by 72 = 0.528
 Multiply: 0.528 by 100 = 52.8

The clearance rate for robbery is 52.8%.

#### **CRIME TREND DATA**

Local agencies can compute crime trends for a given offense for their individual agency for a particular period of time.

#### Example:

- a. Auto thefts in your jurisdiction for July through December last year numbered 21.
- b. Auto thefts in your jurisdiction for July through December this year numbered 29.

Subtract: 29-21 = 8, notice that 8 is an increase over the past year.

Divide: 8 by 21 = 0.38, always divide the difference by the total in the earlier time period.

Multiply:  $0.38 \times 100 = 38.0$ 

Your trend in auto theft is a 38.0% increase for the last six months of this year compared to the last six months of last year.

#### POLICE EMPLOYEE DATA

Police employee rates are expressed as the number of employees per 1,000 population. To compute this rate, divide the population by 1,000 and divide the number of enforcement employees by this number.

#### **Example:**

a. Your jurisdiction's population - 75,000

b. Your agency's number of employees - 102 Divide: 75,000 by 1,000 = 75

Divide: 75,000 By 1,000 BDivide: 102 by 75 = 1.36

Your employee rate is 1.36 employees per 1,000 population.

# **Domestic Violence**



Nevada Fire Marshall's Office

Fire Marshall Deputy David Dini

Due to budgetary constraints and lack of staff, we are unable to provide the domestic violence section of this report at this time. It will be added at a later date and will be available in this publication at our website <a href="https://www.nvrepository.state.nv.us">www.nvrepository.state.nv.us</a>