2001 Crime and Justice in Nevada



State of Nevada

Department of Public Safety

CRIME AND JUSTICE IN NEVADA ACKNOWLEDGMENTS

The Nevada Department of Public Safety, Nevada Highway Patrol, would like to express its appreciation to the following personnel for their involvement with the Nevada UCR Program:

NEVADA STATE UCR PROGRAM

UCR Advisory Committee Members

David Hosmer, Chairman Department of Public Safety

Judge Edward R. Johnson Justice and Municipal Court Judges Association

Dick McKee, Deputy Chief Las Vegas Metropolitan Police Department

> Dr. Ken Peak University of Nevada, Reno Criminal Justice Department

Judge Connie J. Steinheimer District Court Judges Association

Sheriff Neil B. Harris Elko County Sheriff's Office

Noel S. Waters District Attorney's Association

Director Ron Titus
Administrative Office of the Courts

UCR Technical Subcommittee

Ms. Kathie Heath, Chairman Carson City Sheriff's Department

Ms. Tracy Lang, Co-Chairman Las Vegas Metropolitan Police Department

> Ms. Debbie Thompson Reno Police Department

Ms. Cindy Aguilar Henderson Police Department Ms. Peggy Stewart Elko County Sheriff's Office

Ms. Janice Giacometto Humboldt County Sheriff's Office

Ms. Barbara J. Telles North Las Vegas Police Department

TISHA JOHNSON, UCR PROGRAM SUPERVISOR

TENNA HERMAN, MANAGEMENT ANALYST I

DIANNE DRAPER, ADMINISTRATIVE ASSISTANT

AUTHORITY

The sixty-sixth session of the Nevada Legislature voted to create a Uniform Crime Reporting Program within the Nevada Highway Patrol in 1991.

NRS 179A.078

Uniform program for reporting crimes; advisory committee to assist in establishing and carrying out program.

- 1. The director of the department shall establish within the central repository, a uniform program for reporting crimes which is designed to collect statistical data relating to crime or delinquency of children and to facilitate the collection and analysis of statistical data relating to crime at a central location.
- 2. To assist in establishing and carrying out the program required by subsection 1, the director shall establish an advisory committee consisting of eight members selected by the director. The committee must be composed of:
 - (a) One member who represents an association of district judges in this state;
 - (b) One member who represents an association of justices of the peace and judges of municipal courts in this state:
 - (c) One member who represents an association of district attorneys in this state;
 - (d) One member who represents a law enforcement agency located in a county whose population is less than 400,000;
 - (e) One member who represents a law enforcement agency located in a county whose population is 400,000 or more;
 - (f) One member who represents the Nevada highway patrol;
 - (g) One member who represents the University and Community College System of Nevada and has knowledge of the criminal justice system; and
 - (h) One member who represents the office of court administrator.
- 3. The members of the advisory committee are not entitled to receive compensation while engaged in the business of the advisory committee.
- 4. A member who is selected to fill a vacancy must possess the same general qualifications as his predecessor in office.



STATE OF NEVADA DEPARTMENT OF PUBLIC SAFETY

Kenny C. Guinn, Governor

Richard Kirkland, Director Department of Public Safety

David A. Kieckbusch, Deputy Director Department of Public Safety

> Colonel David Hosmer, Chief Nevada Highway Patrol

Lt. Rick Keema, Acting Commander Records and Identification Bureau Nevada Highway Patrol



APPRECIATION

The success of the Nevada Uniform Crime Reporting Program hinges on the complete, accurate and timely participation of all of Nevada's law enforcement agencies. The program was established with the support of criminal justice and law enforcement agencies statewide in July of 1991 (Nevada Revised Statute 179A.078).

Although responsibility for actual development and execution of the program was vested in the Nevada Highway Patrol, the individuals at the municipal, county and state levels who submit the raw data are the entities ultimately critical to its viability. Accordingly, we recognize the following dedicated people.

Sue Burkholder

Boulder City Police Department

Darla Hoadley

Carlin Police Department

Becky Neep

Carson City Sheriff's Office

LaRonda Atchison

Churchill County Sheriff's Office

Marthanna Freeman

Clark County School District PD

Linda Woolard

Douglas County Sheriff's Office

Peggy Stewart

Elko County Sheriff's Office

Kerry Edson

Elko Police Department

Sgt. Michelle Knight

Esmeralda County Sheriff's Office

Lt. Keith Hoehne

Eureka County Sheriff's Office

Glenda Dockery

Fallon Police Department

Cindy Aguilar

Henderson Police Department

Darlene Thon

Humboldt County Sheriff's Office

Linda Fisher

Lander County Sheriff's Office

Sgt. John Wilcock

Lincoln County Sheriff's Office

Pita Ensel

Lovelock Police Department

Ben Hoge

Las Vegas Fire Department

Sharon Harried

Las Vegas Metropolitan PD

Shelley Bristol

Lyon County Sheriff's Office

Cheryl Hughes

Mesquite Police Department

Bryn Skvarna

Mineral County Sheriff's Office

Olga Garro

Nevada Division of Investigations

Judy Lampshire

NHP Headquarters - Carson City

Lisa Angelone

NHP Region I - Las Vegas

Sue Merron

NHP Region II - Reno

George MacIntosh

NHP Region III - Elko

Elizabeth Puga

North Las Vegas Police Department

Georgiana Barnwell

Nye County Sheriff's Office

Chad Odegaard

Pershing County Sheriff's Office

Debbie Thompson

Reno Police Department

Debbie Bartley

Sparks Police Department

Monique Wilson

Storey County Sheriff's Office

Kalene Brady

TMCC PD

James Morrow

UNLV Police Department

Jeanne Ohlson

UNR Police Department

Michelle Lopez

Washoe County School District PD

Denise Christie

Washoe County Sheriff's Office

Bobbie Bostock

West Wendover Police Department

Josephine Benevides

White Pine County Sheriff's Office

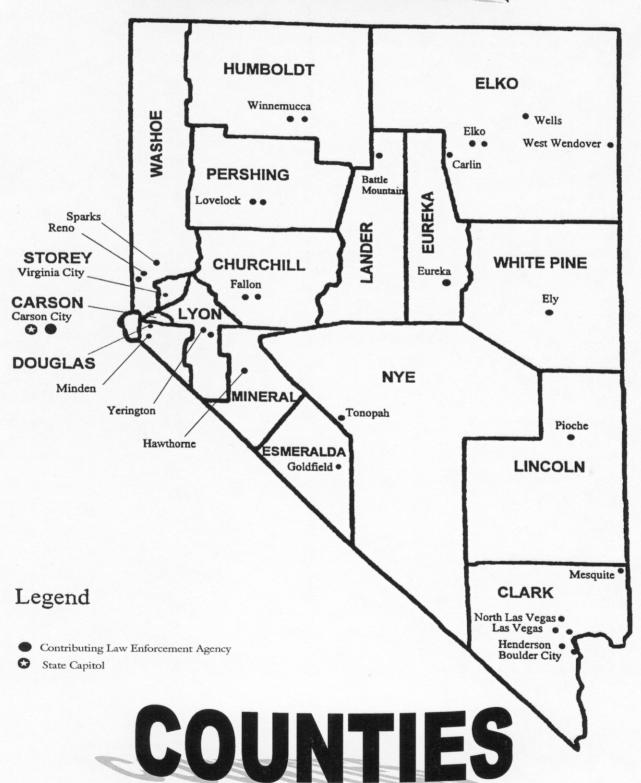
Nancy Johnson

Winnemucca Police Department

Helen Sturtevant

Yerington Police Department

NEVADA



Kenny C. Guinn Governor



Richard Kirkland
Director

Colonel David S. Hosmer
Chief
Nevada Highway Patrol

Records and Identification Bureau

808 West Nye Lane Carson City, Nevada 89703 Telephone (775) 687-1600 ★ Fax (775) 687-1843 www.ps.state.nv.us

FORWARD

The Nevada Highway Patrol respectfully presents the eighth annual report of the *Crime and Justice in Nevada 2001*. 2001 held a tragic chapter in American history. September 11th will live forever in the minds and hearts of the American people. It is in this spirit that we chose "America" as the theme for this year's edition.

The national trend indicated a 2% increase in the Nation's Crime Index from the 2000 figure. In comparison, Nevada experienced a 5.2% increase in the index crimes composed of murder, forcible rape, robbery, aggravated assault, burglary, larceny-theft, motor vehicle theft and arson. The statistical information gathered here is dependent on the cooperation of the law enforcement agencies across the state. We are in their debt and are committed to a continued mutual beneficial collaboration

This publication will increase awareness of the general public and foster a greater understanding of the problems facing law enforcement. It is a vital resource to criminal justice personnel, from police officers to judges. It is a valuable tool for legislators, educators and a wide variety of public entities. Therefore, it is in the interest of more effective law enforcement that this annual report is submitted.

Colonel David S. Hosmer, Chief Nevada Highway Patrol

TABLE OF CONTENTS

Introduction	80
Crime Factors	
Potential Uses of UCR Data	09
Reporting Procedure	10
Hierarchy Rule	12
Verification Procedure	12
Policy, Release of UCR Information	13
Profile, State of Nevada	14
2001 Highlights, Nevada Crime Clock	15
1999-2001 Nevada Index Crimes	18
Nevada Statewide Index Crimes, 1998-2001	19
2001 Crimes and Clearances Summary	24
Comparison of Crimes/Clearances	28
Index Crimes: Violent	31
Property	32
Murder	33
Rape	37
Robbery	40
Aggravated Assault	44
Burglary	47
Larceny-Theft	51
Motor Vehicle Theft	55
Arson	59
Clearance Rates	63
Arrest Data	65
Hate Crimes	139
Arrest Data - Drug & Liquor Violations	142
Stolen and Recovered Property Values	147
Enforcement Personnel Employment Data	153
Enforcement Personnel Assaults	155
Classification of Offenses	157
Calculation of Rates	164
Domestic Violence Statistical Information	165

INTRODUCTION

The Uniform Crime Reporting (UCR) Program is a nationwide cooperative effort of over 17,000 city, county and state law enforcement agencies voluntarily reporting data on crime. The monthly contributions to Nevada's current program, with 37 local law enforcement agencies reporting full-time, represents a solid beginning in establishing an effective statewide criminal justice information system (CJIS). We invite remaining non-participating local law enforcement agencies to join their peers in this effort and participate in this important program.

Inquiries concerning Uniform Crime Reporting may be directed to:

Department of Public Safety Nevada Highway Patrol Uniform Crime Reporting 808 West Nye Lane Carson City, NV 89703 Tel (775) 687-1600 x235

Ideally, UCR data will eventually merge with that of the other major components of the criminal justice system (i.e., prosecutors, courts, and corrections) to form an integrated system for the exchange of vital management information. The availability of such data will enhance law enforcement's proactive response to crime and justice in Nevada. The Nevada Highway Patrol has administered the UCR Program as a statewide, standardized method of collecting statistics on crime as it is reported to law enforcement. The UCR Section also produces a reliable set of criminal statistics for use in law enforcement administration, operation and management. Additionally, Nevada's statistics are forwarded monthly to the Federal Bureau of Investigation for inclusion in its annual report, "Crime in the United States."

Over the years, we hope UCR data will be used as a leading social indicator. With this annual report, Nevada's citizens can look to UCR as the primary information source on the nature and extent of crime in Nevada. Criminologists, sociologists, legislators, state and local planners, the media and academicians can use the statistics for wide and varied research, planning and other applications.

CRIME FACTORS

Statistics gathered under the Uniform Crime Reporting Program are submitted by the law enforcement agencies of Nevada and represent a spectrum of crime on statewide, county and municipal levels. Awareness of the presence of unique variables is necessary if fair and equitable conclusions are to be drawn. These crime-influencing factors are present, to some degree, in every community and their presence affects, in varying degrees, the crime developments of the community. Comparison of crime figures between communities should not be made without first considering individual factors present in each community. Crime, as an outgrowth of society, remains a social problem of grave concern and the police are limited in their role as to its detection and suppression. As stated by the President's Commission on Law Enforcement and Administration of Criminal Justice in their report, "The Challenge of Crime in a Free Society," (1967-Page 92);

"But the fact that the police deal daily with crime does not mean that they have unlimited power to prevent it, or reduce it, or deter it. The police did not create and cannot resolve the social conditions that stimulate crime. They did not start and cannot stop the convulsive social changes that are taking place in America."

"They do not enact the laws that they are required to enforce, nor do they dispose of the criminals they arrest. The police are only one part of the criminal justice system; the government is only one part of society. Insofar as crime is a social phenomenon, crime prevention is the responsibility of every part of society. The criminal process is limited to case by case operations, one criminal or one crime at a time."

Set forth in the following are some of the conditions which will, by type and volume, affect crime that occurs from place to place:

- --Size and density of community population and the degree of urbanization in the surrounding area
- --Compositions of population with particular reference to youth concentration
- --Economic status of population, median income and job availability
- --Relative stability of population, including commuters, seasonal, and other transient types
- --Modes of transportation and area highway systems
- --Climate, including seasonal weather conditions
- --Cultural conditions such as educational, recreational, and religious characteristics
- --Standards governing appointments to the police force
- --Policies of prosecuting officials, the courts, correctional and parole/probation officials
- --Effective strength of law enforcement agencies
- --Attitude of the public toward reporting crime and participation in the prosecution of offenders
- --The administrative and investigative efficiency of local law enforcement agencies, including the degree of adherence to crime reporting standards
- --Organization and cooperation of adjoining and overlapping police jurisdictions

The primary goal of this program is to identify crime and related problems. Statistics in this publication should not be used to measure or evaluate workloads and results of individual contributing departments. While most police agencies are collectively viewed as crime-fighting units, considerable independent research shows only a small portion of the workload of many departments is spent fighting crime. Because of other assigned duties, the peculiar cycle of crime and clearances, and different community factors that normally affect crime statistics, no conclusions regarding individual departments should be made without consulting directly with the agency being analyzed.

Crime rates in this publication are based on the resident population of the state and its subdivisions as established and published by the Nevada Department of Taxation and Nevada State Demographer. Population estimates are revised annually. Seasonal population figures are too inaccurate and fluctuate too rapidly to be used in determination of crime rates. Most Nevada communities experience rather wide seasonal population fluctuations due to the nature of the state's major industry - gaming/tourism. Accordingly, actual crime rates per thousand reported here may appear higher than might be expected for a community of comparable size without substantial fluctuations. This should not deter police administrators from using the data for planning and administrative purposes. Local seasonal population data is available which can be utilized for further statistical refinements.

Additionally, readers are cautioned not to make direct comparisons between crime rates reported for Nevada communities and those of communities of similar size in other states without first carefully analyzing and applying local modifying factors.

POTENTIAL USES of UCR DATA

The Nevada program is unique among similar state programs as it is dedicated to doing more than just gathering statistics. The program is dedicated to providing statistical support services to its contributors and in producing a variety of reports, or crime profiles, on an as-needed basis. These crime profiles will set the stage for extensive use of the data by police administrators and other criminal justice agencies.

Persons reading this report may question, "How good are Uniform Crime Reports and how may they be used?" Initial responses that come to mind may be limited, but as the information is examined more closely, many and varied uses are discovered. Foremost is keeping the public informed as to the volume and nature of crime, that they may judge and act accordingly. In actuality, UCR is a multi-faceted vehicle of many uses. Here are a few, but by no means all, as they relate to different groups and agencies.

Law Enforcement Contributors

Administrative information relating to:

- 1. Budget need and justification
- 2. Staffing number needed as to state average number of employees vs. population and crime rate
- 3. Department composition Patrol, Administration, Jail, Laboratory, Detective Division, Juvenile
- 4. Identified problem crimes

- 5. Disbursement of personnel and shifts in accordance with the crime picture of individual communities with avoidance of duplication of services in cases of concurrent jurisdiction
- 6. Training according to crime problem prioritization
- 7. Equipment procurement by justified need
- 8. Selective enforcement by crime volume, particular times and seasons through UCR information
- 9. Crime Profiles identification of problems unique to individual communities
- 10. Long-range Planning as anticipated by crime trends

Governor and Legislature

- 1. Broad, accurate picture of crime in Nevada by location, volume, type and rate, as derived from records of all reporting enforcement agencies
- Guide to valid funding needs of special interest groups and their requests for same
- 3. Need for more or fewer specialized programs
- 4. Identification of crime trends and their relationship(s) to training, courts, corrections and other criminal justice agencies
- 5. Identification of various social problems relating to drugs, alcohol, juveniles and rehabilitation
- 6. Effectiveness of various social programs related to the above

Courts - Prosecution

- 1. Valuable general research information on crimes within the areas being served
- Crime trend information
- 3. Identification of problem crimes to be considered in the prosecutorial and judicial processes

Press

A factual source for use in reporting crime and socially-related problems

Social Agencies

- Identification of problem areas for concentration of remedial activities
- 2. Application for general evaluation of programs effectiveness

Educational Institutions

Educators at all levels can use UCR data for various studies, budget preparation and planning.

These are a few possible uses, undoubtedly many more exist. The larger the UCR database becomes, the clearer its value will become. Since effective problem solving begins with problem identification, UCR will continue to be meaningful for years to come.

Nevada UCR believes the data provided here can serve as a catalyst for some departments to establish modern record systems for the first time. With other agencies it may spur emplacement of needed system upgrades. This will enable administrators at the chief and sheriff levels to be able to take a renewed look at their departments, potentially effecting beneficial internal operational changes. Awareness by subordinate personnel that their reports and arrest information are being used, not just filed away, will result in better and more comprehensive reporting. Finally, the periodic release of crime information to the general public will keep the crime problem in its proper perspective.

REPORTING PROCEDURE

In Nevada's Uniform Crime Reporting Program, contributing law enforcement agencies are wholly responsible for compiling their own crime reports and submitting them to the Uniform Crime Reporting Section of the Highway Patrol in Carson City. The UCR Section, to maintain data quality and uniformity, furnishes to the contributing agencies continuous training and instruction in Uniform Crime Reporting procedures. All contributors are also given data submission guidelines, report forms and a State of Nevada UCR Guide that outlines, in detail, procedures to score and classify offenses. The guide illustrates and discusses the monthly and annual report forms.

A centralized record system is vital to the sound operation of any law enforcement agency. It is an essential element for crime reporting. Trained UCR personnel at the state level assist contributors in following established reporting procedures.

On a monthly basis, law enforcement agencies (state, county and municipal) report the number of offenses that become known to them in the following crime categories:

1. Criminal Homicide

- a. Murder and Non-Negligent Manslaughter
- b. Manslaughter by Negligence (not an index crime)

2. Forcible Rape

- a. Rape by Force
- b. Attempts to Commit Forcible Rape

3. Robbery

- a. Firearm
- b. Knife or Cutting Instrument
- c. Other Dangerous Weapon
- d. Strong-Arm (Hands, Fists, Feet, etc.)

4. Assault

- a. Firearm
- b. Knife or Cutting Instrument
- c. Other Dangerous Weapon
- d. Hands, Fists, Feet, etc, Aggravated
- e. Hands, Fists, Feet, Not Aggravated (not an index crime)

5. Burglary

- a. Forcible Entry
- b. Unlawful Entry No Force
- c. Attempted Forcible Entry

6. Larceny-Theft (except motor vehicle theft)

7. Motor Vehicle Theft

- a. Autos
- b. Trucks and Buses
- c. Other Vehicles

8. Arson

In addition, the agencies submit the number of arrests recorded, by sex and age, for twenty-one other "Part II" offenses. Descriptions of these offenses are provided under the offense classification section.

Another facet of the UCR Program involves the collection of "hate crimes". In 1990, the President of the United States signed into law the "Hate Crime Statistics Act of 1990". The data identifies crimes that manifest evidence of prejudice based on race, religion, sexual orientation, ethnicity and physical or mental disabilities.

Whenever complaints of crime are determined through investigation to be unfounded or false, they are subtracted from the actual count. The number of "actual offenses known" in these crime categories is reported to the Nevada UCR Section whether or not anyone is arrested for the crime; the stolen property is recovered; prosecution is undertaken; or any other restrictive consideration is in effect.

Other data configurations which contributing agencies tally through the UCR system:

- --Number of crimes cleared by arrest or exceptional means
- --Number of crimes cleared involving persons under age 18
- --Number of enforcement officers killed or assaulted
- --Type and value of property stolen and recovered

- --Number of arrests for all criminal acts (except traffic violations), broken out by arrestee age, sex and race
- --Number of sworn and civilian enforcement personnel employed by agency type
- --Number of "hate crimes"

HEIRARCHY RULE

The experience of law enforcement agencies handling UCR data shows that, for the most part, offenses of law occur singly as opposed to many being committed simultaneously. In these single-offense situations, it must be decided whether the crime was one of the Index offenses, and if so, it is scored accordingly. However, if several offenses are committed at the same time by a person or a group of persons, a different approach must be used in classifying and scoring. As a general rule, a multiple-offense situation requires classification of each of the offenses and identification of those that are Part I crimes. The Part I offenses involved must then be located within their ranked list, which goes from most to least priority. The offense, which is highest on the list, is scored. The other offenses involved in the incident are ignored. The Hierarchy Rule, which requires counting only the highest offense on the list and ignoring all others, applies only to crime reporting and does not affect the number of charges for which the defendant may be prosecuted in the courts.

VERIFICATION PROCEDURE

Data uniformity and accuracy is of primary concern under this program. With coverage of approximately 38 reporting jurisdictions within the State of Nevada, the problems with attaining uniformity are apparent. Issuance of instructions and training of personnel within contributing agencies does not complete the role of the UCR Section. It is standard operating procedure to examine each incoming report for mathematical accuracy and completeness, and perhaps of even greater importance, for reasonableness as a possible indication of error.

Clearance factors, recovery rates and other elements are scrutinized and changes are suggested to the contributors where needed. In the instance of minor mathematical corrections, the contributing agency is either contacted by phone or in-person visitations are made by qualified UCR program personnel.

The possibility of report duplication requires constant verification through internal consistency checks. If duplication is suspected, the contributing agency is immediately contacted and the matter is resolved in accordance with guidelines. Continual analysis of reports is maintained to assist contributors when needed and to maintain the quality necessary for a factual and successful program. In addition, quality assurance staff visits contributors to cooperatively assist in necessary revisions of records and reporting methods.

Regardless of the extent of the quality control process employed by the Uniform Crime Reporting Section, the accuracy of the data assembled under this program depends on the sincere effort exerted by each contributor to meet the necessary standards of reporting. We are especially grateful to the UCR support staff in each contributing agency for their diligence and persistence, and their constant attention to reporting policies and procedures.

STATEMENT OF POLICY FOR RELEASE OF UCR STATISTICAL INFORMATION

The following policies provide guidance concerning the release of UCR statistical information. All information to be released is approved by senior staff prior to being released.


- 1. Nevada UCR will publish annual and monthly reports, reflecting crime in the state. The annual report will be distributed without charge to the governor, members of the legislature, the attorney general, law enforcement agencies and any agency or committee dedicated to law enforcement or criminal justice work.
- 2. Published reports will be released to the above named entities prior to being released to individuals or agencies extraneous to the criminal justice community.
- 3. UCR statistical information concerning any individual agency will not be released to any entity or agency, without the written consent of the chief administrator of that agency, if the information has not previously been published. The Uniform Crime Reporting Section will maintain, for one year, a copy of the information released along with the request and the authority of release.
 - A. Information contained in the published annual report may be released via telephone, letter, etc., to any interested party.
 - B. All requests for unpublished information should be directed by letter to the Program Supervisor, UCR Section. These special requests will be honored only for the current reporting year and with the written consent of the agency whose statistics are requested.
 - C. Law enforcement agencies may receive interim, unpublished, specialized reports germane to their agency upon request.

PROFILE OF THE STATE OF NEVADA

This profile is presented to provide some general knowledge and facts about the State of Nevada. The information might assist users of this publication in understanding the environment in which reported crime incidence and arrest data occurred.

NEVADA FACTS AND FIGURES

- ---Nevada is the seventh largest state in the United States, covering 110,540 square miles. The state's long western border is shared with California, the most populous state in the union. On it's northern and eastern borders are the states of Oregon, Idaho, Utah and Arizona. The state's longest distance from the northwest corner to the southern tip is approximately 600 miles. At the widest point it is nearly 350 miles.
- ---Nevada consists of seventeen counties, ranging in size from 153 square miles for the state capitol of Carson City to over 18,000 square miles for Nye County, one of the largest counties in the United States.
- ---The geography of the state consists of rugged desert and mountain terrain, with the highest mountain peak (Boundary Peak in Esmeralda County) having an elevation of 13,146 feet above sea level and the lowest point on the Colorado River having an elevation of 490 feet.
- ---Nevada has a four-season climate, with wide variations between its northern and southern latitudes. Low temperatures in the north can go well below zero in the winter months, while high temperatures in the south can climb well over one hundred in the summer (degrees Fahrenheit). It is the most arid state in the country, receiving an annual average of less than ten inches of precipitation.
- ---Of Nevada's total land area, 85.3% is controlled by the federal government, state and local governments control .3% and 1.6% falls under the jurisdiction of 22 American Indian reservations. The United States military, which has a significant presence, has reserved very large areas.
- ---Nevada's population increased by over 54% between 1980 and 1990 (from 800,508 to 1,236,130) and by 60.0% from 1990 to 2000 (1,236,130 to 2,065,610). The state has experienced the fastest rate of growth in the nation for the past several years. Due to these tremendous long-term increases, several communities have been hard-pressed to provide necessary infrastructures. This trend is expected to continue, although possibly at a slightly lower rate. Despite this growth, Nevada remains one of the most sparsely populated states, with about 18 people per square mile. Fully 86% of the state's total population is located in the counties of Clark (1,485,855) and Washoe (353,271).
- ---The Nevada State Demographer-University of Nevada, Reno, estimated the following population composition for Nevada in 2000: White, 69.7%; Hispanic, 17.8%; African Americans, 6.7%; Asian, Pacific Islanders, Native American Indians, 1.3%. Age 5 and under, 1.3%; Ages 6-18 17.0%, Ages 19-64 64.1% and ages 55 and over, 10.6%. Males 50.9%, and Females 49.1%. The demographics for 2001 are not yet available.
- ---Tourism and gaming are the state's largest industries. The gaming industry generated taxable revenues of \$752.7 million in FY 2001. Approximately 48,417,690 million people visited in 2001. Of concern to Nevada is the rapid spread of gaming to other states and Indian reservations. The Las Vegas area has responded by expanding and building huge "destination" or "theme" resorts, catering to a broader spectrum of interests.
- ---A substantial ongoing effort has been successfully undertaken to diversify Nevada's economy. Hundreds of out-of-state firms have relocated to Nevada and thousands of new businesses have opened.
- ---Nevada is the largest gold producer in the United States and ranks in the top ten in the world. The bulk of this mining boom has occurred within the past ten years and has primarily taken place in the rural northern part of the state.



Highlights

NEVADA CRIME CLOCK - 2001 HIGHLIGHTS

One INDEX CRIME OFFENSE every 5 minutes, 7 seconds

One
VIOLENT CRIME
every 42 minutes, 44 seconds

One
PROPERTY CRIME
every 6 minutes, 58 seconds



One MURDER every 1 day, 19 hours One BURGLARY every 29 minutes, 59 seconds

One RAPE every 9 hours, 11 minutes

One LARCENY every 11 minutes, 55 seconds

One ROBBERY every 1 hour, 56 minutes One MOTOR VEHICLE THEFT every 35 minutes, 54 seconds

One AGGRAVATED ASSAULT every 1 hour, 44 minutes One ARSON every 16 hours, 9 minutes

The crime clock should be viewed with care. Being the most aggregate representation of UCR data, it is designed to convey the annual reported crime experience by showing the relative frequency of occurrence of the Index Offenses. This mode of display should not be taken to imply regularity in the commission of the Offenses, rather, it represents the annual ratio of crime to fixed time intervals.

CRIME IN NEVADA 2001 - HIGHLIGHTS

CRIME RATE

The Nevada Crime Rate is based on the occurrence of an index offense per 1,000 residents of the state. Municipal and county rates are based on their individual populations. The state crime rate for 2001 was 42.38 per 1,000. The comparable rate for 2000 was 41.55. The state population utilized was 2,132,498, the latest available estimate for 2001 from the State Demographer, Bureau of Business and Economic Research, University of Nevada.

INDEX OFFENSES

There were 90,359 Index Offenses reported by enforcement during 2001--an increase of 4,479 offenses (5.0%) from the 85,880 offenses reported in 2000. Nevada's ten-year average for total index offenses (1992-2001) was 91,849.

VIOLENT CRIMES

Murder, rape, robbery and aggravated assault make the "violent crimes" category. Violent crimes as a group increased by 1,862 offenses from 2001 for a 15.1% increase. During 2001 violent crimes totaled 12,338. The 2000 total was 10,476. Violent crimes accounted for 13.7% of all reported index crimes (12.2% in 2000) and displayed a crime rate of 5.8 per 1,000 population. Nevada's ten-year average for violent crimes (1992-2001) was 12,111.

PROPERTY CRIMES

Property crimes, consisting of burglary, larceny, motor vehicle theft and arson increased in 2001 by 2,617 offenses (3.4%) from 2000. There were 78,021offenses reported in 2001, with 75,404 experienced in 2000. Property crimes accounted for 86.3% of all index crimes in 2001, with a crime rate of 36.6 offenses per 1,000 population. Nevada's ten-year average for property crimes (1992-2001) was 79,739. Special Note: National arson data was not sufficient prior to 1994 and is not included in totals delineated here.

MURDER

There were 186 murders committed in Nevada during 2001, up by 56 (30.1%) from the 130 murders reported in 2000. Included in this total were four manslaughters by negligence. Law enforcement cleared 126 murders this year (67.7%). Nevada's ten-year average for homicide offenses (1992-2001) was 170.

RAPE

Forcible rapes increased by 23 during 2001. There were 883 offenses reported to enforcement in 2001, compared to 860 in 2000. Of the total, 738 were actual rapes, while 145 were classified as attempts. Nevada's ten-year average for rape offenses (1992-2001) was 906.

ROBBERY

Robberies increased by 389 offenses (7.8%) during 2001, from 4,543 in 2000 to 4,932. Nevada's ten-year average for robbery offenses (1992-2001) was 4,735.

AGGRAVATED ASSAULT

Nevada law enforcement reported 6,337 aggravated assaults during 2001, an increase of 1,394 (21.9%) from the 2000 figure of 4,943. In addition, there were 30,121 simple assaults in 2001. Nevada's ten-year average for aggravated assault offenses (1992-2001) was 6,300.

BURGLARY

In 2001, burglary offenses decreased by 184 (0.1%) from the 2000 total of 17,526. The 17,710 burglaries in 2001 resulted in property loss totaling \$40,533,465. Burglaries represented 19.6% of all reported index offenses. Nevada's ten-year average for burglary offenses (1992-2001) was 18,814.

LARCENY

The crime of larceny in Nevada for 2001 totaled 45,072, a 0.2% increase from the 2000 figure of 44,125. Thefts from buildings represented 34.2% of all larceny crimes reported. Nevada's tenyear average for larceny-theft offenses (1992-2001) was 48,292.

MOTOR VEHICLE THEFT

The number of motor vehicle thefts increased by 1,531 (11.7%) during 2001, from 13,172 in 2000 to 14,703. Nevada's ten-year average for motor vehicles stolen (1992-2001) was 12,107.

ARSON

Arson was added to the list of reportable index crimes in 1980. During 2001 there were 536 arsons reported in Nevada, compared to 581 in 2000. This represents a decrease of 8.4%. Estimated property loss from these offenses totaled \$5,576,985.

STOLEN/RECOVERED PROPERTY

During 2001 law enforcement agencies recorded \$181,721,890 worth of property stolen during the commission of index crimes. They were able to recover \$39,752,745 (22.0%).

CLEARANCE RATE

Law enforcement agencies cleared 25.4% of all index crimes in Nevada in 2001 an increase of 0.1% over 2000. Nationally, 20.5% were cleared in 2000.

ARRESTS

The total number of persons arrested, summoned or cited by enforcement in 2001, including juveniles and adults, was 154,053 or 0.04% over the 2000 total of 148,520. Drug arrests for adults totaled 8,561 and juveniles accounted for 1,467 more (this does not include arrests by Nevada Division of Investigations, but does include the drug arrests made by the Nevada Highway Patrol). Drug arrests for adults and juveniles in 2000 were 9,878 and 1,685 respectively. Nevada's total arrest rate per 1,000 population in 2001 was 70.3 including the Nevada Highway Patrol.

OFFICER ASSAULTS

Nevada law enforcement officers experienced 468 assaults in 2001, a decrease of 57 (12.2%) from the 526 reported in 2000.

POLICE EMPLOYMENT DATA

Statewide there were 4,516 full-time sworn law enforcement officers in Nevada in 2001. This represents a ratio of 2.12 officers per 1,000 population. Nationally the average ratio per 1,000 was 2.3 in 2000.

The Pentagon - Alexandria, VA



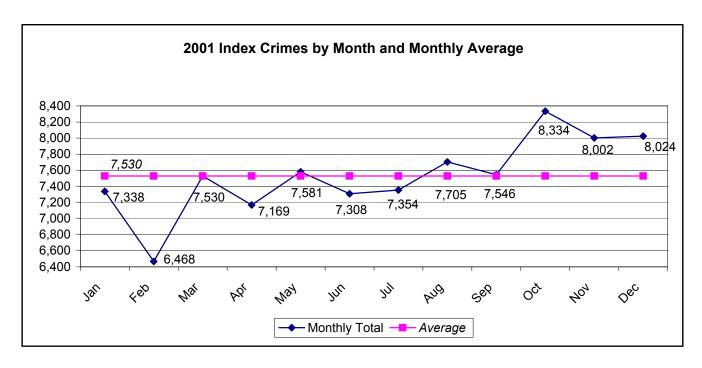
Index Crimes

1999-2001 Nevada Index Crimes

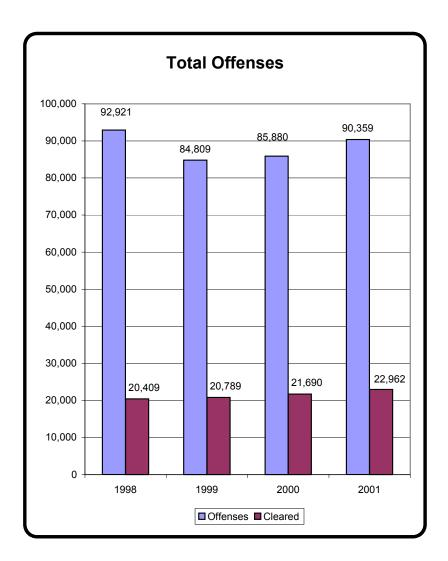
The figures displayed here represent the latest three calendar-years of data collection and compilation under the state-run Nevada UCR Program. Thirty-seven agencies are currently reporting UCR data, covering 99% of the state's population.

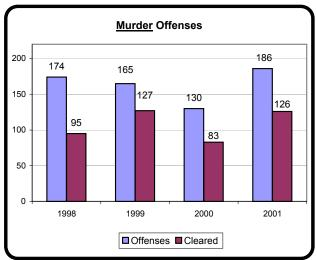
Crime rates as they appear in this publication are per 1,000 population. No attempt is made to incorporate transient populations or other factors which contribute to the ratio and types of crime in given areas. Any effort to make comparisons of crime rates between areas should be tempered by these population and environmental variables.

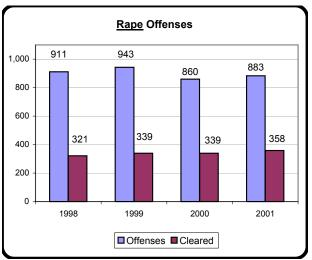
Offense	Numbe	er of Off	enses	Perc	ent of T	otal		Rate	/1,000 F	Рор
	1999	2000	2001	1999	2000	2001	_	1999	2000	2001
Murder	165	130	186	0.19	0.15	0.21		0.08	0.06	0.09
Rape	943	860	883	1.11	1.00	0.98		0.48	0.42	0.41
Robbery	4,209	4,543	4,932	4.96	5.29	5.46		2.14	2.20	2.31
Aggravated Assault	4,994	4,943	6,337	5.89	5.76	7.01		2.54	2.39	2.97
Burglary	17,613	17,526	17,710	20.77	20.41	19.60		8.95	8.48	8.30
Larceny	43,167	44,125	45,072	50.90	51.38	49.88		21.94	21.35	21.14
MV Theft	13,094	13,172	14,703	15.44	15.34	16.27		6.65	6.37	6.90
Arson	624	581	536	0.74	0.68	0.59	_	0.32	0.28	0.25
Total	84,809	85,880	90,359	100.00	100.00	100.00	_	43.10	41.55	42.37



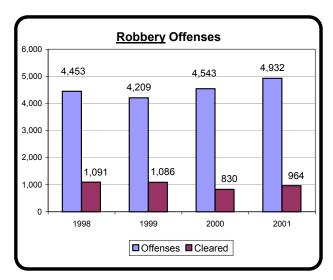
Nevada Statewide Index Crimes, 1998 - 2001

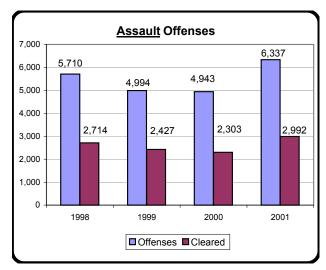


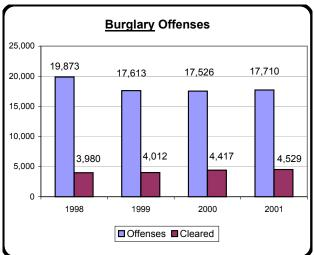


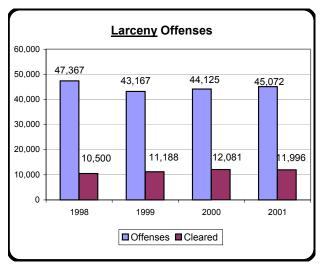


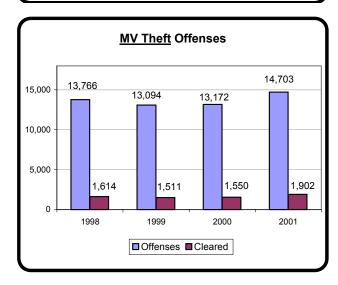
Nevada Statewide Index Crimes, 1998 - 2001

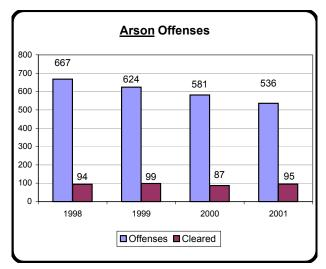












Statewide Index Crimes/Clearances, Month to Month, 2001

	Murder	Rape	Robbery	Assault	Burglary	Larceny	MV Theft	Arson	Tota
January									
# Offenses	22	87	410	372	1,524	3,737	1,139	47	7,33
# Clearances	10	26	71	182	398	1,046	122	10	1,86
February									
# Offenses	13	77	319	386	1,264	3,369	992	48	6,4
# Clearances	10	24	65	178	326	1,015	85	14	1,7
March									
# Offenses	19	95	389	478	1,331	3,989	1,185	44	7,5
# Clearances	9	41	64	205	391	1,069	119	12	1,9
April									
# Offenses	15	96	359	451	1,284	3,778	1,137	49	7,1
# Clearances	11	35	77	216	400	1,069	130	4	1,9
Мау									
# Offenses	21	99	366	521	1,641	3,850	1,035	48	7,5
# Clearances	14	32	66	251	401	1,035	126	9	1,9
June						· · · · · · · · · · · · · · · · · · ·			
# Offenses	12	76	368	457	1,553	3,706	1,093	43	7,3
# Clearances	10	33	69	207	316	937	160	10	1,7
July				-				-	,
# Offenses	20	82	432	667	1,256	3,544	1,304	49	7,3
# Clearances	11	43	82	319	349	936	170	4	1,9
August									
# Offenses	17	68	383	552	1,644	3,778	1,222	41	7,7
# Clearances	16	27	72	234	346	897	212	8	1,8
September									
# Offenses	14	62	388	658	1,567	3,505	1,305	47	7,5
# Clearances	7	27	78	290	393	851	188	9	1,8
October									
# Offenses	16	46	494	639	1,623	4,001	1,468	47	8,3
# Clearances	12	15	92	310	417	970	199	5	2,0
November									
# Offenses	4	46	513	536	1,580	3,864	1,418	41	8,0
# Clearances	6	24	124	278	359	1,038	186	4	2,0
December									
# Offenses	13	49	511	620	1,443	3,951	1,405	32	8,0
# Clearances	10	31	104	322	433	1,133	205	6	2,2
Total	-		-			,		-	,_
# Offenses	186	883	4,932	6,337	17,710	45,072	14,703	536	90,3
# Clearances	126	358	964	2,992	4,529	11,996	1,902	95	22,9
Index Crime Rate per 1,000 Population	0.09	0.41	2.31	2.97	8.30	21.14	6.89	0.25	42.

Total Index Crimes In Nevada, 1992-2001

	Murder	Rape	Robbery	Assault	Burglary	Larceny	MV Theft	Arson	Total Index Offenses	Rate/ 1,000 Pop.
1992	145	833	4,397	3,872	17,108	46,714	9,255	n/a	82,324	62.04
1993	144	846	4,724	6,443	17,293	46,137	10,255	n/a	85,842	61.80
1994	172	994	5,118	8,235	19,503	51,289	11,011	664	96,986	69.34
1995	167	922	4,950	8,329	20,008	53,627	11,355	739	100,097	63.26
1996	225	856	4,932	6,922	19,471	52,184	11,192	717	96,499	57.16
1997	193	1,008	5,089	7,215	22,038	53,240	13,262	729	102,774	57.74
1998	174	911	4,453	5,710	19,873	47,367	13,766	667	92,921	50.07
1999	165	943	4,209	4,994	17,613	43,167	13,094	624	84,809	43.10
2000	130	860	4,543	4,943	17,526	44,125	13,172	581	85,880	41.55
2001	186	883	4,932	6,337	17,710	45,072	14,703	536	90,359	42.37
TOTAL	1,701	9,056	47,347	63,000	188,143	482,922	121,065	5,257	918,491	
AVERAGE	170	906	4,735	6,300	18,814	48,292	12,106	526	91,849	

Total 2001 Index Crimes and Clearances by County and Month

		20	'n		>	W	ķ	PZ	<u> </u>	W	Ŋ	Jur	<u>e</u>	Jul	8	AU	9	ક ^{ું}	8	oc	<u>}</u>	Ho	4	Oe	ن	Total Index Crimes	Total Index Crimes Cleared
	Carson	148	25	147	25	177	36	177	25	175	32	149	23	141	20	192	26	192	32	183	28	191	25	192	27	2,064	324
	Churchill	33	13	51	19	66	12	49	17	74	19	50	12	70	11	67	15	69	17	68	22	57	18	84	28	738	203
	Clark	5,475	1,372	4,790	1,268	5,557	1,331	5,234	1,404	5,497	1,425	5,324	1,261	5,237	1,382	5,571	1,307	5,458	1,383	6,037	1,484	5,808 1	1,512	5,746 1	,686	65,734	16,815
	Douglas	65	25	54	19	68	38	85	27	71	21	81	22	93	35	67	25	78	21	86	31	68	23	69	26	885	313
	Elko	82	16	67	16	85	22	98	15	112	11	98	15	117	22	126	24	113	15	142	29	114	33	115	25	1,269	243
ı	Esmeralda	2	2	0	0	0	0	0	0	2	2	1	0	0	0	0	0	1	0	0	0	2	1	1	1	9	6
	Eureka	3	0	0	0	0	0	1	0	5	1	4	3	2	1	10	5	4	0	1	0	3	0	4	1	37	11
	Humboldt	26	10	29	11	31	13	22	11	22	10	36	14	35	25	22	8	31	9	33	12	25	8	32	13	344	144
	Lander	12	2	7	1	0	0	20	6	11	0	9	2	14	1	14	4	8	0	23	10	6	2	8	2	132	30
	Lincoln	10	4	1	0	6	3	2	0	1	0	2	0	2	0	5	1	3	0	4	1	2	1	6	2	44	12
	Lyon	66	11	57	23	78	15	73	23	77	24	82	29	100	20	80	20	94	16	84	13	67	15	75	28	933	237
	Mineral	4	1	11	2	9	1	12	3	16	7	11	2	13	3	9	3	7	2	13	6	8	0	4	1	117	31
	Nye	90	58	73	45	92	64	71	47	70	49	90	64	76	48	90	62	71	48	82	57	61	33	61	40	927	615
	Pershing	13	6	10	3	17	5	16	6	16	8	20	10	20	8	16	8	19	5	15	13	13	3	18	9	193	84
	Storey	3	2	5	4	10	5	8	2	10	2	13	4	9	1	9	5	9	2	2	0	6	1	6	1	90	29
	Washoe	1,287	313	1,149	274	1,329	362	1,283	345	1,402	318	1,315	274	1,406	334	1,414	293	1,370	287	1,542	308	1,558	342	1,592	351	16,647	3,801
<u></u>	White Pine	19	5	17	7	5	3	18	11	20	5	23	7	19	3	13	6	19	6	19	6	13	2	11	3	196	64
2001	Total	7,338	1,865	6,468	1,717	7,530	1,910	7,169	1,942	7,581	1,934	7,308	1,742	7,354	1,914	7,705	1,812	7,546	1,843	8,334 2	2,020	8,002 2	2,019	8,024 2	,244	90,359	22,962

County/Agency	Est. Pop	Murc	ler	Rap	e	Robbe	ery	Assa	ult	Burg	lary	Larce	eny	MV Tł	neft	Arson	ı	Total Crimes	Crime Rate	Total Clear.	Clear. Percent
Carson County																					
Carson SO	54,171	0	0	31	3	36	16	243	119	391	42	1,235	129	109	8	19	7	2,064	38.10	324	15.70%
County Total	54,171	0	0	31	3	36	16	243	119	391	42	1,235	129	109	8	19	7	2,064	38.10	324	15.70%
Churchill County																					
Churchill SO	16,766	-1	0	25	18	0	0	29	17	60	17	151	37	14	7	2	1	280	16.70	97	34.64%
Fallon PD	8,162	0	0	0	1	3	3	13	7	50	8	371	82	21	5	0	0	458	56.11	106	23.14%
County Total	24,928	-1	0	25	19	3	3	42	24	110	25	522	119	35	12	2	1	738	29.61	203	27.51%
Clark County																					
Boulder PD	14,760	0	0	4	4	3	3	60	47	162	75	135	58	26	9	9	5	399	27.03	201	50.38%
Clark Co. Schools PD*	267,697	0	0	0	0	20	5	41	23	333	50	735	92	46	4	66	16	1,241	4.64	190	15.31%
Henderson PD	196,780	9	7	99	48	195	45	220	125	1,434	248	2,863	646	908	98	31	13	5,759	29.27	1,230	21.36%
LV Metro PD	1,134,478	137	94	447	164	3,667	636	3,302	1,324	10,083	3,072	22,394	6,993	10,544	1,302	137	0	50,711	44.70	13,585	26.79%
LV Fire Dept*																131	17	131	N/A	17	12.98%
Mesquite PD	11,940	0	0	0	0	6	4	11	9	32	17	109	45	29	2	0	0	187	15.66	77	41.18%
North Las Vegas PD	127,897	20	7	50	26	433	74	850	438	1,336	127	2,824	711	1,304	94	40	5	6,857	53.61	1,482	21.61%
UNLV PD*	94,634	0	0	3	2	7	3	6	5	74	4	321	17	37	2	1	0	449	4.74	33	7.35%
County Total	1,485,855	166	108	603	244	4,331	770	4,490	1,971	13,454	3,593	29,381	8,562	12,894	1,511	415	56	65,734	44.24	16,815	25.58%
Douglas County																					
Douglas SO	43,450	0	0	0	0	14	7	43	31	188	60	592	178	48	37	0	0	885	20.37	313	35.37%
County Total	43,450	0	0	0	0	14	7	43	31	188	60	592	178	48	37	0	0	885	20.37	313	35.37%

^{*}The criminal statistics within this publicatino are only those statistics reported to the Uniform Crime Reporting Program by the participating law enforcement agencies.

County/Agency	Est. Pop	Muro	der	Rap	e	Robbery		Assault	t	Burgla	ry	Larcei	ny	MV The	eft	Arson	Total Crimes	Crime Rate	Total Clear.	Clear. Percent
Elko County																				
Elko SO	2,166	2	1	4	1	2	1	27	9	110	10	121	9	25	7	3 2	294	135.73	40	13.61%
Carlin PD	17,093	0	0	0	0	1	1	13	7	3	1	56	12	10	7	0 (83	4.86	28	33.73%
Elko PD	21,604	0	0	5	2	8	4	31	13	139	40	495	59	39	7	7 ;	724	33.51	128	17.68%
Wells PD	1,191	0	0	0	0	0	0	0	0	0	0	0	0	0	0	0 (0	0.00	0	0.00%
West Wendover PD	4,614	0	0	2	1	2	2	5	5	27	6	117	26	6	3	9 4	168	36.41	47	27.98%
County Total	46,668	2	1	11	4	13	8	76	34	279	57	789	106	80	24	19 9	1,269	27.19	243	19.15%
Esmeralda County																				
Esmeralda SO	1,038	0	0	0	0	0	0	4	4	4	1	0	0	1	1	0 (9	8.67	6	66.67%
County Total	1,038	0	0	0	0	0	0	4	4	4	1	0	0	1	1	0 (9	8.67	6	66.67%
Eureka County																				
Eureka SO	1,506	0	0	0	0	1	0	15	8	8	1	12	2	1	0	0 (37	24.57	11	29.73%
County Total	1,506	0	0	0	0	1	0	15	8	8	1	12	2	1	0	0 (37	24.57	11	29.73%
Humboldt County																				
Humboldt SO	9,163	0	0	3	1	1	0	44	34	29	6	47	10	4	2	1 (129	14.08	53	41.09%
Winnemucca PD	7,001	1	1	6	4	0	0	11	11	38	6	132	59	19	8	8 2	215	30.71	91	42.33%
County Total	16,164	1	1	9	5	1	0	55	45	67	12	179	69	23	10	9 2	344	21.28	144	41.86%
Lander County																				
Lander SO	5,761	0	0	4	1	2	1	36	13	25	3	63	10	2	2	0 (132	22.91	30	22.73%
County Total	5,761	0	0	4	1	2	1	36	13	25	3	63	10	2	2	0 (132	22.91	30	22.73%

^{*}The criminal statistics within this publicatino are only those statistics reported to the Uniform Crime Reporting Program by the participating law enforcement agencies.

County/Agency	Est. Pop	Murc	ler	Rap	е	Robbery		Assaul	t	Burgla	ary	Larce	ny	MV The	eft	Arson	Total Crimes	Crime Rate	Total Clear.	Clear. Percent
Lincoln County																				
Lincoln SO	3,861	0	0	0	0	0	0	6	5	12	2	22	1	4	4	0	0 44	11.40	12	27.27%
County Total	3,861	0	0	0	0	0	0	6	5	12	2	22	1	4	4	0	0 44	11.40	12	27.27%
Lyon County																				
Lyon SO	34,440	1	1	11	3	7	2	68	66	176	37	554	54	45	14	1	1 863	25.06	178	20.63%
Yerington PD	2,889	0	0	0	0	0	0	4	2	28	12	36	15	2	0	0	70	24.23	29	41.43%
County Total	37,329	1	1	11	3	7	2	72	68	204	49	590	69	47	14	1	1 933	24.99	207	22.19%
Mineral County																				
Mineral SO	4,743	1	1	5	3	1	0	11	9	41	8	51	6	3	2	4	2 117	24.67	31	26.50%
County Total	4,743	1	1	5	3	1	0	11	9	41	8	51	6	3	2	4	2 117	24.67	31	26.50%
Nye County																				
Nye SO	34,384	2	2	0	0	6	4	79	72	379	231	421	279	33	24	7	3 927	26.96	615	66.34%
County Total	34,384	2	2	0	0	6	4	79	72	379	231	421	279	33	24	7	3 927	26.96	615	66.34%
Pershing County																				
Pershing SO	2,144	1	1	2	1	0	0	22	6	16	2	51	14	8	6	0	100	46.64	30	30.00%
Lovelock PD	4,729	0	0	1	0	1	0	10	8	40	23	38	22	3	1	0	93	19.67	54	58.06%
County Total	6,873	1	1	3	1	1	0	32	14	56	25	89	36	11	7	0	193	28.08	84	43.52%
Storey County																				
Storey SO	3,714	0	0	0	0	0	0	35	24	13	0	37	5	5	0	0	90	24.23	29	32.22%
County Total	3,714	0	0	0	0	0	0	35	24	13	0	37	5	5	0	0	90	24.23	29	32.22%

^{*}The criminal statistics within this publicatino are only those statistics reported to the Uniform Crime Reporting Program by the participating law enforcement agencies.

County/Agency	Est. Pop	Murc	ler	Rap	e	Robbe	ery	Assa	ult	Burgl	ary	Larce	eny	MV TI	neft	Arsor	1	Total Crimes	Crime Rate	Total Clear.	Clear. Percent
Washoe County																					
Washoe SO	94,634	2	1	29	12	21	7	156	78	337	40	903	221	165	51	7	0	1,620	17.12	410	25.31%
Reno PD	186,883	7	8	98	25	407	109	704	290	1,435	192	7,399	1,466	940	89	42	6	11,032	59.03	2,185	19.81%
Sparks PD	71,753	3	1	52	36	88	37	194	149	598	183	2,485	653	289	100	0	0	3,709	51.69	1,159	31.25%
UNR PD*	15,000	0	0	0	0	0	0	5	0	58	3	115	1	7	4	3	1	188	12.53	9	4.79%
Washoe Co Schl PD*	57,592	0	0	0	0	0	0	10	11	10	1	43	23	1	0	4	3	68	1.18	38	55.88%
TMCC PD*	94,834	0	0	0	0	0	0	0	0	13	0	17	0	0	0	0	0	30	0.32	0	0.00%
County Total	353,270	12	10	179	73	516	153	1,069	528	2,451	419	10,962	2,364	1,402	244	56	10	16,647	47.12	3,801	22.83%
White Pine County																					
White Pine SO	8,783	1	1	2	2	0	0	29	23	28	1	127	31	5	2	4	4	196	22.32	64	32.65%
County Total	8,783	1	1	2	2	0	0	29	23	28	1	127	31	5	2	4	4	196	22.32	64	32.65%
Statewide Totals																					
Grand Total	2,132,498	186	126	883	358	4,932	964	6,337	2,992	17,710	4,529	45,072	11,966	14,703	1,902	536	95	90,359	42.37	22,932	25.38%

^{*} School population figures are not included in the county totals.

These population figures are those reported by the Nevada State Demographer.

Comparison of Crimes /Clearances 2001

Nevada 1998-01 vs National (1998-00) Index Crime Rates

Per 1,000 Population

	Murder	Rape	Robbery	Assault	Burglary	Larceny	MV Theft	Arson
Nevada	inal dol	Tapo	rtobboly	71004411		_ u. 00y		7110011
1998	0.09	0.49	2.40	3.08	10.71	25.52	7.42	0.36
1999	0.08	0.48	2.14	2.54	8.95	21.94	6.65	0.32
2000	0.06	0.42	2.20	2.39	8.48	21.35	6.37	0.28
2001	0.09	0.41	2.31	2.97	8.30	21.14	6.90	0.25
National								
1998	0.06	0.34	1.65	3.61	8.62	27.28	4.60	0.39
1999	0.06	0.33	1.50	3.36	7.70	25.51	4.20	0.37
2000	0.06	0.32	1.45	3.23	7.28	24.75	4.14	0.37

Nevada 1998-01 vs National (1998-00) Crime Clearance Rates

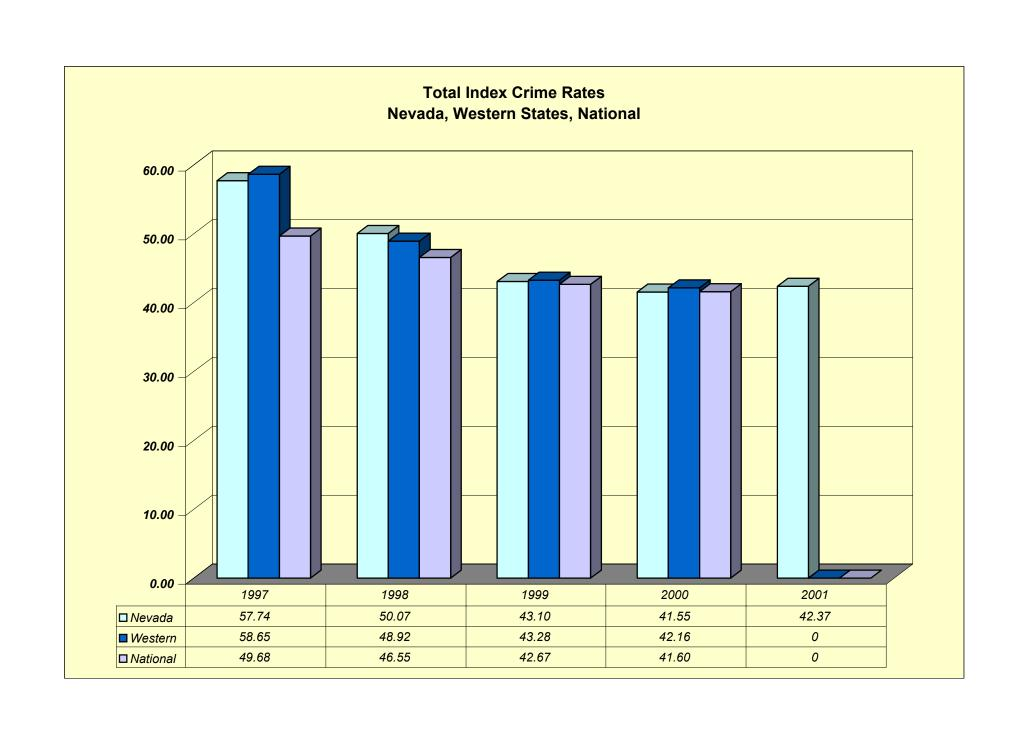
By Percent

	Murder	Rape	Robbery	Assault	Burglary	Larceny	MV Theft	Arson
Nevada								
1998	54.60	35.20	24.50	47.50	20.00	22.20	11.70	14.10
1999	76.97	35.95	25.80	48.60	22.78	25.92	11.54	15.87
2000	63.85	39.42	18.27	46.59	25.20	27.38	11.77	14.97
2001	67.74	40.54	19.55	47.21	25.57	26.62	12.94	17.72
National								
1998	68.70	49.90	28.40	58.50	13.10	19.50	13.30	16.30
1999	69.10	49.50	28.50	59.20	13.70	19.10	14.90	17.20
2000	63.10	46.90	25.70	56.90	13.40	18.20	14.10	16.00

Comparison of Index Crime Rates per 1,000 population 1997-2001

	Murder	Rape	Robbery	Assault	Burglary	Larceny	MV Theft	Arson	Total
1997									
Nevada	0.11	0.57	2.86	4.05	12.38	29.91	7.45	0.41	57.74
Western	0.06	0.41	1.26	3.32	10.54	36.56	6.09	0.41	58.65
National	0.07	0.36	1.86	3.82	9.20	28.87	5.06	0.44	49.68
1998									
Nevada	0.09	0.49	2.40	3.08	10.71	25.52	7.42	0.36	50.07
Western	0.06	0.35	1.67	3.84	8.96	28.10	5.81	0.13	48.92
National	0.06	0.34	1.65	3.61	8.62	27.28	4.60	0.39	46.55
1999									·
Nevada	0.08	0.48	2.14	2.54	8.95	21.94	6.65	0.32	43.10
Western	0.06	0.34	1.46	3.47	7.56	25.33	5.06	0.37	43.28
National	0.06	0.33	1.50	3.36	7.70	25.51	4.20	0.37	42.67
2000							·	74	
Nevada	0.06	0.42	2.20	2.39	8.48	21.35	6.37	0.28	41.55
Western	0.05	0.67	1.42	2.61	7.30	24.47	5.24	0.40	41.24
National	0.06	0.32	1.45	3.23	7.28	24.75	4.14	0.37	43.43
2001									
Nevada	0.09	0.41	2.31	2.97	8.30	21.14	6.90	0.25	42.37
Western	n/a	n/a	n/a	n/a	n/a	n/a	n/a	n/a	n/a
National	n/a	n/a	n/a	n/a	n/a	n/a	n/a	n/a	n/a

The Western States consist of: Arizona, Colorado, Idaho, Montana, Nevada, New Mexico, Utah and Wyoming.



VIOLENT CRIMES

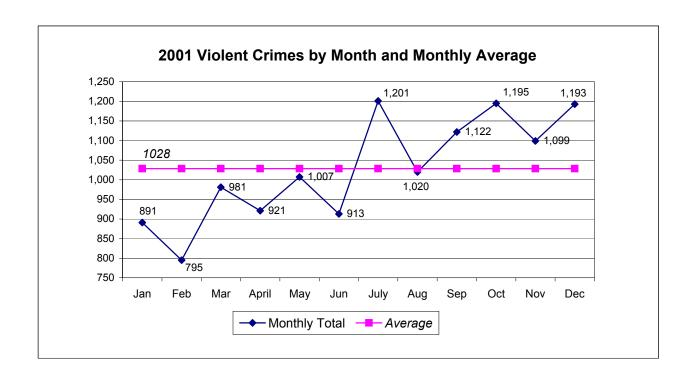
2001

Crime Clock - One Violent Crime Every 42 Minutes, 43 Seconds

Crimes of violence involve the element of personal confrontation between the perpetrator and victim and entail the threat or use of violence. By their very nature, violent crimes (murder, rape, robbery and aggravated assault) are considered more serious than property crimes. The total number indicates only the number of incidents reported to enforcement and does not reflect the number of criminals who committed them or the number of injuries inflicted.

The 2001 violent crime rate in Nevada was 5.8 offenses per 1,000 population. Violent crimes represented 13.7% of all reported index crimes. Enforcement agencies cleared 4,440 violent crimes for a 35.9% clearance rate.

	1999	2000	Number Change	Percent Change	2000	2001	Number Change	Percent Change
Murder	165	130	-35	-21.2%	130	186	56	43.1%
Rape	943	860	-83	-8.8%	860	883	23	2.7%
Robbery	4,209	4,543	334	7.9%	4,543	4,932	389	8.6%
Agg. Assault	4,994	4,943	-51	-1.0%	4,943	6,337	1,394	28.2%
Totals	10,311	10,476	165	1.6%	10,476	12,338	1,862	17.8%



PROPERTY CRIMES

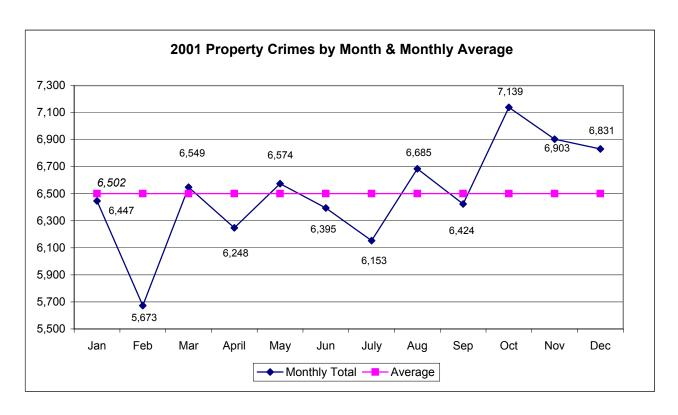
2001

Crime Clock - One Property Crime Every 6 Minutes, 58 Seconds

Property crimes include burglary, larceny, motor vehicle theft and arson. These crimes do not involve the threat of violence, but entail property taken from one by another, or the destruction of property by arson. Because arson is the most recent addition to the crime index, to this point in time, the UCR Program has not fully reported it along with the other offenses. The reason for this is not all agencies participating in the UCR Program have consistently reported arson information, thus data reliability is still marginal.

There were 78,021 property crimes reported in 2001, representing 86.3% of total reported index crimes. Enforcement agencies cleared 18,522 (23.7%) of the property offenses. Nevada's property crime rate per 1,000 population in 2001 was 36.58.

	1999	2000	Number Change	Percent Change	2000	2001	Number Change	Percent Change
Burglary	17,613	17,526	-87	-0.5%	17,526	17,710	184	1.0%
Larceny	43,167	44,125	958	2.2%	44,125	45,072	947	2.1%
MV Theft	13,094	13,172	78	0.6%	13,172	14,703	1,531	11.6%
Arson	624	581	-43	-6.9%	581	536	-45	-7.7%
Totals	74,498	75,404	906	1.2%	75,404	78,021	2,617	3.5%





Murder

MURDER AND NON-NEGLIGENT MANSLAUGHTER

2001

Crime Clock - One Murder Every 1 Day, 19 Hours

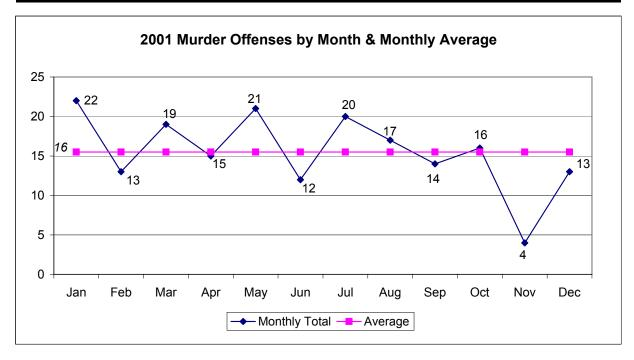
Murder and non-negligent manslaughter are described by UCR as the willful (non-negligent) killing of one human being by another, or, if the death is the result of the commission of another criminal act.

Murder--NRS 200.010: "Murder is the unlawful killing of a human being with malice aforethought, either express or implied, or caused by a controlled substance which was sold, given, traded or otherwise made available to a person in violation of Chapter 453 of NRS."

Manslaughter--NRS 200.040: (1) "Manslaughter: (a) Is the unlawful killing of a human being, without malice express or implied, and without any mixture of deliberation...(2) Manslaughter must be voluntary, upon a sudden heat of passion, caused by provocation apparently sufficient to make the passion irresistible; or, involuntary, in the commission of an unlawful act..."

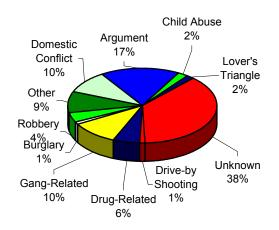
Included in this publication's count for this offense classification are deaths caused by negligence. Although manslaughter by negligence is recorded on the "offense known to police" form along with murder, it is not considered by the UCR Program to be an index offense. Attempts to murder or assaults to murder are scored as aggravated assaults and not murder.

	Trends							
	Number Reported	% Change from Previous Year	Rate/1,000					
1997	193	-14.2%	0.11					
1998	174	-9.8%	0.09					
1999	165	-5.2%	0.08					
2000	130	-21.2%	0.06					
2001	186	43.1%	0.09					



Murder Distribution by Circumstances and Relationship

Circumstances*	Number	% of Total
Burglary	2	1%
Robbery	8	4%
Other	17	9%
Domestic Conflict	18	10%
Argument	32	17%
Child Abuse	4	2%
Lover's Triangle	3	2%
Unknown	70	38%
Drive-by Shooting	2	1%
Drug-Related	11	6%
Gang-Related	19	10%
Total	186	100%



^{**}The number of relationships may not agree with the number of victims due to instances of multiple offenders or victims.

Relationship - Victim to Offender**		N	lumbe	r		% of Total				
	1997	1998	1999	2000	2001	1997	1998	1999	2000	2001
Wife	7	6	8	4	2	3.4%	3.3%	4.8%	3.1%	1.1%
Husband	5	1	2	0	4	2.4%	0.5%	1.2%	0.0%	2.2%
Son	8	3	3	2	2	3.8%	1.6%	1.8%	1.5%	1.1%
Daughter	3	3	6	3	0	1.4%	1.6%	3.6%	2.3%	0.0%
Other Family Member	4	10	9	6	14	1.9%	5.4%	5.4%	4.6%	7.5%
Total Family	27	23	28	15	22	13.0%	12.5%	16.9%	11.5%	11.8%
Dating Relationship	6	6	13	7	13	2.9%	3.3%	7.8%	5.4%	7.0%
Former Spouse	0	0	2	2	1	0.0%	0.0%	1.2%	1.5%	0.5%
Former Cohabitant	0	0	2	1	1	0.0%	0.0%	1.2%	0.8%	0.5%
Friend	2	1	8	10	3	1.0%	0.5%	4.8%	7.7%	1.6%
Acquaintance	63	56	34	29	38	30.3%	30.4%	20.5%	22.3%	20.4%
Stranger	25	26	31	21	38	12.0%	14.1%	18.7%	16.2%	20.4%
Unknown	85	72	48	45	70	40.9%	39.1%	28.9%	34.6%	37.6%
Total Other	181	161	138	115	164	87.0%	87.5%	83.1%	88.5%	88.2%
Total	208	184	166	130	186	100%	100%	100%	100%	100%

^{*}Due to the unlimited set of possible circumstances surrounding homicides, it is difficult to provide clear-cut or precise statistical categories for all. To achieve uniformity, the number of circumstance categories has been kept to a minimum. Caution is suggested in drawing generalizations from the data without more deliberate analysis. This table makes no attempt to analyze the motives of offenders, but rather to display general circumstances surrounding events. Also note that it is possible to have more than one victim/murder for each circumstance.

Murder Distribution by Age, Sex and Weapon, 1997 - 2001

Victims			Male					Female)		Cumulative Total
	1997	1998	1999	2000	2001	1997	1998	1999	2000	2001	
00 - 14	9	4	4	2	7	6	8	7	4	4	55
15 - 24	37	46	32	28	42	14	5	7	6	9	226
25 - 34	34	32	25	35	37	8	12	7	6	12	208
35 - 44	23	30	21	17	24	9	8	11	2	8	153
45 - 54	17	6	19	12	12	6	4	3	4	3	86
55 - 64	13	4	12	5	6	2	0	4	3	3	52
65+	5	3	5	5	8	7	7	8	0	6	54
Unknown	1	3	1	1	3	2	2	0	0	2	15
Total	139	128	119	105	139	54	46	47	25	47	849

Offenders			Male					Female)		Cumulative Total
	1997	1998	1999	2000	2001	1997	1998	1999	2000	2001	
00 - 14	1	2	2	0	2	0	0	0	0	4	11
15 - 24	30	58	43	37	38	7	8	7	2	5	235
25 - 34	34	23	22	15	31	8	6	4	3	0	146
35 - 44	16	23	14	13	21	1	3	4	2	3	100
45 - 54	13	11	10	8	8	0	1	4	1	2	58
55 - 64	1	3	9	5	5	0	0	0	0	0	23
65+	2	3	4	3	3	0	0	0	0	0	15
Unknown*											589
Total*	97	123	104	81	108	16	18	19	8	14	1,177

^{*}Because it is unknown if the offenders were male or female, a total of unknown offenders is compiled for the 5 years.

Weapon		ı	Numbei	•			%	of Tot	al	
	1997	1998	1999	2000	2001	1997	1998	1999	2000	2001
Handgun	108	101	80	73	96	55.7%	58.0%	48.5%	55.3%	51.6%
Long-gun	0	0	7	11	10	0.0%	0.0%	4.2%	8.3%	5.4%
Firearm, Unknown	15	20	16	6	3	7.7%	11.5%	9.7%	4.5%	1.6%
Knife, Cutting Device	22	13	17	17	27	11.3%	7.5%	10.3%	12.9%	14.5%
Hands, Fists, Feet	17	11	15	14	24	8.8%	6.3%	9.1%	10.6%	12.9%
Blunt Inst.	16	7	18	5	11	8.2%	4.0%	10.9%	3.8%	5.9%
Fire/Smoke Inhalation	0	2	0	2	3	0.0%	1.1%	0.0%	1.5%	1.6%
Asphyxiation/ Gas	0	6	1	0	0	0.0%	3.4%	0.6%	0.0%	0.0%
Unknown	8	10	4	1	6	4.1%	5.7%	2.4%	0.8%	3.2%
Other	8	4	7	3	6	4.1%	2.3%	4.2%	2.3%	3.2%
Total	194	174	165	132	186	100%	100%	100%	100%	100%



Rape

FORCIBLE RAPE

2001

Crime Clock - One Rape Every 9 Hours, 11 Minutes

Forcible rape, as defined in the UCR Program, is the carnal knowledge of a female forcibly and against her will. Assaults or attempts to commit rape by force or threat of force are also included. Statutory rape (without force) and other sex offenses are excluded.

Sexual Assault--NRS 200.366: (1) "A person who subjects another person to sexual penetration, or who forces another person to make a sexual penetration on himself or another, or on a beast, against the victim's will or under conditions in which the perpetrator knows or should know that the victim is mentally or physically incapable of resisting or understanding the nature of his conduct, is guilty of sexual assault."

Forcible rape differs from other violent crimes in that the victim, in many cases, is reluctant to report the offense to police. The investigation by police, medical examination, court procedure, embarrassment and fear of accompanying stigma all have a deterrent effect on the victim's willingness to make the offense known to police.

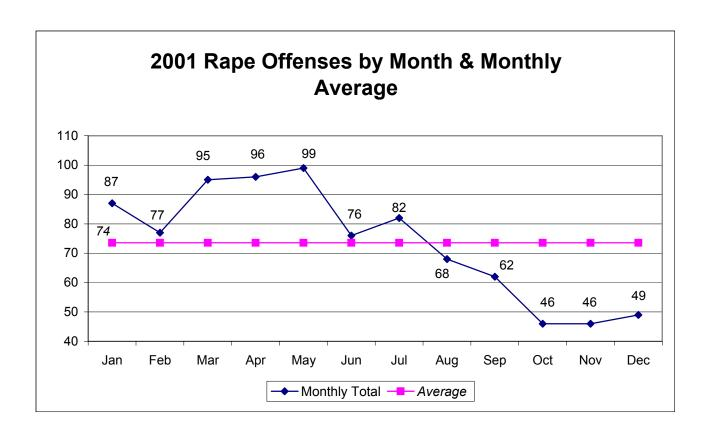
Most rapes in Nevada in 2001 occurred during the months of March through May, accounting for 290 (32.8%) of the yearly total of 883. May had the highest monthly total at 99 (11.2%).

In 2001, Nevada's rate per 1,000 population was .41. In comparison, the 2000 national rate was .32. Nevada has experienced significantly higher rates than the nation as a whole for several years, however, it has dropped substantially since 1997 when it was .57.

Law enforcement was able to clear 40.5% of forcible rapes in 2001.

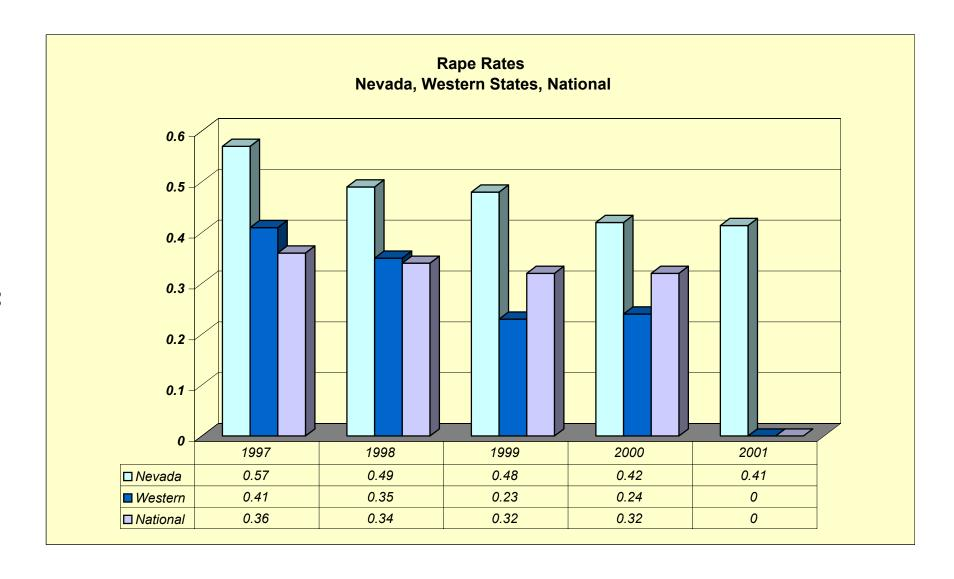
	Tr	ends		
	Number Reported	% Change from Previous Year	Rate/1,000	
1997	1,008	17.80%	0.57	
1998	911	-9.60%	0.49	
1999	943	3.51%	0.48	
2000	860	-8.80%	0.42	
2001	883	2.67%	0.41	

	Forcible and A	Attempted Rapes	
	Forcible	Attempted	Total
1997	848	160	1,008
1998	788	123	911
1999	779	164	943
2000	701	159	860
2001	738	145	883




Profile of Persons Arrested

AGE	1997	1998	1999	2000	2001	5-year Total
17 and Under	37	40	30	42	45	194
18-24	42	46	52	67	55	262
25-29	46	42	43	33	44	208
30-34	50	46	28	34	29	187
35-39	42	43	30	36	39	190
40 and Over	76	76	47	88	49	336
Total	293	293	230	300	261	1,377
Male	291	292	229	297	260	1,369
Female	2	1	1	3	1	8



Twin Towers - Statue of Liberty - New York City



Robbery

ROBBERY

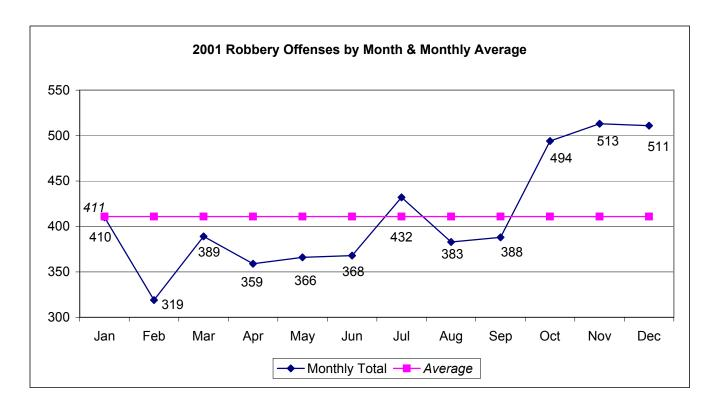
2001

Crime Clock - One Robbery Every 1 Hour, 56 Minutes

Robbery is defined by UCR as "the felonious and forcible taking of the property of another against his will by violence or by putting him in fear." All attempts to rob are included in the UCR report.

Robbery--NRS 200.380: "Robbery is the unlawful taking of personal property from the person of another, or in the presence, against his will, by means of force or violence or fear of injury, immediate or future, to his person or property, or the person or property of a member of his family, or of anyone in his company at the time of the robbery. A taking is by means of force or fear if used to: (a) Obtain or retain possession of the property; (b) Prevent or overcome resistance to the taking; or (c) Facilitate escape. The degree of force used is immaterial if it is used to compel acquiescence to the taking of or escaping with the property. A taking constitutes robbery whenever it appears that, although the taking was fully completed without the knowledge of the person from whom taken, such knowledge was prevented by the use of force or fear."

		rends	
	Number Reported	% Change from Previous Year	Rate/1,000
1997	5,089	3.20%	2.86
1998	4,453	-12.50%	2.40
1999	4,209	-5.48%	2.14
2000	4,543	7.94%	2.20
2001	4,932	8.56%	2.31



Robbery Weapon Types, Persons Arrested, Offenses by Location

Weapon Types Used											
TYPE	1997	1998	1999	2000	2001	5-year Total					
Firearm	2,175	1,646	1,631	1,837	1,982	9,271					
Knife	465	459	370	427	532	2,253					
Other Weapon	388	449	331	358	380	1,906					
Strong Arm	2,061	1,899	1,877	1,921	2,038	9,796					
Total	5,089	4,453	4,209	4,543	4,932	23,226					

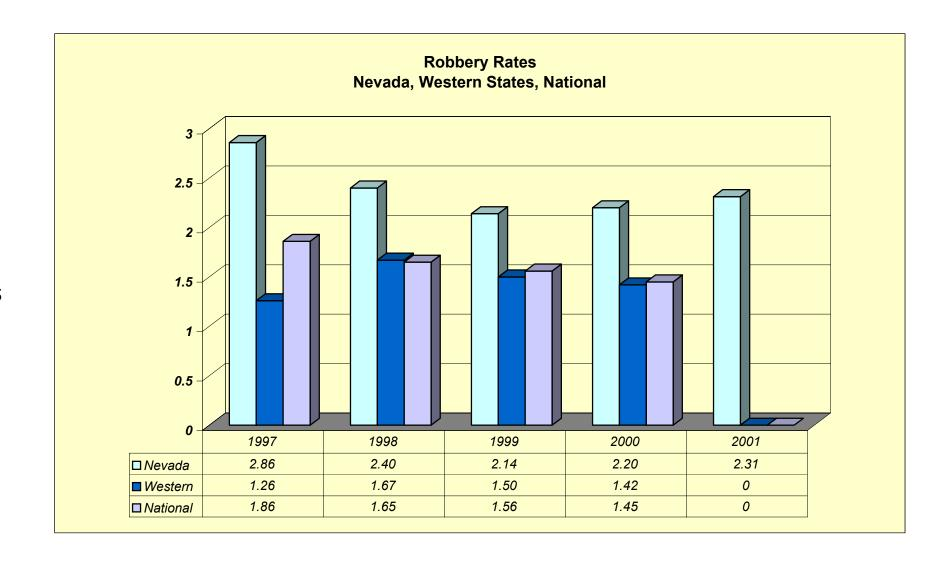
AGE	1997	1998	1999	2000	2001	5-year Total
17 and Under	360	301	258	220	209	1,348
18-24	402	420	324	396	408	1,950
25-29	180	185	156	161	162	844
30-34	205	184	153	151	155	848
35-39	172	178	120	129	137	736
40 and Over	162	153	132	136	162	745
Total	1,481	1,421	1,143	1,193	1,233	6,471
Male	1,320	1,264	1,022	1,070	1,087	5,763
Female	161	157	121	123	146	708


Class	ification by	Location a	ınd Numbe	er of Offen	ses	
LOCATION	1997	1998	1999	2000	2001	5-year Total
Highway, Street,						
Alley, etc.	1,924	1,104	910	1,379	1,238	6,555
Commercial House	702	410	389	1,301	1,319	4,121
Gas/Service Station	69	60	42	64	87	322
Convenience Store	676	461	403	486	385	2,411
Residence	605	563	324	742	793	3,027
Bank/Lending Inst.	130	122	134	202	207	795
Miscellaneous	983	1,733	2,007	369	903	5,995
Total	5,089	4,453	4,209	4,543	4,932	23,226

Robbery Value of Property Stolen in Nevada

					I	5-year
LOCATION	1997	1998	1999	2000	2001	Total
Highway, Street,						
Alley, etc.	\$3,554,200	\$749,717	\$573,311	\$826,390	\$859,645	\$6,563,263
Commercial House	\$1,412,136	\$550,498	\$1,220,608	\$2,315,489	\$3,457,556	\$8,956,287
Gas/Service Station	\$42,633	\$48,520	\$28,788	\$34,374	\$139,718	\$294,033
Convenience Store	\$315,776	\$89,271	\$128,615	\$350,682	\$193,576	\$1,077,920
Residence	\$790,521	\$529,685	\$760,019	\$793,638	\$1,320,952	\$4,194,815
Bank/Lending Inst.	\$331,868	\$471,786	\$531,843	\$818,862	\$776,466	\$2,930,825
Miscellaneous	\$698,035	\$4,332,832	\$2,472,877	\$304,368	\$885,699	\$8,693,811
Total	\$7,145,169	\$6,772,309	\$5,716,061	\$5,443,803	\$7,633,612	\$32,710,954

LOCATION	1997	1998	1999	2000	2001
Highway, Street,					
Alley, etc.	49.7%	11.1%	10.0%	15.2%	11.3%
Commercial House	19.8%	8.1%	21.4%	42.5%	45.3%
Gas/Service Station	0.6%	0.7%	0.5%	0.6%	1.8%
Convenience Store	4.4%	1.3%	2.3%	6.4%	2.5%
Residence	11.1%	7.8%	13.3%	14.6%	17.3%
Bank/Lending Inst.	4.6%	7.0%	9.3%	15.0%	10.2%
Miscellaneous	9.8%	64.0%	43.3%	5.6%	11.6%
Miscellaneous	9.8%	64.0%	43.3%	5.6%	11.6%
Total	100.0%	100.0%	100.0%	100.0%	100.0%





Assault

AGGRAVATED ASSAULT

2001

Crime Clock - One Aggravated Assault Every 1 Hour, 44 Minutes

An aggravated assault is an attempt or offer, with unlawful force or violence, to do physical injury to another. This type of assault is usually accompanied by the use of a weapon or other means likely to produce death or serious bodily injury. Attempts are included since it is not necessary that an injury result when a gun, knife, or other weapon is used which could and probably would result in serious personal injury if the crime is successfully completed. Assaults with personal weapons (hands, fists, feet) are scored as aggravated if there is personal injury requiring more than simple first-aid treatment.

Assault--NRS 200.471: (1) "...means an unlawful attempt, coupled with a present ability, to commit a violent injury on the person of another...(2) (b)...use of a deadly weapon, or the present ability to use a deadly weapon..."

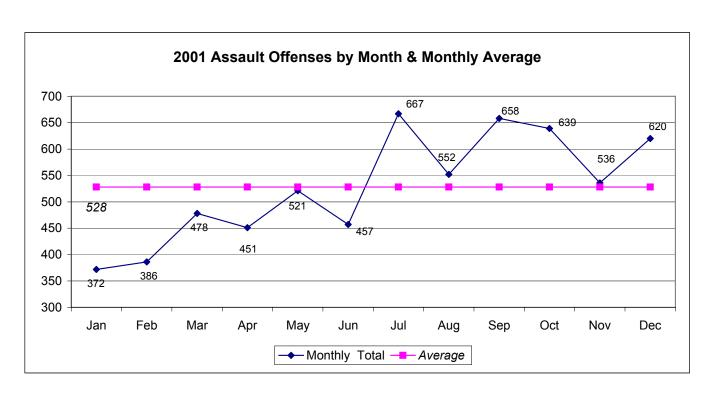
Battery--NRS 200.481: (1) (a) "...means any willful and unlawful use of force or violence upon the person of another."

Not included in this class are simple (non-aggravated) assaults. Simple assaults are non-index offenses, although a record is kept of these assaults on the "Offenses Known to Police" form. During 2001, there were 30,121 simple assaults reported in Nevada, with a clearance rate of 55.2%.

There were 6,337 aggravated assault offenses reported to enforcement in 2001 and the occurrence rate was consistent throughout the entire year. The highest single month was July with 667 (10.5%).

Nevada law enforcement cleared 2,992 aggravated assaults (47.2%).

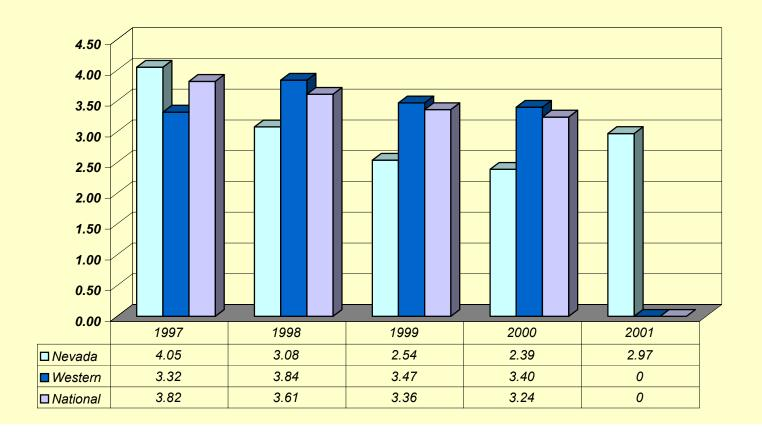
	Trends							
	Number Reported	% Change from Previous Year	Rate/1,000					
1997	7,215	4.20%	4.05					
1998	5,710	-20.90%	3.08					
1999	4,994	-12.54%	2.54					
2000	4,943	-1.02%	2.39					
2001	6,337	28.20%	2.97					




TYPE	1997	1998	1999	2000	2001	5-year Total
Firearm	1,725	908	755	757	808	4,953
Knife	1,165	1,069	1,030	1,163	1,392	5,819
Other Weapon	2,417	1,768	1,619	1,947	2,616	10,367
Strong Arm	1,908	1,965	1,590	1,076	1,521	8,060

AGE	1997	1998	1999	2000	2001	5-year Total
17 and Under	259	274	294	261	332	1,420
18-24	435	463	431	427	595	2,351
25-29	243	279	221	164	291	1,198
30-34	246	265	235	194	345	1,285
35-39	216	281	238	189	331	1,255
40 and Over	365	432	339	364	572	2,072
Total	1,764	1,994	1,758	1599	2,466	9,581
Male	1,429	1,607	1,423	1300	1,948	7,707
Female	335	387	335	299	518	1,874

Aggravated Assault Rates Nevada, Western States, National



Statue of Liberty - New York City



Burglary

BURGLARY

2001

Crime Clock - One Burglary Every 29 Minutes, 59 Seconds

Burglary, also known as breaking and entering, is "...the unlawful entry or attempted forcible entry of any structure to commit a felony or larceny."

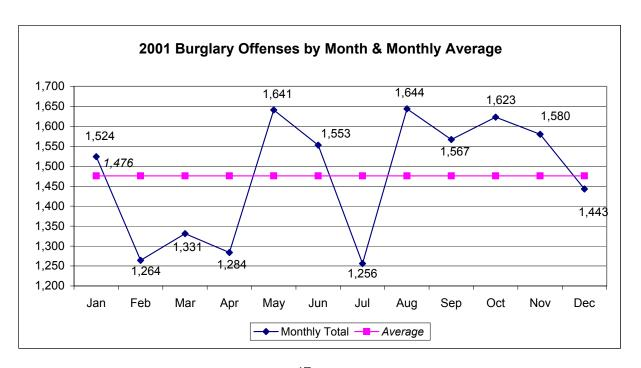
Burglary--NRS 205.060: (1) "Every person who, by day or night, enters any house, room, apartment, tenement, shop, warehouse, store, mill, barn, stable, outhouse, or other building, tent, vessel, vehicle, vehicle trailer, semi-trailer or house trailer, airplane, glider, boat or railroad car, with intent to commit grand or petit larceny, assault or battery on any person or any felony, is guilty of burglary."

Incidents of burglary occurred most frequently during the months of May (1,641), and August (1,644). Their cumulative number represented 18.5% of the annual total.

Of the 17,710 burglaries reported to law enforcement in Nevada in 2001, 4,529 (25.6%) were cleared.

Nevada's burglary rate per 1,000 population in 2001 was 8.30. The highest recorded rate for this decade thus far was in 1991 (14.04).

	Trends							
	Number Reported	% Change from Previous Year	Rate/1,000					
1997	22,038	13.2%	12.38					
1998	19,873	-9.8%	10.71					
1999	17,613	-11.4%	8.95					
2000	17,526	-0.5%	8.48					
2001	17,710	1.0%	8.30					



Profile of Persons Arrested

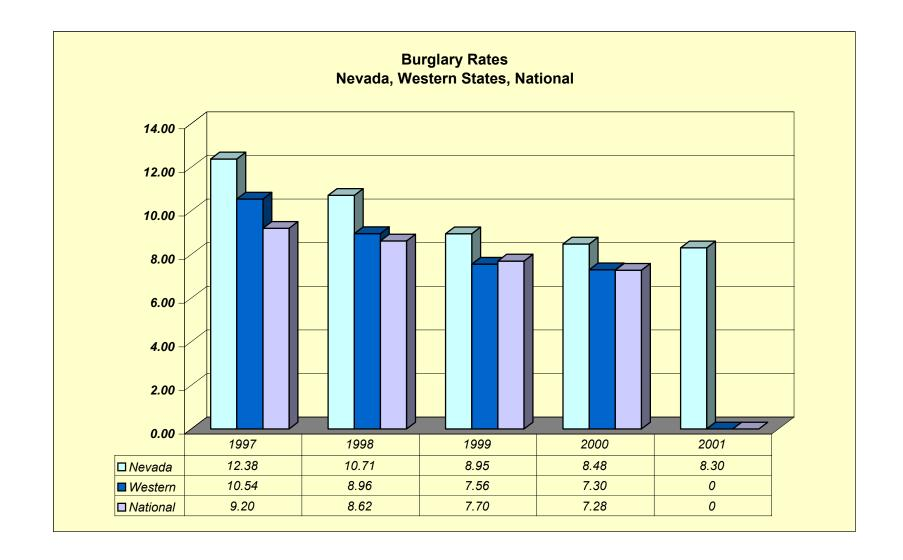
						5-year
AGE	1997	1998	1999	2000	2001	Total
17 and Under	1,268	1,396	1,071	1,056	969	5,760
18-24	874	989	827	1,175	1,209	5,074
25-29	534	570	417	493	585	2,599
30-34	620	534	482	558	558	2,752
35-39	500	532	418	542	504	2,496
40 and Over	553	594	537	712	802	3,198
Total	4,349	4,615	3 752	4 536	4,627	21,879
Total	4,349	4,013	3,752	4,536	4,027	21,079
Male	3,371	3,640	2,896	3,485	3,591	16,983
Female	978	975	856	1,051	1,036	4,896

Type of Entry


						5-year
TYPE	1997	1998	1999	2000	2001	Total
Forcible Entry	12,543	12,214	9,994	10,201	10,266	55,218
Unlawful Entry-No						
Force	8,446	6,412	6,753	6,404	6,543	34,558
Attempted Forcible						
Entry	1,049	1,247	866	921	901	4,984
Total	22,038	19,873	17,613	17,526	17,710	94,760

Burglary Offenses and Value by Time of Day

Residence	19	997	19	998	19	999	20	000	2	001
6 pm - 6 am	3,534	6,897,556	2,205	3,930,158	2,307	3,412,909	2,473	3,634,681	2,022	3,908,508
6 am - 6 pm	6,772	11,342,908	3,513	6,124,486	3,506	6,386,206	4,015	7,825,381	3,605	7,468,566
Unknown	2,671	5,558,344	6,952	14,408,679	5,127	9,352,033	5,189	11,031,647	6,548	15,944,677
Subtotal	12,977	23,798,808	12,670	24,463,323	10,940	19,151,148	11,677	22,491,709	12,175	27,321,751
Non Residence										
6 pm - 6 am	4,590	9,529,262	1,617	1,837,303	1,820	2,472,026	1,904	2,249,934	1,437	2,267,504
6 am - 6 pm	2,571	3,678,282	919	1,127,713	1,064	1,417,793	890	1,039,962	775	1,176,278
Unknown	1,900	3,559,689	4,667	7,578,194	3,790	7,582,518	3,055	8,751,860	3,323	9,579,015
Subtotal	9,061	16,767,233	7,203	10,543,210	6,674	11,472,337	5,849	12,041,756	5,535	13,022,797
Grand Total	22,038	40,566,041	19,873	35,006,533	17,614	30,623,484	17,526	34,533,465	17,710	40,344,548



Washington Monument - Washington D \mathcal{C}



Larceny

LARCENY-THEFT

2001

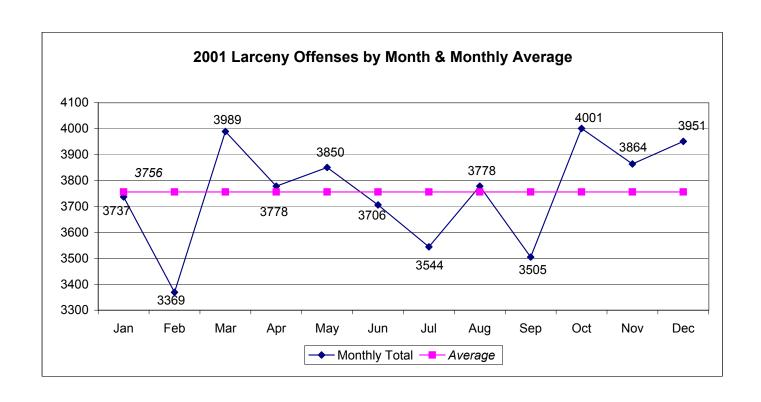
Crime Clock - One Larceny Every 11 Minutes, 55 Seconds

Larceny is the unlawful taking of the property of another with the intent to deprive him of ownership.

Theft--NRS 205.0832: "A person commits theft if, without lawful authority, he knowingly:

- (1) Controls any property of another person with the intent to deprive that person of the property.
- (2) Converts, makes an unauthorized transfer of an interest in, or without authorization controls any property of another person, or uses the services or property of another person entrusted to him or placed in his possession for a limited, authorized period of determined or prescribed duration or for a limited use.
- (3) Obtains real or personal property or the services of another person by a material misrepresentation with intent to deprive that person of the property or services. As used in this subsection, "material misrepresentation" means the use of any pretense, or the making of any promise, representation or statement of present, past or future fact which is fraudulent and which, when used or made, is instrumental in causing the wrongful control or transfer of property or services. The pretense may be verbal or it may be a physical act.
- (4) Comes into control of lost, mislaid or misdelivered property of another person under circumstances providing means of inquiry as to the true owner and appropriates that property to his own use or that of another person without reasonable efforts to notify the true owner.
 - (5) Controls property of another person knowing or having reason to know that the property was stolen.
- (6) Obtains services which he knows are available only for compensation without paying or agreeing to pay compensation or diverts the services of another person to his own benefit or that of another person without lawful authority to do so.
- (7) Takes, destroys, conceals or disposes of property in which another person has a security interest, with intent to defraud that person.
 - (8) Commits any act that is declared to be theft by a specific statute.
- (9) Draws or passes a check, and in exchange obtains property or services, if he knows that the check will not be paid when presented."

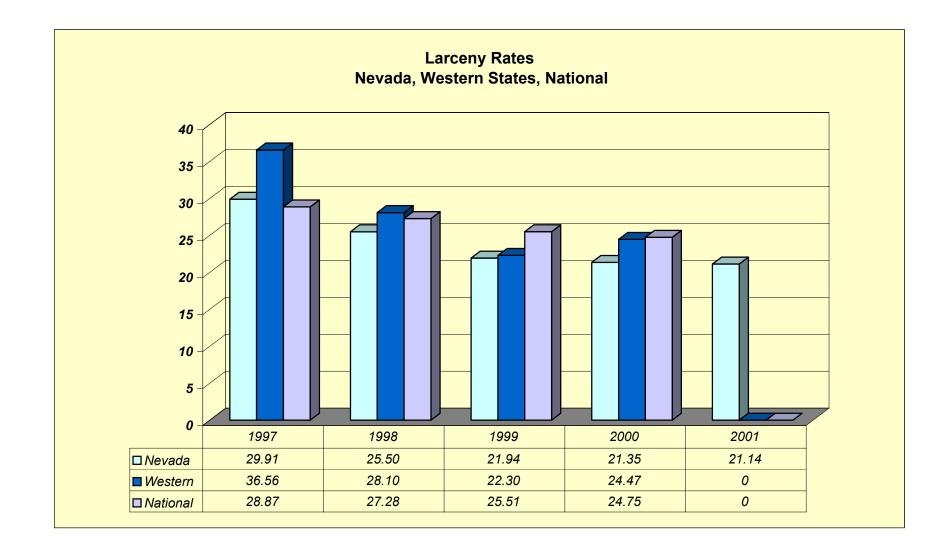
	Trends							
	Number Reported	% Change from Previous Year	Rate/1,000					
1997	53,240	2.0%	29.91					
1998	47,367	-11.0%	25.50					
1999	43,167	-8.9%	21.94					
2000	44,125	2.2%	21.35					
2001	45,072	2.1%	21.14					




AGE	1997	1998	1999	2000	2001	5-year Total
17 and Under	3,677	3,475	3,528	3,516	3,382	17,578
18-24	2,011	2,205	2,047	2,239	2,345	10,847
25-29	1,195	1,263	1,090	950	1,062	5,560
30-34	1,431	1,393	1,153	1,077	1,122	6,176
35-39	1,379	1,413	1,214	1,211	1,241	6,458
40 and Over	2,153	2,399	2,068	2,381	2,484	11,485
Total	11,846	12,148	11,100	11,374	11,636	58,104
Male	0.070	0.160	7 504	7.660	7 705	20.246
iviale Female	8,070 3,776	8,162 3,986	7,521 3,579	7,668 3,706	7,795 3,841	39,216 18,888

Larceny Offenses and Value by Classification

	1	997	•	1998	1	999	2	.000	2	.001
Pocket-Picking	384	\$217,668	548	\$438,371	509	\$358,182	326	\$204,914	333	\$180,598
Purse-Snatching	466	\$351,883	234	\$393,871	240	\$137,354	424	\$233,849	642	\$387,675
Shoplifting	4,818	\$412,029	4,649	\$332,362	4,584	\$533,476	4,578	\$649,695	4,695	\$2,401,714
From Motor Vehicles	10,295	\$7,158,659	9,265	\$6,621,285	6,829	\$4,546,249	8,245	\$6,692,267	9,920	\$7,752,645
MV Parts & Accessories	3,068	\$1,302,016	9,000	\$9,073,783	11,853	\$13,855,095	7,043	\$7,430,616	6,166	\$9,159,352
Bicycles	2,506	\$1,033,369	1,127	\$351,045	946	\$297,537	1,160	\$390,506	1,266	\$506,941
From Buildings	13,239	\$20,265,830	12,563	\$17,957,425	8,366	\$7,937,445	15,239	\$18,120,344	15,197	\$19,688,396
From Coin-Op Machines	192	\$289,896	149	\$33,369	137	\$44,619	144	\$55,387	196	\$86,975
All Other	18,272	\$13,347,112	9,832	\$11,440,186	9,703	\$16,764,048	6,966	\$10,005,172	6,657	\$17,374,625
Total	53,240	\$ 44,378,462	47,367	\$ 46,641,697	43,167	\$44,474,006	44,125	\$43,782,749	45,072	\$57,538,920



Capitol Building Washington DC



Motor Vehicle Theft

MOTOR VEHICLE THEFT

2001

Crime Clock 1 Motor Vehicle Theft Every 35 Minutes, 54 Seconds

Uniform Crime Reporting defines motor vehicle theft as the larceny or attempted larceny of a motor vehicle, including "joy riding." Excluded from this class is a reported offense where there is lawful access to the vehicle, such as a family situtation or unauthorized use by others with lawful access, such as with employees.

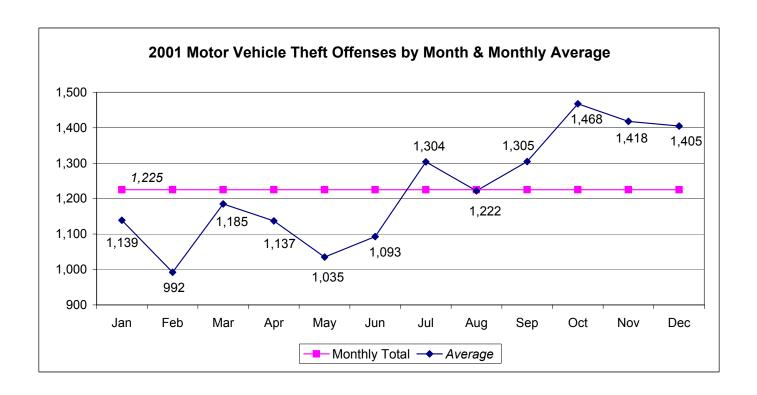
Motor vehicles are defined by UCR as self-propelled vehicles that run on the surface of the land and not on rails, such as automobiles, trucks, buses, motorcycles, motor scooters, snowmobiles, ATV's, etc. Not included are farm equipment, construction equipment, airplanes, motorboats.

Motor Vehicle Theft--NRS 205.2715: "(1) Every person who takes and carries away or drives away the vehicle of another without the intent to permanently deprive the owner thereof but without the consent of the owner of such vehicles is guilty of a gross misdemeanor. (2) Every person who is in possession of a vehicle without the consent of the owner of such vehicle may reasonably be inferred to have taken and carried away or driven away the vehicle."

Motor vehicle thefts occurred most frequently during the months of October and November. These months collectively accounted for 19.6% of 2001's total motor vehicle theft offenses.

Law enforcement cleared 1,902 (12.9%) of all motor vehicle thefts in Nevada in 2001.

	Trends								
	Number Reported	% Change from Previous Year	Rate/1,000						
1997	13,262	18.5%	7.45						
1998	13,766	3.8%	7.42						
1999	13,094	-4.9%	6.65						
2000	13,172	0.6%	6.37						
2001	14,703	11.6%	6.89						



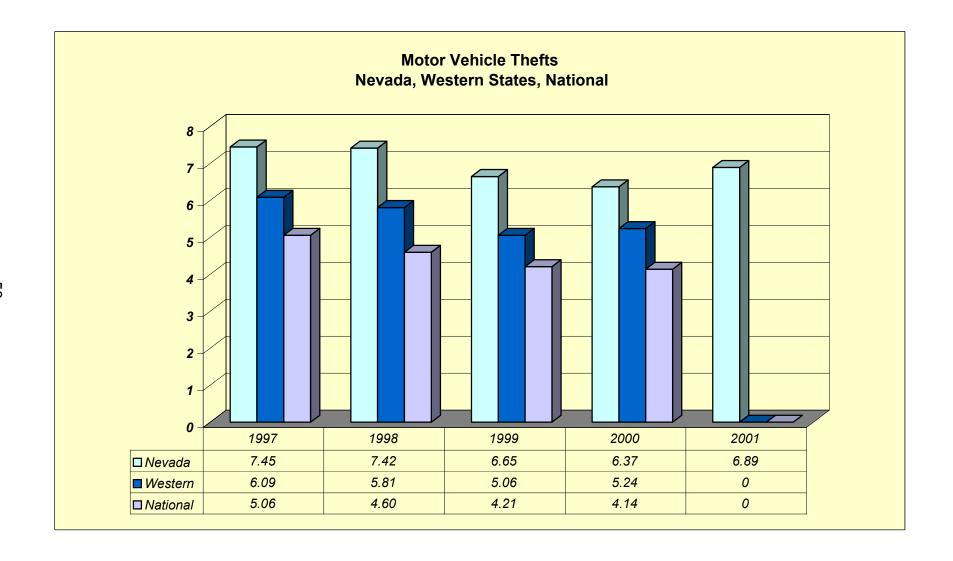
AGE	1997	1998	1999	2000	2001	5-year Total
17 and Under	299	374	533	526	506	2,238
18-24	453	538	491	475	594	2,551
25-29	250	241	172	184	246	1,093
30-34	192	228	151	179	220	970
35-39	168	168	118	122	158	734
40 and Over	125	146	133	142	161	707
Total	1,487	1,695	1,598	1,628	1,885	8,293
Male	1,264	1,413	1,312	1,370	1,555	6,914
Female	223	282	286	258	330	1,379

	Тур	oe of Vel	hicle			
	1997	1998	1999	2000	2001	5-year Total
Automobile	8,987	8,345	8,191	8,633	9,916	44,072
Truck/Bus	3,364	4,516	4,052	3,746	4,138	19,816
Other Vehicle	911	905	854	793	865	4,328
Grand Total	13,262	13,766	13,097	13,172	14,919	68,216


	1997	1998	1999	2000	2001	5-year Total
Stolen and Recovered Locally	7,589	9,955	9,171	9,470	10,774	46,959
Stolen Locally - Recovered by Other Jurisdiction	1,243	2,471	2,386	2,566	2,592	11,258
Total	8,832	12,426	11,557	12,036	13,366	58,217

	Тур	oe of Vel	hicle			
	1997	1998	1999	2000	2001	5-year Total
Automobile	8,987	8,345	8,191	8,633	9,916	44,072
Truck/Bus	3,364	4,516	4,052	3,746	4,138	19,816
Other Vehicle	911	905	854	793	865	4,328
Grand Total	13,262	13,766	13,097	13,172	14,919	68,216

	1997	1998	1999	2000	2001	5-year Total
Stolen and Recovered Locally	7,589	9,955	9,171	9,470	10,774	46,959
Stolen Locally - Recovered by Other Jurisdiction	1,243	2,471	2,386	2,566	2,592	11,258
Total	8,832	12,426	11,557	12,036	13,366	58,217



Viet Name Memorial - Washington DC



Arson

ARSON

2001

Crime Clock - One Arson Every 16 Hours, 9 Minutes

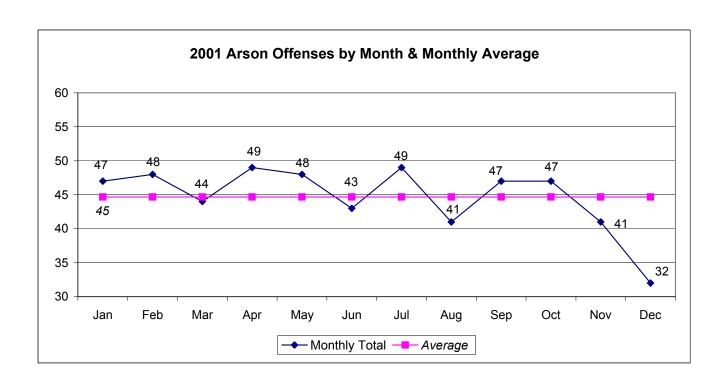
Arson was the eighth and latest index offense to be added to the UCR Program by congressional mandate in 1979. Since only 8,329 agencies covering 67% of the United State's population submitted reports for all 12 months of the year, data users should be aware that the figures do not represent the Nation's total arson experience. Caution is recommended when viewing arson trend information. Figures may have been influenced by improved arson reporting procedures. It is expected that year-to-year statistical comparability will improve as collection continues.

Nationally, 78,280 arsons were reported in 2000. The national overall rate of arson per 100,000 population was 36.9. Regionally, the highest arson rate in 2000 was in the Western States, with .40 per 1,000 population. There were 536 arsons reported in Nevada in 2001, compared to 581 in 2000. Nevada's arson rate per 1,000 population has decreased consistently since the 1995 rate of .47. The 2001 rate is the lowest at .25.

Arson--NRS 205.005: "Any person shall be deemed to have set fire to a building, structure or any property mentioned in NRS 205.010 to 205.030, inclusive, whenever any part thereof or anything therein shall be scorched, charred or burned."

In 2001, arson offenses in Nevada occurred most frequently during the months of April (49), and July (49). These months represented 18.3% of the year's total. Law enforcement cleared 95 (17.7%) of reported arson offenses in 2001.

	Trends								
	Number Reported	% Change from Previous Year	Rate/1,000						
1997	729	1.7%	0.41						
1998	667	-8.5%	0.36						
1999	624	-6.4%	0.32						
2000	581	-6.9%	0.28						
2001	536	-7.7%	0.25						



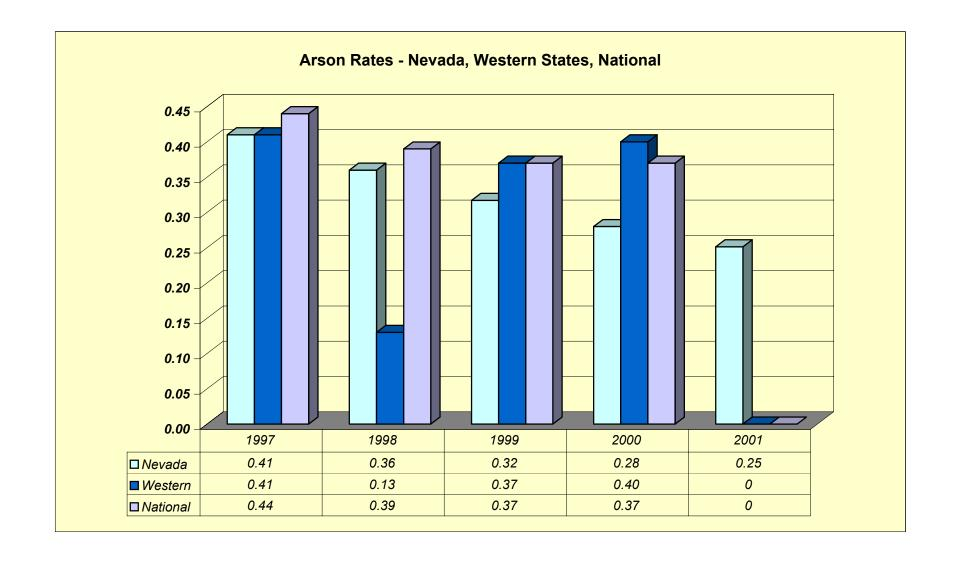
Profile of Persons Arrested

AGE	1997	1998	1999	2000	2001	5-year Total
17 and Under	65	41	84	62	143	395
18-24	7	5	11	5	7	35
25-29	3	5	2	2	2	14
30-34	4	0	1	1	4	10
35-39	8	3	2	1	7	21
40 and Over	15	10	7	8	15	55
Total	102	64	107	79	178	530
	1					
Male	84	57	99	65	122	427
Female	18	7	8	14	56	103

-		
		1

Arson Offenses by Property Type and Estimated Value

Structural	1	1997	1	1998	•	1999] :	2000	2	2001
	# of offenses	Value of loss	# of offenses	Value of loss	# of offenses	Value of loss	# of offenses	Value of loss	# of offenses	Value of loss
Residential	156	\$1,828,879	124	\$2,384,170	155	\$2,348,113	115	\$2,450,428	118	\$1,713,463
Non-Residential	74	\$1,701,838	74	\$1,745,351	83	\$5,222,578	98	\$3,458,190	52	\$1,909,274
Mobile Cars, Trailers, Boats, etc	335	\$1,583,392	333	\$2,020,068	240	\$1,838,583	213	\$1,336,774	236	\$1,889,626
All Other Crops, Fields, Signs, etc	164	\$33,405	136	\$30,982	146	\$97,403	155	\$32,867	130	\$64,422
Total	729	\$5,147,514	667	\$6,180,571	624	\$9,506,677	581	\$7,278,259	536	\$5,576,785



Lincoln Monument - Washington D $\mathcal C$



Clearance Rates

CLEARANCE RATES

2001

For Uniform Crime Reporting purposes, a crime index offense is cleared when a law enforcement agency has identified the offender, there is enough evidence to charge him and he is actually taken into custody. The arrest of one person can clear several crimes, or several persons may be arrested in the process of clearing one crime.

Crime solutions are also recorded in exceptional circumstances when some elements beyond law enforcement control preclude formal charges against the offender. An offense may be exceptionally cleared when it falls into one of the following categories:

- 1. The offender commits suicide.
- 2. A double murder occurs (two persons kill each other).
- 3. The offender dies after making a confession (dying declaration).
- 4. The offender is killed by law enforcement officers.
- 5. The offender confesses to committing a crime while already in custody for another crime or serving a sentence for another crime.
- 6. The offender is prosecuted in another city for a different crime or the same crime by federal, state or local authorities, and the other juristiction refuses to release the order.
- 7. Another jurisdiction refuses to extradite the offender.
- 8. The victim of a crime refuses to cooperate in the prosecution.
- 9. The offender is prosecuted for a less serious charge than the one for which he was arrested.
- 10. The offender is a juvenile who is handled by a verbal or written notice to the parents in instances involving minor offenses such as petit or simple larceny.


During 2001, 25.4% of reported index crimes in Nevada were cleared, either by arrest or exceptional means. The percentage of violent crimes cleared in Nevada in 2001 was 35.9% compared to the national 2000 figure of 33.9%, while property crime clearances were 23.7% compared to the national 2000 level of 24.1% (arson is not included in the national clearance percentage).

Clearance Rates for Index Offenses, 1997-2001

Offenses	199	97	199	98	199	99	200	00	20	01
	Offenses	Clearances								
Murder	193	107	174	95	165	127	130	83	186	126
Rape	1,008	258	911	321	943	339	860	339	883	358
Robbery	5,089	1,423	4,453	1,091	4,209	1,086	4,543	830	4,932	964
Assault	7,215	3,908	5,710	2,714	4,994	2,427	4,943	2,303	6,337	2,992
Burglary	22,038	3,725	19,873	3,980	17,613	4,012	17,526	4,417	17,710	4,529
Larceny	53,240	14,134	47,367	10,500	43,167	11,188	44,125	12,081	45,072	11,996
MV Theft	13,262	1,498	13,766	1,614	13,094	1,511	13,172	1,550	14,703	1,902
Arson	729	133	667	94	624	99	581	87	536	95
Total	102,774	25,186	92,921	20,409	84,809	20,789	85,880	21,690	90,359	22,962

Note: Offenses cleared do not necessarily relate to the actual offenses which occurred during the calendar year period. Offenses can be cleared from prior periods.

World War II Memorial - Washington DC



Arrest Data

ARREST DATA

2001

Primarily a gauge of law enforcement's response to crime, arrest counts also provide definitive data concerning the age, sex and race of perpetrators. Arrest practices, policies and enforcement emphases vary from place to place and even within a community from time to time. While the practices for certain unlawful conduct such as drunkenness, disorderly conduct, vagrancy and related violations may differ among agencies, those for robbery, burglary and other serious crime arrests are more likely to be uniform and consistent throughout all jurisdictions. The UCR Program procedures require that an arrest be counted on each separate occasion a person is taken into custody, notified or cited. Annual arrest figures do not measure the number of individuals arrested since one person may be arrested several times during the year for the same or different offenses. For UCR purposes, a juvenile is counted as "arrested" when the circumstances are such that if he or she were an adult an arrest would result, but in fact, there may not have been a formal charge.

Nationwide, law enforcement agencies made an estimated 9.1 million arrests in 2000 (the latest figures available) for all criminal infractions except traffic violations. When the overall arrest volume was related to the total United States population, the rate was 50.1 arrests per 100,000 inhabitants. In Nevada, enforcement reports to UCR in 2001 indicated a total arrest figure of 154,053 (including the Nevada Highway Patrol & Nevada Division of Investigations). The arrest rate per 1,000 in population for the state was 72.2.

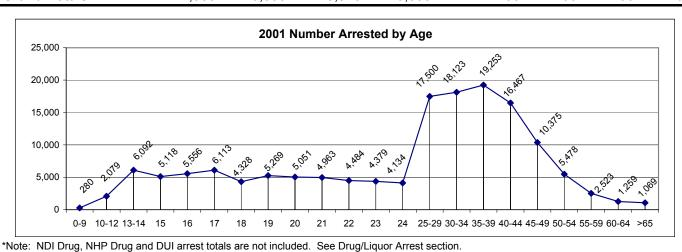
During 2001:

*Note: NDI Drug, NHP Drug and DUI arrest totals are not included. See Drug/Liquor Arrest section.

- -- 16.84% of all arrests were juveniles, 83.16% were adults
- -- Index Offenses accounted for 32.60% of juvenile arrests
- -- For Adults, 25.56% of arrests were for index offenses
- -- 44.02% of adult arrests were between the ages of 25 and 40.

Number of Persons Arrested by Age Category* 1998-2001

	Nur	mber of Pers	sons Arreste	ed	P	ercent Dis	stribution	
	1998	1999	2000	2001	1998	1999	2000	2001
Juveniles								
0-9	336	341	305	280	0.2	0.2	0.2	0.2
10-12	1,631	2,005	2,042	2,079	1.1	1.4	1.4	1.4
13-14	5,561	6,341	6,163	6,092	3.9	4.5	4.1	4.1
15	4,597	5,095	4,941	5,118	3.2	3.6	3.3	3.4
16	5,221	6,186	5,682	5,556	3.7	4.4	3.8	3.7
17	6,245	5,730	6,597	6,113	4.4	4.1	4.4	4.1
Total Juveniles	23,591	25,698	25,730	25,238	16.6	18.3	17.3	16.8
Adults	- 7			-,			_	
18	4,589	4,962	4,394	4,328	3.2	3.5	3.0	2.9
19	4,618	4,818	5,075	5,269	3.2	3.4	3.4	3.5
20	4,158	4,221	4,884	5,051	2.9	3.0	3.3	3.4
21	3,984	3,978	4,618	4,963	2.8	2.8	3.1	3.3
22	3,780	3,772	4,229	4,484	2.7	2.7	2.8	3.0
23	3,506	3,402	4,053	4,379	2.5	2.4	2.7	2.9
24	3,455	3,511	3,645	4,134	2.4	2.5	2.5	2.8
25-29	18,521	16,915	17,514	17,500	13.0	12.0	11.8	11.7
30-34	19,900	17,998	18,388	18,123	14.0	12.8	12.4	12.1
35-39	20,295	19,529	19,829	19,253	14.3	13.9	13.4	12.8
40-44	14,529	14,447	15,875	16,467	10.2	10.3	10.7	11.0
45-49	8,438	8,381	9,865	10,375	5.9	6.0	6.6	6.9
50-54	4,370	4,401	5,179	5,478	3.1	3.1	3.5	3.7
55-59	2,264	2,417	2,639	2,523	1.6	1.7	1.8	1.7
60-64	1,240	1,209	1,298	1,259	0.9	0.9	0.9	0.8
>65	1,150	1,149	1,305	1,069	0.8	8.0	0.9	0.7
Total Adults	118,797	115,110	122,790	124,655	83.4	81.7	82.7	83.2
Grand Totals	142,388	140,808	148,520	149,893	100	100	100	100



2001 Statewide Arrests By Offense and Age

OFFENSE	SEX	0-9	10-12	13-14	15	16	17	Total <18	18	19	20	21
Murder	M F	0	0	0	0	4	6	10 1	7 1	5 0	7	13 0
Muldel	M	0	0	0	0	0	1	1	0	0	0	0
Manslaughter by Negligence	F	0	0	0	0	0	0	0	0	0	0	0
Foreible Dane	М	0	3	16	6	8	11	44	7	8	9	7
Forcible Rape	F M	0	9	0 25	0 37	59	62	193	0 64	73	0 56	0 44
Robbery	F	0	0	2	6	4	4	16	3	7	5	13
A	M	8	33	61	48	50	59	259	55	67	64	87
Aggravated Assault	F M	62	223	24 431	18 326	12 329	18 377	73 1,748	23 257	13 287	22 359	408
Other Assaults	F	5	95	280	202	140	160	882	104	149	132	125
	М	8	90	239	148	168	161	814	169	183	144	139
Burglary	F	3	10	58	26	32	26	155 2,038	27	43	51	42
LarcenyTheft	M F	48 15	323 194	568 409	358 248	315 253	426 225	2,036 1,344	263 145	303 135	283 116	208 95
	М	0	9	74	105	122	116	426	101	93	79	73
Motor Vehicle Theft	F	1	0	23	27	21	8	80	25	17	13	20
Arson	M F	10	23	35	10	13	3	94 49	2	1	2 0	1
INIOUII	M	0	6 0	3	9	7 3	3	14	12	10	9	0 16
Forgery & Counterfeiting	F	0	0	0	1	0	4	5	8	13	7	8
	М	0	1	7	20	17	28	73	23	57	44	52
Fraud	F M	0	0	6	5	14	9 19	34 32	12 12	21 11	29 11	38 19
Embezzlement	F	0	0	0	0	2	22	24	13	17	12	7
	М	4	20	48	47	49	49	217	59	73	73	63
Stolen Property-Buy, Possess, Receive	F	0	3	6	7	7	9	32	14	16	10	21
Vandalism	M F	26 2	104 16	190 36	152 11	107 17	108 7	687 89	53 8	52 4	35 5	41 5
vandansm	M	5	38	94	60	66	67	330	88	95	74	102
Weapons-carrying, possession, etc	F	0	2	9	6	2	4	23	5	2	5	6
5	M	0	0	1	1	3	5	10	2	13	11	18
Prostitution & Commercialized Vice	F M	7	31	8 46	10 22	15 16	32 27	65 149	90	140 35	136 34	128 42
Other Sex Offenses	F	1	2	5	2	1	3	14	1	1	5	2
	М	0	44	246	238	262	374	1,164	404	408	369	360
Drug Abuse Violations	F	3	19	94	63	65	59	303	87	83	84	77
Gambling	M F	0	0	0	0	2	2	4 1	13 1	14 8	17 6	0
	М	3	2	7	7	5	6	30	83	50	50	39
Offenses Against Family & Children	F	2	1	2	7	2	5	19	21	15	15	13
Driving Under the Influence	M F	2	1	1	3	17	39	63 10	112	163	183	274
Driving Under the Influence	<u>г</u> М	1	9	86	0 178	284	7 495	1,053	503	28 584	24 462	45 225
Liquor Laws	F	0	6	71	99	121	163	460	109	130	131	44
	М	0	0	5	8	14	19	46	4	4	9	7
Drunkeness	F M	22	103	7 188	130	7 119	12 112	32 674	58	77	67	1 116
Disorderly Conduct	F	1	25	104	65	49	22	266	10	6	5	10
,	М	0	4	3	6	3	10	26	73	51	47	53
Vagrancy	F	0	0	2	1	1	0	4	7	4	6	6
All Other Offenses (except Traffic)	M F	23 5	322 158	901 619	789 450	822 400	763 271	3,620 1,903	946 185	1,373 327	1,336 396	1,465 361
Street Changes (except frame)	M	0	0	1	430	1	4	1,903	0	0	0	0
Suspicion	F	0	0	1	0	0	1	2	0	0	0	0
Curfow and Laitaring Law Violation	М	3	54	395	484	743	1,100	2,779 1,250	0	0	0	0
Curfew and Loitering Law Violations	F M	0	36 29	231 118	284 150	417 161	382 99	1,350 558	0	0	0	0
Runaway	F	3	30	280	221	195	106	835	0	0	0	0
ODAND TOTAL		222	0.0=0	0.000	E 4	F ===	0.415	05.000	4.000	E 000	5.05.1	4.000
GRAND TOTAL		280	2,079	6,092	5,118	5,556	6,113	25,238	4,328	5,269	5,051	4,963

2001 Statewide Arrests By Offense and Age

22	23	24	25-29	30-34	35-39	40-44	45-49	50-54	55-59	60-64	over 64	Total >18	Grand Total
2 0	6 0	5 0	16 1	15 3	10 0	10 0	9	2	2	1	3	113 10	
0	1	1	2	0	1	0	0	0	0	0	0	5	
6	0	10	0 44	0 29	39	22	11	7	7	0	0	216	260
0	0	0	0	0	0	0	0	0	0	0	0	0	
48 9	28 7	39 12	145 17	134 21	121 16	81 11	42 8	11 1	5 0	3	0	894 130	1,087 146
62 16	65 16	68 13	229 62	274 71	263 68	188 53	132 37	71 14	28	18	18	1,689 445	1,948 518
400	432	398	1,898	1,847	1,978	1,427	931	484	217	106	108	11,537	13,285
124	127	126	537	589	592	433	246	104	64	24	16	3,492	4,374
108	107 37	86 41	397 188	426 132	388 116	327 96	189 45	66 19	32 9	11 3	5 0	2,777 881	3,591 1,036
188	175	157	712	758	902	778	550	283	103	53	41	5,757	7,795
101	88	88	350	364	339	304	178	106	44	24	20	2,497	3,841
48 14	50 11	44 6	194 52	176 44	129 29	72 6	40 9	20 3	4	3	3	1,129 250	-
1	0	0	1	4	6	5	1	1	2	0	1	28	122
0	0	0	1	0	1	3	1	1	0	0	0	7	56
11	12 14	13 8	75 47	59 33	81 36	38 31	24 13	14 7	7	0	1	382 235	396 240
44	59	51	230	279	220	252	145	85	53	27	36	1,657	1,730
30 20	30	33	138 37	122 28	103 27	123 25	46 18	48 13	17 7	9	5 1	804 241	838 273
9	5	3	32	20	31	13	7	6	3	3	2	184	208
48	52	51	184	157	136	112	47	28	15	5	4	1,107	1,324
14	14	8	55 97	55	44	23	6	4	3	0	0	287 698	319 1,385
45 6	34 5	25 0	22	102 24	68 21	82 11	24 12	26 1	8	1	3 1	127	216
72	88	56	228	176	135	103	88	48	29	17	19	1,418	
6	1	2	17	23	15	11	7	3	5	0	0	108	
14 187	23 159	18 153	130 490	134 552	137 578	116 367	58 165	38 48	22 17	13 1	20 1	767 3,212	777 3,277
28	33	24	140	175	187	174	143	103	40	27	42	1,254	1,403
3	4	6	13	14	19	10	11	3	0	1	0	93	107
315 67	332 77	305 68	1,131 253	1,017 285	936 258	686 195	408 98	136 36	48 8	16 1	13 0	6,884 1,677	8,048 1,980
0	0	0	4	2	0	0	1	1	0	0	0	52	56
25	32	27	103	113	122	1 87	47	32	11	6	0 8	18 835	19 865
20	21	10	66	63	76	39	15	9	6	0	1	390	409
276 48	287 43	273 44	1,124 185	1,074 221	1,037 266	907 278	695 173	517 88	254 37	138 26	113 23	7,427 1,560	7,490 1,570
124	98	82	404	417	606	666	532	310	165	77	72	5,327	6,380
18	9	10	57	75	109	101	61	40	10	10	8	922	1,382
12	13 1	17 2	29 7	35 9	39 12	27 9	27 6	21 3	10	2	2	258 60	304 92
74	76	82	328	269	261	284	224	115	42	26	38	2,137	2,811
12	7	10	58	59	63	45	40	23	9	3	3	363	629
38 12	32 5	35 7	142 32	175 39	284 61	334 44	266 17	163 19	129 9	52 6	67 1	1,941 275	1,967 279
1,362	1,304	1,234	5,288	5,792	6,521	6,103	3,826	1,991	908	483	329	40,261	43,881
374	347 0	375 0	1,506 0	1,637 0	1,765 0	1,354	693	304	120 0	53	35 0	9,832	11,735 11
0	0	0	2	0	0	0	0	0	0	1	0	3	
0	0	0	0	0	0	0	0	0	0	0	0	0	•
0	0	0	0	0	0	0	0	0	0	0	0	0	
0	0	0	0	0	0	0	0	0	0	0	0	0	
4,484	4,379	4,134	17,500	18,123	19,253	16,467	10,375	5,478	2,523	1,259	1,069	124,655	149,893

Boulder City PD Arrests By Offense and Age

OFFENSE	SEX	10 & Under	11-12	13-14	15	16	17	Total <18	18	19	20	21
Murdor	M F	0	0	0	0	0	0	0	0	0	0	0
Murder	M	0	0	0	0	0	0	0	0	0	0	0
Manslaughter by Negligence	F	0	0	0	0	0	0	0	0	0	0	0
Forcible Rape	M F	0	0	0	0	0	0	0 0	0	0	0	0
	М	0	0	0	0	0	0	0	0	0	0	0
Robbery	F M	0	0	0	0	0	0	0 7	0	0	0	0
Aggravated Assault	F	0	0	0	0	0	1	1	1	0	0	0
Other Assaults	M F	0	1 0	1 0	0	2	1 0	5 0	0	0	1 0	0
Cirie 7 toodato	M	0	1	3	5	2	0	11	4	4	2	1
Burglary	F M	0	0	0	0	0	0	0 2	0	0	0	0
LarcenyTheft	F	0	0	0	0	0	0	0	0	0	0	0
Make a Veleigle The off	М	0	0	0	3	2	0	5	1	0	2	0
Motor Vehicle Theft	F M	0	0	0	0	0	0	0	0	0	0	0
Arson	F	0	0	0	0	0	0	0	0	0	0	0
Forgery & Counterfeiting	M F	0	0	0	0	0	0	0 0	0	0	0	0
r orgery & counterioring	M	0	0	0	0	0	0	0	0	0	0	0
Fraud	F M	0	0	0	0	0	0	0	0	0	0	0
Embezzlement	F	0	0	0	0	0	0	0	0	0	0	0
Otalaa Daarata Daara Daara	М	0	0	0	0	0	0	0	1	0	2	0
Stolen Property-Buy, Possess, Receive	F M	0	0	0	0	0	0	0	0	0	0	0
Vandalism	F	0	0	0	0	0	0	0	0	0	0	0
Weapons-carrying, possession, etc	M F	0	0	0	0	0	0	0 0	0	0	0	0
rreapone sarrying, possession, etc	M	0	0	0	0	0	0	0	0	0	0	0
Prostitution & Commercialized Vice	F M	0	0	0	0	0	0	0	0	0	0	0
Other Sex Offenses	F	0	0	0	2	0	0	2	0	0	0	1 0
Davis Alexan Violetians	М	0	0	3	1	5	2	11	10	4	9	3
Drug Abuse Violations	F M	0	0	0	0	0	0	3	0	0	0	0
Gambling	F	0	0	0	0	0	0	0	0	0	0	0
Offenses Against Family & Children	M F	0	1 0	0 1	3	2	0 1	6 2	3	2	1 0	2
	M	0	0	0	0	1	2	3	8	3	2	6
Driving Under the Influence	F M	0	0	0	0	0	0	0	1 5	1	0	0
Liquor Laws	F	0	0	1	0	0	0	1	0	1	0	0
Davidson	М	0	0	0	0	0	0	0	0	0	0	0
Drunkeness	F M	0	0	0	0	2	0	0 7	0	0	0	1
Disorderly Conduct	F	0	0	0	0	0	0	0	0	0	0	0
Vagrancy	M F	0	0	0	0	0	0	0 0	1 0	0	0	0
	М	0	0	0	0	0	0	0	0	0	0	0
All Other Offenses (except Traffic)	F M	0	0	0	0	0	0	2	0	0	0	0
Suspicion	F	0	0	0	0	0	0	0	0	0	0	0
	М	0	0	2	1	1	1	5	0	0	0	0
Curfew and Loitering Law Violations	F M	0	0	0	0	0	0	4 0	0	0	0	0
Runaway	F	0	0	0	0	0	0	0	0	0	0	0
GRAND TOTAL		0	3	17	23	25	13	81	36	24	22	16

Boulder City PD Arrests By Offense and Age

22	23	24	25-29	30-34	35-39	40-44	45-49	50-54	55-59	60-64	over 64	Total >18	Grand Total
0	0	0	0	0	0	0	0	0	0	0	0	0	0
0	0	0	0	0	0	0	0	0	0	0	0	0	0
0	0	0	0	0	0	0	0	0	0	0	0	0	0
0	0	0	0	0	0	0	0	0	0	0	0	0	0
0	0	0	0	1 0	0	0	0	0	0	0	0	1 0	1 0
0	0	1	0	5	4	1	2	4	0	0	0	22	29
0	0	0	0	0 2	1	2	0	0	0	1	0	8	13
0	0	1	0	1	0	1	0	0	0	0	0	3	3 27
0	0	0	2	0	0	3 0	0	0	0	0	0	16 0	0
1	0	0	1	1	0	0	1	0	0	0	0	4	6
0	0	0	0	0 4	1	0	0	0	1	0	0	9	14
0	0	0	0	1 0	0	0	0	0	0	0	0	1 0	1
0	0	0	0	0	0	0	0	0	0	0	0	0	0
0	0	0	0	0	0	0	0	0	0	0	0	0	0
0	0	0	0	0	0	0	1	0	0	0	0	1	1
0	0	0	0	0	0	0	0	0	0	0	0	0	0
0	0	0	0	0	0	0	0	0	0	0	0	0	0
0	0	1 0	0 2	0	0	1 0	0	0	0	0	0	5 3	5 3
0	0	0	0	0	0	0	0	0	0	0	0	1	1
1	0	0	0	0	0	0	0	0	0	0	0	0 2	0 2
0	0	0	0	0	0	0	0	0	0	0	0	0	0
0	0	0	0	0	0	0	0	0	0	0	0	0	0
0	0	0	0	0	2	0	0	0	0	0	0	3	3
3	0 4	0	0 4	0	2	0 5	0	0	0	0	0	52	63
1	0	0	2	1	0	3	0	0	0	0	0	8	11
0	0	0	0	0	0	0	0	0	0	0	0	0	0
1	3	1	4	5	6	9	3	1	1	0	1	43	49
1	0	0	5 14	1 22	2 15	10	0 15	10	1 2	3	1	14 117	16 120
0	0	0	1	4	3	7	2	1	0	1	1	22	22
0	2	0	2	1 2	0	0 1	1 0	0	0	0 1	2	20 6	23 7
0	0	1	1	4	0	1	0	1	0	0	0	8	8
0	0	0	0	0 2	2	1 2	0	0	0	0	0	11	18
0	0	0	0	1	3	0	0	0	0	0	0	4	7
0	0	1 1	2	0	0	3	0	0	0	0	0	7 1	7
0	0	0	0	0	0	2	0	0	0	0	1	3	3
0	0	0	0	0	0	0	0	0	0	0	0	1	3
0	0	0	0	0	0	0	0	0	0	0	0	0	0
0	0	0	0	0	0	0	0	0	0	0	0	0	5 4
0	0	0	0	0	0	0	0	0	0	0	0	0	0
0	0	0	0	0	0	0	0	0	0	0	0	0	0
9	14	10	42	65	41	54	28	19	5	7	8	400	481

Carlin PD Arrests By Offense and Age

OFFENSE	SEX	10 & Under	11-12	13-14	15	16	17	Total <18	18	19	20	21
Mundon	М	0	0	0	0	0	0	0	0	0	0	0
Murder	F M	0	0	0	0	0	0	0	0	0	0	0
Manslaughter by Negligence	F	0	0	0	0	0	0	0	0	0	0	0
Forcible Rape	M F	0	0	0	0	0	0	0 0	0	0	0	0
	M	0	0	0	0	0	0	0	0	0	0	0
Robbery	F M	0	0	0	0	0	0	0	0	0	0	0
Aggravated Assault	F	0	0	0	0	0	0	0	0	0	0	0
Other Assaults	M F	0	0	2	0	0	0	2	1 0	0	0	0
	М	0	0	0	0	0	0	0	0	0	0	0
Burglary	F M	0	0	0	0	0	0	0 2	0	0	0	0
LarcenyTheft	F	0	0	0	0	0	0	0	0	0	0	0
Motor Vehicle Theft	M F	0	0	0	0	0	0	0	0	0	0	0
Words vehicle Their	M	0	0	0	0	0	0	0	0	0	0	0
Arson	F M	0	0	0	0	0	0	0	0	0	0	0
Forgery & Counterfeiting	F	0	0	0	0	0	0	0	0	0	0	0
Fraud	M F	0	0	0 0	0	0	0	0	0	0	0	0
Fraud	M	0	0	0	0	0	0	0	0	0	0	0
Embezzlement	F	0	0	0	0	0	0	0	0	0	0	0
Stolen Property-Buy, Possess, Receive	M F	0	0	0	0	0	0	0	0	0	2	0
Van dellen	М	0	0	0	0	0	0	0	0	0	0	0
Vandalism	F M	0	0	0	0	0	0	0	0	0	0	0
Weapons-carrying, possession, etc	F	0	0	0	0	0	2	2	0	0	0	0
Prostitution & Commercialized Vice	M F	0	0	0	0	0	0	0	0	0	0	0
	М	0	0	0	0	0	0	0	0	0	0	0
Other Sex Offenses	F M	0	0	0	0	0	0	0	0	0	0	0
Drug Abuse Violations	F	0	0	0	0	0	0	0	0	0	0	0
Gambling	M F	0	0	0	0	0	0	0	0	0	0	0
	М	0	0	0	0	0	0	0	0	0	0	0
Offenses Against Family & Children	F M	0	0	0	0	0	0	0	0	0	0	0
Driving Under the Influence	F	0	0	0	0	0	0	0	0	0	0	0
Liquor Laws	M F	0	0	0	0	0	1 0	1 0	0	0	0	0
Eldol Edwo	М	0	0	0	0	0	0	0	0	0	0	0
Drunkeness	F M	0	0	0	0	0	1 0	0	0	0	0	0
Disorderly Conduct	F	0	0	0	0	0	0	0	0	0	0	0
Vagrancy	M F	0	0 0	0	0	0	0	0	0	0	0	0
Vagrancy	M	0	0	0	0	0	1	1	0	1	1	1
All Other Offenses (except Traffic)	F	0	0	0	1	0	0	1	0	1	1	0
Suspicion	M F	0	0	0	0	0	0	0 0	0	0	0	0
	М	0	0	0	0	0	0	0	0	0	0	0
Curfew and Loitering Law Violations	F M	0	0	0	1	0	0	1	0	0	0	0
Runaway	F	0	0	0	0	0	0	0	0	0	0	0
GRAND TOTAL		0	1	3	2	0	5	11	1	3	4	2

Carlin PD Arrests By Offense and Age

											over	Total >10	Grand Total
22	23	24	25-29	30-34	35-39	40-44	45-49	50-54	55-59	60-64	64		
0	0	0	0	0	0	0	0	0	0	0	0	0	0
0	0	0	0	0	0	0	0	0	0	0	0	0	0
0	0	0	0	0	0	0	0	0	0	0	0	0	0
0	0	0	0	0	0	0	0	0	0	0	0	0	0
0	0	0	0	0	0	0	0	0	1 0	0	0	1 0	1 0
0	0	0	0	0	0	0	0	0	0	0	0	0	0
0	0	0	0	1	0	0	0	0	0	0	0	1	1
1 0	0	0	1 0	2	6 0	0	1	0	0	0	0	12 0	14 0
0	0	0	0	0	0	0	0	0	0	0	0	0	0
0	0	0	0	0	0	0	0	0	0	0	0	0	2
0	0	0	0	0	0	0	0	0	0	0	0	0	0
0	0	0	0	0	0	0	0	0	0	0	0	0	0
0	0	0	0	0	0	0	0	0	0	0	0	0	0
0	0	0	0	0	0	0	0	0	0	0	0	0	0
0	0	0	0	0	0	0	0	0	0	0	0	0	0
0	0	0	1	0	0	0	0	0	0	0	0	1	1
0	0	0	0	0	0	0	0	0	0	0	0	0	0
0	0	0	0	0	0	0	0	0	0	0	0	0	0
0	0	0	0	0	0	0	0	0	0	0	0	2	2 0
0	0	0	0	0	0	0	0	0	0	0	0	0	0
0	0	0	0	0	0	0	0	0	0	0	0	0	0
0	0	0	1	0	0	0	0	0	0	0	0	1	3
0	0	0	0	0	0	0	0	0	0	0	0	0 0	0
0	0	0	0	0	0	0	0	0	0	0	0	0	0
0	0	0	0	0	0	0	0	0	0	0	0	0	0
1 0	1 0	0	1 0	0	1	0	0	0	0	0	0	5 0	5 0
0	0	0	0	0	0	0	0	0	0	0	0	0	0
0	0	0	0	0	0	0	0	0	0	0	0	0	0
0	0	0	0	0	0	0	0	0	0	0	0	0	0
2	0	0	3	7	3	4 0	7	5 0	1	0	0	33 4	33
0	0	0	0	0	0	0	0	0	0	0	0	0	1
0	0	0	0	0	0	0	0	0	0	0	0	0	0
0	0	0	0	0	0	0	0	0	0	0	0	0	0 1
0	0	0	2	1	1	0	0	0	0	0	0	4	4
0	0	0	0	1	0	0	0	0	0	0	0	0	0
0	0	0	0	0	0	0	0	0	0	0	0	0	0
1 0	0	0 1	3	1 2	3	6 0	1 0	0	0	0	0	18 6	19 7
0	0	0	0	0	0	0	0	0	0	0	0	0	0
0	0	0	0	0	0	0	0	0	0	0	0	0	0
0	0	0	0	0	0	0	0	0	0	0	0	0	0
0	0	0	0	0	0	0	0	0	0	0	0	0	1 0
5	1	1	13	16	16	10	10	5	2	0	0	89	100
5	I		13	10	10	10	10	5		U	U	69	100

Carson City SO Arrests by Offense and Age

OFFENSE	SEX	10 & Under	11-12	13-14	15	16	17	Total <18	18	19	20	 21
Murder	M F	0	0	0	0	0	0	0	0	0	0	0
Mulder	M	0	0	0	0	0	0	0	0	0	0	0
Manslaughter by Negligence	F	0	0	0	0	0	0	0	0	0	0	0
Forcible Rape	M F	0	0	1 0	0	0	0	1 0	0	0	0	0
	M	0	0	0	0	0	0	0	0	3	0	0
Robbery	F M	0	0	0	0	3	0	0	0	0 2	0	6
Aggravated Assault	F	0	0	2	2	0	1	5	1	0	2	0
Other Assaults	M F	0	9	4 3	2	2	3	20 12	7 2	8 5	5 2	6 3
outer 7 to Saulto	M	0	4	7	0	2	3	16	9	5	3	0
Burglary	F M	0	0 11	2 11	7	1 2	0	32	0 6	0 5	2	3
LarcenyTheft	F	0	3	10	1	2	0	16	2	1	0	1
Makes Melicle The fi	М	0	0	1	1	1	0	3	0	0	0	0
Motor Vehicle Theft	F M	0	0	0	0	0	0	3	0	0	0	0
Arson	F	0	0	0	0	2	0	2	0	0	0	0
Forgery & Counterfeiting	M F	0	0	0	0	0	0	0	1 0	0	1 0	0
r orgory & counterrolling	M	0	0	0	0	0	0	0	0	0	0	1
Fraud	F M	0	0	0	0	0	0 4	0 6	0	0	0	0
Embezzlement	F	0	0	0	0	0	1	1	2	0	0	0
Stolen Property-Buy, Possess, Receive	M F	0	2	4 0	1 0	2	2	11 0	4 2	1 0	2	1 0
Stolen Property-Buy, Possess, Neceive	M	0	4	2	4	1	1	12	3	2	1	1
Vandalism	F	1	0	0	0	0	0	1	0	0	0	0
Weapons-carrying, possession, etc	M F	0	1 0	1 0	1	0	3	6 0	1 0	2	4 0	3
	М	0	0	0	0	0	0	0	0	0	0	0
Prostitution & Commercialized Vice	F M	0	0	0	0	0	0	3	0	0	0	0
Other Sex Offenses	F	0	0	0	0	0	0	0	0	0	0	0
Drug Abuse Violations	M F	0	0	2 1	3 1	5 1	7 0	17 3	12 1	7 0	6	3 1
Drug Abuse Violations	M	0	0	0	0	0	0	0	0	2	0	0
Gambling	F	0	0	0	0	0	0	0	0	0	0	0
Offenses Against Family & Children	M F	0	0	0	0	0	0	0	0	0	1 0	0
	М	0	0	0	0	1	3	4	2	6	4	7
Driving Under the Influence	F M	0	0 2	0	11	0 15	0 15	43	22	18	23	0
Liquor Laws	F	0	0	3	6	5	3	17	1	1	7	0
Drunkeness	M F	0	0	0	0	0	0	0	1 0	0	0 1	0
Did intoliose	M	6	19	19	6	5	5	60	2	3	2	6
Disorderly Conduct	F M	1 0	0	7	7	4 0	0	19 6	0	0	0	0
Vagrancy	F	0	0	0	0	0	0	0	0	0	0	0
	М	4	24	24	32	31	28	143	46	49	64	33
All Other Offenses (except Traffic)	F M	0	12 0	39 0	26 0	24 0	11	113	8	7 0	6	0
Suspicion	F	0	0	0	0	0	0	0	0	0	0	0
Curfew and Loitering Law Violations	M F	0	0	0 7	2 6	13 7	13 6	28 26	0	0	0	0
-	М	0	2	6	7	8	5	28	0	0	0	0
Runaway	F	0	2	15	15	6	11	49	0	0	0	0
GRAND TOTAL		14	103	181	145	148	126	717	146	129	147	84

Carson City SO Arrests by Offense and Age

22	23	24	25-29	30-34	35-39	40-44	45-49	50-54	55-59	60-64	over 64	Total >18	Grand Total
0 0	0	0	0	0	0 0	0	0	0	0	0	0	0	0
0	0	0	0	0	0	0	0	0	0	0	0	0	0
0	0	0	0	0	0	0	0	0	0	0	0	1	2
0	0	0	0	0	0	0	0	0	0	0	0	0 13	13
0	0	0	0	0	0	0	0	0	0	0	0	0	0
3	3	3 1	15 2	20 3	19 4	8	7 1	4 1	2	1 0	0	100 15	108 20
11	17	10	28	43	32	30	22	7	7	2	4	239	259
0	2	1	7	7	10	11	1	1	4	0	1	69 35	81 51
0	0	0	7	0 18	9	7	3	1 2	0	0	0	5 69	101
0	0	1	3	6	1	2	1	4	0	0	0	22	38
0	0	0	0	2	0	0	0	0	0	0	0	2 1	5 1
0	0	0	0	0	0	0	0	0	0	0	0	1 0	4 2
0	0	2	4	5	5	3	2	0	0	0	0	23	23
0	0	1	3 2	0	1	0 5	0	0	0	0	0	5 12	5 12
0	0	0	7	0	0	1	0	0	0	0	0	9	9
0	0 1	0	1 0	2 0	0	1 2	0	0 1	0	0	0	6	7
2	3	2	7	5 0	5 4	10 3	3	1 0	1 0	0	0	47 13	58 13
0	2	0	2	2	5	6	0	2	0	1	0	27	39
1	3	<u>0</u> 5	3	7	8	1	1	1	0	0	0	3 41	47
0	0	0	1 0	1 0	0	0	0	0	0	0	0	2	2
0	0	0	0	0	0	0	0	0	0	0	0	0	0
0	0	0	3	1	5 0	3	1 1	0 1	0	0	2	19 2	22 2
7	5	4	15	17	16	8	3	0	2	1	0	106 15	123
0	0	0	0	0	0	0	0	0	0	0	0	2	18
0	0	3	0	3	6	0	0	0	0 2	0	0	0 20	20
0	0	0	3	2	2	4	1	0	0	0	0	12	12
4 1	2 2	10 0	20 2	25 7	19 10	26 6	15 7	11 0	6 0	2	4 2	163 40	167 40
2	0	1 0	4 0	7 2	5 1	3 1	5 0	1 0	1 0	0	0	96 13	139 30
2	1	2	7	16	19	11	10	13	5	0	1	88	88
0 1	0 6	0	13	5 8	3 19	9	1 8	2	2	2	2	21 83	21 143
0	1	1	3	3	4	1	1	2	2	0	1	21	40
0	1 0	0	1 1	2 0	2	0	0	0	0	0	0	8 1	1
38 6	41 8	33 10	127 18	151 31	114 26	95 18	47 4	27 4	9	12 1	2	888 148	1031 261
0	0	0	0	0	0	0	0	0	0	0	0	0	0
0	0	0	0	0	0	0	0	0	0	0	0	0	28
0	0	0	0	0	0	0	0	0	0	0	0	0	26 28
0	0	0	0	0	0	0	0	0	0	0	0	0	49
85	107	96	323	408	365	282	152	91	49	26	22	2512	3229

Churchill Co SO Arrests By Offense and Age

OFFENSE	SEX	10 & Under	11-12	13-14	15	16	17	Total <18	18	19	20	
Mundan	М	0	0	0	0	0	0	0	0	0	0	0
Murder	F M	0	0	0	0	0	0	0	0	0	0	0
Manslaughter by Negligence	F	0	0	0	0	0	0	0	0	0	0	0
Forcible Rape	M F	0	1 0	0 0	0	0 0	0	1 0	0	0	0	0
	М	0	0	0	0	0	0	0	0	0	0	0
Robbery	F M	0	0	0	0	0	0	0 6	0	0	0	0
Aggravated Assault	F	0	0	0	0	0	0	0	0	0	0	0
Other Assaults	M F	0	1	1	1	2	2	7	0	2	6	1
Other Assaults	M	0	0	4 0	0	0	0 2	4	2	0 2	0	0
Burglary	F	0	0	0	0	0	0	0	0	0	0	0
LarcenyTheft	M F	0	0 0	2 0	1 0	2	1 0	6 0	2	1 0	1 0	2
Eurochy Their	M	0	0	0	2	1	0	3	0	0	0	0
Motor Vehicle Theft	F M	0	0	0	0	1	0	3 0	0	0	0	0
Arson	F	1	0	0	0	0	0	1	0	0	0	0
	М	0	0	0	0	0	0	0	0	0	0	0
Forgery & Counterfeiting	F M	0	0	0	0	0	0	0	0	0	0	0
Fraud	F	0	0	0	0	0	0	0	0	0	0	1
Embezzlement	M F	0	0 0	0 0	0	0	0	0	0	0	0	0
Embezziement	M	0	0	0	0	0	0	0	1	1	0	0
Stolen Property-Buy, Possess, Receive	F	0	0	0	0	0	0	0	0	0	0	0
Vandalism	M F	2	1 1	2 0	0	0	0	5 1	1 0	3	0	0
	М	0	0	0	0	0	0	0	0	0	0	0
Weapons-carrying, possession, etc	F M	0	0	0	0	0	0	0	0	0	0	0
Prostitution & Commercialized Vice	F	0	0	0	0	0	0	0	0	0	0	0
Other Sex Offenses	M F	0	1 0	1 0	1	1 0	0	4 0	1	0	0	1 0
Other Sex Orienses	M	0	0	1	0	1	1	3	0	0	0	0
Drug Abuse Violations	F	0	0	0	0	0	0	0	0	0	0	0
Gambling	M F	0	0 0	0 0	0	0	0	0	0	0	0	0
	М	0	0	1	0	0	0	1	0	0	0	0
Offenses Against Family & Children	F M	0	0	0	0	0	0	0	3	0	0	<u>0</u> 5
Driving Under the Influence	F	0	0	0	0	0	0	0	1	0	0	1
Linuariano	М	0	0	2	1	6	11	20	20	15	12	0
Liquor Laws	F M	0	0	2	0	6	7	19 0	0	3	3	1
Drunkeness	F	0	0	0	0	0	0	0	0	0	0	0
Disorderly Conduct	M F	0	0 1	3 1	2	0	0	5 3	0	0	0	0
Discretify conduct	М	0	0	0	0	0	0	0	0	0	0	0
Vagrancy	F M	0	0	0 5	0	0	0 2	7	0 19	0 16	0	0 10
All Other Offenses (except Traffic)	F	1	0	5 4	1	0	0	6	0	1	3	10
	М	0	0	0	1	0	1	2	0	0	0	0
Suspicion	F M	0	0	0	0	0	0	0	0	0	0	0
Curfew and Loitering Law Violations	F	0	1	3	0	0	1	5	0	0	0	0
Runaway	M F	0 0	1 2	5 7	1 7	10 11	2 4	19 31	0 0	0 0	0 0	0 0
GRAND TOTAL		4	10	47	27	43	37	168	56	46	34	26

Churchill Co SO Arrests By Offense and Age

22	23	24	25-29	30-34	35-39	40-44	45-49	50-54	55-59	60-64	over 64	Total >18	Grand Total
0 0	0	0	0	0	0	0	0	0	0	0	0	0	0
0	0	0	0	0	0	0	0	0	0	0	0	0	0
0	0	0	0	1	0	0	0	0	0	0	0	1	2
0	0	0	0	0	0	0	0	0	0	0	0	0	0
0	0	0	0	0	0	0	0	0	0	0	0	0	0
0	0	0	1 0	0	0 1	0 1	0 1	0	0	1	0	2	8
8	2 5	7 1	19 8	9	13 5	12 3	4 1	1 0	2	0	0	86 30	93 34
0	0	0	1	3	1	2	1	1	1	0	0	14	18
0	0	0	3	0	0	0	0	0	0	0	0	13	19
0	0	0	1 0	1 0	0	2	0	0	0	0	0	4 0	3
0	0	0	0	0	0	0	0	0	0	0	0	0	3
0	0	0	0	0	0	0	0	0	0	0	0	0	0 1
0	0	0	0	0	0	0	0	1 0	0	0	0	1	1
1	1	0	1	3	0	1	0	0	0	0	0	8	8
0	1 0	0	0	0	0	0	0	0	0	0	0	10	10
0	0	0	0	0	1 0	0	0	0	0	0	0	1 4	1 4
0	0	0	0	0	1	1	0	0	0	0	0	2	2
0	1 0	0	1 1	3	1	0	0	0	0	0	0	10 1	15 2
0	0	0	0	0	0	0	0	0	0	0	0	0	0
0	0	0	0	0	0	0	0	0	0	0	0	0	0
0	0	0	0	0	3	0	0	0	0	0	0	11	0 15
0	0	0	0	0	0	0	0	0	0	0	0	0	0
0	1 0	0 0	1 0	0	0	2	0	0	0	0	0	4 0	7 0
0	0	0	0	0	0	0	0	0	0	0	0	0	0
0	0	0	0	0	2	0	0	0	0	0	0	2	3
0	0 7	0	0	13	14	0 6	9	0	3	0	0	0 86	0 87
0	2	0	0	1 0	3	4	0	2	0	0	0	14 48	14 68
0	0	0	2	0	0	0	0	0	0	0	0	12	31
0	0	2	1 0	2	1 1	1 1	1 0	1 0	3	0	0	13 4	13 4
0	0	0	0	0	0	0	0	0	0	0	0	0	5 3
0	0	0	0	0	0	0	0	0	0	0	0	0	0
0 10	0 12	7	0 35	0 36	0 35	0 20	0	7	0 4	0	0	0 232	239
2	3	2	19	12	10	11	2	2	0	0	0	68	74
0	0 0	0 0	0	0	0	0 0	0	0	0	0	0 0	0 0	2 1
0	0	0	0	0	0	0	0	0	0	0	0	0	0 5
0	0	0	0	0	0	0	0	0	0	0	0	0	19
22	36	23	105	93	96	73	28	25	13	3	10	689	31 857

Clark Co Schools PD Arrests By Offense and Age

OFFENSE	SEX	10 & Under	11-12	13-14	15	16	17	Total <18	18	19	20	21
Murder	M F	0	0	0	0	0	0	0	0	0	0	0
Muldel	M	0	0	0	0	0	0	0	0	0	0	0
Manslaughter by Negligence	F	0	0	0	0	0	0	0	0	0	0	0
Forcible Rape	M F	0	0	0	0	0	0	0	0	0	0	0
	М	0	1	4	1	1	0	7	0	0	0	0
Robbery	F M	0	0 5	0	3	2	0	0 20	0	0	0	0
Aggravated Assault	F	0	0	1	0	0	0	1	0	0	0	0
Other Assessite	M	13	69	113	69	48	50	362	8	3	1	0
Other Assaults	F M	0	28 24	61 18	31 10	14	10	144 57	3	2	0	0
Burglary	F	0	3	2	1	0	0	6	0	0	0	0
Large That	М	2	25	31	10	13	3	84	1	1	2	0
LarcenyTheft	F M	0	9	3	5 0	1 2	1	19 2	0	0	0	0
Motor Vehicle Theft	F	0	0	1	0	0	1	2	0	0	0	0
A == = =	М	0	4	6	1	2	1	14	1	0	0	0
Arson	F M	0	0	5 1	0	0	0	5 7	0	0	0	0
Forgery & Counterfeiting	F	0	0	0	0	0	0	0	1	1	0	0
Francis	М	0	0	0	0	0	0	0	0	0	0	0
Fraud	F M	0	0	0	0	0	0	0	0	0	0	0
Embezzlement	F	0	0	0	0	0	0	0	0	0	0	0
Stalen Branerty Bury Bassess Bessive	M F	1	5	6	8	7	1	28 5	0	2	0	0
Stolen Property-Buy, Possess, Receive	M	0	1 21	1 24	1 26	0 14	2 12	99	0	0	0	0
Vandalism	F	0	6	8	3	2	0	19	0	0	0	0
Waanana aarning nagaasian ata	M F	3	28	47	22	15	12	127	10	5	1	1
Weapons-carrying, possession, etc	M	0	1	6	3 0	0	0	12 0	0	0	0	0
Prostitution & Commercialized Vice	F	0	0	0	0	0	0	0	0	0	0	0
Other Sex Offenses	M F	3	10	11	7	4	5	40 0	3	0	0	0
Other Sex Orienses	M	0	39	131	0 110	0 79	0 70	429	0 22	8	0	4
Drug Abuse Violations	F	0	13	51	25	23	11	123	4	0	0	0
Gambling	M F	0	0	0	0	0	0	0 0	0	0	0	0
Garribling	M	0	0	0	0	0	0	0	0	0	0	0
Offenses Against Family & Children	F	0	0	0	0	0	0	0	0	0	0	0
Driving Under the Influence	M F	0	0	0	0	0	0	0 0	0	0	0	1
Driving Orider the initidence	M	0	0	0	0	0	0	0	0	0	0	0
Liquor Laws	F	0	0	0	0	0	0	0	0	0	0	0
Drunkeness	M F	0	0	0	0	0	0	0 0	0	0	0	0
Drunkeness	M	0	0 27	0 68	0 43	0 40	0 27	206	7	2	0	0
Disorderly Conduct	F	0	11	53	27	14	6	111	0	0	0	0
Vagrancy	M F	0	0	0	0	0	0	0 0	49	18	15 0	6
Vagrancy	M	3	196	460	346	321	0 194	1,520	31	18	10	0 5
All Other Offenses (except Traffic)	F	0	108	365	247	185	92	997	2	1	0	2
Suspicion	M	0	0	0	0	0	0	0	0	0	0	0
Suspicion	F M	0	0	0 41	0 48	0 50	0 47	0 189	0	0	0	0
Curfew and Loitering Law Violations	F	0	1	11	9	9	4	34	0	0	0	0
Runaway	M F	0	0	0 0	0	0 0	0 0	0 0	0 0	0 0	0	0 0
GRAND TOTAL		29	638	1,533	1,060	849	560	4,669	146	63	32	21
			550	.,555	.,500	0 10	550	1,000	170	50	52	

Clark Co Schools PD Arrests By Offense and Age

22	23	24	25-29	30-34	35-39	40-44	45-49	50-54	55-59	60-64	over 64	Total >18	Grand Total
0	0	0	0	0	0	0	0	0	0	0	0	0 0	0
0	0	0	0	0	0	0	0	0	0	0	0	0	0
0	0	0	0	0	0	0	0	0	0	0	0	0	0
0	0	0	0	0	0	0	0	0	0	0	0	0	7
0	0	0	0	0	0	0	0	0	0	0	0	0	0
0	0	0	0	0	0	0	0	0	0	0	0	2 0	22 1
1 0	0	0	2 2	0 2	1 0	0 1	0 1	2	1 0	1 0	1 1	21 8	383 152
0	0	1	1	2	1	1	0	0	0	0	0	13	70
0	0	0	0	0	1	0	0	0	0	0	0	0 6	90
0	0	0	0	0	1 0	0	0	0	0	0	0	1	20
0	0	0	0	0	0	0	0	0	0	0	0	0	2
0	0	0	0	0	0	0	0	0	0	0	0	1 0	15 5
0	0	0	0	0	0	0	0	0	0	0	0	0	7
0	0	0	0	0	0	0	0	0	0	0	0	0	0
0	0	0	0	0	0	0	0	0	0	0	0	0	0
0	0	0	0	0	0	0	0	0	0	0	0	0	0
0	0 0	0	1 0	1 0	0	0 0	0	0	0	0	0	4 0	32 5
0	0	0	0	0	0 0	0	0	0 0	0 0	0	0	2	101 21
0	1	0	4	1	1	0	0	0	0	0	1	25	152
0	0	0	0	0	0	0	0	0	0	0	0	0	12 0
0	0	0	0	0	0	0	0	0	0	0	0	0 12	0 52
0	0	0	0	0	0	0	0	0	0	0	0	0	0
1	2	3	2 2	4 0	2	3	0	2 0	0	0	0	55 6	484 129
0	0	0	0	0	0	0	0	0	0	0	0	0	0
0	0	0	0	0	0	0	0	0	0	0	0	0	0
0	0	0	0	0	0	0	0	0	0	0	0	0	3
0	0	0	0	0	0	0	1	0	0	0	0	1	1
0	0	0	0 0	0	0	0	0	0	0	0	0	0 0	0 0
0	0	0	0	0	0	0	0	0	0	0	0	0	0
1	0	0	0	1	1	0	0	0	0	0	0	12	218
0 6	0	0	1 2	0 5	3	1 4	1 0	0	0	0	0	5 114	116 114
1	0	0	1	0	0	1	0	0	0	0	0	5 115	5 1,635
5 1	2 1	4 2	9 2	4 2	8 4	9 2	6 3	4 0	0	0 0	0 0	115 22	1,635
0	0	0	0	0	0	0	0	0	0	0 0	0	0 0	0 0
0	0	0	0	0	0	0	0	0	0	0	0	0	189
0	0	0	0	0	0	0	0	0	0	0	0	0	34
0	0	0	0	0	0	0	0	0	0	0	0	0	0
18	10	11	31	23	27	25	13	12	1	1	3	437	5,106

Douglas Co SO Arrests By Offense and Age

OFFENSE	SEX	10 & Under	11-12	13-14	15	16	17	Total <18	18	19	20	21
Murder	M F	0	0	0 0	0	1	0	1 0	0	0	0	0 0
Muldel	M	0	0	0	0	0	0	0	0	0	0	0
Manslaughter by Negligence	F	0	0	0	0	0	0	0	0	0	0	0
Forcible Rape	M F	0	0	0	0	0	0	0	0	0	0	0
Dalahama	М	0	0	0	0	1	0	1	1	0	0	0
Robbery	F M	0	0	0	0	0	0	0 1	0	0	0	0
Aggravated Assault	F	0	0	0	0	0	0	0	0	0	0	0
Other Assaults	M F	2	5 1	3 1	0	5 7	10 2	25 13	3 1	6	1 2	7 2
	М	0	0	1	1	0	2	4	2	3	0	0
Burglary	F M	0	0	0	0	0	2	5 2	0	2	1	0
LarcenyTheft	F	0	0	1	0	0	1	2	0	0	0	1
Motor Vehicle Theft	M F	0	0	0	0	0	0	0 0	0	0	0	0
Motor vehicle men	M	0	0	0	1	0	0	1	0	0	0	0
Arson	F	0	0	0	0	0	0	0	0	0	0	0
Forgery & Counterfeiting	M F	0	0	0	0	0	0	0 0	0	0	0	0
	М	0	0	0	0	0	0	0	0	1	0	1
Fraud	F M	0	0	0	0	0	0	0	0	0	0	0
Embezzlement	F	0	0	0	0	0	0	0	0	0	0	0
Stolen Property-Buy, Possess, Receive	M F	0	0	0	0	2	0	2 0	0	0	0	1
Stolen i Toperty-Buy, i ossess, Neceive	M	0	0	0	0	0	0	0	0	0	0	0
Vandalism	F	0	0	0	0	0	0	0	0	0	0	0
Weapons-carrying, possession, etc	M F	0	1 0	0	0	0	2 0	3 0	0	0	1	0
	M	0	0	0	0	0	0	0	0	0	0	1
Prostitution & Commercialized Vice	F M	0	0	0	0	0	0	0	0	0	0	0
Other Sex Offenses	F	0	0	0	0	0	0	0	0	0	0	0
Drug Abuse Violations	M F	0	0	4	5 0	2 2	10 2	21 5	3 1	9	7	4
Drug / Dusc Violations	M	0	0	0	0	0	1	1	0	0	3	0
Gambling	F M	0	0	0	0	0	0	0	0	0	0	0
Offenses Against Family & Children	F	0	0	0	0	0	0	0	0	0	0	0
Debries Hades the Influence	М	0	0	0	0	0	2	2	4	2	3	6
Driving Under the Influence	F M	0	0	0	0	0 5	0 5	0 11	1 7	0 12	0	2
Liquor Laws	F	0	0	0	0	0	1	1	1	0	0	0
Drunkeness	M F	0	0	0	1	2 0	1 0	4 0	2 1	4 0	7	4
	М	0	0	0	2	0	2	4	6	7	9	19
Disorderly Conduct	F M	0	0	0	0	0	0	2 0	0	0	0	0
Vagrancy	F	0	0	0	0	0	0	0	0	0	0	0
All Other Offenses (except Traffic)	M F	1 0	1	1	6	3 1	9	21 6	31	34	34	30
All Other Offenses (except frame)	M	0	0	0	0	0	2 0	6 0	0	8	6	0
Suspicion	F	0	0	0	0	0	0	0	0	0	0	0
Curfew and Loitering Law Violations	M F	0	0	0	0	0	2 0	2 0	0	0	0	0
Runaway	M F	0	0	0	2 2	1	0	3 16	0	0	0	0
	Г											
GRAND TOTAL		3	8	21	26	39	62	159	68	94	77	83

Douglas Co SO Arrests By Offense and Age

22	23	24	25-29	30-34	35-39	40-44	45-49	50-54	55-59	60-64	over 64	Total >18	Grand Total
0	0	0	0	0	0	0	0	0	0	0	0	0	1 0
0	0	0	0	0	0	0	0	0	0	0	0	0	0
0	0	0	0	0	0	0	0	0	0	0	0	0	0
0	0	0	0	0	0	0	0	0	0	0	0	0	3
0	0	0	0	0	0	0	0	0	0	0	0	0	0
0	1	0	0	1	2	1	0	2	0	0	0	7 0	8
8	5	4	23	20	26	21	11	9	1	1	1	147	172
0	0	0	3 1	7 5	12	3	6	3	1	0	0	49 21	62 25
0	1	0	0	0	2	0	0	0	0	0	0	4	9 25
0	0	0 2	1 1	3 2	6 0	4 1	1 0	0	1 0	1 0	0	23 8	10
2	0	0	1 0	1 0	0 1	0	0	0	0	0	0	4	4
0	0	0	0	0	0	0	0	0	0	0	0	0	1
0	0	0	0	0	0	0	0	0	0	0	0	0 5	5
0	0	0	0	0	0	0	0	0	0	0	0	0	0
0	0	1	1 2	5 5	4	6 3	1	2	2	4	1 0	29 15	29 15
0	0	0	2	0	0	0	0	0	1	0	0	5	5
0	0	0	2 1	0	3	1	0	0	0	0	0	4 6	8
0	0	0	0	0	0	0	0	0	0	0	0	1	1
0	0	0	0	0	0	0	0	0	0	0	0	0	0
1	1	0	0	0	0	0	1	1	0	1	0	6	9
0	0	0	0	0	0	0	0	0	0	0	0	0 1	1
0	0	0	0	0	0	0	0	0	0	0	0	0 6	<u> </u>
0	0	0	0	0	0	0	0	0	0	0	0	0	0
5	5 1	0	6 0	5 4	12 4	6	7	1 0	1 0	0	0	71 19	92 24
0	0	0	1	1	0	0	1	0	0	0	0	6	7
0	0	0	0	0	0	1	0	0	0	0	0	0 4	0 4
0	0	0	1	0	2	0	0	0	0	0	0	3	3
6	6 0	5 0	29 3	34 10	30 7	35 10	19 6	20 5	7 1	1 0	4	211 46	213 46
0	0	0	0	1	0	0	0	0	0	0	0	23	34
3	3	0	0 6	2	7	5	6	3	0	2	0 1	55	59
1	0	0	2	1	1	2	4	1	0	0	0	14 117	14
11	11 0	6 0	18 1	6 1	6 0	8 1	6 2	1	0	1 0	0	117 11	121 13
0	0	0	0	0	0	0	0	0	0	0	0	0	0
36	27	25	91	86	65	67	57	26	6	4	3	622	643
6	4	1	17 0	23 0	24 0	19 0	15 0	9	0	2	1 0	136 0	142
0	0	0	0	0	0	0	0	0	0	0	0	0	0
0	0	0	0	0	0	0	0	0	0	0	0	0	2
0	0	0	0	0	0	0	0	0	0	0	0	0	3
88	68	46	215	226	224	205	150	88	23	17	11	0 1,683	1842
OO	UU	40	213	220	224	200	100	00	۷3	17	11	1,003	1042

Elko Co SO Arrests By Offense and Age

		10 &						Total <18				
OFFENSE	SEX	Under 0	11-12	13-14 0	15 0	16 0	17 0	0	18 0	19 0	20	21
Murder	M F	0	0	0	0	0	0	0	0	0	0	0
Manalaughter by Negligenee	М	0	0	0	0	0	0	0	0	0	0	0
Manslaughter by Negligence	F M	0	0	0	0	0	0	0	0	0	0	0
Forcible Rape	F	0	0	0	0	0	0	0	0	0	0	0
Robbery	M F	0	0	0	0	0	0	0	0	0	0	0
100001	M	0	0	0	0	0	0	0	0	0	0	0
Aggravated Assault	F M	0	0	0	0	0	0	0	0	0	0	0
Other Assaults	F	0	0	2	1	0	0	3	0	0	1	0
5 .	M	0	0	2	1	1	1	5	1	1	1	0
Burglary	F M	0	0	0	1	0	0	5	1	0	0	0
LarcenyTheft	F	0	1	0	0	0	0	1	0	0	0	0
Motor Vehicle Theft	M F	0	0	0 4	0	0	2	2 5	1	1 0	0	0
MOTOR VEHICLE THEIL	M	0	0	2	0	0	0	2	0	0	0	0
Arson	F	0	0	0	0	0	0	0	0	0	0	0
Forgery & Counterfeiting	M F	0	0	0	0	0	0	0	0	0	0	0
. orgory or counterionality	M	0	0	0	0	0	0	0	0	0	0	0
Fraud	F M	0	0	0	0	1 0	0	1 0	1 0	0	0	1 0
Embezzlement	F	0	0	0	0	0	0	0	0	0	0	0
Otalan Bassada Bassada Bassada	М	0	0	0	0	0	0	0	0	1	0	0
Stolen Property-Buy, Possess, Receive	F M	0	0	0	0	0	0	3	0	0	0	0
Vandalism	F	0	0	0	0	0	0	0	0	0	0	0
Weapons-carrying, possession, etc	M F	0	0	0	0	0	0	0	0	0	0	0
weapons-carrying, possession, etc	M	0	0	0	0	0	0	0	0	0	0	0
Prostitution & Commercialized Vice	F	0	0	0	0	0	0	0	0	0	0	0
Other Sex Offenses	M F	0	1 0	0	0	0	0	1 0	0	0	0	0
	M	0	0	0	0	0	4	4	2	0	2	0
Drug Abuse Violations	F	0	0	1	0	0	0	1	0	0	0	0
Gambling	M F	0	0	0	0	0	0	0	0	0	0	0
	М	0	0	0	1	1	0	2	1	0	0	0
Offenses Against Family & Children	F M	0	0	1	0	1	0	1	0	0	0	3
Driving Under the Influence	F	0	0	0	0	0	0	0	0	1 0	0	0
-	М	0	0	1	1	0	3	5	5	3	3	1
Liquor Laws	F M	0	0	1	1	1 2	0	5 4	0	0	1	0
Drunkeness	F	0	0	0	0	0	0	0	0	0	0	0
5: 1.1.0.1.1	M	0	0	0	0	0	0	0	0	1	0	0
Disorderly Conduct	F M	0	0	0	0	0	0	0	0	0	0	0
Vagrancy	F	0	0	0	0	0	0	0	0	0	0	0
All Other Offenses (М	0	0	6 0	4	11	5	26	13	14	14	12
All Other Offenses (except Traffic)	F M	0	0	0	0	1 0	0	0	1 0	0	0	0
Suspicion	F	0	0	0	0	0	0	0	0	0	0	0
Curfew and Loitering Law Violations	M F	0	0	0	0	0	1 0	1 2	0	0	0	0
Currew and Loitening Law Violations	M	0	0	0	3	1	0	4	0	0	0	0
Runaway	F	0	0	1	3	2	0	6	0	0	0	0
GRAND TOTAL		1	5	23	25	25	22	101	29	27	27	22
**Arrest Data for Wells PD is included.		· ·	ŭ									

Elko Co SO Arrests By Offense and Age

22	23	24	25-29	30-34	35-39	40-44	45-49	50-54	55-59	60-64	over 64	Total >18	Grand Total
0 0	0	0	0	0	0 0	0	1 0	0	0	0	0	1 0	1 0
0	0	0	0	0	0	0	0	0	0	0	0	0	0
0	0	0	0	0	0	0	0	0	0	0	0	0	1
0	0	0	0	0	0	0	0	0	0	0	0	0	0
0	0	0 0	0	0	1 0	0	0	0	0	0	0 0	1 0	1 0
0	0	0	1 0	0 0	1 0	0	0 1	0	1 0	1	0	4 1	4
2	2	5	4	2	7	5	3	1	1	1	0	37	43
0	0	0	3	3	1	0	0	0	0	0	0	10 11	13 16
0	0	0	0	0	0	0	0	0	0	0	0	1	2
0	0	0	0 1	0 1	0	1	0	0	0	0	0	2 2	7
1	0	0	1	0	0	0	0	0	0	0	1	5	7
0	0	0	0	0	0	0	0	0	0	0	0	0	6 2
0	0	0	0	0	0	1	0	0	0	0	0	1	1
0	0	0 0	0	1 0	0	0	0	1 0	0	0	0 0	2 0	2 0
1 0	0	1 0	0	0	1 2	1 1	2	0 2	0	0	0	6 8	6
0	0	0	0	0	0	0	0	0	0	0	0	0	0
0	0	0	0	0	0	0	0	0	0	0	0	2	2
0	0	0	0	0	0	0	0	0	0	0	0	0	0
0	1 0	0	1 0	0	0	0	0	0	0	0	0	4 0	7
0	0	0	0	0	1	1	0	0	1	0	0	3	3
0	0	0	0	0	0	0	0	0	0	0	0	0	0
0	0	0	0	0	0	0	0	0	0	0	0	0	0 2
0	0	0	0	0	0	0	0	0	0	0	0	0	0
1 0	1 0	0	1 0	2	2	1 0	0	0	0	0	0	12 1	16 2
0	0	0	0	0	0	0	0	0	0	0	0	0	0
0	0	0	0	0	3	0	0	0	0	0	0	10	12
0	0	0	0	1	1	0	0	0	0	0	0	2	4
3	1 0	0 1	9	8 1	14 5	17 2	8 1	5 1	3	2	1 0	77 12	78 12
0	0	1	0	0	0	0	0	0	0	0	0	13	18
0	0	0	0	0	1	0	1	1	0	0	0	3	7
0	0	0	0	0	1 0	0	0	0	0	0	0	1 3	1 3
0	0	0	0	0	0	0	0	0	0	0	0	0	0
0	0	0	0	0 0	0	0	0 0	0 0	0	0 0	0	0	0
7	7	11	48	27	35	30	26	15	7	2	2	270	296
0	5 0	0	14 0	0	12	12	3	3	1 0	0	0	67 0	69
0	0	0	0	0	0	0	0	0	0	0	0	0	0
0	0	0	0	0	0	0	0	0	0	0	0	0	1 2
0	0	0	0	0	0	0	0	0	0	0	0	0	4 6
17	20	23	87	51	91	78	49	31	14	6	4	576	677

Elko PD Arrests By Offense and Age

OFFENSE	SEX	10 & Under	11-12	13-14	15	16	17	Total <18	18	19	20	21
Murder	M F	0	0	0	0 0	0	0	0	0	0	0	0 0
	M	0	0	0	0	0	0	0	0	0	0	0
Manslaughter by Negligence	F M	0	0	0	0	0	0	0	0	0	0	0
Forcible Rape	F	0	0	0	0	0	0	0	0	0	0	0
Robbery	M F	0	0	0	0	0	0	0	1 0	0	0	0
Robbery	M	0	0	0	0	1	1	2	0	0	0	0
Aggravated Assault	F	0	0	0	0	0	0	0	0	0	0	0
Other Assaults	M F	0	0	1 1	1 0	5 0	1 0	8 1	0	4	2	5 0
Durantaria	М	1	4	5	2	3	3	18	5	3	0	1
Burglary	F M	0	0	5 5	3	1	1 8	7 18	0 5	0	1	0
LarcenyTheft	F	0	4	3	0	1	2	10	1	0	0	0
Motor Vehicle Theft	M F	0	0	0	0	0 1	1 0	1 1	3 0	1 0	0	0
	М	0	1	3	0	0	0	4	0	0	0	0
Arson	F M	0	0	0	0	0	0	0	0	0	0	0
Forgery & Counterfeiting	F	0	0	0	0	0	0	0	0	2	0	0
Fraud	M F	0	0	0	0	0	0	0	0	1 0	1 0	0
Traud	M	0	0	0	0	0	0	0	1	0	0	1
Embezzlement	F M	0	0	0	0	0 5	1 2	1 9	0	0	0	0
Stolen Property-Buy, Possess, Receive	F	0	0	0	0	0	0	0	0	0	0	0
Vandaliam	М	0	1	2	0	0	0	3	3	2	0	0
Vandalism	F M	0	0	0	0	0	0	0	1	0	0	0
Weapons-carrying, possession, etc	F	0	0	0	0	0	0	0	0	0	0	0
Prostitution & Commercialized Vice	M F	0	0	0	0	0	0	0	0	0	0	0
	М	0	0	0	0	0	0	0	0	0	0	0
Other Sex Offenses	F M	0	0	0 5	2	0	6	0 17	0	3	0	0
Drug Abuse Violations	F	0	0	2	1	0	0	3	1	0	0	0
Gambling	M F	0	0	0	0	0	0	0	0	0	0	0
- Carriding	M	0	0	3	0	0	0	3	0	0	0	0
Offenses Against Family & Children	F M	0	0	0	3 1	0	0	3 4	0 5	7	0 5	0 6
Driving Under the Influence	F	0	0	0	0	0	1	1	2	1	1	0
Liquor Louig	М	0	1	5	5	13	21 7	45 14	8	9	12	1
Liquor Laws	F M	0	0	1 0	0	0	0	0	8	6	0	0
Drunkeness	F	0	0	0	0	0	0	0	0	0	0	0
Disorderly Conduct	M F	0	0 1	1 0	0	2 2	1 0	4	1 0	0	1 1	2 1
	М	0	0	0	0	0	0	0	0	0	0	0
Vagrancy	F M	0	0	0	0	0 6	5	0 15	9	0 12	0	0 12
All Other Offenses (except Traffic)	F	0	0	1	0	0	1	2	3	5	1	1
Suspicion	M F	0	0	0	0	1 0	1 0	2	0	0	0	0
	M	0	0	5	0	5	0	10	0	0	0	0
Curfew and Loitering Law Violations	F M	0	0	4	5	3	1	13 0	0	0	0	0
Runaway	M F	0	0	0 0	0 0	0	0	0	0	0	0 0	0 0
GRAND TOTAL		1	14	56	28	59	66	224	63	64	33	31

Elko PD Arrests By Offense and Age

22	23	24	25-29	30-34	35-39	40-44	45-49	50-54	55-59	60-64	over 64	Total >18	Grand Total
0 0	0	0	0	0	0 0	0	0	0	0	0	0	0	0
0	0	0	0	0	0	0	0	0	0	0	0	0	0
0	0	0	0	0	0	0	0	0	0	0	0	0	0
0	0	0	0	0	0	0	0	0	0	0	0	0	0
0	0 0	0	0	0	0	0	0	0	0	0	0	1 0	1 0
0	0	0	3 0	1	1 1	0	0 0	0	0	0 0	1 0	6 2	8 2
1	1	2	15	15	16	14	6	2	0	1	0	84	92
1	0	0	4	0	6	1	0	0	0	0	0	13 19	37
1	0	1	2	0	0	0	0	0	0	0	0	5	12
0	0	4 0	5 1	1	2	1	1 2	2	0	0	0	26 10	44 20
0	0	0	0	0	0	0	0	0	0	0	0	4	5
0	0	0	0	0	0	0	0	0	0	0	0	0	4
0	0	0	0	0	0	1	0	0	0	0	0	1	1
0	0	0	0	0	0	0 0	0	0	0	0	0	2 2	3 2
0	0	0	2	1 0	0 1	1 0	4 0	0	0	0	0	10 2	10 2
1	0	0	0	0	0	0	0	0	0	0	0	3	3
1	0	0	0	0	1	0	0	0	0	0	0	5 9	18
0	0	0	1	0	0	0	0	0	0	0	0	1	1
0	0	0	0	1	1	0	1	0	0	0	0	8 0	11 1
0	0	0	0	0	0	0	1	0	0	0	0	3	3
0	0	0	0	0	1	0	0	0	0	0	0	1	1
0	0	0	0	0	0	0	0	0	0	0	0	0 2	0 2
0	0	0	0	0	0	0	0	0	0	0	0	0	0
0	0	2	3	0	5 3	0 2	0	0	0	0	0	19 6	36 9
0	0	0	0	0	0	0	0	0	0	0	0	0	0
0	0	0	0	0	0	0	0	0	0	0	0	0	3
0	0	0	0	0	0	1	0	0	0	0	0	1	4
11 1	4 0	3	14 1	11 7	14 4	13 4	5 2	6 0	3	4	2 1	113 24	117 25
0	3	0	3	1	0	1	0	0	0	0	0	38	83
0	0	0	0	0	0	0	0	0	0	0	0	18 0	32
0 4	0	0 4	0 5	0	0	0	0 5	0	0 2	0	0	0 41	0 45
0	1	0	2	1	2	0	2	0	0	0	0	10	13
0	0	0	0	0	0	0	0	0	0	0	0	0	0
7	9	8	31	17	18	20	11	13	1	2	4	177	192
0	0	0	8	14	10	6	4 0	1 0	0	0	0	62 0	64
0	0	0	0	0	0	0	0	0	0	0	0	0	0
0	0	0	0	0	0	0	0	0	0	0	0	0	10 13
0 0	0	0 0	0 0	0 0	0 0	0	0	0	0	0	0 0	0 0	0
34	20	30	106	81	95	72	44	29	10	7	10	729	953

Esmeralda SO Arrests By Offense and Age

OFFENSE	SEX	10 & Under	11-12	13-14	15	16	17	Total <18	18	19	20	2 1
Mundan	М	0	0	0	0	0	0	0	0	0	0	0
Murder	F M	0	0	0	0	0	0	0	0	0	0	0
Manslaughter by Negligence	F	0	0	0	0	0	0	0	0	0	0	0
Forcible Rape	M F	0	0	0	0	0 0	0	0	0	0	0	0
	M	0	0	0	0	0	0	0	0	0	0	0
Robbery	F M	0	0	0	0	0	0	0	0	0	0	0
Aggravated Assault	F	0	0	0	0	0	0	0	0	0	0	0
Other Assaults	M F	0	0	0	1	0	0	1 0	0	0	0	0
	М	0	0	0	0	0	0	0	0	0	0	0
Burglary	F M	0	0	0	0	0	0	0	0	0	0	0
LarcenyTheft	F	0	0	0	0	0	0	0	0	0	0	0
Motor Vehicle Theft	M F	0	0	0	0	0	0	0	0	0	0	0
Wotor verilore friend	M	0	0	0	0	0	0	0	0	0	0	0
Arson	F M	0	0	0	0	0	0	0	0	0	0	0
Forgery & Counterfeiting	F	0	0	0	0	0	0	0	0	0	0	0
Fraud	M F	0	0	0	0	0	0	0	0	0	0	0
Fraud	M	0	0	0	0	0	0	0	0	0	0	0
Embezzlement	F	0	0	0	0	0	0	0	0	0	0	0
Stolen Property-Buy, Possess, Receive	M F	0	0	0	0 1	0 1	1 0	2	0	0	1 0	0
Van dell'ann	М	0	0	0	0	0	0	0	0	0	0	0
Vandalism	F M	0	0	0	0	0	0	0	0	0	0	0
Weapons-carrying, possession, etc	F	0	0	0	0	0	0	0	0	0	0	0
Prostitution & Commercialized Vice	M F	0	0	0	0	0 0	0	0 0	0	0	0	0
	М	0	0	0	0	0	0	0	0	0	0	0
Other Sex Offenses	F M	0	0	0	0	0	0	0	0	0	0	0
Drug Abuse Violations	F	0	0	0	0	0	1	1	0	0	0	0
Gambling	M F	0	0	0	0	0	0	0	0	0	0	0
	М	0	0	0	0	0	0	0	0	0	0	0
Offenses Against Family & Children	F M	0	0	0	0	0	0	0	0	0	0	0
Driving Under the Influence	F	0	0	0	0	0	0	0	0	0	0	0
Liquor Laws	M F	0	0	0	0	0	0	0	0	0	0	0
	М	0	0	0	0	0	0	0	0	0	0	0
Drunkeness	F M	0	0	0	0	0	0	0	0	0	0	0
Disorderly Conduct	F	0	0	0	0	0	0	0	0	0	0	0
Vagrancy	M F	0	0	0	0	0	0	0	0	0	0	0
	M	0	0	0	1	0	0	1	0	0	2	3
All Other Offenses (except Traffic)	F M	0	0	0	0	0	0	0	0	0	0	1 0
Suspicion	M F	0	0	0	0	0	0	0	0	0	0	0
	М	0	0	0	0	0	0	0	0	0	0	0
Curfew and Loitering Law Violations	F M	0	0	0	0	0	0	0	0	0	0	0
Runaway	F	0	0	0	0	0	0	0	0	0	0	0
GRAND TOTAL		0	0	0	3	1	2	6	1	0	4	4

Esmeralda SO Arrests By Offense and Age

22	23	24	25-29	30-34	35-39	40-44	45-49	50-54	55-59	60-64	over 64	Total >18	Grand Total
0 0	0	0	0	0	0 0	0	0	0	0	0	0	0	0
0	0	0	0	0	0	0	0	0	0	0	0	0	0
0	0	0	0	0	0	0	0	0	0	0	0	0	0
0	0	0	0	0	0	0	0	0	0	0	0	0	0
0	0	0	0	0	0	0	0	0	0	0	0	0	0
0	0	0	1 0	0	1	0	0	0	0	0	0	3 0	3 0
0	0	0	0	0	0	0	0	0	0	0	0	0	1
0	0	0	0	0	0	0	0	0	0	0	0	0	0
0	0	0	0	0	0	0	0	0	0	0	0	0	0
0	0	0	0	0	0	0	0	0	0	0	0	0	0
0	0	0	0	0	0	0	0	0	0	0	0	0 0	0
0	0	0	0	0	0	0	0	0	0	0	0	0	0
0	0	0	0	0	0	0	0	0	0	0	0	0	0
0	0	0	0	0	0	0	0	0	0	0	0	0	0
0	0	0	0	0	0	0	0	0	0	0	0	0	0
0	0	0	0	0	0	0 0	0	0	0	0	0	0 0	0
0	0	0	0	0 0	0	0	0 0	0 0	0	0	0 0	1 0	2 2
0	0	0	0	0	0	0	0	0	0	0	0	0	0
0	0	0	0	0	0	0	0	0	0	0	0	0	0
0	0	0	0	0	0	0	0	0	0	0	0	0	0
0	0 0	0	0	0	0	0 0	0	0	0	0	0 0	0	0
0	0	0	0	0	0	0	0	0	0	0	0	0	0
1	3	0	3	2	4	2	0	0	0	0	0	15	15
0	0	0	0	0	0	0	0	0	0	0	0	0	5
0	0	0	0	0	0	0	0	0	0	0	0	0	0
0	0	0	0	0	0	0	0	0	0	0	0	0	0
2	0	0	1 0	0 1	4	3 1	0 2	0	2	3 0	2	18 4	18 4
0	0	0	0	0	0	0	0	0	0	0	0	0	0
0	0	0	0	0	0	0	0	0	0	0	0	0	0
0	0	0	0	0	0	0	0	0	0	0	0	0	0
0	0	0	0	0	0	0	0	0	0	0	0	0	0
0	0 0	0	0	0	0	0	0	0	0	0	0	0 0	0
2	0	1	6	2	6	2	1	1	1	0	0	27	28
0	0	0	0	0	0	0	0	0	0	0	0	0	0
0	0	0	0	0	0	0	0	0	0	0	0	0	0
0	0	0	0	0	0	0	0	0	0	0	0	0	0
0	0 0	0 0	0	0 0	0	0 0	0 0	0 0	0	0	0 0	0 0	0
6	4	1	11	5	15	11	3	1	4	3	2	75	81

Eureka Co SO Arrests By Offense and Age

OFFENSE	SEX	10 & Under	11-12	13-14	15	16	17	Total <18	18	19	20	21
Murder	M F	0	0	0	0 0	0	0	0	0	0	0	0
Maraci	M	0	0	0	0	0	0	0	0	0	0	0
Manslaughter by Negligence	F	0	0	0	0	0	0	0	0	0	0	0
Forcible Rape	M F	0	0	0	0	0	0	0	0	0	0	0
Dahlana	М	0	0	0	0	0	0	0	0	0	0	0
Robbery	F M	0	0	0	0	0	0	0	0	0	0	0
Aggravated Assault	F	0	0	0	0	0	0	0	0	0	0	0
Other Assaults	M F	0	0	0	0	0	0	0	0	0	0	0
other resource	M	0	0	0	0	0	0	0	0	0	0	0
Burglary	F	0	0	0	0	0	0	0	0	0	0	0
LarcenyTheft	M F	0	0	0	0	0	0	0	0	0	0	0
	М	0	0	0	0	0	0	0	0	0	0	0
Motor Vehicle Theft	F M	0	0	0	0	0	0	0	0	0	0	0
Arson	F	0	0	0	0	0	0	0	0	0	0	0
Forgery & Counterfeiting	M F	0	0	0	0	0	0	0	0	0	0	0
Forgery & Counterreiting	M	0	0	0	0	0	0	0	0	0	0	0
Fraud	F	0	0	0	0	0	0	0	0	0	0	0
Embezzlement	M F	0	0	0	0	0	0	0	0	0	0	0
	М	0	0	0	0	0	0	0	0	0	0	0
Stolen Property-Buy, Possess, Receive	F M	0	0	0	0	0	0	0	0	0	0	0
Vandalism	F	0	0	0	0	0	0	0	0	0	0	0
	М	0	0	0	0	0	0	0	0	0	0	0
Weapons-carrying, possession, etc	F M	0	0	0	0	0	0	0	0	0	0	0
Prostitution & Commercialized Vice	F	0	0	0	0	0	0	0	0	0	0	0
Other Sex Offenses	M F	0	0	0	0	0	0	0	0	0	0	0
other sex cherises	M	0	0	0	0	0	0	0	0	0	0	0
Drug Abuse Violations	F	0	0	0	0	0	0	0	0	0	0	0
Gambling	M F	0	0	0	0	0	0	0	0	0	0	0
	М	0	0	0	0	0	0	0	0	0	0	0
Offenses Against Family & Children	F M	0	0	0	0	0	0	0	0	0	0	0
Driving Under the Influence	F	0	0	0	0	0	0	0	0	0	0	0
Liquor Laws	M F	0	0	1 0	0	1 0	0	2	0	2	0	0
Liquoi Laws	M	0	0	0	0	0	0	0	0	0	0	0
Drunkeness	F	0	0	0	0	0	0	0	0	0	0	0
Disorderly Conduct	M F	0	0	0	0	0	0	0	0	0	0	0
	М	0	0	0	0	0	0	0	0	0	0	0
Vagrancy	F M	0	0	0	0	0	0	0	0	0	0	0
All Other Offenses (except Traffic)	F	0	0	0	0	0	0	0	0	0	0	0
Sugnician	М	0	0	0	0	0	0	0	0	0	0	0
Suspicion	F M	0	0	0	0	0	0	0	0	0	0	0
Curfew and Loitering Law Violations	F	0	0	0	0	0	0	0	0	0	0	0
Runaway	M F	0	0	0 0	0 0	0	0 0	0 0	0 0	0 0	0 0	0 0
GRAND TOTAL		1	0	1	0	2	0	4	1	4	3	1

Eureka Co SO Arrests By Offense and Age

22	23	24	25-29	30-34	35-39	40-44	45-49	50-54	55-59	60-64	over 64	Total >18	Grand Total
0 0	0	0	0	0	0	0	0	0	0	0	0	0	0
0	0	0	0	0	0	0	0	0	0	0	0	0	0
0	0	0	0	0	0	0	0	0	0	0	0	0	0
0	0	0	0	0	0	0	0	0	0	0	0	0	0
0	0	0	0	0	0	0	0	0	0	0	0	0	0
0	0	0	2 0	0	0 1	0	0	0	0	0	0	3 1	4
0	0 0	1 0	0	0	1 1	1 0	0	0	0	0	0	3 1	3
0	0	0	0	1	0	0	0	0	0	0	0	1	1
0	0	1	0	0	0	0	0	0	0	0	0	0	1
0	0	0	0	0	0	0	0	0	0	0	0	0	0
0	0	0	0	0	0	0	0	0	0	0	0	0	0
0	0	0	0	0	0	0	0	0	0	0	0	0	0
0	0	0	0	0	0	0	0	0	0	0	0	0	0
0	0	0	0	0	0	0	0	0	0	0	0	0	0
0	0	0	0	0	0	0	0	0	0	0	0	0	0
0	0	0	0	0	0	0	0	0	0	0	0	0	0
0	0	0	0	0	0	0	0	0	0	0	0	0	0
0	0	2	0	0	0	0	0	1	0	0	0	4	4
0	0	0	0	0	0	0	0	0	0	0	0	0	0
0	0	0	0	0	0	0	0	0	0	0	0	0	0
0	0	0	0	0	0	0	0	0	0	0	0	0	0
0	0	0	0	0	0	0	0	0	0	0	0	0	0
0	0	0	0	0	0	0	0	0	0	0	0	0	0
0	0	0	0	0	0	0	0	0	0	0	0	0	0
0	0	0	0	0	0	0	0	0	0	0	0	0	0
0	0	0	0	0	0	0	0	0	0	0	0	0	0
0	0	0	1 0	0	1	4	0	1	0 2	1 0	1	9	9 2
0	0	0	0	0	0	1	0	0	0	0	0	3	5
0	0	0	0	0	0	0	0	0	0	0	0	0	0
0	0	0	0	0	0	0	0	0	0	0	0	0	0
0	0	0	0	0	0	0	0	0	0	0	0	0	0
0	0	0	0	0	0	0	0	0	0	0	0	0	0
0	0	0	2	0	2	0	0	0	0	0	0	9	10
0	0	0	0	0	0	0	0	0	0	0	0	0	0
0	0	0	0	0	0	0	0	0	0	0	0	0	0
0	0	0	0	0	0	0	0	0	0	0	0	0	0
0 0	0 0	0	0	0	0 0	0 0	0	0	0	0	0	0 0	0
0	0	4	6	2	6	6	0	2	2	2	1	40	44

Fallon PD Arrests By Offense and Age

OFFENSE	SEX	10 & Under	11-12	13-14	15	16	17	Total <18	18	19	20	21
Murder	M F	0	0	0	0	0	0	0	0	0	0	0
	М	0	0	0	0	0	0	0	0	0	0	0
Manslaughter by Negligence	F M	0	0	0	0	0	0	0	0	0	0	0
Forcible Rape	F	0	0	0	0	0	0	0	0	0	0	0
Robbery	M F	0	0	1 0	0	1 0	0	2	0	0	0	0
robbery	M	0	0	1	0	0	0	1	1	0	0	2
Aggravated Assault	F M	0	0	0	0	0	0	1	0	0	0	0
Other Assaults	F	0	0	0	0	0	1	1	1	0	1	0
Duralon	M F	0	0	0 0	0	0	3	3	1	0	0	1
Burglary	M	0	0	0	5	0 5	3	14	4	0	0	1
LarcenyTheft	F	0	2	10	0	4	2	18	0	0	0	2
Motor Vehicle Theft	M F	0	0	0	0	0	0	0	0 1	0	0	0
	М	0	0	0	0	0	0	0	0	0	0	0
Arson	F M	0	0	0	0	0	0	0	0	0	0	0
Forgery & Counterfeiting	F	0	0	0	0	0	0	0	0	0	0	0
Fraud	M F	0	0	0	0	0	0	0	0	5	1	1
Fraud	M	0	0	0	0	0	0	0	0	0	0	0
Embezzlement	F	0	0	0	0	0	0	0	0	1	0	0
Stolen Property-Buy, Possess, Receive	M F	0	0	1 0	0	0	0	1 0	0	0	0	0
	М	0	1	1	1	0	0	3	0	0	0	0
Vandalism	F M	0	0	0	0	0	0	0 2	0	0	1	0
Weapons-carrying, possession, etc	F	0	0	0	0	0	0	0	0	0	0	0
Prostitution & Commercialized Vice	M F	0	0	0	0	0	0	0	0	0	0	0
Prostitution & Commercialized vice	M	0	0	0	0	0	0	0	2	0	0	0
Other Sex Offenses	F	0	0	0	0	0	0	0	0	0	0	0
Drug Abuse Violations	M F	0	0	6 2	2 1	3 1	2	13 4	7 1	1 0	2	2
	М	0	0	0	0	0	0	0	0	0	0	0
Gambling	F M	0	0	0	0	0	0	0	0	0	0	0
Offenses Against Family & Children	F	0	0	0	0	0	0	0	0	0	0	0
Driving Under the Influence	M F	0	0	0	0	0	0	0	0	1 0	0	4 0
Briving Grider the minderice	M	0	0	1	5	4	9	19	11	11	6	0
Liquor Laws	F M	0	0	0	3	4	5 0	14	7	3	1 0	0
Drunkeness	F	0	0	0	0	0	0	0	0	0	0	0
Discordado Caradost	М	0	0	0	0	0	2	2	0	0	0	1
Disorderly Conduct	F M	0	0	0	0	0	0	0	0	0	0	0
Vagrancy	F	0	0	0	0	0	0	0	0	0	0	0
All Other Offenses (except Traffic)	M F	0	1 0	2	1	2	3	9 1	0	4 0	1 2	0
The Street Oriended (except Haine)	M	0	0	0	0	0	0	0	0	0	0	0
Suspicion	F	0	0	0	0	0	0	0	0	0	0	0
Curfew and Loitering Law Violations	M F	0	0	0	0	0 1	0	1	0	0	0	0
Runaway	M F	0	2	12 10	8	13 8	4 2	39 26	0	0	0	0
GRAND TOTAL	-	0	7	50	33	47	37	174	39	31	19	20
OIVAIND TOTAL		U	I	บบ	აა	41	ગ	174	39	ગા	19	20

Fallon PD Arrests By Offense and Age

22	23	24	25-29	30-34	35-39	40-44	45-49	50-54	55-59	60-64	over 64	Total >18	Grand Total
0	0	0	0	0	0 0	0	0	0	0	0	0	0	0
0	0	0	0	0	0	0	0	0	0	0	0	0	0
0	0	0	0	0	0	0	0	0	0	0	0	0	0
0	0	0	0	0	0	0	0	0	0	0	0	0	0
0	0 0	1 0	0	0	0	0	0	0	0	0	0 0	0	3 0
1 1	1 0	0	0	1 0	0	1 0	0	0	0	0	1 0	8 2	9
0	2	0	5	12	9	5	0	0	0	0	1	38	39
0	0	0	2	0	1	0	0	0	0	0	0	10 5	11 8
0	1	0	1	0	1	0	0	0	0	0	0	4	4
0	1 0	0 3	5 3	2	1 1	1 2	2	0	1 0	0	0	20 11	34 29
0	0	0	0	0	0	0	0	0	0	0	0	0 1	0
0	0	0	0	0	0	0	0	0	0	0	0	0	0
0	0	0	0	0	0	0	0	0	0	0	0	0	0
0	0	0	0	1	0	0	1	0	0	0	0	2	2
4 0	0 1	0 0	4 6	9 1	1 4	2 2	1 0	1 1	1 1	0	0 0	30 22	30 22
0	0	0	1	1	0	0	0 2	0 0	0	0 0	0 0	2	2 3
0	0	0	0	0	0	0	0	0	0	0	0	0	1
0	0	0	0	0	0	0	0	0	0	0	0	0 6	9
0	0	0	1	1	0	1	0	0	0	0	0	4	4
1 1	0 0	0	0	1 0	0	0 0	0	0	0	0	0 0	3 1	5 1
0	0	0	0	0 0	0	0	0	0 0	0	0 0	0 0	0	0
0	0	0	1	0	0	0	0	1	0	0	0	4	4
0	0	0	0	0	0	3	0	0	0	0	0	20	33
0	0	0	0	1	0	0	1	0	0	0	0	3	7
0	0 0	0	0	0	0	0 0	0	0	0	0	0 0	0	0
0	0	1 0	1 1	1 0	0 1	0 1	0	0	0	0	0	4	4 3
1	1	1	6	5	5	7	3	2	2	3	1	42	42
0	1	0	0	3	2	2	0	0	0	1 0	0	14 41	14 60
1	1	0	0	0	0	1	0	0	0	0	0	14	28
0	0	0	0	0	0	0	0	0	0	0	0	0	0
0	1 0	0	3	1	0	1	1 0	1 0	0	0	0	9	11
0	0	0	0	0	0	0	0	0	0	0	0	3	3
2	0	0	0 2	0	3	0	0	0	0	0	0	0 22	31
0	0	0	0	0	4	0	0	1	0	0	0	7	8
0	0 0	0	0	0	0	0	0	0	0	0	0	0 0	0
0	0	0	0	0	0	0	0	0	0	0	0	0	0
0 0 0	0 0	0 0	0 0	0 0	0 0	0 0	0 0	0 0	0 0	0 0	0 0	0 0 0	39 26
14	17	8	47	53	39	34	14	10	5	4	7	361	535

OFFENSE	SEX	10 & Under	11-12	13-14	15	16	17	Total <18	18	19	20	 21
Mundan	М	0	0	0	0	0	0	0	0	0	0	1
Murder	F M	0	0	0	0	0	0	0	0	0	0	0
Manslaughter by Negligence	F	0	0	0	0	0	0	0	0	0	0	0
Forcible Rape	M F	0	1 0	6 0	0	1 0	0	8 0	0	2	0	0
	М	1	1	1	1	1	2	7	2	8	5	2
Robbery	F M	0	0	0	0	3	0 2	8	3	0	0	0
Aggravated Assault	F	0	0	1	0	0	0	1	0	0	2	0
Other Assaults	M F	0	5 4	27 27	21 9	32 10	21 10	106 60	19 7	11	19	19 12
Other Assaults	M	0	0	9	5	18	18	50	11	14	12 9	9
Burglary	F	0	0	3	0	2	0	5	0	2	2	6
LarcenyTheft	M F	1	13 14	28 37	20 20	27 24	44 23	133 119	21 12	19 6	13 6	7
	М	0	0	6	5	8	5	24	10	7	2	7
Motor Vehicle Theft	F M	0	0 5	2	0	0	0	7	0	0	1	1
Arson	F	0	0	1	0	1	0	2	0	0	0	0
Forgony & Counterfeiting	М	0	0	0	0	0	0	0	1	1	0	0
Forgery & Counterfeiting	F M	0	0	0	3	0	0	0 4	4	0	1	0 6
Fraud	F	0	0	0	2	0	0	2	1	1	1	1
Embezzlement	M F	0	0	0 0	0	0	0 2	0 2	0	0	0 1	1 1
	М	1	1	0	1	1	2	6	1	4	5	1
Stolen Property-Buy, Possess, Receive	F M	0	0	0 6	0 5	3	0	0 25	3	3	0	3
Vandalism	F	0	0	3	3	3	1	10	0	0	1	1
Weapana carrying pagaggian eta	M F	0	0	4 1	3	7 0	6 0	20 1	6 0	6 0	6 0	8
Weapons-carrying, possession, etc	M	0	0	0	0	0	0	0	0	0	0	0
Prostitution & Commercialized Vice	F	0	0	0	0	0	0	0	0	0	0	0
Other Sex Offenses	M F	0	0	0	1 0	1 0	0	2	0	2	1 0	1 0
	М	0	0	7	12	19	31	69	63	35	26	37
Drug Abuse Violations	F M	0	0	1	0	0	0	8	16 0	6	3	4 0
Gambling	F	0	0	0	0	0	0	0	0	0	0	0
Offenses Against Family & Children	M F	0	0	0	0	0	0	0	35	18	14	8
Offenses Against Family & Children	M	0	0	0	1	0 5	6	12	8 15	18	0 14	23
Driving Under the Influence	F	0	0	0	0	0	0	0	4	3	6	7
Liquor Laws	M F	0	0	7 6	13 2	16 2	29 3	65 14	24 3	19 4	9	3
	М	0	0	0	0	0	0	0	0	0	0	0
Drunkeness	F M	0	0 2	0	0	0 8	0 12	30	0	7	0 6	7
Disorderly Conduct	F	0	0	2	2	3	1	8	1	0	0	0
Vagranov	M F	0	0	0	1	0	3	4 2	2	3 1	9	14
Vagrancy	M	0	1	1 16	34	30	38	119	85	109	129	3 112
All Other Offenses (except Traffic)	F	0	0	6	5	7	9	27	11	19	14	15
Suspicion	M F	0	0	0 0	0	0	0	0	0	0	0	0
-	М	0	0	22	35	34	54	145	0	0	0	0
Curfew and Loitering Law Violations	F M	0	3 17	18 55	15 76	21 76	13 42	70 266	0	0	0	0
Runaway	F	2	13	160	103	76 86	36	400	0	0	0	0
GRAND TOTAL		6	85	471	410	453	424	1849	383	343	328	329

22	23	24	25-29	30-34	35-39	40-44	45-49	50-54	55-59	60-64	over 64	Total >18	Grand Total
0	0	1	1 0	1	1 0	1 0	0	0	0	0	0	6 0	6 0
0	1	0	0	0	0	0	0	0	0	0	0	1	1
0	0	0	0	0	1	0 4	0	0	0	0	0	0 18	26
0	0	0	0	0	0	0	0	0	0	0	0	0	0
2	1 0	2	4 2	5 1	5 0	0	1 1	1 1	0	0	0	38 5	45 6
0	3	2	7	11	12	7	6	1	2	0	0	61 24	69 25
21	0 19	22	2 86	6 86	101	5 60	46	28	8	7	8	560	666
7 8	10 4	13 4	42 20	35 19	40 24	27 18	17 8	5 3	13 1	3	0	247 152	307 202
2	2	1	8	8	6	1	4	0	0	0	0	42	47
3 8	11 4	5 3	25 17	26 23	38 19	22 16	22 7	8	5 2	1 2	1 3	227 134	360 253
3	2	2	5	7	5	1	1	1	0	0	0	53	77
1	0	0	4	0	1	0	0	0	0	0	0	8 7	15 14
0	0	0	0	0	0	0	1	0	0	0	0	1	3
0	0	0	2	1	4	2	0	0	0	0	1	12 9	12 9
3	8	1	17	18	15	21	7	5	2	0	0	117	121
0	0	3	4	5	5	7	0	0	1 0	0	0	33	35
0	0	0	1	0	0	1	1	2	0	0	0	7	9
0	2 1	2	5 2	7 0	2	7 0	2	1 0	1 0	0	0	40 13	46 13
1	1	0	2	3	1	2	0	0	0	0	0	14 3	39 13
1	0 5	5	13	6	8	12	8	8	4	1	2	99	119
0	0	0	1 0	0	0	0	1 0	0	0	0	0	5 2	6 2
0	0	0	0	0	0	0	0	0	0	0	0	0	0
1 0	1 2	0	3	5 0	9	4	3	3	1	0	2	36 2	38
18	18	27	76	77	73	42	25	4	3	0	1	525	594
7	7	0	29 0	28	29	25 0	9	0	0	0	0	167 0	175
0	0	0	0	0	0	0	0	0	0	0	0	0	0
4 1	3 2	2	10 7	7 3	9	4 8	7 0	2 1	0 1	0	0	123 40	123 40
17	15	22	86	73	71	65	47	42	21	12	5	546	558
8	4	6	11 16	18 18	25 20	21 30	11 13	13 12	5 9	2 6	3	142 200	142 265
2	2	0	6	14	7	13	5	4	1 0	2	1 0	70 1	84
0	0	0	1 1	0	0	0	0	0	0	0	0	1	1
6	2	3	16	15	16	15	12	2	3	0	6	124 17	154 25
7	3	11	3 24	19	27	17	4	4	2	1	0	147	151
3 84	1 82	2 77	10 315	10 284	12 276	205	6 137	1 47	0 32	0	0 10	53 1990	55 2109
20	18	27	83	80	90	64	33	11	32	1	3	492	519
0	0	0	0	0	0	0	0	0	0	0	0	0	0
0	0	0	0	0	0	0	0	0	0	0	0	0	145
0	0	0	0	0	0	0	0	0	0	0	0	0	70 266
0	0	0	0	0	0	0	0	0	0	0	0	0	400
248	239	253	979	927	971	733	452	219	120	44	49	6617	8466

OFFENSE	SEX	10 & Under	11-12	13-14	15	16	17	Total <18	18	19	20	 21
Mundan	М	0	0	0	0	0	0	0	0	0	0	1
Murder	F M	0	0	0	0	0	0	0	0	0	0	0
Manslaughter by Negligence	F	0	0	0	0	0	0	0	0	0	0	0
Forcible Rape	M F	0	1 0	6 0	0	1 0	0	8 0	0	2	0	0
	М	1	1	1	1	1	2	7	2	8	5	2
Robbery	F M	0	0	0	0	3	0 2	8	3	0	0	0
Aggravated Assault	F	0	0	1	0	0	0	1	0	0	2	0
Other Assaults	M F	0	5 4	27 27	21 9	32 10	21 10	106 60	19 7	11	19	19 12
Other Assaults	M	0	0	9	5	18	18	50	11	14	12 9	9
Burglary	F	0	0	3	0	2	0	5	0	2	2	6
LarcenyTheft	M F	1	13 14	28 37	20 20	27 24	44 23	133 119	21 12	19 6	13 6	7
	М	0	0	6	5	8	5	24	10	7	2	7
Motor Vehicle Theft	F M	0	0 5	2	0	0	0	7	0	0	1	1
Arson	F	0	0	1	0	1	0	2	0	0	0	0
Forgony & Counterfeiting	М	0	0	0	0	0	0	0	1	1	0	0
Forgery & Counterfeiting	F M	0	0	0	3	0	0	0 4	4	0	1	0 6
Fraud	F	0	0	0	2	0	0	2	1	1	1	1
Embezzlement	M F	0	0	0 0	0	0	0 2	0 2	0	0	0 1	1 1
	М	1	1	0	1	1	2	6	1	4	5	1
Stolen Property-Buy, Possess, Receive	F M	0	0	0 6	0 5	3	0	0 25	3	3	0	3
Vandalism	F	0	0	3	3	3	1	10	0	0	1	1
Weapana carrying pagaggian eta	M F	0	0	4 1	3	7 0	6 0	20 1	6 0	6 0	6 0	8
Weapons-carrying, possession, etc	M	0	0	0	0	0	0	0	0	0	0	0
Prostitution & Commercialized Vice	F	0	0	0	0	0	0	0	0	0	0	0
Other Sex Offenses	M F	0	0	0	1 0	1 0	0	2	0	2	1 0	1 0
	М	0	0	7	12	19	31	69	63	35	26	37
Drug Abuse Violations	F M	0	0	1	0	0	0	8	16 0	6	3	4 0
Gambling	F	0	0	0	0	0	0	0	0	0	0	0
Offenses Against Family & Children	M F	0	0	0	0	0	0	0	35	18	14	8
Offenses Against Family & Children	M	0	0	0	1	0 5	6	12	8 15	18	0 14	23
Driving Under the Influence	F	0	0	0	0	0	0	0	4	3	6	7
Liquor Laws	M F	0	0	7 6	13 2	16 2	29 3	65 14	24 3	19 4	9	3
	М	0	0	0	0	0	0	0	0	0	0	0
Drunkeness	F M	0	0 2	0	0	0 8	0 12	30	0	7	0 6	7
Disorderly Conduct	F	0	0	2	2	3	1	8	1	0	0	0
Vagranov	M F	0	0	0	1	0	3	4 2	2	3 1	9	14
Vagrancy	M	0	1	1 16	34	30	38	119	85	109	129	3 112
All Other Offenses (except Traffic)	F	0	0	6	5	7	9	27	11	19	14	15
Suspicion	M F	0	0	0 0	0	0	0	0	0	0	0	0
-	М	0	0	22	35	34	54	145	0	0	0	0
Curfew and Loitering Law Violations	F M	0	3 17	18 55	15 76	21 76	13 42	70 266	0	0	0	0
Runaway	F	2	13	160	103	76 86	36	400	0	0	0	0
GRAND TOTAL		6	85	471	410	453	424	1849	383	343	328	329

22	23	24	25-29	30-34	35-39	40-44	45-49	50-54	55-59	60-64	over 64	Total >18	Grand Total
0	0	1	1 0	1	1 0	1 0	0	0	0	0	0	6 0	6 0
0	1	0	0	0	0	0	0	0	0	0	0	1	1
0	0	0	0	0	1	0 4	0	0	0	0	0	0 18	26
0	0	0	0	0	0	0	0	0	0	0	0	0	0
2	1 0	2	4 2	5 1	5 0	0	1 1	1 1	0	0	0	38 5	45 6
0	3	2	7	11	12	7	6	1	2	0	0	61 24	69 25
21	0 19	22	2 86	6 86	101	5 60	46	28	8	7	8	560	666
7 8	10 4	13 4	42 20	35 19	40 24	27 18	17 8	5 3	13 1	3	0	247 152	307 202
2	2	1	8	8	6	1	4	0	0	0	0	42	47
3 8	11 4	5 3	25 17	26 23	38 19	22 16	22 7	8	5 2	1 2	1 3	227 134	360 253
3	2	2	5	7	5	1	1	1	0	0	0	53	77
1	0	0	4	0	1	0	0	0	0	0	0	8 7	15 14
0	0	0	0	0	0	0	1	0	0	0	0	1	3
0	0	0	2	1	4	2	0	0	0	0	1	12 9	12 9
3	8	1	17	18	15	21	7	5	2	0	0	117	121
0	0	3	4	5	5	7	0	0	1 0	0	0	33	35
0	0	0	1	0	0	1	1	2	0	0	0	7	9
0	2 1	2	5 2	7 0	2	7 0	2	1 0	1 0	0	0	40 13	46 13
1	1	0	2	3	1	2	0	0	0	0	0	14 3	39 13
1	0 5	5	13	6	8	12	8	8	4	1	2	99	119
0	0	0	1 0	0	0	0	1 0	0	0	0	0	5 2	6 2
0	0	0	0	0	0	0	0	0	0	0	0	0	0
1 0	1 2	0	3	5 0	9	4	3	3	1	0	2	36 2	38
18	18	27	76	77	73	42	25	4	3	0	1	525	594
7	7	0	29 0	28	29	25 0	9	0	0	0	0	167 0	175
0	0	0	0	0	0	0	0	0	0	0	0	0	0
4 1	3 2	2	10 7	7 3	9	4 8	7 0	2 1	0 1	0	0	123 40	123 40
17	15	22	86	73	71	65	47	42	21	12	5	546	558
8	4	6	11 16	18 18	25 20	21 30	11 13	13 12	5 9	2 6	3	142 200	142 265
2	2	0	6	14	7	13	5	4	1 0	2	1 0	70 1	84
0	0	0	1 1	0	0	0	0	0	0	0	0	1	1
6	2	3	16	15	16	15	12	2	3	0	6	124 17	154 25
7	3	11	3 24	19	27	17	4	4	2	1	0	147	151
3 84	1 82	2 77	10 315	10 284	12 276	205	6 137	1 47	0 32	0	0 10	53 1990	55 2109
20	18	27	83	80	90	64	33	11	32	1	3	492	519
0	0	0	0	0	0	0	0	0	0	0	0	0	0
0	0	0	0	0	0	0	0	0	0	0	0	0	145
0	0	0	0	0	0	0	0	0	0	0	0	0	70 266
0	0	0	0	0	0	0	0	0	0	0	0	0	400
248	239	253	979	927	971	733	452	219	120	44	49	6617	8466

Humboldt Co SO Arrests By Offense and Age

OFFENSE	SEX	10 & Under	11-12	13-14	15	16	17	Total <18	18	19	20	21
Murder	M F	0	0	0	0 0	0	0 0	0	0	0	0	0
Muluel	M	0	0	0	0	0	0	0	0	0	0	0
Manslaughter by Negligence	F	0	0	0	0	0	0	0	0	0	0	0
Forcible Rape	M F	0	0	0	0	0	0	0	0	0	0	0
	М	0	0	0	0	0	0	0	0	0	0	0
Robbery	F M	0	0	0	0	0	0	0	0	0	0	0
Aggravated Assault	F	0	0	0	0	0	0	0	0	0	0	0
Other Assaults	M F	0	0	0	0	0	0	0	0	0	0	0
Office Assaults	M	0	0	0	0	0	0	0	0	0	0	0
Burglary	F	0	0	0	0	0	0	0	0	0	0	0
LarcenyTheft	M F	0	0	0	0	0	1 0	1 0	1	1 0	1 0	0
	М	0	0	0	0	0	0	0	0	0	0	0
Motor Vehicle Theft	F M	0	0	0	0	0	0	0	0	0	0	0
Arson	F	0	0	0	0	0	0	0	0	0	0	0
Forgery & Counterfeiting	M F	0	0	0	0	0	0	0	0	0	0	0
rorgery & Counterletting	M	0	0	0	0	0	0	0	0	0	0	1
Fraud	F	0	0	0	0	0	0	0	0	0	0	0
Embezzlement	M F	0	0	0	0	0	0	0	0	0	0	0
	М	0	0	0	0	1	1	2	0	0	0	0
Stolen Property-Buy, Possess, Receive	F M	0	0	0	0	0	0	0 2	0	0	0	0
Vandalism	F	0	0	0	0	0	0	0	0	0	0	0
Weapons-carrying, possession, etc	M F	0	0	0	1 0	0	0	1 0	0	0	0	1 0
weapons-carrying, possession, etc	M	0	0	0	0	0	0	0	0	0	0	0
Prostitution & Commercialized Vice	F	0	0	0	0	0	0	0	0	0	0	0
Other Sex Offenses	M F	0	0	0	0	0	0	0	1	0	0	0
	М	0	0	1	0	0	1	2	1	3	1	2
Drug Abuse Violations	F M	0	0	0	0	0	0	0	0	0	0	0
Gambling	F	0	0	0	0	0	0	0	0	0	0	0
Offenses Against Family & Children	M F	0	0	0	0	0	0	0	0	0	0	1 0
Offenses Against Family & Children	M	0	0	0	0	1	0	1	1	0	3	2
Driving Under the Influence	F	0	0	0	0	0	0	0	2	0	0	0
Liquor Laws	M F	0	0	0	0	0	2	2 7	2 1	2	2	0
	М	0	0	0	0	0	0	0	0	0	0	0
Drunkeness	F M	0	0	0	0	0	0	0	0	0	0	0
Disorderly Conduct	F	0	0	0	0	0	0	0	0	0	0	0
	М	0	0	0	0	0	0	0	0	0	0	0
Vagrancy	F M	0	0	0	0	0	0	3	0	0 5	0	0
All Other Offenses (except Traffic)	F	0	0	0	0	0	0	0	0	1	3	0
Suspicion	M F	0	0	0	0	0	0	0	0	0	0	0
	M	0	0	0	0	0	1	1	0	0	0	0
Curfew and Loitering Law Violations	F	0	0	0	0	0	1	1	0	0	0	0
Runaway	M F	0	0 0	0	1 2	1 0	2 1	4 3	0	0 0	0 0	0 0
GRAND TOTAL		0	1	6	5	5	15	32	9	14	12	9

Humboldt Co SO Arrests By Offense and Age

22	23	24	25-29	30-34	35-39	40-44	45-49	50-54	55-59	60-64	over 64	Total >18	Grand Total
0	0	0 0	0	0	0 0	0 0	0	0	0	0	0 0	0	0
0	0	0	0	0	0	0	0	0	0	0	0	0	0
0	0	0	0	0	0	0	0	0	0	0	0	0	0
0	0	0	0	0	0	0	0	0	0	0	0	0	0
0	0	0	0	0	0	0	0	0	0	0	0	0	0
0	0	0	0	0	0	0	0	0	0	0	0	0	0
0	0	0	0	0	0	0	0	0	0	0	0	0	0
0	0	0	2 0	0	0	0	0	0	0	0	0	2	2
0	0	0	0	1	0	0	0	0	1	0	0	2	2
0	0	0	0	0	0	0	0	0	0	0	0	0 5	0
0	0	0	0	0	0	0	0	0	0	0	0	0	0
0	0	0	0	2	1	0	0	0	0	0	1	4	4
0	0	0	0	0	0	0	0	0	0	0	0	0	0
0	0	0	0	0	0	0	0	0	0	0	0	0	0
0	0	0	0	1	0	0	0	0	0	0	0	1 0	1 0
0	0	0	0	0	0	0	0	0	0	0	0	1 2	1 2
0	0	0	0	0	0	0	0	0	0	0	0	0	0
0	0	0	0	0	0	0	0	0	0	0	0	0	3
0	0	0	0	0	0	0	0	0	0	0	0	0	0
0	0	0	0	1	0	0	0	0	0	0	0	1	3
0	0	0	1	1	0	0	0	0	0	0	0	3	0 4
0	0	0	0	0	0	0	0	0	0	0	0	0	0
0	0 0	0	0	0	0	0	0	0	0	0	0	0	0
0	0	0	0	0	0	0	0	0	0	0	0	1	1
0	0 2	0	0	0	0	2	0	0	0	0	0	11	13
0	0	0	0	1	1	0	0	0	0	0	0	2	4
0	0	0	0	0	0	0	0	0	0	0	0	0	0
0	1	0	0	3	5	1	1	0	0	0	0	12	12
2	0	0	7	1 11	1 14	9	7	0	0	0	0	2 66	67
0	1	0	3	2	9	5	3	2	0	0	0	27	27
1 0	0	0	0	0	0	0	0	0	0	0	0	7 4	9
0	0	0	0	0	0	0	1	0	0	0	0	1	1
0	0	0	0	0	1	0	0	0	0	0	0	1	1
0	0	0	0	0	0	0	1 0	0	0	0	0	1 0	1 0
0	0	0	0	0	0	0	0	0	0	0	0	0	0
2	0	0	0	3	0	0 5	0	0	0 2	0	0	0 37	40
0	1	0	0	0	1	0	1	0	0	0	0	7	7
0	0	0	0	0	0	0	0	0	0	0	0	0	0
0	0	0	0	0	0	0	0	0	0	0	0	0	1
0	0	0	0	0	0	0	0	0	0	0	0	0	1 4
0	0	0	0	0	0	0	0	0	0	0	0	0	3
6	7	7	18	29	39	22	19	5	4	1	1	202	234

Lander Co SO Arrests By Offense and Age

OFFENSE	SEX	10 & Under	11-12	13-14	15	16	17	Total <18	18	19	20	21
Murder	M F	0	0	0	0	0	0	0	0	0	0	0
	M	0	0	0	0	0	0	0	0	0	0	0
Manslaughter by Negligence	F M	0	0	0	0	0	0	0	0	0	0	0
Forcible Rape	F	0	0	0	0	0	0	0	0	0	0	0
Robbery	M F	0	0	0	0	0	1 0	1 0	0	0	1 0	0
Robbery	M	0	0	0	1	0	0	1	0	0	1	0
Aggravated Assault	F	0	0	0	0	0	0	0	0	0	0	0
Other Assaults	M F	0	0	0 0	1 0	1 0	0	2	0 1	0	1 0	0
Durales	М	0	0	0	0	0	0	0	0	0	0	0
Burglary	F M	0	0	0	0	0	0	1	0	0	0	0
LarcenyTheft	F	0	0	0	0	1	1	2	0	0	0	0
Motor Vehicle Theft	M F	0	0	0	0	0	0	0	1 0	0	0	0
	М	0	0	0	0	1	0	1	0	0	0	0
Arson	F M	0	0	0	0	0	0	0	0	0	0	0
Forgery & Counterfeiting	F	0	0	0	0	0	0	0	0	0	0	0
Fraud	М	0	0	0	0	0	0	0	0	0	0	0
Fraud	F M	0	0	0	0	0	0	1	0	0	0	0
Embezzlement	F	0	0	0	0	0	0	0	0	0	0	0
Stolen Property-Buy, Possess, Receive	M F	0	0	0	0	0	0	0	2	0	0	0
	М	0	0	2	0	0	0	2	0	0	0	1
Vandalism	F M	0	0	0	0	0	0	0	0	0	0	0
Weapons-carrying, possession, etc	F	0	0	0	0	0	0	0	0	0	0	0
Prostitution & Commercialized Vice	M F	0	0	0	0	0	0	0	0	0	0	0
1 TOSTITUTION & COMMERCIAIZED VICE	M	0	0	0	0	0	0	0	0	0	0	0
Other Sex Offenses	F	0	0	0	0	0	0	0	0	0	0	0
Drug Abuse Violations	M F	0	0 0	0	0	0	0	0 0	3 0	2	0	3 0
	M	0	0	0	0	0	0	0	0	0	0	0
Gambling	F M	0	0	0	0	0	0	0	0	0	0	0
Offenses Against Family & Children	F	0	0	0	0	0	0	0	0	0	0	0
Driving Under the Influence	M F	0	0	0	0	0	1 0	1 0	1 2	2	1 0	1 0
Briving Grider the minderioe	M	0	0	0	2	2	5	9	9	6	1	0
Liquor Laws	F M	0	0	0	0	3	1 0	0	0	0	0	0
Drunkeness	F	0	0	0	0	0	0	0	0	0	0	0
Discordants Conduct	М	0	0	0	0	0	0	0	0	0	0	1
Disorderly Conduct	F M	0	0	0	0	0	0	0	0	0	0	0
Vagrancy	F	0	0	0	0	0	0	0	0	0	0	0
All Other Offenses (except Traffic)	M F	0	0	0	0	0	2	2	3	2 1	2	2 2
	М	0	0	0	0	0	0	0	0	0	0	0
Suspicion	F M	0	0	0	0	0	0	0	0	0	0	0
Curfew and Loitering Law Violations	F	0	0	0	0	1	0	1	0	0	0	0
Runaway	M F	0	0	0	0	0 2	0	0	0	0	0	0
ranaway	- 1	U	0	-	U	12	15	35	23	16	U	11

Lander Co SO Arrests By Offense and Age

22	23	24	25-29	30-34	35-39	40-44	45-49	50-54	55-59	60-64	over 64	Total >18	Grand Total
0 0	0	0	0	0	0	0	0	0	0	0	0	0	0
0	0	0	0	0	0	0	0	0	0	0	0	0	0
0	0	0	0	0	0	0	0	0	0	0	0	0	1
0	0	0	0	0	0	0	0	0	0	0	0	0	0 2
0	0	0	0	0	0	0	0	0	0	0	0	0	0
0	0	0	0	0	1 0	1 0	0	0	0	0	0	3 0	4 0
0	3 0	2	4 2	1 0	2 1	2	0	1 0	1 0	0	0	17 4	19 4
0	0	0	0	0	0	0	0	0	0	0	0	0	0
0	0	0	0	0	0	2	0	0	0	0	0	0	7
0	0	0	0	0	0	0	0	0	0	0	0	0	2
0	0	0	0	0	0	0	0	0	0	0	0	1 0	1 0
0	0	0	0	0	0	0	0	0	0	0	0	0	1 0
0	0	0	0	0	0	0	0	0	0	0	0	0	0
0	0	0	0	0	0	0	0	0	0	0	0	0	0
0	0	0	0	0	0	0	0	0	0	0	0	0	0
0	0	0	0	0	0	0	0	0	0	0	0	0	0
0	0	0	0	0	0	0	0	0	0	0	0	2	2
0	0	0	0	0	0	0	0	0	0	0	0	1	3
0	0	0	0	0	0	0	0	0	1	0	0	1	1
0	0	0	0	0	0	0	0	0	0	0	0	0	0
0	0	0	0	0	0	0	0	0	0	0	0	0	0
1 0	0	0	0	0	0	0	0	0	0	0	0	1 0	1 0
0	0	0	3	3	0	0	2	1 0	0	0	0	17 0	17 0
0	0	0	0	0	0	0	0	0	0	0	0	0	0
0	0	0	0	0	1	0	0	0	0	0	0	0	2
0	0	0	0	0	0	0	0	0	0	0	0	0	0
1 0	0 0	1 0	4 0	2	4 0	3 0	2 1	1 0	0	0 1	0 0	23 4	24 4
0	0	0	0	1 0	2	0	0	1 0	0	0	0	20 3	29 7
0	0	0	0	0	0	0	0	0	0	0	0	0	0
0	0	0	0	0	0	1 0	0	0	0	0	0	1	1
0	0	0	0	0	0	0	0	0	0	0	0	0	0
0	0 0	0	0	0	0	0 0	0	0	0	0	0 0	0 0	0
1 0	7 1	0	6	8 1	4 2	3 1	0 2	0	0	0	1 0	39 12	41 13
0	0	0	0	0	0	0	0	0	0	0	0	0	0
0	0	0	0	0	0	0	0	0	0	0	0	0	0
0	0	0	0	0	0	0	0	0	0	0	0	0	1
0 0	0 0	0 0	0	0 0	0 0	0 0	0 0	0	0	0 0	0 0	0 0	0 3
3	11	3	20	16	17	13	8	4	2	1	1	158	193

Las Vegas Metro PD Arrests By Offense and Age

OFFENSE	SEX	10 & Under	11-12	13-14	15	16	17	Total <18	18	19	20	21
Murder	M F	0	0	0	0	2	3 1	5 1	5 1	3	6 0	6 0
Muldel	M	0	0	0	0	0	0	0	0	0	0	0
Manslaughter by Negligence	F	0	0	0	0	0	0	0	0	0	0	0
Forcible Rape	M F	0	0	1	1 0	2	5 0	9	5 0	4 0	7 0	4 0
·	М	0	4	14	28	46	49	141	52	50	32	28
Robbery	F M	0	7	1 17	5 17	13	20	11 74	3 18	6 20	20	12 25
Aggravated Assault	F	0	0	2	3	5	8	18	4	3	8	4
Other Assaults	M F	13	56	143	135	161	211	719 346	173	195	253	291
Other Assaults	M	1	21 33	78 92	89 76	68 82	89 82	366	69 92	109 107	92	91 92
Burglary	F	0	5	25	17	13	14	74	23	33	36	31
LarcenyTheft	M F	11 4	126 109	310 214	205 164	170 158	246 148	1068 797	147 97	171 85	177 72	148 68
Larceny men	M	0	7	59	79	87	91	323	73	71	63	58
Motor Vehicle Theft	F	0	0	10	12	13	6	41	15	14	10	18
Arson	M F	0	2 0	1	0	1 0	1 0	5 0	0	0	0	0
Alson	M	0	0	0	1	0	1	2	6	6	4	5
Forgery & Counterfeiting	F	0	0	0	0	0	1	1	4	6	2	6
Fraud	M F	0	1 0	5 4	11 0	9	16 4	42 9	15 4	22 10	17 18	25 22
Traud	M	0	0	0	0	5	9	14	6	4	4	11
Embezzlement	F	0	0	0	0	0	10	10	6	11	7	4
Stolen Property-Buy, Possess, Receive	M F	0	3	9	11 0	12 1	18 1	53 2	26 6	39 8	43 5	41 8
Ctoletti Topetty-Buy, i 033c33, receive	M	4	36	59	67	54	52	272	25	27	18	24
Vandalism	F	0	5	9	3	1	2	20	3	2	2	2
Weapons-carrying, possession, etc	M F	0	2 1	17 1	16 2	25 1	27 1	87 6	51 2	53 2	43 4	64 4
vecaponio carrying, poddeddion, etc	M	0	0	0	0	3	4	7	2	13	11	15
Prostitution & Commercialized Vice	F	0	0	7	9	14	31	61	87	137	130	123
Other Sex Offenses	M F	3	14 0	20 5	4	4 0	11 3	56 9	12 1	22 0	22 5	27 2
outer dex offendes	M	0	0	34	48	60	124	266	170	175	171	178
Drug Abuse Violations	F	0	3	12	9	11	23	58	40	36	41	39
Gambling	M F	0	0	0	0	0	0	0	0	0	0	0
Carribining	M	3	0	0	0	0	0	3	3	3	9	4
Offenses Against Family & Children	F	2	1	0	0	0	0	3	1	3	5	8
Driving Under the Influence	M F	0	1 0	0	1 0	3	10 5	15 5	33 7	54 10	57 5	84 17
Enving Grider the minderice	M	0	4	38	93	135	263	533	218	278	228	138
Liquor Laws	F	0	1	25	51	52	74	203	38	38	44	24
Drunkeness	M F	0	0	0	0	0	0	0	0	0	0	0
<u> </u>	M	0	6	12	21	13	15	67	21	43	37	58
Disorderly Conduct	F	0	1	6	4	6	5	22	4	3	3	5
Vagrancy	M F	0	1 0	0	2	0	3	6 0	5 4	13 1	11 3	15 1
	M	1	22	114	130	144	281	692	508	804	749	853
All Other Offenses (except Traffic)	F	0	6	37	44	59	73	219	121	220	278	247
Suspicion	M F	0	0	0	0	0	0	0	0	0	0	0
·	M	2	39	260	323	529	846	1999	0	0	0	0
Curfew and Loitering Law Violations	F	0	19	142	193	272	283	909	0	0	0	0
Runaway	M F	0	0 0	0 0	0 0	0	0	0	0	0 0	0 0	0 0
GRAND TOTAL		46	536	1783	1874	2236	3174	9649	2206	2914	2846	2930
CIVILE TOTAL		70	000	1700	1017	2200	0117	JU-3	2200	2017	2070	2000

Las Vegas Metro PD Arrests By Offense and Age

											over	Total >18	Grand Total
22	23	24	25-29	30-34	35-39	40-44	45-49	50-54	55-59	60-64	64		
1	4	3	10	11	9	7	5	0	2	1	2	75	80
0	0	0	1 2	0	0	0	0	0	0	1	0	7	8
0	0	0	0	0	0	0	1	0	0	0	0	1	1
3	4	9	28	20	26	13	9	5	4	1	1	143	152
0	0	0	0	0	0	0	0	0	0	0	0	0	0
35	21	26	100	81	90	64	33	7	4	2	0	625	766
8	7	11	9	15	10	9	3	0	0	0	0	97	108
18	14	16	66	62	66	51	24	19	7	5	4	435	509
4	6	6	17	14	8	14	10	4	3	1	1	107	125
284	302	267	1366	1278	1395	1001	642	321	142	75	76	8061	8780
89 79	92 70	84 57	383 290	418 304	403 279	309 241	170 136	84 48	43 20	17 8	13	2466 1916	2812 2282
23	27	31	138	106	90	84	34	15	8	3	0	682	756
145	116	108	479	516	633	556	384	206	70	38	32	3926	4994
63	66	59	234	263	201	207	109	78	33	18	11	1664	2461
34	46	33	162	139	111	66	36	18	3	2	1	916	1239
13	10	4	47	41	24	4	8	3	1	0	0	212	253
0	0	0	0	0	0	0	0	0	0	0	0	0	5
0	0	0	0	0	0	0	0	0	0	0	0	0	0
6	7	5	33	18	32	9	10	2	5	0	0	148	150
4	4	2	19	15	10	6	3	2	0	0	0	83	1040
25 22	34 19	32 21	140 85	173 74	160 65	134 80	87 35	53 36	35 11	19 9	27 4	998 515	1040 524
8	2	6	14	12	9	13	8	2	1	0	0	100	114
3	2	1	12	6	12	1	1	1	1	3	2	73	83
27	29	25	113	105	72	60	27	20	12	3	2	644	697
10	8	4	35	37	26	9	6	4	0	0	0	166	168
26	17	15	47	60	39	54	14	10	3	1	2	382	654
2	5	0	12	14	11	6	6	1	0	0	1	67	87
44	53	33	141	117	82	68	57	31	15	10	9	871	958
3	1	1	9	16	6	9	3	1	4	0	0	65	71 674
14 183	21 152	17 147	122 479	116 533	123 553	98 353	48 156	26 44	17 17	11 1	13 1	667 3096	3157
22	23	17	115	140	142	145	120	80	32	22	30	971	1027
3	1	5	12	13	18	7	8	2	0	1	0	78	87
165	148	151	565	516	461	363	220	80	30	11	7	3411	3677
36	41	32	125	141	123	88	50	21	4	1	0	818	876
0	0	0	0	0	0	0	0	0	0	0	0	0	0
0	0	0	0	0	0	0	0	0	0	0	0	0	0
5	8	3	22	32	26	20	12	8	3	2	1	161	164
7	4	3	21	15	14	11	2	2	2	0	0	98	101
99 21	105 20	110 17	470 82	453 86	403 105	357 116	266 60	191 22	85 11	52 15	41 9	2860 603	2875 608
72	48	54	269	287	392	462	361	199	108	58	38	3210	3743
10	1	6	34	46	76	59	31	33	4	5	4	453	656
0	0	0	0	0	0	0	0	0	0	0	0	0	0
0	0	0	0	0	0	0	0	0	0	0	0	0	0
44	42	58	205	184	158	198	149	86	26	19	19	1347	1414
6	2	5	41	37	44	30	26	15	5	1	2	229	251
14	13	11	62	113	217	281	245	149	123	49	67	1388	1394
5 809	799	747	15 3445	12 4057	39 4851	33 4673	6 2865	16 1476	9 664	6 352	235	156 27887	156 28579
264	799 228	747 254	1035	1149	1257	943	2865 471	201	83	352 40	235 18	6809	7028
0	0	0	0	0	0	943	0	0	0	0	0	0009	0
0	0	0	0	0	0	0	0	0	0	0	0	0	0
0	0	0	0	0	0	0	0	0	0	0	0	0	1999
0	0	0	0	0	0	0	0	0	0	0	0	0	909
0	0	0	0	0	0	0	0	0	0	0	0	0	0
0	0	0	0	0	0	0	0	0	0	0	0	0	0
2758	2624	2500	11111	11848	12872	11312	6958	3622	1650	863	677	79691	89340
2,00	-047	_000		. 1070	12012	11012	5550	JULL	.000	000	0//	7 000 1	00070

Lincoln Co SO Arrests By Offense and Age

OFFENSE	SEX	10 & Under	11-12	13-14	15	16	17	Total <18	18	19	20	21
Mundon	М	0	0	0	0	0	0	0	0	0	0	0
Murder	F M	0	0	0	0	0	0	0	0	0	0	0
Manslaughter by Negligence	F	0	0	0	0	0	0	0	0	0	0	0
Forcible Rape	M F	0	0 0	0	0	0 0	0	0 0	0	0	0	0
	M	0	0	0	0	0	0	0	0	0	0	0
Robbery	F M	0	0	0	0	0	0	0	0	0	0	0
Aggravated Assault	F	0	0	0	0	0	0	0	0	0	0	0
Other Assaults	M F	0	0	0	1	0	0	1 1	0	0	0	0
	М	0	0	0	0	0	1	1	0	0	0	1
Burglary	F M	0	0	0	0	0	0	1	0	0	0	0
LarcenyTheft	F	0	0	0	0	0	0	0	0	0	0	0
Motor Vehicle Theft	M F	0	0	0	0	0	0	0	2	0	0	0
Words vehicle Their	M	0	0	0	0	0	0	0	0	0	0	0
Arson	F M	0	0	0	0	0	0	0	0	0	0	0
Forgery & Counterfeiting	F	0	0	0	0	0	0	0	0	0	0	0
Fraud	M F	0	0	0	0	0	0	0	0	0	0	0
Fraud	M	0	0	0	0	0	0	0	0	0	0	0
Embezzlement	F	0	0	0	0	0	0	0	0	0	0	0
Stolen Property-Buy, Possess, Receive	M F	0	0	0	0	0	0	0	0	0	0	0
Van dellen	М	0	2	0	0	0	0	2	0	0	0	0
Vandalism	F M	0	0	0	0	0	0	0	0	0	0	0
Weapons-carrying, possession, etc	F	0	0	0	0	0	0	0	0	0	0	0
Prostitution & Commercialized Vice	M F	0	0	0	0	0 0	0	0 0	0	0	0	0
	М	0	0	0	0	0	0	0	0	0	0	0
Other Sex Offenses	F M	0	0	0	0	0	0	0	0	0	0	0
Drug Abuse Violations	F	0	0	0	0	0	0	0	0	0	0	0
Gambling	M F	0	0	0	0	0	0	0	0	0	0	0
	М	0	0	0	0	0	0	0	0	0	0	0
Offenses Against Family & Children	F M	0 2	0	0	0	0	0	0 2	0	0	0	0
Driving Under the Influence	F	0	0	0	0	0	0	0	0	0	0	0
Liquor Laws	M F	0	0	0	0	0	0	0	0	2	0	0
	М	0	0	0	0	0	0	0	0	0	0	0
Drunkeness	F M	1 0	0	0	0	0	0	0	0	0	0	0
Disorderly Conduct	F	0	0	0	0	0	0	0	0	0	0	0
Vagrancy	M F	0	0	0	0	0	0	0	0	0	0	0
	M	1	0	0	0	0	0	1	0	0	1	2
All Other Offenses (except Traffic)	F M	0	0	0	0	0	0	0	1 0	0	0	0
Suspicion	F	0	0	0	0	0	0	0	0	0	0	0
	М	0	0	0	0	0	0	0	0	0	0	0
Curfew and Loitering Law Violations	F M	0	0	0	0	1	0	0 1	0	0	0	0
Runaway	F	0	0	0	0	0	1	1	0	0	0	0
GRAND TOTAL		6	2	0	1	1	3	13	4	4	1	4

Lincoln Co SO Arrests By Offense and Age

22	23	24	25-29	30-34	35-39	40-44	45-49	50-54	55-59	60-64	over 64	Total >18	Grand Total
0 0	0	0	0	0	0	0	0	0	0	0	0	0	0
0	0	0	0	0	0	0	0	0	0	0	0	0	0
0	0	0	0	0	0	0	0	0	0	0	0	0	0
0	0	0	0	0	0	0	0	0	0	0	0	0	0
0	0	0	0	0	0	0	0	0	0	0	0	0	0
0	0	0	0	1	1	0	0	0	1 0	0	0	5 0	5
1 0	0	0	0	0	0	1 1	0	0	1 0	0	0	3 1	4 2
0	0	0	0	0	0	0	0	0	0	0	0	1	2
0	0	0	0	0	0	0	0	0	0	0	0	0	1
0	0	0	0	0	0	0	0	0	0	0	0	0	0
0	0	0	0	1 0	1 0	0	0	0	0	0	0	0	4 0
0	0	0	0	0	0	0	0	0	0	0	0	0	0
0	0	0	0	1	0	0	0	0	0	0	0	1	1
0	0	0	0	0	0	0	0	0	0	0	0	0	0
0	0	0	0	0	0	0	0	0	1 0	0	0	1 0	1 0
0	0	0	0	0	0	0	0	0	0	0	0	0	0
0	0	0	0	0	0	0	0	0	0	0	0	0	0
0	0	0	0	0	0	0	0	0	0	0	0	0	2
0	0	0	0	0	0	0	0	0	0	0	0	0	0
0	0	0	0	0	0	0	0	0	0	0	0	0	0
0	0	0	0	0	0	0	0	0	0	0	0	0	0
0	0	0	0	0	0	0	0	0	0	0	0	0	0
1 0	0	1 0	1 2	0	0	2	0	1 0	0	0	0	8 2	9 2
0	0	0	0	0	0	0	0	0	0	0	0	0	0
0	0	0	0	0	0	0	0	0	0	0	0	0	0
0	0	0	0	0	0	0	0	0	0	0	0	0	0
0 1	0 0	0	3 0	0	0	1 0	1 0	1 0	3	0	1 0	10 1	12 1
0	1	0	0	0	0	0	0	0	0	0	0	3 0	3 0
0	0	0	1	0	0	0	0	0	0	0	0	1	1
0	0	0	0	0	0	0	0	0	0	0	0	0	0
0	0	0	0	0	0	0	0	0	0	0	0	0	0
0	0 0	0	0	0	0	0	0	0	0	0	0	0 0	0
1 0	2	1 0	4 2	4	4	6 0	4 0	2	0	0	0	31 7	32 7
0	0	0	0	0	0	0	0	0	0	0	0	0	0
0	0	0	0	0	0	0	0	0	0	0	0	0	0
0	0	0	0	0	0	0	0	0	0	0	0	0	0
0 0	0 0	0 0	0	0 0	0 0	0 0	0 0	0	0	0 0	0 0	0 0	1
4	3	2	13	10	7	11	5	4	6	0	1	79	92

Lovelock PD Arrests By Offense and Age

OFFENSE	SEX	10 & Under	11-12	13-14	15	16	17	Total <18	18	19	20	21
	М	0	0	0	0	0	0	0	0	0	0	0
Murder	F M	0	0	0	0	0	0	0	0	0	0	0
Manslaughter by Negligence	F	0	0	0	0	0	0	0	0	0	0	0
Foreible Bane	M F	0	0	0	0	0	0	0	0	0	0	0
Forcible Rape	M	0	0	0	0	0	0	0	0	0	0	0
Robbery	F	0	0	0	0	0	0	0	0	0	0	0
Aggravated Assault	M F	4 0	1 0	0	0	1 0	0	6	0	0 1	3	0
7.99. avatou 7.000a.t	М	0	0	0	0	0	0	0	0	0	0	0
Other Assaults	F M	0	0	0 5	2	0	0	9	0	0	0	0
Burglary	F	0	0	0	0	0	0	0	0	0	0	0
	М	2	0	0	0	0	0	2	0	0	1	0
LarcenyTheft	F M	0	3	0	0	0	0	5 1	0	0	0	0
Motor Vehicle Theft	F	0	0	0	0	0	1	1	0	0	0	0
Arnon	М	0	0	0	0	0	0	0	0	0	0	0
Arson	F M	0	0	0	0	0	0	0	0	0	0	0
Forgery & Counterfeiting	F	0	0	0	0	0	0	0	0	0	0	0
Fraud	M F	0	0	0	0	0	0	0	0	0	0	0
11000	M	0	0	0	0	0	0	0	0	0	0	0
Embezzlement	F M	0	0	0	0	0	0	0	0	0	0	0
Stolen Property-Buy, Possess, Receive	F	0	0	0	0	0 0	0	0	0	0	0	0
	М	0	0	1	0	0	1	2	0	1	0	0
Vandalism	F M	0	0	0	0	0	0	0	0	0	0	0
Weapons-carrying, possession, etc	F	0	0	0	0	0	0	0	0	0	0	0
	M	0	0	0	0	0	0	0	0	0	0	0
Prostitution & Commercialized Vice	F M	0	0	0	0	0	0	0	0	0	0	0
Other Sex Offenses	F	0	0	0	0	0	0	0	0	0	0	0
Drug Abusa Violations	M F	0	0	0	0	0	0	0	0	0	0	0
Drug Abuse Violations	M	0	0	0	0	0	0	0	0	0	0	0
Gambling	F	0	0	0	0	0	0	0	0	0	0	0
Offenses Against Family & Children	M F	0	0	0	0	0	0	0	0	0	0	0
eneriodo riganisti armiy a ermaren	M	0	0	0	0	0	0	0	0	1	0	1
Driving Under the Influence	F	0	0	0	0	0	0	30	0	0	0	0
Liquor Laws	M F	0	0	7 1	5 1	8 2	10 0	30 4	6 2	4 0	4 2	0
	М	0	0	0	0	0	0	0	0	0	0	0
Drunkeness	F M	0	0	0	0	0	0	0	0	0	0	0
Disorderly Conduct	F	0	0	0	0	0	0	0	0	0	0	0
No management	М	0	0	0	0	0	0	0	0	0	0	0
Vagrancy	F M	0	0	0	0	0	0	0 2	0	0	0	0
All Other Offenses (except Traffic)	F	0	0	2	0	0	0	2	0	1	0	0
Suspicion	M F	0	0	0	0	0	0	0	0	0	0	0
Suspicion	M	0	0	0	0	0	0	0	0	0	0	0
Curfew and Loitering Law Violations	F	0	0	0	0	0	0	0	0	0	0	0
-	M F	0	0	1 0	1 0	1 1	0	3 2	0 0	0	0	0
Runaway	r	U		U					0		U	

Lovelock PD Arrests By Offense and Age

22	23	24	25-29	30-34	35-39	40-44	45-49	50-54	55-59	60-64	over 64	Total >18	Grand Total
0 0	0	0	0	0	0	0	0	0	0	0	0	0	0
0	0	0	0	0	0	0	0	0	0	0	0	0	0
0	0	0	0	0	0	0	0	0	0	0	0	0	0
0	0	0	0	0	0	0	0	0	0	0	0	0	0
0	0	0	0	0	0	0	0	0	0	0	0	0	0
0	0	0	2 0	1	2 1	0 2	2	1 0	0	0	0	11 4	17 4
0	0	0	0	0	0	0	0	0	0	0	0	0	0
0	0	0	0	0	0	0	0	0	0	0	0	0	9
0	0	0	0	0	0	0	0	0	0	0	0	1	3
0	0	0	0	0	0	0	0	0	0	0	0	0	5
0	0 1	0	1 0	0	1 0	0	0	0	0	0	0	1	4 2
0	0	0	0	0	0	0	0	0	0	0	0	0	0
0	0	0	0	0	0	0	0	0	0	0	0	0	0
0	0	0	0	0	0	0	0	0	0	0	0	0	0
0	0	0	0	0	0	0	0	0	0	0	0	0	0
0	0	0	0	0	0	0	0	0	0	0	0	0	0
0	0	0	0	0	0	0	0	0	0	0	0	0	0
0	0	0	0	0	0	0	0	0	0	0	0	1	3
0	0	0	0	0	0	0	0	0	0	0	0	0	0
0	0	0	0	0	0	0	0	0	0	0	0	0	0
0	0	0	0	0	0	0	0	0	0	0	0	0	0
0	0	0	0	0	0	0	0	1 0	0	0	0	1 0	1
0	0	0	0	0	0	0	0	0	0	0	0	0	0
0	0	0	0	0	0	0	0	0	0	0	0	0	0
0	0	0	0	0	0	0	0	0	0	0	0	0	0
0	0	0	0	0	0	0	0	0	0	0	0	0	0
1 0	1 0	0	3 0	2 1	2	2 1	1 0	2	2	0	0 0	18 5	18 5
0	0	0	0	0	0	0	0	0	0	0	0	14 4	44 8
0	0	0	0	0	0	0	0	0	0	0	0	0	0
0	0	0	0	0	1	0	0	0	0	0	0	3	3
0	0	0	0	0	0	0	0	0	0	0	0	0	0
0	0	0	0	0	0	1 0	0	0	0	0	0	0	1 0
0	0	0	3	0 0	1 1	1 0	2	1 0	0	0 0	0	11 3	13 5
0	0	0	0	0	0	0	0	0	0	0	0	0	0
0	0	0	0	0	0	0	0	0	0	0	0	0	0
0	0	0	0	0	0	0	0	0	0	0	0	0	0 3
0	0 0	0	0	0	0	0	0	0	0	0	0	0	2
1	3	0	12	4	10	8	5	6	3	0	0	83	152

Lyon Co SO Arrests By Offense and Age

OFFENSE		10 & Under			15	16	17	Total <18	18	19	20	21
Murder	M F	0	0	0	0	0	0	0	0	0	0	
	М	0	0	0	0	0	0	0	0	0	0	0
Manslaughter by Negligence	F M	0	0	0	0	0	0	0	0	0	0	0
Forcible Rape	F	0	0	0	0	0	0	0	0	0	0	0
Robbery	M F	0	0	0	0	0	0	0	0	0	0	0
reasony	M	0	0	0	0	0	0	0	1	0	0	2
Aggravated Assault	F M	0	0	0	0	0	0	0	0	0	0	0
Other Assaults	F	0	0	0	0	0	0	0	0	0	0	0
Burglary	M F	0	0	0	0	0	0	0	2 0	0	0	
Burgiary	M	0	0	0	0	0	0	0	0	1	1	0
LarcenyTheft	F	0	0	0	0	0	0	0	0	0	0	
Motor Vehicle Theft	M F	0	0	0	0	0	0	0	0	1 0	1	0
	M	0	0	0	0	0	0	0	0	0	0	
Arson	F M	0	0	0	0	0	0	0	0	0	0	0
Forgery & Counterfeiting	F	0	0	0	0	0	0	0	0	0	0	
Fraud	M F	0	0	0	0	0	0	0	0	0	0	0
	M	0	0	0	0	0	0	0	0	0	0	
Embezzlement	F M	0	0	0	0	0	0	0	0	0	0	0
Stolen Property-Buy, Possess, Receive	F	0	0	0	0	0	0	0	0	0	0	0
	M	0	0	0	0	0	0	0	0	0	0	-
Vandalism	F M	0	0	0	0	0	0	0	0	0	0	0
Weapons-carrying, possession, etc	F	0	0	0	0	0	0	0	0	0	0	0
Prostitution & Commercialized Vice	M F	0	0	0	0	0	0	0	0	0	0	0
1 rostitution a commercialized vice	M	0	0	0	0	0	0	0	0	1	0	
Other Sex Offenses	F	0	0	0	0	0	0	0	0	0 7	0	0
Drug Abuse Violations	M F	0	0	0	0	0	0	0	4 2	2	3 0	
Openhiller	М	0	0	0	0	0	0	0	0	0	0	0
Gambling	F M	0	0	0	0	0	0	0	0	0	2	
Offenses Against Family & Children	F	0	0	0	0	0	0	0	0	2	1	0
Driving Under the Influence	M F	0	0	0	0	0	0	0	2	2	8	
-	М	0	0	0	0	0	0	0	4	0	3	
Liquor Laws	F M	0	0	0	0	0	0	0	0	0	0	
Drunkeness	F	0	0	0	0	0	0	0	0	0	0	
Dispersion Conduct	М	0	0	0	0	0	0	0	0	0	1	0
Disorderly Conduct	F M	0	0	0	0	0	0	0	0	0	0	
Vagrancy	F	0	0	0	0	0	0	0	0	0	0	_
All Other Offenses (except Traffic)	M F	0	0	0	0	0	0	0	14 5	30 5	15 7	31 3
	М	0	0	0	0	0	0	0	0	0	0	0
Suspicion	F M	0	0	0	0	0	0	0	0	0	0	
Curfew and Loitering Law Violations	F	0	0	0	0	0	0	0	0	0	0	-
Runaway	M F	0	0	0	0	0	0	0	0	0	0	
Runaway	г	U	U	U	U	U	U	0	U	U	0	0
		0	0	0	0	0	0	0	40	54	43	55

Lyon Co SO Arrests By Offense and Age

22	23	24	25-29	30-34	35-39	40-44	45-49	50-54	55-59	60-64	over 64	Total >18	Grand Total
0	0	0	0	0	0	0	0	0	0	0	0	0	0
0	0	0	0	0	0	0	0	0	0	0	0	0	0
0	0	0	0	0	0	0	0	0	0	0	0	0	0
0	0	0 2	0	0	0	0	0	0	0	0	0	0 2	2
1	0	0	0	0	0	0	0	0	0	0	0	0 15	0 15
0	0	0	0	1	0	0	1 0	0	0	0	0	2 9	<u>2</u> 9
0	0	0	0	0	0	0	0	0	0	0	0	0	0
0	1	0 0	1 0	0	1 0	0	0	2 0	2 0	0	0	10 0	10
1	0	0	1 1	1 0	2 1	0	0	0	0	0	0	7 2	7 2
0	0	0	1 0	0	0	0	0	0	0	0	0	3	3
0	0	0	0	0	0	0	0	0	1	0	0	1	1
0	0	0	1	0	0	0	0	0	0	0	0	0 1	1
0	0	0	0	0	0	0	0	0	0	0	0	0	0
0	0	0	0	0	0	0	0	0	0	0	0	0	0
0	0	0	0	0	0	0	0	0	0	0	0	0	0
1 0	0	0 0	0 0	1 0	0	0 1	0	0	0	0 0	0	3 1	3
0	0	0 0	0	1 0	0	0	0 1	0	0	0	0	1 1	1
0	0	0	0	1	1	1	1	0	0	0	0	4	4
0	0	0	0	0	0	0	0	0	0	0	0	0	0
0	0	0	0	0	0	1	0	0	0	0	0	0 5	5
0	0	0	0 18	0 12	0 14	0 14	0	0	0	0	0	0 100	0 100
2	1	2	3	3	4	6	2	0	0	0	0	27	27
0	0	0 0	0	0	0	0	0	0	0	0	0	0 0	0
0	2	0 2	8 2	16 4	20 9	18 2	7 2	8 2	4	1 0	1 0	96 27	96 27
8	5	0	21	21 11	32 6	23 8	18 9	14 9	7	7	7	182 54	182 54
1	1	0	0	1	0	0	0	1	0	0	0	13	13
1	0	0	0	0	1	2	0	0	0	0	0	0 10	10
0	0	0	0	0	0	0	0	0	0	0	0	0 5	0 5
0	0	0	0	0	0	1	0	0	0	0	0	1	1
0	0	0	0	0	0	0	0	0	0	0	0	0 0	0
14 2	17 6	11 6	52 26	68 23	66 35	57 29	40 9	27 3	20 1	5 4	3	470 167	470 167
0	0	0	0	0	0	0	0	0	0	0	0	0	0
0	0	0	0	0	0	0	0	0	0	0	0	0	0
0	0	0	0	0	0	0	0	0	0	0	0	0	0
0	0	0	0	0	0	0	0	0	0	0	0	0	0
37	41	27	140	168	196	166	101	72	43	20	17	1,220	1,220

Mesquite PD Arrests By Offense and Age

OFFENSE	SEX	10 & Under	11-12	13-14	15	16	17	Total <18	18	19	20	21
Murder	M F	0	0	0	0 0	0	0	0 0	0	0	0	0
Muldel	M	0	0	0	0	0	0	0	0	0	0	0
Manslaughter by Negligence	F	0	0	0	0	0	0	0	0	0	0	0
Forcible Rape	M F	0	0	0	0	0	0	0 0	0	0	0	0
	М	0	0	0	0	1	0	1	0	1	0	1
Robbery	F M	0	0	0	0	0	0	0	0	0	0	0
Aggravated Assault	F	0	0	0	0	0	0	0	0	1	0	0
	М	0	1	2	1	1	1	6	2	4	0	4
Other Assaults	F M	0	0	5 2	3 1	2	0	11 6	0	5	0	1
Burglary	F	0	0	0	0	0	0	0	0	0	0	0
	М	1	4	2	0	1	2	10	2	2	2	0
LarcenyTheft	F M	0	2	5 0	0	0	0	8 0	1	0	0	0
Motor Vehicle Theft	F	0	0	0	0	0	0	0	0	0	0	0
A	М	0	0	0	0	1	0	1	0	0	0	0
Arson	F M	0	0	0	0	0	0	0	0	0	0	0
Forgery & Counterfeiting	F	0	0	0	0	0	0	0	0	0	0	0
Fraud	M F	0	0	0	0	0	0	0 0	0	1	0	0
Fraud	M	0	0	0	0	0	0	0	0	0	0	0
Embezzlement	F	0	0	0	0	0	0	0	0	0	0	0
Stolen Property-Buy, Possess, Receive	M F	0	1 0	2	0	0	0	3 0	1 0	0	0	0
Ctoletti Topetty-Bay, 1 033633, Necelve	M	0	0	0	1	1	0	2	0	0	1	0
Vandalism	F	0	2	4	0	0	0	6	0	0	0	0
Weapons-carrying, possession, etc	M F	0	0	0	0	0	0	0 0	1 0	0	0	0
vicapone sarrying, pessession, etc	M	0	0	0	0	0	0	0	0	0	0	0
Prostitution & Commercialized Vice	F	0	0	0	0	0	0	0	0	0	0	0
Other Sex Offenses	M F	0	0	0	0	0	1	0	0	0	0	0
	М	0	0	2	1	4	4	11	4	5	3	4
Drug Abuse Violations	F M	0	0	0	0	0	1	1 2	1 10	10	0 12	2
Gambling	F	0	0	0	0	0	0	0	10	8	5	0
	М	0	0	0	0	0	0	0	0	0	0	0
Offenses Against Family & Children	F M	0	0	0	0	0	0	0	0	0	3	0
Driving Under the Influence	F	0	0	0	0	0	0	0	0	0	0	0
	M	0	1	6	2	1	7	17	11	18	10	1
Liquor Laws	F M	0	2	2	0	5 0	0	12 0	5 0	3	0	0
Drunkeness	F	0	0	0	0	0	0	0	0	0	0	0
Diagraphy County of	М	0	0	0	0	0	1	1	2	3	1	3
Disorderly Conduct	F M	0	0	0	0	0	0	1 0	0	0	0	0
Vagrancy	F	0	0	0	0	0	0	0	0	0	0	0
All Other Offenses (except Traffic)	M F	0	1 0	4 1	1	0	0	6 3	2	0	0	7
All Other Otherises (except Hallic)	M	0	0	0	0	0	0	0	0	0	0	0
Suspicion	F	0	0	0	0	0	0	0	0	0	0	0
Curfew and Loitering Law Violations	M F	0	1 0	3 2	1	3	0	8 3	0	0	0	0
Curiew and Loitening Law Violations	M	0	0	0	0	0	0	0	0	0	0	0
Runaway	F	0	0	0	0	0	0	0	0	0	0	0
GRAND TOTAL		3	18	42	14	23	20	120	49	68	41	31

Mesquite PD Arrests By Offense and Age

22	23	24	25-29	30-34	35-39	40-44	45-49	50-54	55-59	60-64	over 64	Total >18	Grand Total
0 0	0	0	0	0	0	0	0	0	0	0	0	0 0	0
0	0	0	0	0	0	0	0	0	0	0	0	0	0
0	0	0	0	0	1	0	0	0	0	0	0	1	1
0	0	0	0	0	0	0	0	0	0	0	0	0 4	0 5
0	0	0	1	1	0	0	0	0	0	0	0	2	2
0	0	0	1 0	0	1 0	0	0	0	0	0	0	1	1
1	4	4 2	12 5	17 4	16 1	7 5	8 5	9	6 1	0	1	95 30	101 41
0	1 0	0	0 1	1 0	1	1	1 0	0	0	0	0	14	20
0	0	2	1	1	4	1	3	3	0	0	0	21	31
0	1	0	0	0	0	0	0	0	0	0	1 0	5 0	13 0
0	0	0	0	0	0	0	0	0	0	0	0	0	0
0	0	0	1	0	0	0	0	0	0	0	0	1	1
0	0 1	0	0	0	0	0	0	0	1	0	0	1 1	1 1
0	0	0	1 0	1 2	2	2	0	0	1	0	0	8	8
0	0	0	0	0	0	0	0	1	0	0	0	1	1
0	0	0	0	0	0 1	0	0	0	0	0	0	0 4	7
0	0	1	0	0	0	0	0	0	0	0	0	1 8	1 10
0	0	0	0	0	0	0	0	0	0	0	0	0	6
0	0	0	2 0	1 0	1 1	0 0	1 0	0	0	1 0	0	7 1	7
0	0	0	0	0	1 0	1 0	0	0	0	0	0	2	2 0
0	0	0	1	0	0	0	1	0	0	0	0	2	3
1	0 6	0 2	1 12	0 16	8	3	3	0	0	0	0	67	78
0	1	1	4	6	0	0	0	0	0	0	0	22 33	23 35
0	0	0	0	0	0	0	1	0	0	0	0	15	15
0	0	0	0 2	0 1	0	0	0	0	0	0	0	0 3	0 3
9	5 0	5 2	20 4	17 6	15 4	19 4	13 6	14 3	7 1	6 2	3 0	147 32	147 32
0	1	0	3	0	1	0	1	1	1	0	0	48	65
0	0	0	0	0	0	0	0	0	3	0	0	19 0	31 0
0	0	0	0 13	0 5	0	0 6	0	0	0	0	0	0 44	0 45
0	0	0	1	2	0	1	1	0	0	0	0	5	6
0	0	0	0	0	0	0	0	0	0	0 0	0	0 0	0
9	4 2	1 0	11 2	7 2	6 3	3	3 4	7 2	1 0	0	0 2	61 21	67 24
0	0	0	0	0	0	0	0	0	0	0	0	0	0
0	0	0	0	0	0	0	0	0	0	0	0	0	<u> </u>
0	0	0	0	0	0	0	0	0	0	0	0	0	3
0	0	0	0	0	0	0	0	0	0	0	0	0	0
23	28	21	106	92	74	59	54	47	22	12	8	735	855

Mineral Co SO Arrests By Offense and Age

OFFENSE	SEX	10 & Under	11-12	13-14	15	16	17	Total <18	18	19	20	21
	M	0	0	0	0	0	0	0	0	0	0	0
Murder	F M	0	0	0	0	0	0	0	0	0	0	0
Manslaughter by Negligence	F	0	0	0	0	0	0	0	0	0	0	0
Forcible Rape	M F	0	0	0	0	0	0	0 0	1 0	0	0	0
1 Orcible Nape	M	0	0	0	0	0	0	0	0	0	0	0
Robbery	F	0	0	0	0	0	0	0	0	0	0	0
Aggravated Assault	M F	0	1 0	3	0	1 0	1 0	6 0	0 2	0	0	0
	М	0	2	3	0	2	0	7	1	1	1	0
Other Assaults	F M	0	0	1 2	0	0	1	3 5	1	0	0	0
Burglary	F	0	0	0	0	0	0	0	0	0	0	0
Lancaux That	М	1	0	1	2	0	0	4	1	0	0	0
LarcenyTheft	F M	0	0	0	0	0	0	0	0	0	0	0
Motor Vehicle Theft	F	0	0	0	1	0	0	1	0	0	0	0
Arson	M F	2	2	1 0	0	0	0	5 1	0	0	0	0
Alson	M	0	0	0	0	0	0	0	0	0	0	0
Forgery & Counterfeiting	F	0	0	0	0	0	0	0	0	0	0	0
Fraud	M F	0	0	0	0	0	0	0	0	0	0	0
	М	0	0	0	0	0	0	0	0	0	0	0
Embezzlement	F M	0	0	0	0	0	0	0	0	0	0	0
Stolen Property-Buy, Possess, Receive	F	0	0	0	0	0	0	0	1	0	0	0
Manual alliana	М	0	1	0	0	1	0	2	0	0	0	0
Vandalism	F M	0	0	0	0	0	0	0	0	0	0	0
Weapons-carrying, possession, etc	F	0	0	0	0	0	0	0	0	0	0	0
Prostitution & Commercialized Vice	M F	0	0	0	0	0	0	0	0	0	0	0
Troduction & Commercialized Vice	M	0	0	2	1	0	0	3	4	0	0	0
Other Sex Offenses	F	0	0	0	0	0	0	0	0	0	0	0
Drug Abuse Violations	M F	0	1 0	3 2	1	6 0	0	11 2	3	0 1	0	0
-	М	0	0	0	0	0	0	0	0	0	0	0
Gambling	F M	0	0	0	0	0	0	0 2	0	0	0	0
Offenses Against Family & Children	F	0	0	0	0	0	1	1	0	2	0	0
Debate at the death a lafter and	М	0	0	0	0	0	0	0	0	0	0	0
Driving Under the Influence	F M	0	0	0	0	0 5	0	7	0	0	0	0
Liquor Laws	F	0	0	0	0	2	0	2	2	0	1	0
Drunkeness	M F	0	0	0	0	0	0	0	0	0	0	0
Diulikeliess	M	0	0	0	0	0	0	0	1	0	1	1
Disorderly Conduct	F	0	0	0	0	0	0	0	0	0	0	0
Vagrancy	M F	0	0	0	0	0	0	0	0	0	0	0
	М	0	0	6	0	3	2	11	1	2	3	4
All Other Offenses (except Traffic)	F M	0	0	4	0	6	0	12 0	1 0	0	1 0	0
Suspicion	М F	0	0	0	0	0	0	0	0	0	0	0
	M	0	0	2	0	2	1	5	0	0	0	0
Curfew and Loitering Law Violations	F M	0	0	0	1	0	0	3	0	0	0	0
Runaway	F	0	0	2	0	1	0	3	0	0	0	0
GRAND TOTAL		4	11	33	12	30	9	99	22	9	8	5

Mineral Co SO Arrests By Offense and Age

22	23	24	25-29	30-34	35-39	40-44	45-49	50-54	55-59	60-64	over 64	Total >18	Grand Total
0	0	0	0	1	0	0 0	0	0	0	0	0	1 0	1 0
0	0	0	0	0	0	0	0	0	0	0	0	0	0
0	0	0	0	1	0	0	0	0	0	0	0	2	2
0	0	0	0	0	0	0	0	0	0	0	0	0	0
0	0	0	0	0	0	0	0	0	0	0	0	0	0
0	0 0	0 0	0	0 0	1 0	1 0	0	0	0	0	0 0	2 3	8 3
0	0 1	0	1 3	4	5 0	1 1	2	2	0	0	4 0	22 10	29 13
0	0	0	1	3	0	1	0	0	0	0	0	5	10
0	0	0	0	1	0	2	0	1	0	0	0	5	9
0	0	0	0	0	0	0	0	0	0	0	0	0	0
0	0	0	0	0	0	0	0	0	0	0	0	0	1
0	0 0	0	0	0	0	0 0	0	0 1	0	0	0	0 1	5 2
0	0	0 1	0 2	0	2	0 2	1 1	0	0	0	0	3 6	3 6
0	0	0	0	0	0	0	1	0	0	0	0	1	1
0	0	0	0	1	0	0	0	0	0	0	0	3 1	1
0	0	0	0	0	0	0	0	0	0	0	0	3	3
0	0	0	0	0	0	0	0	0	0	0	0	1	1
0	0 0	0 0	1 0	0 2	0	0	0	0	0	0	0 0	1 2	3 2
0	0	0	0	0	0	0	0	0	0	0	0	1 0	1 0
0	0	0	0	0	0	0	0	0	0	0	0	0	0
0	0	0	0	0	2	1	0	0	0	0	0	7	10
0	0	0	0	0	0	1	0	0	0	0	0	7	18
0	0	0	0	0	0	0	0	1	0	0	0	2	4
0	0 0	0 0	0	0	0	0	0	0	0	0	0 0	0 0	0
2	1 0	0	3	2	0 1	0	0 2	0	0	1 0	1 0	10 9	12 10
1	0	0	1	1	1	1	2	0	1	0	2	10	10
1	0	0	0	0	0	0	1	0	0	0	0	7	3 14
0	0	0	0	0	0	0	0	0	0	0	0	3	5
0	0	0	0	0	0	0	0	0	0	0	0	0	0
0 0	1 0	0 0	3	1 1	4 0	0 0	1 1	0	0	0	0	13 2	13 2
0	0	0	0	0	0	0	0	0	0	0	0	0	0
3	5	2	7	4	9	8	5	2	1	4	0	60	71
0	0	0	4 0	0	0	4 0	0	0	0	0	0	18 0	30
0	0	0	0	0	0	0	0	0	0	0	0	0	<u> </u>
0	0	0	0	0	0	0	0	0	0	0	0	0	1
0	0 0	0	0	0	0	0	0	0	0	0 0	0 0	0	3
9	9	3	30	31	31	28	20	7	4	5	7	228	327

North Las Vegas PD Arrests By Offense and Age

OFFENSE	SEX	10 & Under	11-12	13-14	15	16	17	Total <18	18	19	20	21
Murder	M F	0	0	0	0	1 0	2	3 0	2	1 0	0	5 0
Muldel	M	0	0	0	0	0	0	0	0	0	0	0
Manslaughter by Negligence	F	0	0	0	0	0	0	0	0	0	0	0
Forcible Rape	M F	0	0	1 0	3	0	2	6 0	0	0	1	1 0
	М	0	2	2	4	6	3	17	5	4	3	4
Robbery	F M	0	0	9	1 6	3	0 2	1 24	0	1 7	11	0 6
Aggravated Assault	F	0	0	1	2	0	0	3	3	4	2	6
Other Assaults	M F	0	3 5	16 12	19 11	9 7	12 11	59 46	21 6	16 15	16 8	22 5
Other Assaults	M	0	8	36	15	10	7	76	8	4	2	6
Burglary	F	0	0	6	1	1	0	8	0	0	0	0
LarcenyTheft	M F	3	21 2	30 17	20 7	18 1	17 1	109 28	15 8	14 6	16 8	6
zarodny more	M	0	1	3	6	7	6	23	5	3	5	1
Motor Vehicle Theft	F M	0	0	0	2	1	0	3 7	1 0	0	0	0
Arson	F	0	0	1	1	0	0	2	0	0	0	0
	М	0	0	0	0	1	0	1	0	1	0	5
Forgery & Counterfeiting	F M	0	0	0	1 0	3	0	1 5	1 0	1	0	0
Fraud	F	0	0	0	0	10	0	10	1	1	1	0
Embezzlement	M F	0	0	0	0	0	0 2	0 2	1 0	2	2	0
Linbezziement	M	0	0	2	8	7	5	22	10	3	4	1
Stolen Property-Buy, Possess, Receive	F	0	1	2	0	0	2	5	0	0	0	0
Vandalism	M F	0	2	16 2	6 0	3	3	30 2	3	3	5 0	1
	М	0	1	2	4	6	6	19	10	21	7	14
Weapons-carrying, possession, etc	F M	0	0	0	0	0	0	0	2	0	0	0
Prostitution & Commercialized Vice	F	0	0	0	0	0	0	0	0	0	0	0
	М	0	2	1	1	1	4	9	1	0	1	2
Other Sex Offenses	F M	0	0	0	0 11	1 26	35	81	0 27	0 36	0 28	0 46
Drug Abuse Violations	F	0	0	0	3	2	3	8	2	4	5	4
Gambling	M F	0	0	0	0	1	0	1 0	0	1	0	0
Garibing	M	0	0	0	0	0	0	0	0	0	0	0
Offenses Against Family & Children	F	0	0	0	0	0	0	0	0	0	0	0
Driving Under the Influence	M F	0	0	0	0	1	0	1 0	9	15 1	14 0	20 3
	M	0	0	1	0	4	3	8	7	6	4	2
Liquor Laws	F M	0	0	0	1 0	1 0	0	0	0	0	0	0
Drunkeness	F	0	0	0	0	0	0	0	0	0	0	0
-	М	0	0	0	4	0	1	5	2	2	0	2
Disorderly Conduct	F M	0	0	0	1	1	3	1 5	13	0 13	9	1 17
Vagrancy	F	0	0	0	0	0	0	0	1	1	2	2
All Other Offenses (except Treffie)	M	1	0	20	17	26	23	87 16	95 15	110	102	108
All Other Offenses (except Traffic)	F M	0	0	0	3 0	0	6	16 0	15 0	16 0	24 0	26 0
Suspicion	F	0	0	0	0	0	0	0	0	0	0	0
Curfew and Loitering Law Violations	M F	1 0	0	6 0	5 0	7 3	5 0	24 3	0	0	0	0
-	М	0	0	0	0	0	0	0	0	0	0	0
Runaway	F	0	0	0	0	0	0	0	0	0	0	0
GRAND TOTAL		5	54	201	166	172	166	764	287	313	281	321

North Las Vegas PD Arrests By Offense and Age

22	23	24	25-29	30-34	35-39	40-44	45-49	50-54	55-59	60-64	over 64	Total >18	Grand Total
0	0	1 0	2	1 0	0	0	0	0	0	0	0	12 1	15 1
0	0	0	0	0	0	0	0	0	0	0	0	0	0
0	0	0	0	0	0	3	0	0	0	0	0	0 13	0 19
0	0	0	0	0	0	0	0	0	0	0	0	0	0
3	0	1 1	7	16 0	8 1	3	0 2	1 0	0	0	0	55 9	72 10
6	14	13	20	26	32	18	18	5	3	1	4	192	216
18	5 18	3 23	7 88	18 110	21 88	6 75	5 45	3 32	4 11	0	0	91 587	94 646
4	2	3	21	32	34	20	8	3	0	0	0	161	207
3	3	1 1	6	8 1	10 2	8	2	1 1	0	0	0	62 6	138 14
5	13	8	51	65	69	62	41	14	3	4	2	388	497
5	1	3 1	18 4	16 4	35 1	22	13	2	0	0	0	139 26	167 49
0	0	0	0	0	0	0	0	0	0	0	0	1	49
0	0	0	0	1 0	0	0	1 0	0	0	0	0	2	9
2	2	1	11	5	9	6	3	4	0	0	0	49	50
2	3	1	7	4	5	9	6	3	0	0	0	44 36	45
0	0	1 1	7 1	11 0	3 0	0 2	5 2	3 2	4 0	1 0	0	36 12	41 22
1	0	0	2	2	3	0	3	1	2	0	0	19	19
1	0	1 2	8	3	3 6	3 1	0	0	0	0	0	14 41	16 63
0	0	0	1	4	1	0	0	0	0	0	0	6	11
1 0	1	3 0	7 2	4 2	3 2	1 2	2 2	2	2	0	0	38 14	68 16
13	12	7	35	18	12	6	7	0	3	0	1	166	185
1 0	0	0	0	3	2	0	0	0	0	0	0	8 2	8
0	0	0	0	2	1	0	0	0	0	0	0	3	3
0	1	0	5 0	2	5 0	3	2	2	1 0	1 0	0	26 1	35 2
31	32	32	146	113	73	44	30	13	2	1	1	655	736
5	3	0	14 0	15 0	14	12	0	5 0	0	0	0	87 1	95
0	0	0	0	0	0	0	0	0	0	0	0	1	1
0	0	1	1	1 1	0	1	0	0	0	0	0	4 2	4 2
23	24	16	87	84	68	70	52	33	8	3	4	530	531
1 4	1 9	2	7 29	11 27	8 41	8 39	7 28	2 19	1 12	0	1	54 229	54 237
0	0	0	1	3	3	39	0	0	0	0	0	10	12
0	0	0	0	0	0	1	0	0	0	0	0	1	1
3	0	0	7	0 4	2	1	7	2	0	0	0	0 34	39
0	0	1	3	2	1	2	0	0	1	0	0	12 195	13
9	5 2	6 0	34 2	24 13	23 8	17 4	8	3 2	3 0	1 0	0	185 44	190 44
101	107	82	339	288	304	229	128	72	26	18	11	2,120	2,207
18	24 0	22 0	78 0	94	87 0	61 0	33	13 0	1 0	0	1 0	513 0	529 0
0	0	0	0	0	0	0	0	0	0	0	0	0	0
0	0	0	0	0	0	0	0	0	0	0	0	0	24 3
0	0	0	0	0	0	0	0	0	0	0	0	0	0
269	285	241	1,070	1,041	991	744	469	246	88	33	27	6,706	7,470

Nye Co SO Arrests By Offense and Age

OFFENSE	SEX	10 & Under	11-12	13-14	15	16	— <i>– –</i> 17	Total <18	18	19	20	 21
Mundan	М	0	0	0	0	0	0	0	0	1	0	0
Murder	F M	0	0	0	0	0	0	0	0	0	0	0
Manslaughter by Negligence	F	0	0	0	0	0	0	0	0	0	0	0
Forcible Rape	M F	0	0	0	0	0	0	0 0	0	0	0	0
	M	0	0	0	0	0	0	0	0	0	0	0
Robbery	F M	0	0	0	0	0	0	0 4	0	0	0	0
Aggravated Assault	F	0	0	0	0	0	0	0	0	0	0	0
Other Assaults	M F	0	0	0	1	0	0	1 0	0	1	0	3
	М	0	0	0	0	0	0	0	0	1	0	0
Burglary	F M	0	0	0	0	0	0	2	0	0	0	0
LarcenyTheft	F	0	0	0	0	0	0	0	0	0	0	0
Motor Vehicle Theft	M F	0	0	0	0	0	0	0 0	0	0	0	0
Motor veriloid friend	M	0	0	0	0	0	0	0	0	0	0	0
Arson	F M	0	0	0	0	0	0	0	0	0	0	0
Forgery & Counterfeiting	F	0	0	0	0	0	0	0	0	0	0	0
Fraud	M F	0	0	0	0	0	0	0	0	1	0	0
riauu	M	0	0	0	0	0	0	0	0	0	0	0
Embezzlement	F M	0	0	0	0	0	0	0	0	0	0	0
Stolen Property-Buy, Possess, Receive	F	0	0	0	0	0	0	0	0	0	0	0
Vd-li	М	0	0	0	0	0	0	0	0	0	0	0
Vandalism	F M	0	0	0	0	0	0	0	0	0	0	0
Weapons-carrying, possession, etc	F	0	0	0	0	0	0	0	0	0	0	0
Prostitution & Commercialized Vice	M F	0	0	0	0	0	0	0 0	0	0	0	0
	М	0	0	0	0	0	0	0	0	0	1	0
Other Sex Offenses	F M	0	0	0	0 1	0	0	0 2	0	0	0	
Drug Abuse Violations	F	0	0	0	0	0	0	0	0	0	2	1
Gambling	M F	0	0	0	0	0	0	0 0	0	0	0	0
	М	0	0	0	0	0	0	0	0	0	0	0
Offenses Against Family & Children	F M	0	0	0	0	0	0	0	0	0	0	9
Driving Under the Influence	F	0	0	0	0	0	0	0	0	0	0	1
Liquor Laws	M F	0	0	0	0	0	0	0 0	5 1	4	0	0
Eldol Edwo	М	0	0	0	0	0	0	0	0	0	2	2
Drunkeness	F M	0	0	0	0	0	0	0	0	0	0	1 0
Disorderly Conduct	F	0	0	0	0	0	0	0	0	0	0	0
Vagrancy	M F	0	0	0	0	0	0	0	0	0	1 0	1
Vagrancy	M	0	0	1	0	1	1	3	0	3	10	0 16
All Other Offenses (except Traffic)	F	0	0	0	0	0	0	0	0	1	2	0
Suspicion	M F	0	0	0	0	0	0	0 0	0	0	0	0
	М	0	0	0	0	0	0	0	0	0	0	0
Curfew and Loitering Law Violations	F M	0	0	0	0	0	0	0	0	0	0	0
Runaway	F	0	0	0	0	0	0	0	0	0	0	0
GRAND TOTAL		2	1	4	3	4	3	17	8	15	22	48

Nye Co SO Arrests By Offense and Age

22	23	24	25-29	30-34	35-39	40-44	45-49	50-54	55-59	60-64	over 64	Total >18	Grand Total
0	0	0	0	0	0	0	0	0	0	0	1	2	2 0
0	0	0	0	0	0	0	0	0	0	0	0	0	0
0	0	0	0	0	0	0	0	0	0	0	0	0	0
0	0	0	0	0	0	0	0	0	0	0	0	0	0
0	0	0	0	0	0	0	0	0	0	0	0	0	0
2	0	2 1	3 1	5 1	6 2	4	1 0	1 0	1 0	0	0	26 6	30 6
4	12	11	18	14	18	7	9	2	1	0	0	100	101
1	1	5 6	6 3	3	5 2	3	2	0	0	0	0	35 23	35 23
0	0	2	0	1 4	0	0	1 5	0	0	0	0	4 22	6 24
0	0	1	5	3	2	0	0	0	0	0	0	11	11
0	0	2	1 0	1 0	0 2	0	0	0	0	0	0	4 2	4 2
0	0	0	0	0	1	0	0	0	1	0	0	2	2
0	0	1	3	4	2	1	0	0	0	0	0	11	11
0	0	0	1	1	0 1	<u>0</u>	0	0	0	0	0	2 3	3
0	0	0	0	0	0	0	0	0	0	0	0	0	0
0	1 0	0	1 0	0 1	0 1	1 0	0	0	0 1	0	0	3 3	3
1 0	1 1	4 0	2	5 0	2	1 0	0	0	0	0	0	17 4	19 4
0	0	0	1	1	0	0	0	0	0	0	0	2	2
2	3	0	1 6	0 4	<u>0</u>	0	0	0	0	0	0	1 21	1 22
0	0	0	3	0	1 0	0	0	0	0	0	0	4	4
0	0	0	0	0	0	0	0	0	0	0	0	0	0
0	1	0	0	1	1 0	1	0	0	0	0	1	6 0	6 0
11	20	31	46	44	28	17	3	0	0	0	0	212	214
0	5 0	10 0	13 0	20 0	10 0	0	0	0	0	0	0	63 0	63
0	0	0	0	0 6	0	0	0	0	0	0	0	0 22	0 22
0	3	1	1	3	1	0	0	0	0	0	0	9	9
8	16 2	21 3	28 7	26 8	21 9	14 7	16 2	11 3	7 1	3	1 0	184 45	184 45
1	5	3	6	6	6	1	1	1	1	0	0	40	40
6	9	0 12	10	0 11	10	6	0	1	0	0	0	5 74	5 74
0	1	2	3	1	5 0	0	1 0	0	0	0	0	16 2	16 2
0	1	1	0	0	0	0	0	0	0	0	0	2	2 2
1 0	2	5 1	5 1	6 3	6 2	6 1	5 1	3 0	1 0	0	0 0	42 9	42 9
29 4	38 7	47 18	56 15	64 26	68 21	49 11	34 6	18	15	7 0	3	457 117	460 117
0	0	0	0	0	0	0	0	0	0	0	0	0	0
0	0	0	0	0	0	0	0	0	0	0	0	0	0
0	0	0	0	0	0	0	0	0	0	0	0	0	0
0	0 0	0 0	0	0	0	0	0	0	0	0 0	0 0	0	0
77	133	202	257	281	243	143	94	42	33	10	6	1,614	1,631

Pershing Co SO Arrests By Offense and Age

OFFENSE	SEX	10 & Under	11-12	13-14	15	16	17	Total <18	18	19	20	21
Murder	M F	0	0	0	0 0	0	0	0	0	0	0 0	0 0
iwurder	M	0	0	0	0	0	0	0	0	0	0	0
Manslaughter by Negligence	F	0	0	0	0	0	0	0	0	0	0	0
Forcible Rape	M F	0	0	0	0	0	0	0	0	0	0	0
Robbery	M F	0	0	0	0	0	0	0	0	0	0	0
Kobbery	M	0	0	0	0	0	0	0	0	1	0	0
Aggravated Assault	F M	0	0	0	0	0	0	0	0	0	0	0
Other Assaults	F	0	0	0	0	0	0	0	0	0	0	0
Burglary	M F	0	0	0	0	0	0	0	0	0	0	0
	М	0	0	1	0	0	0	1	0	0	0	0
LarcenyTheft	F M	0	0	0	1	0	0	0	0	0	0	0
Motor Vehicle Theft	F	0	0	0	0	0	0	0	0	0	0	0
Arson	M F	0	0	0	0	0	0	0	0	0	0 0	0
	M	0	0	0	0	0	0	0	0	0	0	0
Forgery & Counterfeiting	F M	0	0	0	0	0	0	0	0	0	0	0
Fraud	F	0	0	0	0	0	0	0	0	0	0	0
Embezzlement	M F	0	0	0	1 0	0	0	1 0	0	0	0 0	0
Embezziement	M	0	0	0	1	0	0	1	0	0	0	0
Stolen Property-Buy, Possess, Receive	F M	0	0	0	0	0	0	0	0	0	0	0
Vandalism	F	0	0	0	0	0	0	0	0	0	0	0
Weapons-carrying, possession, etc	M F	0	0	0 0	0	0	0	0	0	0	0 0	0
weapons-carrying, possession, etc	M	0	0	0	0	0	0	0	0	0	0	0
Prostitution & Commercialized Vice	F	0	0	0	0	0	0	0	0	0	0	0
Other Sex Offenses	M F	0	0	0 0	0	0	0	0	0	0	0 0	0
Drug Abuse Violetiene	M F	0	0	0	0	0	0	0	0	0	0	0
Drug Abuse Violations	M	0	0	0	0	0	0	0	0	0	0	0
Gambling	F	0	0	0	0	0	0	0	0	0	0	0
Offenses Against Family & Children	M F	0	0	0	0	0	0	0	1	0	0	0
Deivisor Hadaa tha Influence	М	0	0	0	0	0	0	0	0	0	0	0
Driving Under the Influence	F M	0	0	0	1	0	0 4	5	0	0	0	0
Liquor Laws	F	0	0	0	0	0	0	0	0	0	1	0
Drunkeness	M F	0	0	0	0	0	0	0	0	0	0	0
	М	0	0	0	0	0	0	0	0	0	0	0
Disorderly Conduct	F M	0	0	0	0	0	0	0	0	0	0	0
Vagrancy	F	0	0	0	0	0	0	0	0	0	0	0
All Other Offenses (except Traffic)	M F	0	0	0	1 0	0	0	1 0	1 0	1 0	0	1 0
	М	0	0	0	0	0	0	0	0	0	0	0
Suspicion	F M	0	0	0	0	0	0	0	0	0	0	0
Curfew and Loitering Law Violations	F	0	0	0	0	0	0	0	0	0	0	0
Runaway	M F	0	0	0 0	0 0	0	0	0	0	0 0	0 0	0 0
GRAND TOTAL		0	0	1	5	0	4	10	5	3	1	1

Pershing Co SO Arrests By Offense and Age

											over	T-4-1 > 40	O d T
22	23	24	25-29	30-34	35-39	40-44	45-49	50-54	55-59	60-64	64	10tal >18	Grand Total
0	0	0	0	0	0	0	0	0	0	0	0	0	0
0	0	0	0	0	0	0	0	0	2	0	0	2	2
0	0	0	0	0	0	0	0	0	0	0	0	0	0
0	0	0	0	0	0	0	0	0	0	0	0	0	0
0	0	0	0	0	0	0	0	0	0	0	0	0	0
0	0	0	0	0	0	0	0	0	0	0	0	0	0
0	0	0	0	0	0	0	0	0	0	0	0	0	0
0	0	0	0	1	1	1	0	1	0	0	0	5	5
0	0	0	0	0	1	0	0	0	0	0	0	1	1
0	0	0	0	0	0	0	0	0	0	0	0	0	0
0	0	0	0	0	0	0	0	0	0	0	0	0	0
0	0	0	0	0	0	0	0	0	0	0	0	0	0
0	0	0	0	0	0	0	0	0	0	0	0	0	0
0 1	0	0	0	0	0	0	0	0	0	0	0	0	1
0	0	0	0	0	0	0	0	0	0	0	0	0	1
0	0	0	0	0	0	0	0	0	0	0	0	0	0
0	0	0	0	0	0	0	0	0	0	0	0	0	0
0	0	0	0	0	0	0	0	0	0	0	0	0	0
0	0	0	0	0	0	0	0	0	0	0	0	0	0
0	0	0	0	1	0	0	0	0	0	0	0	1	1
0	0	0	1	0	0	0	0	0	0	0	0	1	1
0	0	0	0	0	0	0	0	0	0	0	0	0	0
0	0	0	0	0	0	0	0	0	0	0	0	0	0
0	0	0	0	0	0	0	0	0	0	0	0	0	1
0	0	0	2	0	0	0	0	0	0	0	0	2	2
0	0	0	0	0	0	0	0	0	0	0	0	1	1
0	0	0	0	0	0	0	0	0	0	0	0	0	0
0	0	0	0	0	0	0	1	0	0	0	0	1	1
0	0	0	0	0	0	0	0	0	0	0	0	0	0
0	0	0	0	0	0	0	0	0	0	0	0	0	0
0	0	0	0	0	0	0	0	0	0	0	0	0	0
0	0	0	0	0	0	0	0	0	0	0	0	0	0
0	0	0	0	0	0	0	0	0	0	0	0	0	0
0	0	0	0	0	0	0	0	0	0	0	0	0	0
0	0	0	0	0	0	0	0	0	0	0	0	0	0
0	0	0	0	0	0	0	0	0	0	0	0	0	0
0	0	0	1	0	0	1	0	0	0	0	0	2	2
0	0	0	0	0	1	0	0	0	0	0	0	2	2
1 0	0	0	0	1 0	1 0	1 0	0	2	0	0	0	6 0	6
0	0	0	0	0	0	0	0	0	0	0	0	3	8
0	0	0	0	0	0	1	0	0	0	0	0	2	2
0	0	0	0	0	0	0	0	0	0	0	0	0	0
0	0	0	0	0	0	0	0	0	0	0	0	0	0
0	0	0	0	0	0	0	0	0	0	0	0	0	0
0	0	0	0	0	0	0	0	0	0	0	0	0	0
0	0	0	0	0	0	0	0	0	0	0	0	0	0
0	0	0	0	0	0	3	0	0	0	0	0	13	14
0	0	0	0	1	0	0	0	0	0	0	0	1	1
0	0	0	0	0	0	0	0	0	0	0	0	0	0
0	0	0	0	0	0	0	0	0	0	0	0	0	0
0	0	0	0	0	0	0	0	0	0	0	0	0	0
0	0	0	0	0	0	0	0	0	0	0	0	0	0
0	0	0	0	0	0	0	0	0	0	0	0	0	0
0	0	0	0	0	0	0	0	0	0	0	0	U	0
2	1	1	5	5	5	7	2	3	3	0	0	44	54

Reno PD Arrests By Offenses and Age

OFFENSE	SEX	10 & Under	11-12	13-14	15	16	17	Total <18	18	19	20	21
Mandag	М	0	0	0	0	0	1	1	0	0	1	1
Murder	F M	0	0	0	0	0	0	0	0	0	0	0
Manslaughter by Negligence	F	0	0	0	0	0	0	0	0	0	0	0
Forcible Rape	M F	0	1 0	4 0	1	3 1	3	12 1	0	1	0	0
	М	0	0	2	3	2	4	11	3	5	7	7
Robbery	F M	0 2	9	13	0 11	2 9	0 14	3 58	0 16	0 24	13	1 35
Aggravated Assault	F	1	0	16	9	5	6	37	9	4	7	13
Other Assaults	M F	3	5 4	17 8	10 8	14 4	18 9	67 33	3	9	15 2	9
Other Assaults	M	1	2	28	12	14	16	73	6	18	22	17
Burglary	F	0	1	10	3	6	7	27	0	5	1	4
LarcenyTheft	M F	8	43 20	61 75	42 40	46 42	74 35	274 213	28 18	57 27	46 22	25 17
	М	0	0	0	1	7	5	13	2	3	4	3
Motor Vehicle Theft	F M	0 2	0	2 10	3	1 5	0	21	1	0	1	0
Arson	F	0	3	15	7	4	2	31	0	0	0	0
Forgery & Counterfeiting	M F	0	0	0	0	0	0	0	0	1 2	0	5 0
1 orgery & counterrening	M	0	0	2	2	0	5	9	2	8	12	9
Fraud	F M	0	0	2	1	2	5	10 6	0	7	4 5	6
Embezzlement	F	0	0	0	0	0	4	4	1	2	3	1
Stelan Dranorty Duny December December	M F	0	0	5	9	3	13	27 12	5	12	8	0 6
Stolen Property-Buy, Possess, Receive	M	6	0 16	30	3 18	5 19	3 11	100	1 5	5	3 6	9
Vandalism	F	0	0	6	1	8	1	16	1	1	1	1
Weapons-carrying, possession, etc	M F	0	1 0	3	2	2	4	12 0	2	2	2	4 0
	М	0	0	1	1	0	1	3	0	0	0	2
Prostitution & Commercialized Vice	F M	0	0	1 2	3	1	1	7	0	3	6	5
Other Sex Offenses	F	0	0	0	0	0	0	0	0	1	0	0
Drug Abuse Violetiens	М	0	0	3	2	9	22	36	12	35	34	31
Drug Abuse Violations	F M	0	0	2	0	7	3	14 0	6	11	10 0	7 0
Gambling	F	0	0	0	0	0	0	0	0	0	0	0
Offenses Against Family & Children	M F	0	0	1 0	1 2	1 1	0	3 4	13 2	6 5	11 2	6 2
· ·	М	0	0	0	0	0	4	4	5	24	18	32
Driving Under the Influence	F M	1	0	3	0 15	0 34	0 58	3 113	3 53	6 94	5 88	10 54
Liquor Laws	F	0	2	18	17	11	29	77	22	49	44	16
Drunkonoss	M F	0	0	0	0	0	0	0 0	0	0	0	0
Drunkeness	M	0	0	2	0	0	4	8	1	0	3	7
Disorderly Conduct	F	0	1	3	1	1	0	6	1	0	0	1
Vagrancy	M F	0	0	0 1	2	2 1	1	5 2	2	3	0	0
	М	4	22	56	45	79	46	252	41	80	82	112
All Other Offenses (except Traffic)	F M	0	12 0	60 0	26 0	33	37 0	168 0	11 0	21	21 0	33 0
Suspicion	F	0	0	0	0	0	0	0	0	0	0	0
Curfew and Loitering Law Violations	M F	0	7 9	21 28	25 25	31 42	53 41	137 145	0	0	0	0
Currew and Loitening Law Violations	M	0	2	10	12	17	22	63	0	0	0	0
Runaway	F	1	4	22	20	24	14	85	0	0	0	0
GRAND TOTAL		30	165	549	387	501	584	2,216	281	546	511	508

Reno PD Arrests By Offenses and Age

22	23	24	25-29	30-34	35-39	40-44	45-49	50-54	55-59	60-64	over 64	Total >18	Grand Total
0	1 0	0	2	1 0	0	1 0	3 0	1	0	0	0	11 0	12 0
0	0	0	0	0	0	0	0	0	0	0	0	0	1
1	0	0 1	0	0 5	0 6	2	0	0	0	0	0	0 21	33
0	0	0	0	0	0	0	0	0	0	0	0	0	1
5	4	6 0	24 2	22 3	13 5	11 1	5 2	1 0	0	0	0	113 15	124 18
25	23	26	94	117	97	78	59	28	7	5	5	652	710
13	5 14	2 14	25 76	23 70	20 83	19 57	13 59	5 22	1 11	0	1 2	151 465	188 532
4	2	3	17	18	18	13	15	1	0	1	0	99	132
7	14 3	10 2	39 26	41 9	32 10	22 8	30 5	6 2	1 1	3	0	268 79	341 106
21	22	16	90	77	94	74	63	34	13	5	5	670	944
20 6	11 2	13 5	46 9	33 8	63 5	33 0	37 0	9	5 0	2	3	359 47	572 60
0	0	1	0	2	0	2	1	0	0	0	0	11	15
0	0	0	0	1	0	2	0	1	0	0	0	5 0	26 31
0	0	1	3	6	6	3	0	0	0	0	0	27	27
0	2	0	4	5	2	2	0	0	0	0	0	18	19
5	8 4	10 3	29 19	27 16	14 13	36 20	23 2	9	5 1	2	6 0	205 98	214 108
2	1	1	9	1	8	3	4	6	0	0	0	46	52
7	2 13	1 6	7 20	21	20	3 15	8	0	1	0	0	32 147	36 174
0	1	3	5	6	6	4	0	0	1	0	0	42	54
13	2	4	21 3	20 3	13 1	10 1	4	5 0	2	0	1	120 16	220 32
3	7	0	10	10	11	6	4	5	3	0	3	72	84
0	0	0	2 8	2 17	1 10	17	10	0 10	0 5	0	0 7	8 91	8 94
4	7	6	11	17	24	14	9	2	0	0	0	111	115
0	0	2 1	6 0	12 1	8 1	3 1	6 1	2	2	0	2	46 7	53 7
25	34	25	85	70	88	75	54	14	3	0	1	586	622
5	8	6 0	20 1	21 1	26 0	16 0	11 0	1 0	2	0	0	150 2	164 2
0	0	0	0	0	0	0	0	0	0	0	0	0	0
6	5	6 2	14 8	18 17	12	9	8	7 0	1 0	2	0	124 72	127 76
26	6 32	32	106	90	16 113	68 68	60	41	34	12	16	709	713
7	7	6	24	15	26	21	21	4	2	1	2	160	163
29	19 4	9	60 6	56 4	130 17	115 18	110 20	72 1	33 2	13 1	24 3	959 209	1,072 286
0	0	0	0	0	0	0	0	0	0	0	0	0	0
2	0	0	0 10	0 11	0 14	0 14	0 15	9	0	0	0 5	0 105	0 113
0	0	0	0	0	2	1	2	1	1	0	0	9	15
1 0	5 0	0	11 1	5 1	5 0	3 1	1 0	1 0	0	0	0	37 3	42 5
110	74	95	389	376	356	382	302	182	82	55	41	2,759	3,011
26	21 0	17 0	101 0	100	124 0	108	63 0	36 0	23	2	4	711 0	879 0
0	0	0	0	0	0	0	0	0	0	0	0	0	0
0	0	0 0	0	0	0	0	0 0	0	0	0	0	0	137 145
0	0	0	0	0	0	0	0	0	0	0	0	0	63
0	360	240	1 447	1 201	1 517	1 200	1 029	522	0	116	121	10.647	12.962
393	369	340	1,447	1,381	1,517	1,299	1,038	522	248	116	131	10,647	12,863

Sparks PD Arrests By Offenses and Ages

		10 &						Total <18				
OFFENSE	SEX	Onaoi	11-12		15	16	17		18	19	20	21
Murder	M F	0	0	0	0	0	0	0	0	0 0	0	0
Manslaughter by Negligence	M F	0	0	0	0	0	0	0	0	0	0	0
	M	0	0	3	1	1	0	5	0	0	1	2
Forcible Rape	F M	0	0	0	0	0	0	0	0	0	0 5	0
Robbery	F	0	0	0	0	0	0	0	0	0	0	0
Aggravated Assault	M F	0	3	1 1	1	9	5 2	19 5	1 0	4	3	4
	М	6	14	15	10	13	15	73	4	10	16	25
Other Assaults	F M	1	5 2	19 13	13 7	12 15	8	58 46	7 12	5 8	6	2
Burglary	F	0	1	3	0	6	1	11	2	1	5	0
LarcenyTheft	M F	10 1	60 20	61 29	31 9	15 15	17 9	194 83	22 5	12 7	10 5	10 0
Larceny men	M	0	0	3	2	3	5	13	1	3	1	1
Motor Vehicle Theft	F M	1 0	0	1 2	3	1	0	6	2	0	1	0
Arson	F	0	0	0	1	0	0	1	0	0	0	0
Forgery & Counterfeiting	M F	0	0	1 0	0	1	0	2	2	0 1	2	1
r orgery & Counterleiting	M	0	0	0	4	4	3	11	0	2	2	2
Fraud	F M	0	0	0	2	0	0	2	2	0	0	0
Embezzlement	F	0	0	0	0	1	2	3	3	2	0	1
Stolen Property-Buy, Possess, Receive	M F	0	3 0	7 2	5 0	2	3 1	20 3	4 2	1 0	2	7
Stolen Property-Buy, Possess, Neceive	M	1	8	10	11	8	11	49	6	1	3	2
Vandalism	F	0	0	2	1	1	1	5 8	0	1	0	0
Weapons-carrying, possession, etc	M F	0	1 0	2 0	1	4	0	0	1	0	5	0
Describing a Communication of Vice	М	0	0	0	0	0	0	0	0	0	0	0
Prostitution & Commercialized Vice	F M	0	0	0	0	3	3	0 10	0	0	0	<u>0</u> 5
Other Sex Offenses	F	0	2	0	0	0	0	2	0	0	0	0
Drug Abuse Violations	M F	0	0	9	14 8	12 9	23 4	58 24	27 4	23 6	22 6	13 4
	М	0	0	0	0	0	0	0	1	0	2	0
Gambling	F M	0	0	0	0	0	0	0	0 25	0 17	9	10
Offenses Against Family & Children	F	0	0	0	0	0	2	2	8	2	6	0
Driving Under the Influence	M F	0	0	0	0	1	4	5 0	5 1	5 0	5	7 0
-	М	0	0	6	15	16	28	65	42	22	19	5
Liquor Laws	F M	0	0	5 0	5 0	12	14	36 0	6 0	5 0	11	0
Drunkeness	F	0	0	0	0	0	0	0	0	0	0	0
Disorderly Conduct	M F	0	1 2	7 2	1 2	10 3	10 2	29 11	5 0	5 1	1	3 0
•	М	0	0	0	0	0	0	0	0	0	0	0
Vagrancy	F M	0	0 16	0 51	0 34	0 50	30	0 181	0 22	0 24	0 19	0 16
All Other Offenses (except Traffic)	F	0	7	34	23	24	11	99	2	2	4	3
Suspicion	M F	0	0	0	0	0	0	0 0	0	0	0	0
·	М	0	2	26	37	59	56	180	0	0	0	0
Curfew and Loitering Law Violations	F M	0	1 0	10 18	18 15	43 12	19 15	91 60	0	0	0	0
Runaway	F	0	1	30	45	29	14	119	0	0	0	0
GRAND TOTAL		21	153	379	322	395	332	1,602	227	174	187	131

Sparks PD Arrests By Offenses and Ages

22	23	24	25-29	30-34	35-39	40-44	45-49	50-54	55-59	60-64	over 64	Total >18	Grand Total
0 0	0	0	0 0	0 0	0	0 0	0	0	0	0 0	0	0	0
0	0	0	0	0	0	0	0	0	0	0	0	0	0 0
1 0	1 0	0	0	0	2	0	0	0	1 0	0	0	8	13 0
0	1	1	1	3	1	3	1	1	0	0	0	17	21
2	0	3	3	1 12	<u>0</u> 5	6	7	0	3	0	1	55	2 74
0 10	0 17	0 10	6 79	2 84	1 69	2 55	0 28	0 19	0 16	1 2	0	14 448	19 521
4	5 1	3	15 7	21 14	27 11	14 11	7 2	4	3	0	0	123 83	181 129
2	1	0	4	2	0	2	0	0	0	0	0	19	30
3	3 1	7 1	16 9	21 10	21 7	22 11	13 2	3 3	5 2	4 2	0 2	172 68	366 151
0	0	1 1	5 1	3	3 1	3	2	1 0	0	1 0	0 0	25 6	38 12
0	0	0	0	1	1	1	0	0	0	0	0	3	9
3	1	1	6	0 5	7	5	3	2	1	0	0	39	41
1 2	1 2	2 1	6	4 7	5 5	2 16	1	0	0	0	0	26 52	27 63
0	1	0	2	7 8	1	1	1	2	0	0	0	17 24	19 26
2	0	0	3	1	5	1	0	0	0	0	0	18	21
3 1	0 2	4 0	9 1	2 6	13 4	3 2	3 0	2 0	0 0	1 0	0	54 19	74 22
1 0	2	0	5 1	3 1	2 5	3 1	2	2	0	0	0	32 9	81 14
0	1	2	6 0	2	5	3	3	0	1 0	1	1 0	32	40 2
0	0	0	0	0	0	0	0	0	0	0	0	0	0
0	0	0	0	0	2	0	0	0	0	0	0	0 31	0 41
0 18	0 18	0 10	0 64	0 43	0 73	1 34	0 27	0	0	0	0	1 382	3 440
3	2	5	20	20	19	22	13	3	0	0	0	127	151
0	0 0	0 0	0	0	0	0	0	0	0 0	0	0	3 0	3
4	5 3	2	14 7	4 6	9 12	6 1	0	0	0	0	0	105 51	105 53
5	9	11	38	44	24	29	21	21	8	5	1	238	243
4	3	2 4	7 5	9	9	13 7	6 7	2	0	0	0	59 132	59 197
0	0	0	3	2	4 0	0	4 0	2	0	0	0	39 0	75 0
0	0	0	0 12	0 13	0 14	0 10	7	0	0	0	0	0 83	0 112
0	2	1	1	1	1	3	0	1	0	1	0	13	24
0	0	0	0 1	1 0	1 0	2 1	1 0	1 0	0	1 0	0	7 2	7 2
17 3	11 6	10 1	55 6	67 15	58 11	44 16	40 8	8	10 0	5 0	1 2	407 82	588 181
0	0	0	0	0	0	0	0	0	0	0	0	0	0
0	0	0	0	0	0	0	0	0	0	0	0	0	180
0	0	0	0	0	0	0	0	0	0	0	0	0	91 60
0	0	0	0	0	0	0	0	0	0	0	0	0	119
102	103	91	430	452	448	362	216	104	57	27	21	3,132	4,734

Storey Co SO Arrests By Offense and Age

OFFENSE	SEX	10 & Under	11-12	13-14	15	16	17	Total <18	18	19	20	21
	М	0	0	0	0	0	0	0	0	0	0	0
Murder	F M	0	0	0	0	0	0	0	0	0	0	0
Manslaughter by Negligence	F	0	0	0	0	0	0	0	0	0	0	0
Forcible Rape	M F	0	0	0	0	0	0	0 0	0	0	0	0
1 Orcible Nape	M	0	0	0	0	0	0	0	0	0	0	0
Robbery	F	0	0	0	0	0	0	0	0	0	0	0
Aggravated Assault	M F	0	0	0	0	0	0	0 0	0 1	0	0	0
	М	0	0	0	0	0	0	0	0	0	0	0
Other Assaults	F M	0	0	0	0	0	0	0	0	0	0	0
Burglary	F	0	0	0	0	0	0	0	0	0	0	0
LarcenyTheft	M F	0	0	0	0	0	0	0 2	0	0	0	0
Larceny men	M	0	0	0	0	0	0	0	0	0	0	0
Motor Vehicle Theft	F	0	0	0	0	0	0	0	0	0	0	0
Arson	M F	0	0	0	0	0	0	0	0	0	0	0
	М	0	0	0	0	0	0	0	0	0	0	0
Forgery & Counterfeiting	F M	0	0	0	0	0	0	0	0	0	0	0
Fraud	F	0	0	0	0	0	0	0	0	0	0	0
Embozzlomont	M F	0	0	0	0	0	0	0 0	0	0	0	0
Embezzlement	M	0	0	0	0	0	0	0	0	0	0	0
Stolen Property-Buy, Possess, Receive	F	0	0	0	0	0	0	0	0	0	0	0
Vandalism	M F	0	0	0	0	0	0	0 0	0	0	0	0
	M	0	0	0	0	0	0	0	0	0	0	0
Weapons-carrying, possession, etc	F M	0	0	0	0	0	0	0	0	0	0	0
Prostitution & Commercialized Vice	F	0	0	0	0	0	0	0	0	0	0	0
Other Core Ofference	М	0	0	0	0	0	0	0	0	0	0	0
Other Sex Offenses	F M	0	0	0	0	0	0	0	0	0	0	0
Drug Abuse Violations	F	0	0	0	0	0	0	0	0	0	0	0
Gambling	M F	0	0	0	0	0	0	0	0	0	0	0
Carrising	M	0	0	0	0	0	0	0	0	0	0	0
Offenses Against Family & Children	F M	0	0	0	0	0	0	0	0	0	0	0
Driving Under the Influence	F	0	0	0	0	0	0	0	1 0	0	0	1 0
-	M	0	0	0	0	0	1	1	1	0	0	0
Liquor Laws	F M	0	0	0	0	0	0	0	0	0	0	0
Drunkeness	F	0	0	0	0	0	0	0	0	0	0	0
Disorderly Conduct	M F	0	1 0	0	2	0	0	3 1	0	0	0	0
Disorderly Conduct	M	0	0	0	0	0	0	0	0	0	0	0
Vagrancy	F	0	0	0	0	0	0	0	0	0	0	0
All Other Offenses (except Traffic)	M F	0	0	3 1	1	1 3	0	5 4	1 0	0	0	0
	М	0	0	0	0	0	0	0	0	0	0	0
Suspicion	F M	0	0	0	0	0	0	0	0	0	0	0
Curfew and Loitering Law Violations	F	0	0	0	0	0	0	0	0	0	0	0
Runaway	M F	0	0	0	0	0	0	0	0	0	0	0
	-											
GRAND TOTAL		0	1	4	5	5	1	16	5	1	0	1

Storey Co SO Arrests By Offense and Age

22	23	24	25-29	30-34	35-39	40-44	45-49	50-54	55-59	60-64	over 64	Total >18	Grand Total
0 0	0	0	0	0	0	0	0	0	0	0	0	0	0
0	0	0	0	0	0	0	0	0	0	0	0	0	0
0	0	0	0	0	0	0	0	0	0	0	0	0	0
0	0	0	0	0	0	0	0	0	0	0	0	0	0
0	0	0	0	0	0	0	0	0	0	0	0	0	0
0	0 0	0	2 1	3	4	3	1 1	0	0	1	0	14 4	14 4
0	0	0	0	0	0	0	0	0	0	0	0	0	0
0	0	0	0	0	0	0	0	0	0	0	0	0	0
0	0	0	0	0	0	0	0	0	0	0	0	0 2	0 2
0	0	0	0	0	0	0	0	0	0	0	0	0	2
0	0	0	0	0	0	0	0	0	0	0	0	0	0
0	0	0	0	0	0	0	0	0	0	0	0	0	0
0	0	0	0	0	0	0	0	0	0	0	0	0	0
0	0	0	0	0	0	0	0	0	0	0	0	0	0
0	0	0	0	0	0	0	0	0	0	0	0	0	0
0	0	0	0	0	0	0	0	0	0	0	0	0	0
0	0	0	0	0	0	0	0	0	0	0	0	0	0
0	0	1	0	0	0	0	0	0	0	0	0	1	1
0	0	0	0	0	0	0	0	0	0	0	0	0 2	2
0	0	0	0	0	0	0	0	0	0	0	0	0	0
0	0 0	0	0	0	0	0	0	0	0	0	0	0	0
0	0	0	0	1 0	0	0	1 0	0	0	0	0	2	2 0
0	0	0	2	4	0	1	1	0	0	0	0	9	9
0	0	0	1	0	0	0	0	0	0	0	0	0	0
0	0	0	0	0	0	0	0	0	0	0	0	0	0
0	0	0	1 0	1	1 1	1 0	0	0	0	0	0	4	4
0	2 0	0	0	3 1	1 0	0 2	1 0	1 0	1 0	1 0	1 0	14 3	14 3
0	0	0	1	0	0	0	0	0	0	0	0	2	3
0	0	0	0	0	0	0	0	0	0	0	0	0	0
0	0	0	0	0	0	0	0	0	0	0	0	0	0
0	0 0	0 0	0	0	0 0	0 0	0	0	0	0	0	0	3 1
0	0	0	0	0	0	0	0	0	0	0	0	0	0
0	0	0	4	4	2	2	2	0	0	0	0	15	20
0	0	0	0	0	0	0	1 0	1 0	0	0	0	4 0	8
0	0	0	0	0	0	0	0	0	0	0	0	0	0
0	0 0	0	0	0	0	0 0	0	0	0	0	0	0	0
0	0	0	0	0	0	0	0	0	0	0	0	0	0
0	2	1	13	20	12	10	9	2	1	2	1	80	96

TMCC PD Arrests By Offenses and Age

Murder Manslaughter by Negligence Forcible Rape Robbery Aggravated Assault Other Assaults Burglary LarcenyTheft Motor Vehicle Theft Arson Forgery & Counterfeiting Fraud Embezzlement Manslaughter by Negligence M	0 0 0 0 0 0 0 0 0 0 0 0	0 0 0 0 0 0 0 0 0 0 0 0	13-14 0 0 0 0 0 0 0 0 0 0 0 0 0	0 0 0 0 0 0 0	0 0 0 0 0 0 0 0	0 0 0 0 0 0	0 0 0 0 0 0	18 0 0 0 0 0 0	0 0 0 0 0	0 0 0 0 0	0 0 0 0
Manslaughter by Negligence Forcible Rape Robbery Aggravated Assault Other Assaults Burglary LarcenyTheft Motor Vehicle Theft Arson Forgery & Counterfeiting Fraud Embezzlement Manslaughter by Negligence Manslaugh	0 0 0 0 0 0 0 0 0 0 0 0 0 0 0 0 0 0 0	0 0 0 0 0 0 0 0 0 0	0 0 0 0 0 0 0	0 0 0 0 0 0 0	0 0 0 0 0 0	0 0 0 0	0 0 0 0	0 0 0 0	0 0 0 0	0 0 0 0	0 0 0
Manslaughter by Negligence Forcible Rape Robbery Aggravated Assault Other Assaults Burglary LarcenyTheft Motor Vehicle Theft Arson Forgery & Counterfeiting Fraud Embezzlement Manslaughter by Negligence And Assaults Forcible Rape And Assaults Forcible Rape And Assaults Forcible Rape And Assaults And Assaults And Assaults And Assaults Fraud Embezzlement	0 0 0 0 0 0 0 0 0 0 0 0 0 0 0 0 0 0 0	0 0 0 0 0 0 0 0 0	0 0 0 0 0 0 0	0 0 0 0 0	0 0 0 0 0	0 0 0 0	0 0 0 0	0 0 0	0 0 0	0 0 0	0
Forcible Rape Robbery Robbery Aggravated Assault Other Assaults Burglary LarcenyTheft Motor Vehicle Theft Arson Forgery & Counterfeiting Fraud Embezzlement Robbery ARD Robbery	0 0 0 0 0 0 0 0 0 0 0 0	0 0 0 0 0 0 0 0	0 0 0 0 0	0 0 0 0	0 0 0	0 0 0	0	0	0	0	-
Robbery Aggravated Assault Other Assaults Burglary LarcenyTheft Motor Vehicle Theft Arson Forgery & Counterfeiting Fraud Embezzlement M Robbery A Aggravated Assault A Burglary F A A Burglary Burg	0 0 0 0 0 0 0 0 0 0 0	0 0 0 0 0 0 0	0 0 0 0 0	0 0 0 0	0 0 0	0	0	0	0		
Robbery Aggravated Assault Other Assaults Burglary LarcenyTheft Motor Vehicle Theft Arson Forgery & Counterfeiting Fraud Embezzlement M Aggravated Assault F Aggravated Assault Aggravated Assault F Aggravated Assault Aggravated As	0 0 0 0 0 0 0 0 0 0	0 0 0 0 0 0	0 0 0 0	0 0	0	0	-		-		0
Aggravated Assault Other Assaults Burglary LarcenyTheft Motor Vehicle Theft Arson Forgery & Counterfeiting Fraud Embezzlement M Description Aggravated Assault Aggravated Assaults Aggravated Ass	0 0 0 0 0 0 0 0 0	0 0 0 0 0	0 0 0	0		^			0	0	0
Other Assaults Burglary F LarcenyTheft Motor Vehicle Theft Arson Forgery & Counterfeiting Fraud Embezzlement M Embezzlement F M M M Embezzlement Embezzlemen	0 0 0 0 0 0 0 0	0 0 0 0	0				0	0	0	0	0
Burglary A LarcenyTheft Motor Vehicle Theft Arson Forgery & Counterfeiting Fraud Embezzlement A Burglary A A Burglary B	0 0 0 0 0 0	0 0 0			0	0	0	0	0	0	0
Burglary LarcenyTheft Motor Vehicle Theft Arson Forgery & Counterfeiting Fraud Embezzlement M ARSON FORGERY & COUNTERFEITING ARSON ARSON FORGERY & COUNTERFEITING ARSON AR	0 0 0 0 0	0	0	0	0	0	0	0	0	0	0
LarcenyTheft Motor Vehicle Theft Arson Forgery & Counterfeiting Fraud Embezzlement M Embezzlement F F F F F F F F F F F F F	0 0 0 0	0	0	0	0 0	0	0 0	0	0	0	0
Motor Vehicle Theft Arson Forgery & Counterfeiting Fraud Embezzlement A Anson F A Anson A A A A A A A A A A A A A	0 0	^	0	0	0	0	0	0	0	0	0
Motor Vehicle Theft Arson Forgery & Counterfeiting Fraud Embezzlement F N N N N N N N N N N N N	0	0	0	0	0	0	0	0	0	0	0
Arson F Forgery & Counterfeiting F Fraud F Embezzlement F	0	0	0	0	0	0	0 0	0	0	0	0
Forgery & Counterfeiting Fraud Embezzlement F N F N F F N F F N F		0	0	0	0	0	0	0	0	0	0
Forgery & Counterfeiting Fraud Embezzlement F	0	0	0	0	0	0	0	0	0	0	0
Fraud F Embezzlement F	0	0	0	0	0	0	0 0	0	0	0	0
Embezzlement F		0	0	0	0	0	0	0	0	0	0
Embezzlement F	0	0	0	0	0	0	0	0	0	0	0
N	0	0	0	0	0	0	0 0	0	0	0	0
		0	0	0	0	0	0	0	0	0	0
Stolen Property-Buy, Possess, Receive	0	0	0	0	0	0	0	0	0	0	0
N Vandalism F	0	0	0	0	0	0 0	0	0	0	0	0
N.			0	0	0	0	0	0	0	0	0
Weapons-carrying, possession, etc F	0	0	0	0	0	0	0	0	0	0	0
Prostitution & Commercialized Vice	0	0	0	0	0	0	0	0	0	0	0
N.		0	0	0	0	0	0	0	0	0	0
Other Sex Offenses F	0	0	0	0	0	0	0	0	0	0	0
Drug Abuse Violations F	0	0	0	0	0	0	0	0	0	0	0
N.			0	0	0	0	0	0	0	0	0
Gambling F	0	0	0	0	0	0	0	0	0	0	0
Offenses Against Family & Children F	0	0	0	0	0	0	0	0	0	0	0
N. Driving Under the Influence			0	0	0	0	0	0	0	0	0
Driving Under the Influence F	0	0	0	0	0	0	0	0	0	0	0
Liquor Laws F	0	0	0	0	0	0	0	0	0	0	0
Drunkeness F	0		0	0	0 0	0	0 0	0	0	0	0
N. N.		0	0	0	0	0	0	0	0	0	0
Disorderly Conduct F	0	0	0	0	0	0	0	0	0	0	0
Vagrancy F	0		0	0	0 0	0	0 0	0	0	0	0
N	_	0	0	0	0	0	0	0	0	0	0
All Other Offenses (except Traffic)	0		0	0	0	0	0	0	0	0	0
Suspicion F	0	0	0	0	0 0	0	0 0	0	0	0	0
	_	0	0	0	0	0	0	0	0	0	0
Curfew and Loitering Law Violations F	0		0	0	0	0	0	0	_		0
Runaway F		0							0	0	
GRAND TOTAL			0 0	0 0	0	0	0	0	0 0 0	0 0	0

TMCC PD Arrests By Offenses and Age

22	23	24	25-29	30-34	35-39	40-44	45-49	50-54	55-59	60-64	over 64	Total >18	Grand Total
0	0	0 0	0	0	0	0	0	0	0	0	0	0	0
0	0	0	0	0	0	0	0	0	0	0	0	0	0
0	0	0	0	0	0	0	0	0	0	0	0	0	0
0	0	0	0	0	0	0	0	0	0	0	0	0	0
0	0	0	0	0	0	0	0	0	0	0	0	0	0
0	0	0	0	0	0	0	0	0	0	0	0	0	0
0	0	0	0	0	0	0	0	0	0	0	0	1 0	1 0
0	0	0	0	0	0	0	0	0	0	0	0	0	0
0	0	0	0	0	0	0	0	0	0	0	0	0	0
0	0	0	0	0	0	0	0	0	0	0	0	0	0
0	0	0	0	0	0	0	0	0	0	0	0	0	0
0	0 0	0	0	0	0	0	0	0	0	0	0	0	0
0	0	0	0	0 0	0 0	0	0 0	0	0	0 0	0	0	0
0	0	0	0	0	0	0	0	0	0	0	0	0	0
0	0	0	0	0	0	0	0	0	0	0	0	0	0
0	0	0	0	0	0	0	0	0	0	0	0	0	0
0	0	0	0	0	0	0	0	0	0	0	0	0	0
0	0 0	0	0	0	0	0	0	0	0	0	0	0	0
0	0	0	0	0	0	0	0	0	0	0	0	0	0
0	0	0	0	0	0	0	0	0	0	0	0	0	0
0	0	0	0	0	0	0	0	0	0	0	0	0	0
0	0	0	0	0	0	0	0	0	0	0	0	0	0
0	0 0	0	0	0	0	0	0	0	0	0	0	0	0
0	0	0	0	0	0	0	0	0	0	0	0	0	0
0	0	0	0	0	0	0	0	0	0	0	0	0	0
0	0	0	0	0	0	0	0	0	0	0	0	0	0
0	0	0	0	0	0	0	0	0	0	0	0	0	0
0	0 0	0	0	0	0 0	0	0	0	0	0	0	0	0
0	0 0	0	0	0	0	0	0	0	0	0	0	0	0
0	0	0	0	0	0	0	0	0	0	0	0	0	0
0	0	0	0	0	0	0	0	0	0	0	0	0	0
0	0	0	0	0	0	0	0	0	0	0	0	0	0
0	0	0	0	0	0	0	0	0	0	0	0	0	0
0	0 0	0	0	0	0	0	0	0	0	0	0	0	0
0	0	0	0	0	0	0	0	0	0	0	0	0	0
0	0	0	0	0	0	0	0	0	0 0	0	0	0	0
0	0	1	0	0	0	0	0	0	0	0	0	2	2

UNLV PD Arrests By Offenses and Age

OFFENSE	SEX	10 & Under	11-12	13-14	15	16	17	Total <18	18	19	20	21
	М	0	0	0	0	0	0	0	0	0	0	0
Murder	F M	0	0	0	0	0	0	0	0	0	0	0
Manslaughter by Negligence	F	0	0	0	0	0	0	0	0	0	0	0
Forcible Rape	M F	0	0	0	0	0	0	0	1 0	1 0	0	0
1 Of Cibie Nape	M	0	0	0	0	0	0	0	0	0	1	0
Robbery	F	0	0	0	0	0	0	0	0	0	0	0
Aggravated Assault	M F	0	0	0	0	0	0	0 0	0	0	0	1 0
	М	0	0	0	0	1	1	2	1	4	2	3
Other Assaults	F M	0	0	0	0	0	0	3	3	3	0	0
Burglary	F	0	0	0	0	0	0	0	0	0	0	0
LarcenyTheft	M F	3	3	0	1 0	2	0	9	1 0	1 0	1 0	0
Larceny men	M	0	0	0	0	0	0	0	0	0	1	0
Motor Vehicle Theft	F	0	0	0	0	0	0	0	0	0	0	0
Arson	M F	0	0	0	0	0	0	0	0	0	0	0
	М	0	0	0	0	0	0	0	0	0	0	0
Forgery & Counterfeiting	F M	0	0	0	0	0	0	0	0	0 5	0	0
Fraud	F	0	0	0	0	0	0	0	2	0	2	0
Embozzlomont	M F	0	0	0	0	0	0	0	0	0	0	0
Embezzlement	M	0	0	0	0	2	0	3	0	0	0	0
Stolen Property-Buy, Possess, Receive	F	0	0	0	0	0	0	0	0	0	0	0
Vandalism	M F	0	0	3	3	0	0	6 0	0	0	0	0
	М	0	0	0	0	1	0	1	0	1	0	0
Weapons-carrying, possession, etc	F M	0	0	0	0	0	0	0	0	0	1	0
Prostitution & Commercialized Vice	F	0	0	0	0	0	0	0	0	0	0	0
Other Con Office	М	0	0	0	0	0	0	0	0	0	0	1
Other Sex Offenses	F M	0	0	0	3	0	0 2	0	0	0 5	0	0
Drug Abuse Violations	F	0	0	0	0	0	0	0	0	3	3	0
Gambling	M F	0	0	0	0	0	0	0	0	0	0	0
Caribing	M	0	0	0	0	0	0	0	0	0	0	0
Offenses Against Family & Children	F M	0	0	0	0	0	0	0	0	0	0	0
Driving Under the Influence	F	0	0	0	0	0	0	0	2	1 0	1	2
	M	0	0	0	0	1	1	2	8	11	6	2
Liquor Laws	F M	0	0	0	0	0	0	0	0	3	3	0
Drunkeness	F	0	0	0	0	0	0	0	0	0	0	0
Disorderly Conduct	M F	0	0	0	0	0	0	0	0	0	0	0
Disorderly Conduct	M	0	0	0	0	0	0	0	0	0	0	0
Vagrancy	F	0	0	0	0	0	0	0	0	0	0	0
All Other Offenses (except Traffic)	M F	1 0	2	0	1	5 0	0	9	1 0	1 1	5 1	1 0
	М	0	0	0	0	0	0	0	0	0	0	0
Suspicion	F M	0	0	0	2	0	0	0	0	0	0	0
Curfew and Loitering Law Violations	F	0	0	0	0	0	0	0	0	0	0	0
Runaway	M F	0	0	0	0	0	0	0	0	0	0	0
•				-				-	-	-	-	-

UNLV PD Arrests By Offenses and Age

22	23	24	25-29	30-34	35-39	40-44	45-49	50-54	55-59	60-64	over 64	Total >18	Grand Total
0 0	0	0	0	0	0	0	0	0	0	0	0	0	0
0	0	0	0	0	0	0	0	0	0	0	0	0	0
0	0	0	0	0	0	0	0	0	0	0	0	2	2
0	0	0	0	0	0	0	0	0	0	0	0	0	0 4
0	0	0	0	0	0	0	0	0	0	0	0	0	0
0	1 0	0	0	1	0	0	0	0	0	0	0	3	3
1	5 0	3	4	6 2	0	5	2	0	0	0	0	36 16	38 16
0	1	0	1	1	1	1	0	1	0	0	0	9	12
0	0	0	3	0	0	0	0	0 2	0	0	0	10	1 19
0	0	0	0	0	0	0	1	0	0	0	0	1	1
1 0	0	0	0	0	0	0	1 0	0	0	0	0	3 0	3 0
0	0	0	0	0	0	0	0	0	0	0	0	0	0
0	0	0	0	0	0	1	0	0	0	0	0	1	1
0	0	0	0	0	0	0 5	0	0 2	0	0	0	0 35	35
0	0	0	0	0	0	0	0	0	0	0	0	4	4
0	0	0	0	0	0	0	1 0	0	0	0	0	1 0	1 0
1 0	0	0	1	0	2	0	0	0	0	0	0	4 0	7 0
0	0	0	0	0	0	1	0	0	0	0	0	1	7
0	0	0	0	0	0	0	0	0	0	0	0	0	5
0	0	0	0	0	0	0	0	0	0	0	0	1	1
0	0 0	0	0	0	0	0	0	0	0	0	0	0	0
0	0	0	0	0	1 0	0	0	1 0	0	0	0	3 0	3
4	2	0	4	4	2	0	2	0	0	0	0	31	37
0	0	0	1 0	0	0	0	0	0	0	0	0	10	10
0	0	0	0	0	0	0	0	0	0	0	0	0	0
0	0	0	1 0	0	0 1	0	0	0	0	0	0	1	1
0	1 0	1 0	4 0	2	0	0 1	2	0	0	0	0	16 2	16 2
0	1	0	0	0	0	0	0	1	0	0	0	29	31
0	0	0	0	0	0	0	0	0	0	0	0	6	6
0	0	0	0	0	0	0	0	0	0	0	0	0	0
0	0 0	0 0	0	2 0	0	0	1 0	1 0	0	1 0	0	5 0	5 0
0	0	0	0	0	0	0	0	0	0	0	0	0	0
1	2	3	10	9	3	11	2	5	3	1	2	60	69
0	0	0	1	0	0	0	1 0	1 0	0	0	0	5 0	5
0	0	0	0	0	0	0	0	0	0	0	0	0	0
0	0 0	0 0	0	0	0	0	0	0	0	0	0	0 0	4 0
0	0 0	0 0	0	0 0	0	0 0	0	0	0	0	0	0 0	0
9	14	11	39	35	18	28	13	14	3	3	2	306	351

UNR PD Arrests By Offenses and Age

OFFENSE	SEX	10 & Under	11-12	13-14	15	16	17	Total <18	18	19	20	21
	M	0	0	0	0	0	0	0	0	0	0	0
Murder	F M	0	0	0	0	0	0	0	0	0	0	0
Manslaughter by Negligence	F	0	0	0	0	0	0	0	0	0	0	0
Fareible Dane	М	0	0	0	0	0	0	0	0	0	0	0
Forcible Rape	F M	0	0	0	0	0	0	0	0	0	0	0
Robbery	F	0	0	0	0	0	0	0	0	0	0	0
Aggravated Aggavit	М	0	0	0	0	0	0	0	0	0	0	0
Aggravated Assault	F M	0	0	0	0	0 2	0	3	0 4	0	0	3
Other Assaults	F	0	0	0	0	0	1	1	1	0	1	0
Burglary	M F	0	0	0	0	0	1 0	1	0	1 0	0	0
Burgiary	M	0	0	0	0	0	0	0	0	0	0	0
LarcenyTheft	F	0	0	0	0	0	0	0	0	0	0	0
Motor Vehicle Theft	M F	0	0	0	0	0	0	0	0	0	0	0
WOOD VEHICLE THEIL	M	0	0	0	0	1	0	1	0	0	1	0
Arson	F	0	0	0	0	0	0	0	0	0	0	0
Forgery & Counterfeiting	M F	0	0	0	0	0	0	0	0	0	0	0
1 orgery & counterletting	M	0	0	0	0	1	1	2	1	1	2	0
Fraud	F	0	0	0	0	0	0	0	0	0	0	0
Embezzlement	M F	0	0	0	0	0	0	0	0	0	0	0
Embozzioment	M	0	0	0	0	1	0	1	0	0	0	1
Stolen Property-Buy, Possess, Receive	F	0	0	0	0	0	0	0	0	0	0	0
Vandalism	M F	0	0	0	0	0	0 1	0	1 0	0	0	0
Varidation	M	0	0	0	0	0	1	1	1	1	0	0
Weapons-carrying, possession, etc	F	0	0	0	0	0	0	0	0	0	0	1
Prostitution & Commercialized Vice	M F	0	0	0	0	0	0	0	0	0	0	0
	М	0	0	0	0	0	0	0	0	1	0	0
Other Sex Offenses	F	0	0	0	0	0	0	0	0	0	0	0
Drug Abuse Violations	M F	0	0	0	1	1 1	2 1	4 2	5 2	6 1	1 2	1 1
-	М	0	0	0	0	0	0	0	0	0	0	0
Gambling	F M	0	0	0	0	0	0	0	0	0	0	0
Offenses Against Family & Children	F	0	0	0	0	0	0	0	0	0	0	0
•	М	0	0	0	0	0	1	1	0	1	6	4
Driving Under the Influence	F M	0	0	0	0	0	0	0	2 5	3 6	1 8	0
Liquor Laws	F	0	0	0	0	0	3	3	4	6	6	0
	М	0	0	0	0	0	0	0	0	0	0	0
Drunkeness	F M	0	0	0	0	0	0	0	0	0	0	0
Disorderly Conduct	F	0	0	0	0	0	0	0	0	0	0	0
	M	0	0	0	0	0	0	0	0	0	0	0
Vagrancy	F M	0	0	0	0	0	0	0	0	0 7	0	0
All Other Offenses (except Traffic)	F	0	0	0	0	0	0	0	2	1	2	1
	M	0	0	0	0	0	0	0	0	0	0	0
Suspicion	F M	0	0	0	1	0	0	0 4	0	0	0	0
Curfew and Loitering Law Violations	F	0	0	0	2	0	1	3	0	0	0	0
Runaway	M F	0	0	0	0	0	0	0	0 0	0 0	0 0	0
GRAND TOTAL	-	0	0	4	4	8	19	35	35	35	32	20
GRAND TOTAL		U	U	4	4	0	19	ამ	აⴢ	აⴢ	32	20

UNR PD Arrests By Offenses and Age

22	23	24	25-29	30-34	35-39	40-44	45-49	50-54	55-59	60-64	over 64	Total >18	Grand Total
0 0	0	0	0	0	0	0	0	0	0	0	0	0	0
0	0	0	0	0	0	0	0	0	0	0	0	0	0
0	0	0	0	0	0	0	0	0	0	0	0	0	0
0	0	0	0	0	0	0	0	0	0	0	0	0	0
0	0	0	0	0	0	0	0	0	0	0	0	0	0
0	0	0	0	0	0	0	0	0	0	0	0	0	0
0	0	0	1 0	0	0	0	0	0	0	0	0	9	12 3
0	0	0	0	1	0	0	0	0	0	0	0	2	3
0	0	0	0	0	1	0	0	0	0	0	0	1	1
0	0	0	0 2	0	0	0	0	0	0	0	0	3	3
0	0	0	0	0	0	0	0	0	0	0	0	0	0 2
0	0	0	0	0	0	0	0	0	0	0	0	0	0
0	0	0	0	0	0	0	1 0	0	0	0	0	1 0	1 0
1 0	0	0	0	1	0	0	0	0	0	0	0	6 1	8
0	0	0	0	0	0	0	0	0	0	0	0	0	0
1	0	0	0 2	1	0	0	0	0	0	0	0	5	6
0	0	0	0	0	0	0	0	0	0	0	0	0	0 3
0	0	0	0	0	0	0	0	0	0	0	0	0	1
0	0	0	0	1 1	0	0	0	0	0	0	0	3 2	4 2
0	0	0	0	0	0	0	0	0	0	0	0	0	0
0	0	0	0	0	0	0	0	0	0	0	0	1	1
0	0	0	3	3	2	0 5	0	0	0	0	0	0 27	31
0	0	0	0	0	0	0	0	0	0	0	0	6	8
0	0	0	0	0	0	0	0	0	0	0	0	0	0
0	0	0	0	0	0	0	0	0	0	0	0	0	0
4	8	2	15	4	10	7	2	5	1	1	1	71	72
0	0	0	0	0	0	0	0	0	0	0	0	18 19	18 25
0	0	0	0	0	0	0	0	0	0	0	0	16 0	19 0
0	0	0	0	0	0	0	0	0	0	0	0	0	0
0	0 0	0	0	0	0	0	0	0	0	0	0	1 0	1 0
0	0	0	1 0	0 0	0	0	0 0	0	0	0 0	0 0	1 0	1 0
9	6	2	7	10	9	8	2	1	0	1	0	75	75
0	0	0	0	0	0	0	3 0	0	0	0	0	21 0	21 0
0	0	0	0	0	0	0	0	0	0	0	0	0	0 4
0	0	0	0	0	0	0	0	0	0	0	0	0	3
0 0	0 0	0 0	0	0	0 0	0 0	0	0	0	0	0	0 0	0
23	16	5	37	25	23	23	9	7	1	3	1	295	330

Washoe Schools PD Arrests By Offenses and Age

OFFENSE	SEX	10 & Under	11-12	13-14	15	16	17	Total <18	18	19	20	21
Murder	M F	0 0	0	0	0	0	0 0	0	0	0	0	0
Manslaughter by Negligence	M F	0	0	0	0	0	0	0	0	0	0	0
	М	0	0	0	0	0	0	0	0	0	0	0
Forcible Rape	F M	0	0	0	0	0	0	0 1	0	0	0	0
Robbery	F	0	0	0	0	0	0	0 9	0	0	0	0
Aggravated Assault	M F	1 0	1 0	1 0	2 1	1	2 0	2	0 1	0	0	0
Other Assaults	M F	19 0	42 22	62 46	33 31	18 8	17 12	191 119	2	0	0	0
	М	0	0	0	0	1	0	1	0	0	0	0
Burglary	F M	0	0	0 8	3	1 2	0	23	0	0	0	0
LarcenyTheft	F M	2	1	4	0	0	0	7 0	0	0	0	0
Motor Vehicle Theft	F	0	0	0	0	0	0	0	0	0	0	0
Arson	M F	0 2	0	2	1	0	0	3 2	0	0	0	0
	М	0	0	1	0	0	0	1	0	0	0	0
Forgery & Counterfeiting	F M	0	0	0	0	0	0	0	0	0	0	0
Fraud	F M	0	0	0	0	0	0	0	0	0	0	0
Embezzlement	F	0	0	0	0	1	0	1	0	0	0	0
Stolen Property-Buy, Possess, Receive	M F	1 0	4 0	5 0	0 1	1 0	0	11 1	0	1 0	0	0
	M F	2	6	17	6	3	7	41	0	0	0	0
Vandalism	M	2	3	0 16	0 8	1	4	2 37	0	0	0 2	0
Weapons-carrying, possession, etc	F M	0	0	1	1	0	0	2 0	0	0	0	0
Prostitution & Commercialized Vice	F	0	0	0	0	0	0	0	0	0	0	0
Other Sex Offenses	M F	1 0	1 0	3	1 0	1 0	2	9 0	0	0	0	0
Drug Abuse Violations	M F	0 0	3 2	25 12	18 9	18 1	13 2	77 26	2	0	1 0	0
-	М	0	0	0	0	0	0	0	1	1	0	0
Gambling	F M	0	0	0	0	0	0	0	0	0	0	0
Offenses Against Family & Children	F	0	0	0	0	0	0	0	0	0	0	0
Driving Under the Influence	M F	0	0	0 0	0	0	0	0 0	0 0	0	0 0	0
Liquor Laws	M F	0	0	0	0	0 3	0	0 6	0	0	0	0
	М	0	0	0	0	0	0	0	0	0	0	0
Drunkeness	F M	13	0 39	0 67	0 35	0 33	0 21	0 208	0	0	0	0
Disorderly Conduct	F	0	7	17	18	13	6	61	0	0	0	0
Vagrancy	M F	0	0	0	0	0	0 0	0 0	0 0	0	0 0	0
All Other Offenses (except Traffic)	M F	3	14 6	85 31	98 41	65 34	48 12	313 124	5 0	1	1 0	0
	М	0	0	0	0	0	0	0	0	0	0	0
Suspicion	F M	0	0	0	0	0	0	0 1	0	0	0	0
Curfew and Loitering Law Violations	F M	0	0	0	0	0	1	1 0	0	0	0	0
Runaway	F	0	0	0	0	0	0	0	0	0	0	0
GRAND TOTAL		47	160	405	309	211	151	1,283	13	3	5	0

Washoe Schools PD Arrests By Offenses and Age

22	23	24	25-29	30-34	35-39	40-44	45-49	50-54	55-59	60-64	over 64	Total >18	Grand Total
0	0	0	0	0	0	0		0	0	0	0	0	0 0
0	0	0	0	0	0	0	0	0	0	0	0	0	0
0	0	0	0	0	0	0	0	0	0	0	0	0	0
0	0	0	0	0	0	0		0	0	0	0	0	0 1
0	0	0	0	0	0	0	0	0	0	0	0	0	0
0	0	0 0	0	0	0	0	0	0	0	0	0 0	0 2	9
0	0	0	0	0	0	0		0	0	0	0	2	193 121
0	0	0	0	0	0	0	0	0	0	0	0	0	1
0	0	0	0	0	0	0		0	0	0	0	0	23
0	0	0	0	0	0	0		0	0	0	0	0	7
0	0	0 0	0 0	0	0	0	0	0	0	0	0	0	0
0	0	0	0	0	0	0		0	0	0	0	0 0	3 2
0	0	0	0	0	0	0	0	0	0	0	0	0	1
0	0	0	0	0	0	0	0	0	0	0	0	0	0
0	0	0	0	0	0	0	0	0	0	0	0	0	0
0	0	0	0	0	0	0	0	0	0	0	0	0	1
0	0	0	0	0	0	0		0	0	0	0	1 0	12 1
0	0	0	0	0	0	0	0	0	0	0	0	0	41
0	0	0	0	0	0	0	0	0	0	1	0	3	40
0	0	0	0	0	0	0	0	0	0	0	0	0	2
0	0	0	0	0	0	0	0	0	0	0	0	0	0
0	0	0	0	0	0	0		0	0	0	0	0 0	9
0	0	0	0	0	0	0		0	0	0	0	3	80 26
0	0	0	1	0	0	0	0	0	0	0	0	3	3
0	0	0	0	0	1 0	0	0	0	0	0	0	1 2	1 2
0	0	0	0	0	0	0	0	0	0	0	0	0	0
0	0	0	0	0	0	0		0	0	0	0	0 0	0 0
0	0	0	0	0	0	0		0	0	0	0	0	0 6
0	0	0	0	0	0	0		0	0	0	0	0	0
0	0	0	0	0	0	0		0	0	0	0	0	0 208
0	0	0	0	0	0	0	0	0	0	0	0	0	61
0	0	0 0	0 0	0	0	0		0	0	0	0 0	0 0	0
0	0	0	0	0	0	0	0	0 0	0 0	0	0 0	7 1	320 125
0	0	0	0	0	0	0	0	0	0	0	0	0	0
0	0	0	0	0	0	0		0	0	0	0	0	0 1
0	0	0	0	0	0	0	0	0	0	0	0	0	1 0
0	0	0	0	0	0	0		0	0	0	0	0	0
0	0	0	1	0	4	0	0	0	0	1	0	27	1,310

Washoe Co SO Arrests By Offenses and Age

OFFENSE	SEX	10 & Under	11-12	13-14	15	16	17	Total <18	18	19	20	21
Murder	M F	0	0	0	0	0	0	0	0	0	0	0
Muidei	M	0	0	0	0	0	0	0	0	0	0	0
Manslaughter by Negligence	F	0	0	0	0	0	0	0	0	0	0	0
Forcible Rape	M F	0	0	0	0	0	0	0	0	0	0	0
	М	0	0	0	0	0	0	0	0	2	2	2
Robbery	F M	0	0	0	0	0	0	0	0	0	0	0
Aggravated Assault	F	0	0	0	0	0	0	0	1	0	0	0
Other Appoults	М	0	3	10	9	3	6	31	1	11	11	4
Other Assaults	F M	0	1	8 14	0 7	15	2 6	12 46	1 5	3	11	3
Burglary	F	0	0	0	0	0	0	0	0	2	3	1
LarcenyTheft	M F	0	0	3	1 0	1	1 0	6 2	1 0	8 2	5 3	2
Edition, Thor	M	0	1	0	4	1	0	6	0	2	0	1
Motor Vehicle Theft	F M	0	0	2	1	1	0	4	1 0	1	0	0
Arson	F	0	0	0	0	0	0	0	0	0	0	0
	М	0	0	0	0	0	0	0	0	0	1	0
Forgery & Counterfeiting	F M	0	0	0	0	0	0	0	0	0	0	3
Fraud	F	0	0	0	0	0	0	0	0	1	0	2
Embezzlement	M F	0	0	0	0	0	0	0	0	0	0	2
LINGEZZIONION	M	1	1	1	3	2	0	8	2	5	3	0
Stolen Property-Buy, Possess, Receive	F	0	0	0	1	0	0	1	0	0	1	1
Vandalism	M F	0	0	1	0	0	0	1 0	0	2	1	2
	М	0	0	2	1	0	0	3	3	2	1	3
Weapons-carrying, possession, etc	F M	0	0	0	0	0	0	0	0	0	0	0
Prostitution & Commercialized Vice	F	0	0	0	0	0	0	0	0	0	0	0
Other Sex Offenses	M F	0	0	1 0	0	0	0	1 0	0	0	3	0
Other Sex Offerises	M	0	0	2	2	5	13	22	11	39	39	17
Drug Abuse Violations	F	0	0	0	1	2	2	5	4	6	7	11
Gambling	M F	0	0	0	0 1	0	0	0 1	0	0	0	0
	М	0	0	0	0	0	0	0	0	0	1	2
Offenses Against Family & Children	F M	0	0	0	0	0	0	3	3	0 7	0 29	0 29
Driving Under the Influence	F	0	0	0	0	0	1	1	1	1	2	2
Liquar Lawa	М	0	0	2	5	7	5	19	6	12	14	6
Liquor Laws	F M	0	0	0	3	0	3	10	0	3	3	0
Drunkeness	F	0	0	0	0	0	0	0	0	0	0	0
Disorderly Conduct	M F	0	0	0	0	0	0	0	0	0	1	1 0
Bloordony Comado.	М	0	0	0	0	0	0	0	0	0	0	0
Vagrancy	F M	0	0 12	0 28	0 27	0 24	0 27	0 118	7	0 38	0 71	0 78
All Other Offenses (except Traffic)	F	2	3	28 21	23	13	5	67	0	11	15	78 17
	М	0	0	0	0	0	0	0	0	0	0	0
Suspicion	F M	0	0	0	0	0	0	0	0	0	0	0
Curfew and Loitering Law Violations	F	0	1	0	1	2	2	6	0	0	0	0
Runaway	M F	1 0	4 6	7 16	12 13	13 14	3 13	40 62	0	0 0	0 0	0 0

Washoe Co SO Arrests By Offenses and Age

22	23	24	25-29	30-34	35-39	40-44	45-49	50-54	55-59	60-64	over 64	Total >18	Grand Total
0	0	0	0	0	0	1 0	0	0	0	0	0	1 0	1 0
0	0	0	0	0	0	0	0	0	0	0	0	0	0
1	0	0	0	0	1	0	1	0	1	0	0	4	4
0	0	0	0	0	0	0	0	0	0	0	0	0 13	0 13
0	0	0	0	0	0	0	0	0	0	0	0	0	0
2	2	0	7 0	3	3 1	4	1	2	0	1 0	1 1	33 7	35 7
7	5	8	47	61	72	59	38	24	6	2	2	358	389
4	3	2	7 15	22 12	19 15	9	6 3	1 2	0 1	0	0	82 89	94 135
7	2	2	2 14	2 14	3 9	1 12	0 5	0	0	0	0	19 89	19 95
3	3	0	7	2	3	6	5	5	2	0	0	42	44
0	0	0	2	3	0 1	0	0	0	0	0	0	8 4	14 8
0	0	0	0	0	3	1	0	0	0	0	0	4	4
0	0	0	0	0	0	5	0	0	0	0	0	0 16	0 16
0	0	0	0	1	1	5	1	1	0	0	0	9	9
2	5 2	1	14 9	16 8	4 6	19 2	10 3	6 2	1 1	0	2 1	88 42	88 42
3	0	0	1	1	2	4	0	2	3	0	1	19	19
1	0	2	2 12	4	5	10	0	0	0	0	0 1	7 49	57
3	1	0	0	1	0	3	0	0	1 0	0	0	11 18	12 19
1	0	0	0	0	0	0	0	0	0	0	0	2	2
3	1	0 1	6 0	3	3	5 1	3 2	2	0 1	2	1 0	38 6	41 6
0	0	0	0	0	1	0	0	0	0	0	0	1	1
3	3	0	0	0	0 6	6	5	2 5	0	0	0	2 45	46
0	0	0	0	0	0	0	0	0	0	0	0	0	0
15 2	20 5	11 8	65 15	71 17	65 20	49 8	19 5	12 2	3 1	1 0	0	437 111	459 116
0	0	0	0	0	0	0	0	0	0 0	0	0 0	0	0
0	1	0	3	2	4	4	1	3	0	0	2	23	23
24	30	2 23	0 98	3 99	1 116	96	90	2 60	0 31	0 10	9	15 754	15 757
5	3	3	21	16	20	24	20	10	6	3	3	140	141
0	0	3 0	3	1 0	0 1	2	1 0	0	0	0	1 0	49 8	68 18
0	0	0	0	0	0	0	0	0	0	0	0	0	0
0	0	0	0	0 1	0 4	0	2	0	0	0	0 1	0 15	0 15
0	0	0	0	0	0	0	1	0	0	0	0	1	1
0	0	0	0	0	0	0	0	0	0	0	0	0	0
60 13	46 10	57 6	213 66	189 49	191 36	152 37	83 23	45 9	19 3	8 1	3 0	1,260 296	1,378 363
0	0	0	0	0	0	0	0	0	0	0	0	0	0
0	0	0	0	0	0	0	0	0	0	0	0	0	0
0	0	0	0	0	0	0	0	0	0	0	0	0	6
0	0 0	0 0	0	0	0	0	0	0	0 0	0 0	0 0	0 0	40 62
173	150	137	642	616	620	545	335	207	84	34	30	4,216	4,693

West Wendover PD Arrests By Offenses and Age

OFFENSE	SEX	10 & Under	11-12	13-14	15	16	17	Total <18	18	19	20	21
	M	0	0	0	0	0	0	0	0	0	0	0
Murder	F M	0	0	0	0	0	0	0	0	0	0	0
Manslaughter by Negligence	F	0	0	0	0	0	0	0	0	0	0	0
Forcible Rape	M F	0	0 0	0 0	0	0	0	0	0	0	0	0
r croible reapo	M	0	0	0	0	0	0	0	0	0	0	0
Robbery	F M	0	0	0	0	0	0	0	0	0	0	0
Aggravated Assault	F	0	0	0	0	0	0	0	0	0	0	0
Other Associate	М	3	1	3	0	1	2	10	2	1	3	2
Other Assaults	F M	0 2	0 5	0	0	0	0	7	0	0	0	0
Burglary	F	1	0	0	1	0	0	2	0	0	0	0
LarcenyTheft	M F	1 0	0	2 0	0	4 0	0	7 0	0	0 1	0	1 0
Edition Their	M	0	0	0	0	0	0	0	0	0	0	1
Motor Vehicle Theft	F M	0 5	0	0	0	0	0	0	0	0	0	0
Arson	F	0	0	1 0	0	0	0	2	0	0	0	0
	М	0	0	0	0	0	0	0	2	0	0	0
Forgery & Counterfeiting	F M	0	0	0	0	0	0	0	0	0	0	0
Fraud	F	0	0	0	0	0	0	0	0	0	0	1
Embezzlement	M F	0	0	1 0	0	0	0	1 0	0	0 1	0	0
LIIIDEZZIGITIGIT	M	0	0	3	0	1	1	5	0	0	0	0
Stolen Property-Buy, Possess, Receive	F	0	0	0	0	0	0	0	0	0	0	0
Vandalism	M F	0	2 0	4 0	1	0	0	7 0	0	1 0	0	0
	М	0	0	0	0	0	0	0	0	0	1	1
Weapons-carrying, possession, etc	F M	0	0	0	0	0	0	0	0	0	0	0
Prostitution & Commercialized Vice	F	0	0	0	0	0	0	0	0	0	0	0
Other Say Offenses	M F	0	1	1	0	0	0	2	1	1	0	0
Other Sex Offenses	M	0	0	0	0	0	0	0	0	0 2	3	0
Drug Abuse Violations	F	0	0	0	0	0	0	0	2	1	1	0
Gambling	M F	0	0	0	0	0	0	0	1 0	0	0	0
	M	0	0	0	0	0	0	0	1	1	1	0
Offenses Against Family & Children	F M	0	0	0	0	0	0	1	0 4	0	1 4	0 5
Driving Under the Influence	F	0	0	0	0	0	0	0	0	0	0	0
Limon Laura	М	0	0	0	0	4	8	12	9	11	5	3
Liquor Laws	F M	0	0	0	0	0	0	3	1	0	0	0
Drunkeness	F	0	0	0	0	0	0	0	0	0	0	0
Disorderly Conduct	M F	0	2	0 0	0	0	0	2	0	0 1	2	3
2.33740Hy Conduct	М	0	0	0	0	0	0	0	0	0	0	0
Vagrancy	F	0	0	0	0	0	0	9	0	0	0	0
All Other Offenses (except Traffic)	M F	0	2	1 2	3	1	2 2	4	1 0	2	4 0	5 1
	М	0	0	0	0	0	0	0	0	0	0	0
Suspicion	F M	0	0	0	1	0	0	0	0	0	0	0
Curfew and Loitering Law Violations	F	0	0	0	0	0	0	0	0	0	0	0
Runaway	M F	0	0	1 1	2	0	0	3 1	0	0	0	0
•										-	-	-

West Wendover PD Arrests By Offenses and Age

22	23	24	25-29	30-34	35-39	40-44	45-49	50-54	55-59	60-64	over 64	Total >18	Grand Total
0 0	0	0	0	0	0 0	0	0	0	0	0	0	0	0
0	0	0	0	0	0	0	0	0	0	0	0	0	0
0	0	0	0	0	0	0	0	0	0	0	0	1	1
0	0	0	0	0	0	0	0	0	0	0	0	0 2	0 2
0	0	0	0	0	0	0	0	0	0	0	0	0	0
0	0 0	1 0	0	1 0	1 0	1 0	0	0	0	0	0 0	4 0	4 0
3	2	4 0	10 2	3 2	7 1	2	1	2	2	1 0	2	47 11	57 12
0	0	0	0	0	0	0	0	0	0	0	0	0	7
1	0	0	5	4	0 4	3	3	1	1	0	0	25	32
0	1 0	0	2	0	1 0	1 0	0	0	0	0	0	7	7
0	0	0	0	0	0	0	0	0	0	0	0	0	0
0	0 0	0 0	0	0	0	1 0	0	0	0	0	0	1 0	7 2
0 2	1	0 1	8 2	4	9	3 2	4	1 1	0	0	0 0	32 20	32 21
0	0	1	0	2	2	2	1	0	0	0	0	8	8
2	0	1	0	0	2	1	1	0	0	0	0	7	8
0	0	0	1 0	1	1 2	0	0	1 0	0	0	0	7	7 13
0	0	0	0	0	0	0	0	0	0	0	0	0	0
0	3 0	0	1	0	0 1	0	0	1 0	1 0	0	0	7 1	14 1
1	0	0	0	0 0	0	0	0 0	0 0	0	0	0 0	3	3 0
0	0	0	0	0	0	0	0	0	0	0	0	0	0
0	0	0	0	2	0	0	0	0	0	0	0	0 6	8
0	0	0	0	0	0	0	0	0	0	0	0	0 17	17
1	0	0	0	0	0	3	0	0	0	0	0	8	8
0	0 0	0	0	0	0	0 0	0	1 0	0	0	0	2 0	2 0
2	2	2	7 7	5 1	6 2	1 2	1	1	0	0	0 0	30 14	30 15
13	3	2	15	6	7	5	3	2	3	1	0	76	77
1	0	0	3	0	0	3	0	0	0	0	0	5 33	5 45
0	0	1 0	2	0	0	0	0	0	0	0	0	5 1	8
0	0	0	0	0	0	0	0	0	0	0	0	0	0
1 1	0 0	1 0	9	3 2	3	0 1	4 0	0	0	0	0	26 8	28 8
0	0	0	0	0	0	0	0	0	0	0	0	0	0
2	3	3	9	11	7	3	7	2	0	0	1	60	69
0	0	0	0	0	0	0	0	0	0	0	0	0	6
0	0	0	0	0	0	0	0	0	0	0	0	0	0 2
0	0	0	0	0	0	0	0	0	0	0	0	0	0
0	0 0	0 0	0 0	0 0	0 0	0 0	0 0	0 0	0	0 0	0 0	0 0	3
31	28	20	89	54	68	37	33	13	8	2	4	492	581

White Pine Co SO Arrests By Offenses and Age

Murder Manslaughter by Negligence Forcible Rape Robbery Aggravated Assault	M F M F M F M F	0 0 0 0 0 0 0	0 0 0 0 0	0 0 0 0 0	0 0 0	0 0 0	0 0	0 0	18 0 0	0	0	0
Manslaughter by Negligence Forcible Rape Robbery	M F M F M F	0 0 0 0	0 0 0 0	0 0 0	0						0	0
Forcible Rape Robbery	F M F M F	0 0 0 0	0 0 0	0		U			0	0	0	0
Robbery	F M F M F	0 0 0	0			0	0	0	0	0	0	0
Robbery	M F M F	0 0			0	0	0	0	0	0	0	0
	F M F	0		0	0	0	0	0	0	0	0	0
Aggravated Assault	F	_	0	0	0	0	0	0	0	0	0	0
Aggravated Assault		0	0	0	0	1	1	2	0	0	0	0
	IVI	3	0	0 6	<u> </u>	0 6	0 5	31	0	0	0	0
Other Assaults	F	0	1	2	1	2	2	8	0	0	0	0
Burglary	M F	0	0	0	1	0 1	3 1	4 2	0	0	0	0
Durgiary	M	2	2	4	2	1	5	16	2	0	1	0
LarcenyTheft	F	2	2	1	0	2	2	9	0	0	0	0
Motor Vehicle Theft	M F	0	0	0	1 1	1 0	1 0	3	0	0	0	0
Wilder Verliere Their	M	1	4	1	0	0	0	6	0	0	0	0
Arson	F	0	0	0	0	0	0	0	0	0	0	0
Forgery & Counterfeiting	M F	0	0	0	0	0	0	0	0	0	0	0
rongery a Godinerrenting	M	0	0	0	0	0	0	0	0	0	0	0
Fraud	F	0	0	0	0	0	0	0	0	0	0	0
Embezzlement	M F	0	0	0	0	0	0	0	0	0	0	0
	М	0	0	0	0	0	0	0	0	0	0	0
Stolen Property-Buy, Possess, Receive	F	0	0	7	0	0	0	19	0	0	0	0
Vandalism	M F	8 1	0 2	2	3	0	1 0	5	0	0	0	0
	М	0	0	0	0	0	0	0	0	0	0	1
Weapons-carrying, possession, etc	F M	0	0	0	0	0	0	0	0	0	0	0
Prostitution & Commercialized Vice	F	0	0	0	0	0	0	0	0	0	0	0
	М	0	1	0	0	0	0	1	0	0	1	1
Other Sex Offenses	F M	0	0	0	<u>0</u>	0	0	<u> </u>	0 5	0	0	0
Drug Abuse Violations	F	3	0	0	0	1	1	5	0	1	0	0
O analytin a	М	0	0	0	0	0	0	0	0	0	0	0
Gambling	F M	0	0	0 2	0	0	0 5	9	0	0	0	0
Offenses Against Family & Children	F	0	0	0	1	0	0	1	1	0	0	1
Driving Under the Influence	M F	0	0	0	0	0	1	1	3	3	1	1
Driving Under the Influence	M	0	0	0	0	0	0	3	0 10	0	0	0
Liquor Laws	F	0	0	0	0	1	0	1	0	0	0	0
Drunkonogo	M F	0	0	4 7	6 5	10 7	18 11	38 30	0	0	0	0
Drunkeness	M	2	6	4	4	5	4	25	0	0	1	0
Disorderly Conduct	F	0	0	10	1	1	1	13	0	1	0	0
Vagrancy	M F	0	0	0	0	0	0	0	0	0	0	0
vagrancy	M	4	6	13	3	15	13	54	0	0	0	0
All Other Offenses (except Traffic)	F	1	4	6	5	3	6	25	0	0	0	0
Suspicion	M F	0	0	1 1	3	0	2	6 1	0	0	0	0
	M	0	2	4	2	7	15	30	0	0	0	0
Curfew and Loitering Law Violations	F	0	1	6	7	9	7	30	0	0	0	0
Runaway	M F	0 0	0	2 10	2 3	4	3 4	11 20	0 0	0 0	0 0	0 0
GRAND TOTAL		27	38	93	58	83	112	411	21	10	6	4

White Pine Co SO Arrests By Offenses and Age

22	23	24	25-29	30-34	35-39	40-44	45-49	50-54	55-59	60-64	over 64	Total >18	Grand Total
0	1 0	0	0	0	0 0	0	0	0	0	0	0	1	1 0
0	0	0	0	0	0	0	0	0	0	0	0	0	0
0	0	0	0	0	0	0	0	0	0	0	0	0	0
0	0	0	0	0	0	0	0	0	0	0	0	0	0
0	0	0 0	0	0	0 0	0	0	0	0	0	0	0	0
0	0	1 0	0	0 0	1 0	0	0	0	0	0	0	2	4 0
0	0	0	0	1	1	0	0	0	0	0	0	2	33
0	0	0	0	0	0	0	0	0	0	0	0	0	8
0	0	0	0	0	0	0	0	0	0	0	0	0	2
0	0	0	0	1	1 1	1 0	0	0	0	0	0	6 1	22 10
1	0	0	0	0	0	0	0	0	0	0	0	1	4
0	0	0	0	0	0	0	0	0	0	0	0	0	6
0	0	0	0	0	0	0	0	0	0	0	0	0	0
0	0	0 0	0	0	0 0	0	0	0 0	0	0	0 0	0	0
0	0	0	0	0	0	0	0	0	0	0	0	0	0
0	0	0	0	0	0	0	0	0	0	0	0	0	0
0	0	0	0	0	0	0	0	0	0	0	0	1 0	0
0	0	0	0	0	0	0	0	0	0	0	0	0	0
0	0	0	1 0	0 1	0	1	0	0	0	0	0	2	21 6
0	0	0	0	0	0	0	0	0	0	0	1	2	2
0	0	0	0	0	0	0	0	0	0	0	0	0	0
0	0	0	0	0	0	0	0	0	0	0	0	0	0 5
0	0	0	0	1 0	0	0	0	1 0	0	0	0	0	0
0	0	1 1	2	2	2	3 0	1 0	0	0	0	0	17 4	18 9
0	0	0	0	0	0	0	0	0	0	0	0	0	0
0	0	0	0	0	6	0	0	1	0	0	0	30	39
0	1	0	0	1	2	0	1	1	1	0	0	9	10
4 0	3	1 2	3	3	10 1	8 2	4 2	1	3	3 0	1	52 7	53 7
0	0	0	0	0	0	2	1	0	0	0	0	19	22
0	0	0	0	0	0	0	0	0	0	0	0	0	38
0	0	0	0	0	0	0	0	0	0	0	0	0 15	30 40
0	2 0	0	3 0	0 1	2 2	4 0	1 0	0 1	1 0	1 0	0	5	18
0	0	0	0	0	0	0	0	0	0	0	0	0	0
0	0	1	1	1	2	2	3	0	1	0	0	11	65
0	0	0	0	0	1 0	1 0	1 0	0	0	0	0	3	28 6
0	0	0	0	0	0	0	0	0	0	0	0	0	1
0	0	0	0	0	0	0	0	0	0	0	0	0	30 30
0	0	0	0	0	0	0	0	0	0	0	0	0	11 20
5	7	8	14	21	32	30	18	5	6	4	4	195	606

Winnemucca PD Arrests By Offenses and Age

OFFENSE	SEX	10 & Under	11-12	13-14	15	16	17	Total <18	18	19	20	21
	M	0	0	0	0	0	0	0	0	0	0	0
Murder	F M	0	0	0	0	0	0	0	0	0	0	0
Manslaughter by Negligence	F	0	0	0	0	0	0	0	0	0	0	0
Forcible Rape	M F	0	0	0	0	0	0	0 0	0	0	0	0
i orobio rapo	M	0	0	0	0	0	0	0	0	0	0	0
Robbery	F M	0	0	0	0	0	0	0	0	0	0	0
Aggravated Assault	F	0	0	0	0	0	0	0	0	0	0	0
Other Assessin	М	0	0	1	0	1	0	2	0	0	3	0
Other Assaults	F M	0	0	2	1 1	1	0	5 2	0	0	0	0
Burglary	F	0	0	0	0	0	0	0	0	0	0	0
LarcenyTheft	M F	1 0	1	3	3	4	0	12 1	0 0	2	1 0	1 0
zarosny mor	M	0	0	2	0	1	0	3	2	1	0	0
Motor Vehicle Theft	F M	0	0	1	0	0	0	1 0	0	0	0	0
Arson	F	0	0	0	0	0	0	0	0	0	0	0
	М	0	0	0	0	0	0	0	0	0	0	0
Forgery & Counterfeiting	F M	0	0	0	0	0	0	0	0	0	0	0
Fraud	F	0	0	0	0	0	0	0	0	0	0	0
Embezzlement	M F	0	0	0	0	0	0	0 0	0	0	0	0
	М	0	0	0	1	0	0	1	0	0	0	0
Stolen Property-Buy, Possess, Receive	F M	0	1 0	0	0	0	0	0	0	0	0	0
Vandalism	F	0	0	0	0	0	0	0	0	0	0	0
N/a mana annina manasian ata	М	0	0	0	0	1	1	2	0	1	0	0
Weapons-carrying, possession, etc	F M	0	0	0	0	0	0	0	0	0	0	0
Prostitution & Commercialized Vice	F	0	0	0	0	0	0	0	0	0	0	0
Other Sex Offenses	M F	0	0	0	0	0	0	0 0	0	0	1 0	0
outer cox enerices	M	0	0	0	0	1	1	2	0	0	0	0
Drug Abuse Violations	F M	0	0	4	0	0	1 0	5 0	0	0	1 0	0
Gambling	F	0	0	0	0	0	0	0	0	0	0	0
Office and Assistant Feedille 9 Obildeen	М	0	0	0	0	0	0	0	0	0	0	0
Offenses Against Family & Children	F M	0	0	0	0	0	0	0	0	0	0	0
Driving Under the Influence	F	0	0	0	0	0	0	0	0	0	0	0
Liquor Laws	M F	0	0	0	2	2	3	7 5	1	6 0	1 0	0
	М	0	0	0	0	0	0	0	0	0	0	0
Drunkeness	F M	0	0	0	0	0	0 5	0	0	0	0	0
Disorderly Conduct	F	0	1	1	1	1	0	4	1	0	0	0
	М	0	0	0	0	0	0	0	0	0	0	0
Vagrancy	F M	0	0	0	2	0	0 2	7	0	3	0	0
All Other Offenses (except Traffic)	F	0	0	0	0	0	2	2	1	0	2	3
Suspicion	M F	0	0	0	0	0	0	0 0	0	0	0	0
	M	0	0	1	1	0	1	3	0	0	0	0
Curfew and Loitering Law Violations	F	0	0	0	0	1	0	1	0	0	0	0
Runaway	M F	0	0 1	1 1	6 2	2 2	1 1	10 7	0	0 0	0 0	0 0
GRAND TOTAL		1	5	19	22	22	23	92	9	17	10	7

Winnemucca PD Arrests By Offenses and Age

22	23	24	25-29	30-34	35-39	40-44	45-49	50-54	55-59	60-64	over 64	Total >18	Grand Total
1 0	0	0	1 0	0	0 0	0	0	1 0	0	0	0	3	3
0	0	0	0	0	0	0	0	0	0	0	0	0	0
0	0	0	0	0	0	0	0	0	0	0	0	0	0
0	0	0	0	0	0	0	0	0	0	0	0	0	0
0	0	0 0	0	0	0 0	0	0	0	0	0	0 0	0 0	0
0	0	0	0	0 0	0	0	0 0	0	0	0	0	0	0
5	1	1	7	6	7	4	3	0	0	0	1	38	40
0 1	0	0	3	1	0	0	0	0	0	0	0	9	14
0	0	0	0	0	0	0	0	0	0	0	0	0	0
0	0	0 1	0	0	1	2	1 0	1 0	0	0	0	9 1	21 2
0	0	0	0	0	0	0	0	0	0	0	0	3	6
0	0	0	0	0	0	0	0	0	0	0	0	0	0
0	0	0	0	0	0	0	0	0	0	0	0	0	0
1	0	0	0	1	1	1	0	0	0	0	0	4	4
0	0	0	0	0	1	0	0	0	0	0	0	1 0	1 0
0	0	0	0	0	0	1	0	0	0	0	0	1	1
1	0	0	0	0	0	1	0	0	0	0	0	4	5
0	0	0	0	0	0	0	0	0	1	0	0	1	2
1 0	0	0 0	0	0	0	0	0	0	0	0	0 0	2 0	2 0
0	0	0	0	1 0	0	0	0	0	0	0	0	2	4 0
0	0	0	0	0	0	0	0	0	0	0	0	0	0
0	0	0	0	0	0	0	0	0	0	0	0	0	2
0	0	0	0	0	0	0	0	0	0	0	0	0	0
0	0	0	2	1 1	0 2	0	0	0	0	0	0	3 7	5 12
0	0	0	0	0	0	0	0	0	0	0	0	0	0
0	0	0	0	0	1	0	0	0	0	0	0	1	1
0	0	0	9	0	0	0	0 5	0	0 2	0	0	0 28	0 29
0	0	0	1	0	1	2	2	0	1	0	0	7	7
0	0	0	0	0	0	0	1 0	0	0	0	0	9 1	16 6
0	0	0	0	0	0	0	0	1	0	0	0	1	1
0	0	0	7	0 4	7	0 5	1	1	1	0	0	33	41
0	0	1	0	2	0	0	1	0	0	1	0	6	10
0	0	0	0	0	0	0	0	0	0	0	0	0 0	0
2	0 1	0	3 2	6 2	8 1	6 4	4	2	1	0	1	39 18	46 20
0	0	0	0	0	0	0	0	0	0	0	0	0	0
0	0	0	0	0	0	0	0	0	0	0	0	0	3
0	0	0	0	0	0	0	0	0	0	0	0	0	1
0	0 0	0 0	0	0 0	0 0	0 0	0 0	0 0	0	0 0	0 0	0 0	10 7
12	6	4	36	33	35	30	20	10	7	2	2	240	332


Yerington PD Arrests By Offenses and Age

OFFENSE	SEX	10 & Under	11-12	13-14	15	16	17	Total <18	18	19	20	21
Murder	M F	0	0	0	0 0	0	0	0	0	0	0	0 0
indidei	M	0	0	0	0	0	0	0	0	0	0	0
Manslaughter by Negligence	F M	0	0	0	0	0	0	0	0	0	0	0
Forcible Rape	F	0	0	0	0	0	0	0	0	0	0	0
Robbery	M F	0	0	0	0	0	0	0	0	0	0	0
Tobbery	M	0	0	0	0	0	0	0	0	1	0	1
Aggravated Assault	F M	0	0	0	0	0	0	0	0	0	0	0
Other Assaults	F	0	0	0	0	0	0	0	0	0	0	0
Burglon	M F	0	0	0	0	0	0	0	0	0	0	0
Burglary	M	0	0	0	0	0	0	0	0	0	0	0
LarcenyTheft	F	0	0	0	0	0	0	0	0	0	0	0
Motor Vehicle Theft	M F	0	0	0	0	0	0	0	0	0	0	0
A == ==	М	0	0	0	0	0	0	0	0	0	0	0
Arson	F M	0	0	0	0	0	0	0	0	0	0	0
Forgery & Counterfeiting	F	0	0	0	0	0	0	0	0	0	0	0
Fraud	M F	0	0	0	0	0	0	0	0	0	0	0
	М	0	0	0	0	0	0	0	0	0	0	0
Embezzlement	F M	0	0	0	0	0	0	0	0	0	0	0
Stolen Property-Buy, Possess, Receive	F	0	0	0	0	0	0	0	0	0	0	0
Vandalism	M F	0	0	0	0	0	0	0	0	0	0	0
	М	0	0	0	0	0	0	0	0	0	0	0
Weapons-carrying, possession, etc	F M	0	0	0	0	0	0	0	0	0	0	0
Prostitution & Commercialized Vice	F	0	0	0	0	0	0	0	0	0	0	0
Other Sex Offenses	M F	0	0	0	0	0	0	0	0	0	0	0
Office GCX Offices	M	0	0	0	0	0	0	0	0	0	0	0
Drug Abuse Violations	F M	0	0	0	0	0	0	0	0	0	0	0
Gambling	F	0	0	0	0	0	0	0	0	0	0	0
Offenses Against Family & Children	M F	0	0	0	0	0	0	0	0	0	0	0
Offenses Against Family & Children	M	0	0	0	0	0	0	0	0	0	0	0
Driving Under the Influence	F	0	0	0	0	0	0	0	0	0	0	0
Liquor Laws	M F	0	0	0	0	0	0	0 0	0	0	0	0
	M	0	0	0	0	0	0	0	0	0	0	0
Drunkeness	F M	0	0	0	0	0	0	0	0	0	0	0
Disorderly Conduct	F	0	0	0	0	0	0	0	0	0	0	0
Vagrancy	M F	0	0	0	0	0	0	0	0	0	0	0
	М	0	0	0	0	1	0	1	1	0	0	1
All Other Offenses (except Traffic)	F M	0	0	0	0	0	0	0	0	0	0	0
Suspicion	F	0	0	0	0	0	0	0	0	0	0	0
Curfew and Loitering Law Violations	M F	0	0	0	0	0	0	0	0	0	0	0
-	М	0	0	0	0	0	0	0	0	0	0	0
Runaway	F	0	0	0	0	0	0	0	0	0	0	0
GRAND TOTAL		0	0	0	0	1	0	1	2	1	0	4

Yerington PD Arrests By Offenses and Age

22	23	24	25-29	30-34	35-39	40-44	45-49	50-54	55-59	60-64	over 64	Total >18	Grand Total
0 0	0	0	0	0	0	0	0	0	0	0	0	0	0
0	0	0	0	0	0	0	0	0	0	0	0	0	0
0	0	0	0	0	0	0	0	0	0	0	0	0	0
0	0	0	0	0	0	0	0	0	0	0	0	0	0
0	0	0	0	0	0	0	0	0	0	0	0	0	0
1 0	1 0	0	0	0 2	0	2	2	1 0	0	0	1 0	10 2	10 2
0	0	0	0	0	0	0	0	0	0	0	0	0	0
0	0	0	1	1	0	0	0	0	0	0	0	2	2
0	0	0	1	0	0	0	0	0	0	0	0	1	1
0	0	0	1	1	0	0	0	1	0	0	0	3	3
0	0 0	0	0	0	0	0	0	0	0	0	0	0	0
0	0	0	0	0	0	0	0	0	0	0	0	0	0
0	1	1	0	2	1	0	0	0	0	0	0	5	5
0	0	0	0	0	0	0	0	0	0	0	0	0	0
0	0	0	0	0	1	0	0	0	0	0	0	1	1
0	0 0	0	0	0	0	0	0	0	0	0	0	0	0
0	0	0	0	0	0	0	0	0	0	0	0	0	0
0	0	0	0	0	0	0	0	0	0	0	0	0	0
0	0	0	0	0	0	0	0	0	0	0	0	0	0
0	0	0	0	0	0	0	0	0	0	0	0	0	0
0	0 0	0	0	0	0	0	0	0	0	0	0	0	0
0	0	0	0	0 0	0	0	0	0	0	0	0	0	0
0	0	0	0	0	0	0	0	0	0	0	0	0	0
0	0	0	0	0	0	0	0	0	0	0	0	0	0
0	0	0	0	0	0	0	0	0	0	0	0	0	0
0	0	0	0	0	0	0	0	0	0	0	0	0	0
0	1 0	0	1 1	3 1	1 2	3 1	1 1	2	0	0	0	15 6	15 6
0	0	0	0	0	0	0	0	0	0	0	0	0	0
0	0	0	0	0	0	0	0	0	0	0	0	0	0
0	0	0	0	0	0	0	0	0	0	0	0	0	0
0	0 0	0	0	0	0	0 0	0	0	0	0	0	0	0
0	0	0	0	0	0	0	0	0	0	0	0	0	0
0	0	1	0	1	0	0	2	0	2	0	0	8	9
0	0	0	0	0	0	0	0	0	0	0	0	0	0
0	0	0	0	0	0	0	0	0	0	0	0	0	0
0	0 0	0	0	0	0	0	0	0	0	0	0	0	0
0	0	0	0	0	0	0	0	0	0	0	0	0	0
1	3	3	5	11	5	7	6	4	2	0	1	55	56

United States Flag at Hoover Dam



Hate Crimes

Hate Crimes

2001

--It shall be unlawful for any person, maliciously and with specific intent to intimidate, harass, cause physical injury, or damage real or personal property of another person because of that person's race, color, religion, ancestry, or national origin.--

In April, 1990, a federal mandate to collect and report hate/bias crimes was passed by Congress.

Unlike other Uniform Crime Reporting data, which account for actual reported numbers of definite offenses, hate crime reporting requires rather subjective opinions regarding sensitive issues. This requires various law enforcement administrators to develop and utilize viable and appropriate responsive policies.

Accurate data collection for hate crime requires proper training of enforcement personnel in incident recognition as well as cooperation and desire of enforcement communities to report these offenses without influence of special interest groups, media and politics.

Criteria for recognizing and reporting hate crimes have been prepared and distributed to all law enforcement agencies in Nevada. Enforcement personnel training is periodically offered by the Nevada UCR Program and the Federal Bureau of Investigation.

Information reported in this category includes the offense in relation to the bias incident, motivation (anti-race, anti-religion, anti-sexual orientation, anti-ethnicity, etc.) and identification of victims' and offenders' sex, race and ethnicity.

Nevada enforcement agencies reported 72 hate/bias incidents in 2001. There were 85 reported in 2000 and 74 in 1999.

Reported Hate Crimes

MONTH	AGENCY	OFFENSE	LOCATION	MOTIVATION (ANTI)	VICTIM/ NUMBER	OFFENDER/ NUMBER
January	Las Vegas Metro PD	Simple Assault	School/College	Anti-Homosexual	Individual - 1	White - 1
	Las Vegas Metro PD	Destruction/Vandalism				
		and Burglary	Residence/Home	Anti-Multi-Racial	Individual - 1	Unknown
	Las Vegas Metro PD	Destruction/Vandalism	Residence/Home	Anti-Jewish	Individual - 1	Unknown
	Las Vegas Metro PD	Forcible Rape	Residence/Home	Anti-Black	Individual - 2	Unknown
	Las Vegas Metro PD	Forcible Rape	Commercial/Office Bldg	Anti-Black	Individual - 2	White - 1
	Las Vegas Metro PD	Simple Assault	Highway/Alley/Street	Anti-Black	Individual - 1	White - 1
	Las Vegas Metro PD	Simple Assault	Highway/Alley/Street	Anti-Homosexual	Individual - 1	Unknown
	Washoe Co School	Destruction/Vandalism	Parking Lot/Garage	Anti-Black	Individual - 1	Unknown
	Washoe Co School	Destruction/Vandalism	School/College	Anti-Black	Society/Public	Unknown
	Washoe Co School	Destruction/Vandalism	School/College	Anti-Black	Society/Public	Unknown
	Washoe Co School	Intimidation	School/College	Anti-Multi-Racial	Society/Public	Unknown
	Las Vegas Metro PD	Destruction/Vandalism	Residence/Home	Anti-Asian	Individual - 1	Unknown
February	Reno PD	Simple Assault	Parking Lot/Garage	Anti-Hispanic	Individual - 2	White - 1
	Reno PD	Simple Assault	Specialty Store	Anti-Asian	Individual - 2	White - 3
	Reno PD	Destruction/Vandalism	Liquor Store	Anti-Arab	Business - 1	White - 1
	Las Vegas Metro PD	Simple Assault	Residence/Home	Anti-Black	Individual - 1	White/2
	Las Vegas Metro PD	Intimidation	Residence/Home	Anti-White	Individual - 3	Unknown
March	Las Vegas Metro PD	Intimidation	Residence/Home	Anti-Black	Individual - 1	White - 1
	Las Vegas Metro PD	Destruction/Vandalism	Residence/Home	Anti-Jewish	Individual - 1	White - 1
	Las Vegas Metro PD	Simple Assault	Residence/Home	Anti-Homosexual	Individual - 1	White - 1
	Las Vegas Metro PD	Simple Assault/Intimidation	Parking Lot/Garage	Anti-Black	Individual - 1	White - 1
April	Las Vegas Metro PD	Destruction/Vandalism	Residence/Home	Anti-Other Religion	Individual - 1	Unknown
	Las Vegas Metro PD	Simple Assault	Residence/Home	Anti-White	Individual - 2	Black - 3
	Las Vegas Metro PD	Destruction/Vandalism	Residence/Home	Anti-Jewish	Individual - 1	Unknown
	Las Vegas Metro PD	Intimidation	Residence/Home	Anti-Homosexual	Individual - 1	White - 2

MONTH	AGENCY	OFFENSE	LOCATION	MOTIVATION (ANTI)	VICTIM/ NUMBER	OFFENDER/ NUMBER
May	Reno PD	Simple Assault	Hotel/Motel/etc.	Anti-Other Ethnicity	Individual - 1	White - 1
,		Omple Assault	TIOLEN MICLEMENC.	(East Indian)	maividuai - I	vvnite - 1
,	Las Vegas Metro PD	Destruction/Vandalism	Residence/Home	Anti-Multi-Racial	Individual - 2	Unknown
		Burglary			marvidua: - 2	CIRIOWII
	Las Vegas Metro PD	Aggravated Assault	Residence/Home	Anti-Homosexual	Individual - 1	Unknown
	Nye County SO	Intimidation	Parking Lot/Garage	Anti-Black	Individual - 2	White - 1
	Washoe Co School	Intimidation	School/College	Anti-Jewish	Individual - 1	White - 1
June	North Las Vegas PD	Aggravated Assault	Highway/Alley/Street	Anti-White	Individual - 1	Black - 3
	Reno PD	Aggravated Assault	Bar/Night Club	Anti-Homosexual	Individual - 2	White - 3
		Destruction/Vandalism				
	Las Vegas Metro PD	Aggravated Assault	Restaurant	Anti-Hispanic	Individual - 1	White - 1
	Las Vegas Metro PD	Destruction/Vandalism	Residence/Home	Anti-Jewish	Individual - 1	Unknown
	Las Vegas Metro PD	Intimidation	Office Building	Anti-Hispanic	Individual - 1	Unknown
	Las Vegas Metro PD	Destruction/Vandalism	Grocery/Supermarket	Anti-Lesbian	Individual - 1	Black - 1
July	Las Vegas Metro PD	Simple Assault	Restaurant	Anti-Black	Individual - 1	White - 1
	Las Vegas Metro PD	Destruction/Vandalism	Residence/Home	Anti-Black	Individual - 1	Unknown
	Las Vegas Metro PD	Destruction/Vandalism	Church	Anti-Other Religion	Religious Org	White - 1
	Las Vegas Metro PD	Destruction/Vandalism	Church	Anti-Other Religion	Religious Org	White - 1
	Las Vegas Metro PD	Robbery	Office Building	Anti-Homosexual	Individual - 1	White - 1
	Las Vegas Metro PD	Burglary and	Residence/Home	Anti-Homosexual	Individual - 1	White - 3
		Aggravated Assault				
	Las Vegas Metro PD	Aggravated Assault	Hote/Motel/etc.	Anti-Black	Individual - 1	White - 1
	Las Vegas Metro PD	Burglary and	Parking Lot/Garage	Anti-Homosexual	Individual - 1	Unknown
		Larceny-Theft and				
		Destruction/Vandalism				
August	Las Vegas Metro PD	Destruction/Vandalism	Government/Public	Anti-Other Ethnicity	Business - 1	Unknown
			Building	(German)		•
	Las Vegas Metro PD	Destruction/Vandalism	Other/Unknown	Anti-Homosexual	Business - 1	Unknown
	Las Vegas Metro PD	Destruction/Vandalism	Residence/Home	Anti-Black	Individual - 2	Unknown
	Las Vegas Metro PD	Intimidation	Residence/Home	Anti-Black	Individual - 1	White - 1
	Las Vegas Metro PD	Destruction/Vandalism	Residence/Home	Anti-Jewish	Individual - 1	White - 1
	Las Vegas Metro PD	Destruction/Vandalism	Church	Anti-Other Religion	Religious Org	Unknown
	Las Vegas Metro PD	Destruction/Vandalism	Residence/Home	Anti-Black	Individual - 2	Unknown
	Las Vegas Metro PD	Aggravated Assault	Bar/Night Club	Anti-Homosexual	Individual - 1	Multi-Racial - 2
	Davis DD	Olympia Assault		(Gay)		
	Reno PD	Simple Assault	Residence/Home	Anti-Hispanic	Individual - 1	White - 1
Cantambas	Nye PD	Destruction/Vandalism	Residence/Home	Anti-Black	Individual - 2	White - 1
September	Las Vegas Metro PD	Simple Assault	Restaurant	Anti-Other Ethnicity	Individual - 2	White - 2
	North Lea Veges RD	Aggreyisted Assemble	Decidence/Users	(Iranian)	landbatation 1 4	NAM 14 - 4
	North Las Vegas PD North Las Vegas PD	Aggravated Assault	Residence/Home	Anti-Hispanic	Individual - 1	White - 1
	Washoe Co School	Simple Assault	Highway/Alley/Sreet	Anti-Homosexual	Individual - 2	White - 4
	Washioe Co School	Simple Assault	School/College	Anti-White	Individual - 1	White - 5
	Washoe Co School	Intimidation	Other/Unknown	Anti-Black	المطالبة المدام	(Hispanic)
October	Las Vegas Metro PD	Simple Assault	Restaurant	Anti-Diack Anti-Other Ethnicity	Individual - 1 Individual - 2	White - 1
October	Las vegas Metto FD	Oillibio Vasadir	Restaurant	1	individual - Z	White - 2
	North Las Vegas PD	Aggravated Assault	Residence/Home	(Iranian) Anti-Hispanic	Individual - 1	White - 1
	North Las Vegas PD	Intimidation	Highway/Alley/Sreet	Anti-Homosexual	Individual - 1	White - 4
	Washoe Co School	Simple Assault	School/College	Anti-White	Individual - 2	White - 5
		Jampio Addault	- Solicon College	, alti-AALIIC	I I I I I I I I I I I I I I I I I I I	(Hispanic)
	Washoe Co School	Intimidation	Other/Unknown	Anti-Black	Individual - 1	White - 1
			Caron Girdiowii	, with-black	III GIVIGUAI - I	A41116 - 1
				,		
				100		1
	1	1	1	1 3	l	1

MONTH	AGENCY	OFFENSE	LOCATION	MOTIVATION (ANTI)	VICTIM/ NUMBER	OFFENDER/ NUMBER
November December	Las Vegas Metro PD Las Vegas Metro PD Las Vegas Metro PD West Wendover PD Reno PD Las Vegas Metro PD	Intimidation Simple Assault Simple Assault Simple Assault Destruction/Vandalism Destruction/Vandalism	Residence/Home Other/Unknown Highway/Alley/Street Parking Lot/Garage Other/Unknown Residence/Home	Anti-Black Anti-Black Anti-Black Anti-Other Ethnicity (Persian) Anti- Homosexual Anti-Other Ethnicity (Iranian)	Individual - 1 Individual - 1 Individual - 1 Individual - 2 Business Individual - 5	Unknown White - 1 White - 1 White - 1 Unknown Unknown - 4
	Las Vegas Metro PD Las Vegas Metro PD	Intimidation Intimidation	Residence/Home Bank/Savings & Loan	Anti-Mental Disability Anti-Black	Individual - 1 Individual - 1	Multi-Racial - 2 White - 1
			The state of the s			
-						
÷						

American Eagle



Drug/Liquor Arrests

ARRESTS - DRUG AND LIQUOR VIOLATIONS

2001

Due to the nature of the violations, along with exceptional interest and concern by public officials and citizens of Nevada, a special review is provided for drug and alcohol-related arrests. Tables on the following pages display the number and age of people arrested in 2001. Nevada Highway Patrol numbers are provided separately.

The information provided here should be of interest to social agencies involved in the study of drugs and alcohol problems in Nevada. The information pinpoints the predominant drug and liquor arrests in Nevada by age and identifies potential problem areas.

Nevada drug arrests for all agencies totalled 10,813 (includes arrests by Nevada Highway Patrol (NHP) and Nevada Division of Investigations (NDI). DUI arrests for all agencies totalled 11,709 (includes arrests by NHP).

Facts revealed by the table on drug violations for county and municipal agencies:

- **84**.32% of juvenile arrests involved possession violations, 15.68% involved sale / manufacturing.
- 69.38% of adult arrests involved possession violations, 30.62% involved sale / manufacturing.
- -- Of the 10,028 total drug arrests, 8,048 were male and 1,980 were female.
- -- The age group 21-29 accounted for most drug possession violations at 2,025 (28.2%).
- The age group 21-29 accounted for most drug sales/manufacturing violations at 960 (33.7%).

Facts revealed by the table on liquor violations for county and municipal agencies:

- 95.4% of juvenile arrests involved liquor laws, 4.6% were for driving under the influence (DUI).
- 41.1% of adult arrests involved liquor laws, 9.0% were for driving under the influence (DUI).
- -- A total of 8,987 adults were arrested for DUI, 73 juveniles were arrested.
- **--** Of 9,060 DUI arrests in 2001, 7,490 were male, 1,570 were female.

Facts revealed by the tables on drug and DUI arrests for the Nevada Highway Patrol:

- -- A total of 910 drug arrests and 2,954 DUI arrests.
- **--** Of NHP drug arrests, 97.7% involved persons 18 years of age and older.
- Of NHP DUI arrests, 99.7% involved persons 18 years of age and older.
- The age group 21-29 accounted for most NHP drug arrests with 343 (39.9%).
- -- The age group 30-39 accounted for most NHP DUI arrests with 865 (30.0%).

Facts revealed by the tables on drug arrests by NDI

- The age group 30-39 accounted for most NDI drug arrests with 83 (28.0%)
- A total of 296 drug arrests .

County and Municipal Drug and Liquor Arrests by Age - 2001


Age	Sales & Manufacturing	Possession	Total	DUI	Liquor Laws	Total	Total Drug & Liquor Arrests
Under 10	0	3	3	2	1	3	6
10-12	10	53	63	1	15	16	79
13-14	48	292	340	4	157	161	501
15	52	249	301	3	277	280	581
16	47	280	327	17	405	422	749
17	73	360	433	46	658	704	1,137
Total Juvenile Arrests	230	1,237	1,467	73	1,513	1,586	3,053
		.,	.,		.,	1,000	3,000
18	122	369	491	143	612	755	1,246
19	147	344	491	191	714	905	1,396
20	152	301	453	207	593	800	1,253
21-29	960	2,025	2,985	2,599	1,071	3,670	6,655
30-39	749	1,747	2,496	2,598	1,207	3,805	6,301
40-49	400	987	1,387	2,053	1,360	3,413	4,800
50-59	80	148	228	896	525	1,421	1,649
60 & Over	11	19	30	300	167	467	497
Total Adult Arrests	2,621	5,940	8,561	8,987	6,249	15,236	23,797
Grand Total	2,851	7,177	10,028	9,060	7,762	16,822	26,850

			Nevac	la Divi	sion (of Inve	estiga	ation A	rrests	for D	rug \	/iolati	ons, 2	001				
		<10	10-12	13-14	15	16	17	Total <18	18	19	20	21-29	30-39	40-49	50-59	60+	Total >18	Total All Ages
Sales/Manufacturing Violations																		
Opium or cocaine and their derivatives (morphine, heroin,	м	0	0	0	0	0	0	0	0	7	1	16	16	6	2	0	48	48
	F	0	0	0	0	1	0	1	0	0	0	5	3	4	1	0	13	14
Marijuana I	М	0	0	5	0	0	0	5	2	2	1	5	2	1	0	1	14	19
I	F	0	0	0	0	0	0	0	0	1	1	1	2	3	0	0	8	8
Synthetic narcotics - Manufactured narcotics that can cause true drug	М	0	0	0	0	2	0	2	1	2	0	15	11	7	4	0	40	42
addiction (Demerol, meth)	F	0	0	0	0	0	0	0	0	1	0	3	8	1	0	0	13	13
Other dangerous, non-	М	0	0	0	0	0	0	0	0	1	0	1	1	0	0	0	3	3
(barbiturates, Benzedrine)	F	0	0	0	0	0	0	0	0	1	0	0	0	0	0	0	1	1
Total Sales & Manufacturing		0	0	5	0	3	0	8	3	15	3	46	43	22	7	1	140	148
	M	0	0	0	1	0	1	2	1	2	1	10	10	3	0	0	0 27	29
(morphine, heroin, codeine)	F	0	0	0	0	0	1	1	0	1	1	2	10	7	2	0	23	24
Marijuana I	м	0	0	4	4	5	4	17	5	4	0	7	7	3	2	0	28	45
I	F	0	0	0	2	0	1	3	0	0	3	7	3	2	1	0	16	19
Synthetic narcotics - Manufactured narcotics that can cause true drug	М	0	0	0	0	0	0	0	1	5	0	4	4	2	1	0	17	17
addiction (Demerol, meth)	F	0	0	0	0	0	1	1	1	0	0	1	6	2	0	0	10	11
Other dangerous, non- narcotic drugs	М	0	0	0	0	0	0	0	0	0	0	1	0	1	1	0	3	3
(barbiturates, Benzedrine)	F	0	0	0	0	0	0	0	0	0	0	0	0	0	0	0	0	0
Total Possession		0	0	4	7	5	8	24	8	12	5	32	40	20	7	0	124	148
Total		0	0	9	7	8	8	32	11	27	8	78	83	42	14	1	264	296

			Nev	ada	High	way F	Patrol	Drug	Arre	sts	by Co	ounty	//Age	, 200	1			
	<10	10-12	13-14	15	16	17	Total <18	18	19	20	21-29	30-39	40-49	50-59	60+	Total >18	Age Unknown	Total All Ages
Carson	0	0	0	0	0	0	0	0	1	0	8	9	10	1	0	29	0	29
Churchill	0	2	0	0	0	0	2	0	0	0	18	7	13	1	0	39	2	43
Clark	0	0	1	0	1	0	2	5	13	0	104	74	50	7	2	255	18	275
Douglas	0	0	0	0	0	0	0	0	2	0	3	0	2	0	0	7	1	8
Elko	0	0	0	0	0	0	0	2	4	0	14	4	1	0	6	31	3	34
Esmeralda	0	0	0	0	0	0	0	1	0	0	6	6	3	0	3	19	0	19
Eureka	0	0	0	0	0	0	0	0	0	0	11	0	1	2	0	14	0	14
Humboldt	0	0	0	0	0	0	0	0	1	0	14	5	3	1	2	26	5	31
Lander	0	0	0	0	0	2	2	0	7	0	6	1	0	0	0	14	2	18
Lincoln	0	0	0	0	0	0	0	1	0	0	3	2	0	0	0	6	0	6
Lyon	0	0	0	0	0	0	0	0	1	0	7	8	4	1	1	22	0	22
Mineral	0	0	0	0	0	0	0	0	0	0	7	3	7	0	1	18	0	18
Nye	0	0	0	0	0	0	0	0	0	0	4	6	2	1	2	15	1	16
Pershing	0	0	0	0	0	0	0	0	0	0	2	2	0	1	0	5	0	5
Storey	0	0	0	0	0	0	0	0	0	0	1	0	0	0	0	1	0	1
Washoe	0	0	0	5	0	8	13	8	9	0	94	78	53	17	2	261	15	289
White Pine	0	0	0	0	0	0	0	0	0	0	2	1	1	0	0	4	0	4
Unk County*	0	0	0	0	0	1	1	1	4	0	39	15	12	2	0	73	4	78
Total	0	2	1	5	1	11	20	18	42	0	343	221	162	34	19	839	51	910

			1	Neva	da Hi	ghwa	ay Patr	ol DU	l Arr	ests	by C	ount	y/Ag	e, 200	01			
	<10	10-12	13-14	15	16	17	Total <18	18	19	20	21-29	30-39	40-49	50-59	60+	Total >18	Age Unknown	Total All Ages
Carson	0	0	0	0	1	0	1	2	2	0	39	64	82	30	17	236	2	239
Churchill	0	0	0	0	0	0	0	0	0	0	12	19	13	10	3	57	0	57
Clark	0	0	0	0	0	0	0	2	11	0	417	382	239	87	31	1,169	28	1,197
Douglas	0	0	0	0	0	1	1	0	3	0	18	18	24	13	1	77	2	80
Elko	0	0	0	0	0	0	0	2	0	0	31	34	37	15	8	127	5	132
Esmeralda	0	0	0	0	0	0	0	0	0	0	1	2	2	1	3	9	0	9
Eureka	0	0	0	0	0	0	0	0	0	0	1	1	1	0	1	4	0	4
Humboldt	0	0	0	0	1	0	1	0	0	0	12	7	18	7	2	46	2	49
Lander	0	0	0	0	0	0	0	0	0	0	5	4	5	2	1	17	0	17
Lincoln	0	0	0	0	0	0	0	0	0	0	2	3	5	0	2	12	0	12
Lyon	0	0	0	0	0	1	1	1	2	0	18	31	41	9	4	106	2	109
Mineral	0	0	0	0	0	0	0	0	0	0	0	3	4	3	1	11	1	12
Nye	0	0	0	0	0	0	0	0	0	0	8	13	21	8	3	53	0	53
Pershing	0	0	0	0	0	0	0	0	0	0	4	2	2	1	0	9	0	9
Storey	0	0	0	0	0	0	0	0	0	0	1	0	0	2	0	3	0	3
Washoe	0	0	0	1	1	2	4	12	12	0	207	202	184	78	22	717	23	744
White Pine	0	0	0	0	0	0	0	0	0	0	0	6	2	3	0	11	0	11
Unknown Co	0	0	1	0	0	0	1	1	3	0	65	74	42	16	9	210	6	217
Total	0	0	1	1	3	4	9	20	33	0	841	865	722	285	108	2,874	71	2954

Jefferson Memorial - Washington D $\mathcal C$



Stolen Property

STOLEN AND RECOVERED PROPERTY VALUES

2001

Supplementary reports relating to stolen and recovered property provide information on the estimated value of such property. Investigating officers have the obligation to assess the value of property stolen and recovered in each crime index offense. Officers are guided by the following instructions:

- 1. Use fair market value for items subject to depreciation
- 2. Use wholesale cost of goods stolen from retail establishments
- 3. Use victim's evaluation of non-depreciable items
- 4. Use cost of replacement to victims for new or almost new items

There was over \$181 million dollars worth of property reported stolen in Nevada during 2001. This value does not include the value of property damaged due to vandalism, malicious mischief or arson. Following are some pertinent facts regarding stolen property in Nevada in 2001:

- Property stolen totaled \$181,721,890
- Property recovered totaled \$39,752,745
- The rate of recovery was 21.8
- The property type with the highest recovery percentage was motor vehicles at 48.65%
- The average rate of recovery for property stolen excluding motor vehicles was 2.89
- -- Stolen property, excluding motor vehicles, was valued at \$106,335,303 with \$3,074,061 recovered

148

Breakdown by Type and Value of Property Stolen and Recovered

Property Type	199	97	199	8	199	9	200	0	200)1
			Stolen	Recovered	Stolen	Recovered	Stolen	Recovered	Stolen	Recovered
Currency, Notes, Etc	\$11,442,974	\$315,087	\$15,626,405	\$201,631	\$15,107,180	\$130,677	\$15,543,755	\$400,663	\$19,313,306	\$189,382
Jewelry, Precious Metals	\$21,675,851	\$958,392	\$19,112,906	\$691,038	\$15,252,607	\$573,894	\$15,669,206	\$377,306	\$23,888,197	\$363,900
Clothing & Furs	\$3,199,253	\$378,599	\$3,916,724	\$377,405	\$3,040,100	\$239,740	\$4,562,063	\$371,402	\$3,237,617	\$325,351
Locally Stolen Motor Vehicles	\$97,451,327	\$60,034,303	\$101,053,201	\$50,014,196	\$62,908,487	\$39,935,047	\$55,873,455	\$32,600,713	\$75,386,587	\$36,678,685
Office Equipment	\$5,077,592	\$253,569	\$5,264,697	\$124,951	\$4,236,565	\$180,797	\$5,146,771	\$250,954	\$4,298,960	\$131,967
TVs, Radios, VCRs, Cameras	\$11,056,168	\$422,593	\$9,617,768	\$253,275	\$9,776,186	\$252,785	\$10,711,999	\$319,684	\$11,662,327	\$244,505
Firearms	\$1,381,235	\$165,470	\$1,446,103	\$111,925	\$895,979	\$121,846	\$950,716	\$88,925	\$1,028,364	\$65,128
Household Goods	\$2,907,874	\$95,147	\$2,381,701	\$112,021	\$1,791,135	\$95,958	\$2,175,631	\$82,325	\$2,167,093	\$169,572
Consumable Goods	\$430,440	\$118,568	\$344,583	\$72,636	\$1,753,576	\$972,517	\$710,198	\$89,111	\$7,240,303	\$157,787
Livestock	\$178,426	\$10,851	\$108,822	\$14,837	\$670,502	\$32,838	\$590,571	\$134,573	\$51,908	\$5,216
Miscellaneous	\$34,825,382	\$2,304,047	\$31,817,674	\$1,652,030	\$26,778,617	\$2,313,272	\$29,638,367	\$1,961,428	\$33,447,226	\$1,421,254
	ı	,		ı		ı		,		
Total	\$189,626,522	\$65,056,626	\$190,690,584	\$53,625,945	\$142,210,934	\$44,849,372	\$141,572,731	\$36,677,083	\$181,721,890	\$39,752,745

Property Type	Boulder PD	Carlin PD	Carson SO	Churchill SO	Clark Co Schl Dist PD	Douglas SO	Elko PD	Elko SO	Esmeralda SO
Currency				——————————————————————————————————————		· · · · · · · · · · · · · · · · · · ·	· · · · · · · · · · · · · · · · · · ·		· · · · · · · · · · · · · · · · · · ·
Stolen	\$11,785	\$2,522	\$92,973	\$9,475	\$19,991	\$97,169	\$74,653	\$57,837	\$0
Recovered	\$1,220	\$0	\$4,432	\$0	\$1,355	\$7,916	\$1,087	\$64	\$0
% Recovered	10.4%	0.0%	4.8%	0.0%	6.8%	8.1%	1.5%	0.1%	0.0%
Jewelry				····					
Stolen	\$155,974	\$450	\$370,952	\$7,911	\$8,397	\$170,925	\$36,070	\$20,272	\$0
Recovered	\$44,110	\$ 0	\$7,134	\$700	\$305	\$26,363	\$923	\$5,700	\$0
% Recovered	28.3%	0.0%	1.9%	8.8%	3.6%	15.4%	2.6%	28.1%	0.0%
Clothing									0.070
Stolen	\$50	\$0 .	\$15,118	\$813	\$2,227	\$14,447	\$5,115	\$632	\$0
Recovered	\$0	\$0	\$23,321	\$198	\$0	\$732	\$605	\$0	\$0
% Recovered	0.0%	0.0%	154.3%	24.4%	0.0%	5.1%	11.8%	0.0%	0.0%
Motor Vehicle				211170	0.070	0.170	11.070	0.078	0.076
Stolen	\$118,570	\$80,225	\$447,955	\$93,600	\$306,900	\$411,500	\$276,024	\$262,280	\$7,500
Recovered	\$52,875	\$71,000	\$230,898	\$48,600	\$224,300	\$369,600	\$270,024	\$135,300	\$7,500 \$7,500
% Recovered	44.6%	88.5%	51.5%	51.9%	73.1%	89.8%	79.8%	51.6%	100.0%
Office Equipm			01.070	01.070	70.170	03.070	13.070	31.076	100.0%
Stolen	\$9,168	\$0	\$14,172	\$2,400	\$110,547	\$3,277	\$13,120	¢ E 704	eo.
Recovered	\$0	\$0	\$0	Ψ 2 ,400	\$1,200	\$3,277 \$80	\$13,120	\$5,781	\$0
% Recovered	0.0%	0.0%	0.0%	0.0%	1.1%	2.4%	•	\$0	\$0
TV, VCR, Came		0.070	0.070	0.070	1.176	2.470	1.5%	0.0%	0.0%
Stolen	\$40,188	\$3,400	\$157,379	\$18,660	¢442 704	£4.44 £40	\$50.007	644 470	A
Recovered	\$1,075	\$5, 4 00	\$9,783	\$10,000	\$143,781 \$4,503	\$141,648	\$58,987	\$11,173	\$500
% Recovered	۶۱,073 2.7%	16.2%	49,763 6.2%	2.8%	\$4,593 3.39/	\$2,932	\$4,422	\$1,470	\$0
Firearm	2.1 /0	10.276	0.276	2.0%	3.2%	2.1%	7.5%	13.2%	0.0%
Stolen	\$3,704	\$100	\$29,266	\$3,955	\$0	£02 700	60.045	60.070	40
Recovered	\$300	\$0	\$1,050		•	\$23,782	\$9,645	\$2,972	\$0
% Recovered	8.1%	0.0%	3.6%	\$2,750	\$0 0.0%	\$3,793	\$3,250	\$507	\$0
Household Go		0.076	3.0%	69.5%	0.0%	15.9%	33.7%	17.1%	0.0%
Stolen	\$840	\$0	¢40.740	622 242	*	640.040	040.000	40.074	•
Recovered		· ·	\$19,718	\$33,212	\$0	\$18,240	\$13,680	\$3,971	\$0
% Recovered	\$0 0.00/	\$0 0.00/	\$230	\$28,860	\$0 2.20/	\$109	\$239	\$60	\$0
Consumable G	0.0%	0.0%	1.2%	86.9%	0.0%	0.6%	1.7%	1.5%	0.0%
	-0040	0504	04.075	A E 000	44.000	40.000	***		
Stolen Recovered	\$0 \$450	\$584	\$4,375	\$5,068	\$1,863	\$2,328	\$11,468	\$23,500	\$0
	\$150	\$338	\$2,817	\$1,808	\$15	\$1,112	\$1,004	\$2,512	\$0
% Recovered Livestock	0.0%	57.9%	64.4%	35.7%	0.8%	47.8%	8.8%	10.7%	0.0%
		64.070	***	A 4 A 0=					
Stolen	\$0	\$1,870	\$299	\$1,965	\$0	\$1,800	\$0	\$1,500	\$0
Recovered	\$0	\$0	\$0	\$1,600	\$0	\$0	\$0	\$0	\$0
% Recovered	0.0%	0.0%	0.0%	81.4%	0.0%	0.0%	0.0%	0.0%	0.0%
Misc.				*					
Stolen	\$123,420	\$29,596	\$555,319	\$111,178	\$307,726	\$224,014	\$133,476	\$78,836	\$15,120
Recovered	\$9,070	\$24,632	\$0 2.20/	\$10,379	\$32,825	\$38,161	\$23,768	\$11,806	\$20
% Recovered	7.3%	83.2%	0.0%	9.3%	10.7%	17.0%	17.8%	15.0%	0.1%
TOTALS									
Stolen	\$463,700	\$118,747	\$1,707,526	\$288,237	\$901,431	\$1,109,130	\$632,238	\$468,754	\$23,120
Recovered	\$108,800	\$96,520	\$279,665	\$95,412	\$264,593	\$450,798	\$255,747	\$157,419	\$7,520
% Recovered	23.5%	81.3%	16.4%	33.1%	29.4%	40.6%	40.5%	33.6%	32.5%

Property Type	Eureka SO	Fallon PD	Henderson PD	Humboldt SO	Lander SO	LV Metro PD	Lincoln SO	Lovelock PD	Lyon SO
Currency			· · · · · · · · · · · · · · · · · · ·					······································	
Stolen	\$2,595	\$13,383	\$889,186	\$18,388	\$1,194	\$15,079,356	\$2,627	\$1,740	\$153,387
Recovered	\$5	\$0	\$7,668	\$0	\$210	\$86,423	\$0	\$58	\$29,514
% Recovered	0.2%	0.0%	0.9%	0.0%	17.6%	0.6%	0.0%	3.3%	19.2%
Jewelry			····				0.070	0.070	10.270
Stolen	\$3,300	\$12,157	\$1,646,148	\$52,290	\$1,400	\$18,256,815	\$0	\$0	\$110,569
Recovered	\$0	\$4,052	\$61,086	\$0	\$0	\$139,763	\$0	\$0	\$9,440
% Recovered	0.0%	33.3%	3.7%	0.0%	0.0%	0.8%	0.0%	0.0%	8.5%
Clothing								0.070	0.070
Stolen	\$0	\$1,188	\$153,551	\$600	\$2	\$2,412,369	\$0	\$230	\$6,687
Recovered	\$0	\$3,080	\$19,345	\$0	\$1	\$244,819	\$0	\$79	\$128
% Recovered	0.0%	259.3%	12.6%	0.0%	50.0%	10.1%	0.0%	34.3%	1.9%
Motor Vehicle						,	0.070	04.070	1.070
Stolen	\$6,000	\$86,300	\$10,900,517	\$54,357	\$5,001	\$39,035,460	\$26,001	\$39,500	\$223,652
Recovered	\$6,000	\$52,300	\$8,504,902	\$27,500	\$5,001	\$9,077,209	\$1	\$0	\$169,725
% Recovered	100.0%	60.6%	78.0%	50.6%	100.0%	23.3%	0.0%	•	75.9%
Office Equipm						20.070	0.070	0.070	7 0.0 70
Stolen	\$0	\$487	\$334,263	\$6,648	\$655	\$3,127,354	\$219	\$0	\$6,253
Recovered	\$0	\$120	\$6,416	\$45	\$50	\$89,640	\$100	\$0	\$10
% Recovered	0.0%	24.6%	1.9%	0.7%	7.6%	2.9%	45.7%	0.0%	0.2%
TV, VCR, Cam					7.070	2.570	40.170	0.076	0.270
Stolen	\$38	\$6,906	\$811,729	\$14,245	\$18,276	\$6,549,489	\$1,599	\$3,492	\$61,421
Recovered	\$37	\$0	\$28,732	\$2,045	\$28	\$75,715	ψ1,033 \$1	\$247	\$7,144
% Recovered	97.4%	0.0%	3.5%	14.4%	0.2%	1.2%	0.1%	•	11.6%
Firearm			0.070	7 11 170	0.270	1.270	0.170	7.170	11.078
Stolen	\$0	\$1,560	\$84,097	\$3,415	\$321	\$547,372	\$950	\$300	\$16,948
Recovered	\$0	\$260	\$14,025	\$0	\$0	\$10,695	\$0	\$0	\$3,394
% Recovered	0.0%	16.7%	16.7%	0.0%	0.0%	2.0%	0.0%		20.0%
Household Go		, , ,	10,0	0.070	0.070	2.070	0.070	0.076	20.0 /8
Stolen	\$4,295	\$5,157	\$80,592	\$25,230	\$1,960	\$1,085,735	\$392	\$280	\$22,319
Recovered	\$0	\$0	\$12,739	\$6,000	\$215	\$21,093	\$0 \$0	\$260 \$50	\$22,319
% Recovered	0.0%	0.0%	15.8%	23.8%	11.0%	1.9%	0.0%		0.0%
Consumable (0.070	10.070	20.070	11.070	1.370	0.076	17.970	0.076
Stolen	\$0	\$367	\$32,989	\$2,066	\$644	\$490,834	\$60	\$1,968	\$ 0.020
Recovered	\$0	\$182	\$12,186	\$0	\$0	\$115,401	\$16	\$1,500 \$53	\$9,928 \$1,422
% Recovered	0.0%	49.6%	36.9%	0.0%	0.0%	23.5%	26.7%		\$1,423
Livestock	0.070	40.070	00.070	0.070	0.070	23.376	20.776	2.170	14.3%
Stolen	\$0	\$0	\$3,850	\$0	\$1,000	\$14,909	\$0	\$50	66 270
Recovered	\$0	\$0	\$0	\$ 0	\$0	\$1 4 ,909	\$0 \$0	\$50 \$0	\$6,370 \$3,600
% Recovered	0.0%	0.0%	0.0%	0.0%	0.0%	0.0%	0.0%		\$3,600
Misc.	0.070	0.070	0.070	0.070	0.070	0.078	0.076	0.0%	56.5%
Stolen	\$1,574	\$53,561	\$2,066,376	\$101,852	\$21,040	\$19,924,613	\$6,270	\$6,640	\$448,858
Recovered	\$1,000	\$3,691	\$44,848	\$7,300	\$1,281	\$622,741	\$0,270	\$6,640 \$950	
% Recovered	63.5%	6.9%	2.2%		6.1%		هو 0.0%		\$11,530 2.6%
TOTALS	33.570	3.070	2.2.70	1.2.70	3.170	5.176	0.076	17.370	2.076
Stolen	\$17,802	\$181,066	\$17,003,298	\$279,091	\$51,493	\$106,524,306	¢30 110	\$54.200	\$4 066 202
Recovered	\$7,042	\$63,685	\$8,711,947	\$42,890	\$6,786		\$38,118	\$54,200 \$1,437	\$1,066,392
% Recovered	39.6%	35.2%	51.2%	15.4%	13.2%	\$10,483,502 9.8%	\$118 0.3%	\$1,437 2.7%	\$235,907
,	33.076	33.2 /0	31.270	10.470	13.476	9.0%	0.3%	2.7%	22.1%

Property Type	Mesquite PD	Mineral SO	NLVPD	Nye SO	Pershing SO	Reno PD	Sparks PD	Storey SO	TMCC PD	UNLV PD
Currency										
Stolen	\$4,408	\$8,626	\$1,572,407	\$22,143	\$1,683	\$651,191	\$218,372	\$16,254	\$0	\$34.100
Recovered	\$1,738	\$700	\$6,550	\$0	\$1,162	\$9,808	\$15,173	\$10,234	\$0 \$0	\$34,190
% Recovered	39.4%	8.1%	0.4%	0.0%	69.0%	1.5%	6.9%	0.0%	•	\$40 0.49/
Jewelry	-			0.070	00.070	1.070	0.370	0.076	0.0%	0.1%
Stolen	\$12,172	\$1,440	\$1,415,213	\$19,580	\$13,891	\$713,061	\$453,730	\$54,711	\$0	\$4.4.202
Recovered	\$20	\$0	\$19,112	\$9,180	\$0	\$8,440	\$11,170	\$04,711	\$0 \$0	\$14,383
% Recovered	0.2%	0.0%	1.4%	46.9%	0.0%	1.2%	2.5%	0.0%		\$0
Clothing		0.070	1.170	10.070	0.070	1.270	2.376	0.076	0.0%	0.0%
Stolen	\$1,254	\$5,830	\$176,480	\$500	\$200	\$329,816	\$45,649	\$4,689	660	\$7.57 0
Recovered	\$14	\$0	\$6,506	\$0	\$0	\$12,945	\$8,496	\$00, 4 ¢	\$62 \$0	\$7,572
% Recovered	1.1%	0.0%	3.7%	0.0%	0.0%	3.9%	18.6%	0.0%	•	\$1
Motor Vehicle		0.070	0.170	0.070	0.070	3.370	10.076	0.0%	0.0%	0.0%
Stolen	\$116,150	\$0	\$12,318,147	\$171,883	\$30,800	\$6,736,762	\$2,237,530	\$2.4.200	¢ 0	6406 470
Recovered	\$61,500	\$0	\$9,378,092	\$149,583	\$22,800	\$5,735,762 \$5,298,050		\$34,200	\$0 \$0	\$126,172
% Recovered	52.9%	0.0%	76.1%	87.0%	74.0%	78.6%	\$1,862,294	\$26,000	\$0 0.00	\$45,750
Office Equipm		0.070	70.170	07.076	74.078	70.076	83.2%	76.0%	0.0%	36.3%
Stolen	\$1,600	\$3,800	\$55,470	\$26.406	\$2,000	\$270 440	£445.000	***	40 == 4	
Recovered	\$1,000	\$5,500 \$0	\$35,470 \$182	\$26,406 \$14,700	\$2,000 \$0	\$278,440	\$115,866 \$4,474	\$20	\$2,554	\$40,926
% Recovered	0.0%	0.0%	0.3%	\$14,700 55.7%	•	\$11,960 4.30/	\$4,474	\$0	\$0	\$0
TV, VCR, Came	*****	0.076	0.3%	55.7%	0.0%	4.3%	3.9%	0.0%	0.0%	0.0%
Stolen	\$1,709	\$7,759	¢4 925 204	¢20 000	*000	#C00 C00	0004444	A7 70 5	****	****
Recovered	\$650	\$0	\$1,835,301 \$33,529	\$28,999	\$996	\$688,629	\$634,411	\$7,785	\$2,914	\$112,218
% Recovered	38.0%	0.0%	∓33,529 1.8%	\$19,499	\$221	\$4,986	\$33,724	\$0	\$500	\$0
Firearm	30.076	0.0 /6	1.076	67.2%	22.2%	0.7%	5.3%	0.0%	17.2%	0.0%
Stolen	\$475	\$150	\$110,002	600 705	6000	000 044	***	****		
Recovered	\$475 \$150			\$36,725	\$830	\$38,841	\$23,883	\$999	\$0	\$0
% Recovered	•	\$150	\$1,330 4.20/	\$15,300	\$0 2.007	\$3,400	\$2,129	\$250	\$0	\$0
Household Go	31.6%	100.0%	1.2%	41.7%	0.0%	8.8%	8.9%	25.0%	0.0%	0.0%
		60.045	#400 OF 4	004 400	00.045	****	****			
Stolen	\$502	\$3,045	\$133,854	\$21,120	\$2,045	\$113,433	\$510,434	\$7,699	\$0	\$700
Recovered	\$2	\$0	\$2,164	\$11,460	\$0	\$13,864	\$70,918	\$0	\$0	\$0
% Recovered	0.4%	0.0%	1.6%	54.3%	0.0%	12.2%	13.9%	0.0%	0.0%	0.0%
Joniounnable C	,00u0	0.470	050.004							
Stolen	\$77	\$478	\$56,661	\$719	\$746	\$52,257	\$6,529,137	\$48	\$163	\$745
Recovered	\$61	\$0	\$9,343	\$669	\$0	\$2,699	\$4,275	\$20	\$0	\$0
% Recovered	79.2%	0.0%	16.5%	93.0%	0.0%	5.2%	0.1%	42.0%	0.0%	0.0%
Livestock										*
Stolen	\$0	\$0	\$730	\$0	\$9,902	\$1,010	\$0	\$0	\$0	\$0
Recovered	\$0	\$0	\$0	\$0	\$0	\$0	\$0	\$0	\$0	\$0
% Recovered	0.0%	0.0%	0.0%	0.0%	0.0%	0.0%	0.0%	0.0%	0.0%	0.0%
Misc.										
Stolen	\$45,831	\$3,039	\$4,256,288	\$137,868	\$41,102	\$3,174,072	\$690,753	\$95,680	\$3,627	\$57,541
Recovered	\$1,961	\$0	\$63,459	\$83,743	\$61	\$230,075	\$153,725	\$4	\$500	\$8,402
% Recovered	4.3%	0.0%	1.5%	60.7%	0.1%	7.2%	22.3%	0.0%	13.8%	14.6%
TOTALS	A .A=:	***								
Stolen	\$184,178	\$34,167	\$21,930,553	\$465,943	\$104,195	\$12,777,512	\$11,459,765	\$222,085	\$9,320	\$394,447
Recovered	\$66,096	\$850	\$9,520,267	\$304,134	\$24,244	\$5,596,227	\$2,166,378	\$26,274	\$1,000	\$54,193
% Recovered	35.9%	2.5%	43.4%	65.3%	23.3%	43.8%	18.9%	11.8%	10.7%	13.7%

Property Type	Mesquite PD	Mineral SO	NLVPD	Nye SO	Pershing SO	Reno PD	Sparks PD	Storey SO	TMCC PD	UNLV PD
Currency										
Stolen	\$4,408	\$8,626	\$1,572,407	\$22,143	\$1,683	\$651,191	\$218,372	\$16,254	\$0	\$34.100
Recovered	\$1,738	\$700	\$6,550	\$0	\$1,162	\$9,808	\$15,173	\$10,234	\$0 \$0	\$34,190
% Recovered	39.4%	8.1%	0.4%	0.0%	69.0%	1.5%	6.9%	0.0%	•	\$40 0.49/
Jewelry	-			0.070	00.070	1.070	0.370	0.076	0.0%	0.1%
Stolen	\$12,172	\$1,440	\$1,415,213	\$19,580	\$13,891	\$713,061	\$453,730	\$54,711	\$0	\$4.4.202
Recovered	\$20	\$0	\$19,112	\$9,180	\$0	\$8,440	\$11,170	\$04,711	\$0 \$0	\$14,383
% Recovered	0.2%	0.0%	1.4%	46.9%	0.0%	1.2%	2.5%	0.0%		\$0
Clothing		0.070	1.170	10.070	0.070	1.270	2.376	0.076	0.0%	0.0%
Stolen	\$1,254	\$5,830	\$176,480	\$500	\$200	\$329,816	\$45,649	\$4,689	660	\$7.57 0
Recovered	\$14	\$0	\$6,506	\$0	\$0	\$12,945	\$8,496	\$00, 4 ¢	\$62 \$0	\$7,572
% Recovered	1.1%	0.0%	3.7%	0.0%	0.0%	3.9%	18.6%	0.0%	•	\$1
Motor Vehicle		0.070	0.170	0.070	0.070	3.370	10.076	0.0%	0.0%	0.0%
Stolen	\$116,150	\$0	\$12,318,147	\$171,883	\$30,800	\$6,736,762	\$2,237,530	\$2.4.200	¢ 0	6406 470
Recovered	\$61,500	\$0	\$9,378,092	\$149,583	\$22,800	\$5,735,762 \$5,298,050		\$34,200	\$0 \$0	\$126,172
% Recovered	52.9%	0.0%	76.1%	87.0%	74.0%	78.6%	\$1,862,294	\$26,000	\$0 0.00	\$45,750
Office Equipm		0.070	70.170	07.076	74.078	70.076	83.2%	76.0%	0.0%	36.3%
Stolen	\$1,600	\$3,800	\$55,470	\$26.406	\$2,000	\$270 440	£445.000	***	40 == 4	
Recovered	\$1,000	\$5,500 \$0	\$35,470 \$182	\$26,406 \$14,700	\$2,000 \$0	\$278,440	\$115,866 \$4,474	\$20	\$2,554	\$40,926
% Recovered	0.0%	0.0%	0.3%	\$14,700 55.7%	•	\$11,960 4.30/	\$4,474	\$0	\$0	\$0
TV, VCR, Came	*****	0.076	0.3%	55.7%	0.0%	4.3%	3.9%	0.0%	0.0%	0.0%
Stolen	\$1,709	\$7,759	¢4 925 204	¢20 000	*000	#C00 C00	0004444	A7 70 5	****	****
Recovered	\$650	\$0	\$1,835,301 \$33,529	\$28,999	\$996	\$688,629	\$634,411	\$7,785	\$2,914	\$112,218
% Recovered	38.0%	0.0%	∓33,529 1.8%	\$19,499	\$221	\$4,986	\$33,724	\$0	\$500	\$0
Firearm	30.076	0.0 /6	1.076	67.2%	22.2%	0.7%	5.3%	0.0%	17.2%	0.0%
Stolen	\$475	\$150	\$110,002	600 705	6000	000 044	***	****		
Recovered	\$475 \$150			\$36,725	\$830	\$38,841	\$23,883	\$999	\$0	\$0
% Recovered	•	\$150	\$1,330 4.20/	\$15,300	\$0 2.007	\$3,400	\$2,129	\$250	\$0	\$0
Household Go	31.6%	100.0%	1.2%	41.7%	0.0%	8.8%	8.9%	25.0%	0.0%	0.0%
		60.045	#400 OF 4	004 400	00.045	****	****			
Stolen	\$502	\$3,045	\$133,854	\$21,120	\$2,045	\$113,433	\$510,434	\$7,699	\$0	\$700
Recovered	\$2	\$0	\$2,164	\$11,460	\$0	\$13,864	\$70,918	\$0	\$0	\$0
% Recovered	0.4%	0.0%	1.6%	54.3%	0.0%	12.2%	13.9%	0.0%	0.0%	0.0%
Joniounnable C	,00u0	0.470	050.004							
Stolen	\$77	\$478	\$56,661	\$719	\$746	\$52,257	\$6,529,137	\$48	\$163	\$745
Recovered	\$61	\$0	\$9,343	\$669	\$0	\$2,699	\$4,275	\$20	\$0	\$0
% Recovered	79.2%	0.0%	16.5%	93.0%	0.0%	5.2%	0.1%	42.0%	0.0%	0.0%
Livestock										*
Stolen	\$0	\$0	\$730	\$0	\$9,902	\$1,010	\$0	\$0	\$0	\$0
Recovered	\$0	\$0	\$0	\$0	\$0	\$0	\$0	\$0	\$0	\$0
% Recovered	0.0%	0.0%	0.0%	0.0%	0.0%	0.0%	0.0%	0.0%	0.0%	0.0%
Misc.										
Stolen	\$45,831	\$3,039	\$4,256,288	\$137,868	\$41,102	\$3,174,072	\$690,753	\$95,680	\$3,627	\$57,541
Recovered	\$1,961	\$0	\$63,459	\$83,743	\$61	\$230,075	\$153,725	\$4	\$500	\$8,402
% Recovered	4.3%	0.0%	1.5%	60.7%	0.1%	7.2%	22.3%	0.0%	13.8%	14.6%
TOTALS	A .A=:	***								
Stolen	\$184,178	\$34,167	\$21,930,553	\$465,943	\$104,195	\$12,777,512	\$11,459,765	\$222,085	\$9,320	\$394,447
Recovered	\$66,096	\$850	\$9,520,267	\$304,134	\$24,244	\$5,596,227	\$2,166,378	\$26,274	\$1,000	\$54,193
% Recovered	35.9%	2.5%	43.4%	65.3%	23.3%	43.8%	18.9%	11.8%	10.7%	13.7%

Civil War Cannon



Enforcement Personnel

ENFORCEMENT PERSONNEL EMPLOYMENT DATA

2001

The Uniform Crime Reporting Program in Nevada compiles information on enforcement personnel statewide. Included are the total number of sworn and civilian support personnel with each agency broken out by gender. Also provided in this section are ratios of police to population.

A wide variety of factors unique to different jurisdictions affect the number of employees utilized by various law enforcement agencies to enable them to fulfill their service requirements. Because of this, persons attempting to make comparisons of population/enforcement personnel ratios between agencies/jurisdictions should do so cautiously. The State of Nevada, especially, with highly transient and seasonal population variations, has enforcement requirements which differ from many other jurisdictions.

Usage of the term "full-time sworn", when referring to enforcement personnel, does not necessarily mean they are engaged in what the public generally perceives as "regular" police duties, such as investigations, patrol, deterrence, etc. The number of personnel available for "regular" duties is affected by regulatory, correctional, administrative and special assignments. Consideration of in-house duties and responsibilities should temper comparisons of agencies.

Sworn Personnel

- During 2001, there were 3,124 full-time sworn municipal personnel in Nevada, providing 1.74 officers per 1,000 residents for urban population areas.
- There were 989 full-time sworn deputies employed by Nevada's 16 sheriff's departments in 2001, and 403 troopers with the Nevada Highway Patrol. The ratio of enforcement personnel for every 1,000 population in the rural areas was 4.11.
- Statewide, there were 4,516 full-time sworn law enforcement officers in 2001. This represents an overall ratio of 2.12 officers per 1,000 Nevada residents.
- Nationally in 2000, the latest full year of data available, the average number of municipal
 officers per 1,000 inhabitants was 3.7. For suburban areas the number was 2.6 and for rurals the figure was 2.6.
- Regionally, the highest ratios of sworn officers to population in 2000 were recorded in the Northeastern and Southern states, where there were 2.8 and 2.7 per 1,000 inhabitants respectively. The Western states had the lowest ratio of 1.8 per 1,000.
- The nation's law enforcement community overall, in 2000, had an average of 2.4 full-time sworn personnel for every 1,000 inhabitants.

Civilian Personnel

- Municipal police departments in Nevada in 2001 employed a total of 1,788 full-time civilians.
- Sheriff's departments statewide maintained 491 full-time civilian employees in 2001. The Nevada Highway Patrol employed a total of 189.
- The total number of full-time civilian support personnel employed statewide in 2001 was 2,468.

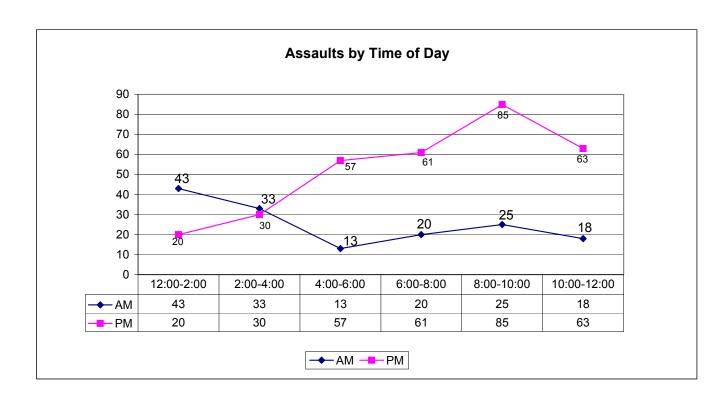
Ne	vada Full-	time Enfor	cement l	Employe	es As of C	October 3	1, 2001		
Agency	Swo	orn Employe	es	Civ	ilian Employ	yees	То	tal Employe	ees
	Male	Female	Total	Male	Female	Total	Male	Female	Total
Boulder City PD	37	2	39	0	9	9	37	11	48
Carlin PD	5	0	5	0	2	2	5	2	7
Carson City SO	79	9	88	6	34	40	85	43	128
Churchill SO	34	2	36	0	7	7	34	9	43
Clark Co School PD	121	10	131	6	9	15	127	19	146
Douglas SO	94	6	100	0	15	15	94	21	115
Elko SO	46	5	51	3	8	11	49	13	62
Elko PD	31	3	34	0	7	7	31	10	41
Esmeralda SO	10	1	11	1	3	4	11	4	15
Eureka SO	9	0	9	2	7	9	11	7	18
Fallon PD	18	1	19	1	10	11	19	11	30
Henderson PD	217	34	251	16	66	82	233	100	333
Humboldt SO	15	1	16	6	16	22	21	17	38
Lander SO	20	5	25	2	13	15	22	18	40
Las Vegas Metro PD	1,734	161	1,895	329	985	1,314	2,063	1,146	3,209
Lincoln SO	13	2	15	0	1	1	13	3	16
Lovelock PD	5	0	5	0	1	1	5	1	6
Lyon SO	63	3	66	6	21	27	69	24	93
Mesquite PD	18	1	19	12	4	16	30	5	35
Mineral SO	16	1	17	0	5	5	16	6	22
Nevada Highway Patrol	379	24	403	48	141	189	427	165	592
North Las Vegas PD	167	24	191	17	73	90	184	97	281
Nye SO	76	14	90	10	33	43	86	47	133
Pershing SO	13	1	14	1	5	6	14	6	20
Reno PD	283	24	307	36	126	162	319	150	469
Sparks PD	85	6	91	0	42	42	85	48	133
Storey SO	17	5	22	0	0	0	17	5	22
TMCC PD	5	1	6	1	2	3	6	3	9
UNLV PD	21	1	22	5	9	14	26	10	36
UNR PD	17	2	19	1	4	5	18	6	24
Washoe School PD	27	4	31	0	2	2	27	6	33
Washoe SO	357	62	419	109	177	286	466	239	705
West Wendover PD	14	1	15	4	4	8	18	5	23
White Pine SO	24	8	32	0	0	0	24	8	32
Winnemucca PD	15	0	15	0	4	4	15	4	19
Yerington PD	7	0	7	0	1	1	7	1	8
Total	4,092	424	4,516	622	1,846	2,468	4,714	2,270	6,984

ASSAULTS ON LAW ENFORCEMENT PERSONNEL

Nevada UCR compiles detailed monthly data regarding the problem of assaults on law enforcement personnel. The following displays more noticeable points on this issue.

Facts - 2001 Assaults

- There were a total of 468 assaults on law enforcement personnel in Nevada (526 in 2000).
- The ratio of assaults per 100 officers was 10.8 (11.0 in 2000).
- The greatest number of officer assaults occurred while responding to domestic and other disturbance calls--166 or 35.5% of the total. (142--27.0% in 2000).
- Most assaults on officers involved the use of hands, fists, feet, etc., accounting for 397 incidents or 84.8% (452--85.9% in 2000).
- Personal injury to officers occurred in 59 (12.6%) of the 468 incidents, while 409 (87.4%) escaped injury.
- 30.3% or 142 of the assaults were aimed at officers who were alone, while 326 (69.7%) involved assisted personnel.
- The time period during which the most assaults occurred was between 8:00 p.m. and 12:00 p.m., with 148 incidents or 31.6%. Another 118 (25.2%) took place between 4:00 p.m. and 8:00 p.m.
- **Law enforcement cleared 465 (99.4%) of all assaults on personnel.**



Officer Assaults by Activity/Weapon/Assignment - 2001

	Total	Number		Knife/Cutting	Other Dangerous	Hands, Fists, Feet,	2-Officer	1-Officer Vehicle-	1-Officer Vehicle-	Det./Spec/	Det./Spec/ Assign	Other-	Other-
Activity Type	Assaults	Cleared	Firearm	Device	Weapon	Etc.	Vehicle	Alone	Assisted	AssignAlone	Assisted	Alone	Assisted
Domestic/Other Disturbance	166	165	8	4	9	145	36	37	73	2	0	1	17
Burglary in Progress	3	3	0	0	0	3	0	0	3	0	0	0	0
Robbery in Progress	5	5	1	0	1	3	1	2	2	0	0	0	0
Attempting other Arrest	21	21	0	0	2	19	4	5	9	0	0	0	3
Civil Disorder	1	1	0	0	0	1	0	1	0	0	0	0	0
Handling Prisoner	114	113	0	0	8	106	14	25	40	1	5	8	21
Investigate Suspicious Persons/Circumstances	38	38	0	0	5	33	5	13	12	0	1	0	7
Ambush-No Warning	1	1	0	0	0	1	0	0	0	0	0	0	1
Mentally Deranged	6	6	0	2	0	4	2	1	2	0	0	0	1
Traffic Pursuits/Stops	66	65	1	2	21	42	13	30	18	0	2	1	2
All Other	47	47	1	1	5	40	10	13	14	1	1	1	7
Totals	468	465	11	9	51	397	85	127	173	4	9	11	59
	Total Assaults		Firearm	Knife/Cutting Item	Other Weapon	Hands, Fists, Feet,Etc.							

With Injury

Without Injury

US Supreme Court - Washington D $\mathcal C$



Offense Classification

CLASSIFICATION OF OFFENSES

Uniformity in reporting under the Nevada Uniform Crime Reporting System is based on the proper classification of offenses reported to or known by the police. The adoption of the National System of Uniform Crime Reporting included the utilization of the offense classifications of that system. Law enforcement in this State has made accurate application of those classifications in the reports submitted to the Nevada Uniform Crime Reporting Program. In view of the need for compatibility with the National System, "offenses" under the program are not distinguished by designation of "misdemeanors", "felonies" or violations of municipal ordinances. The explanations of offense classifications may vary slightly from language used by those familiar with Nevada State Law. However, the major categories of offense classification remain the same between the national and state level.

PART I OFFENSES

Offense data consists of information that has been extracted from reports of Part I crimes that have come to the attention of Nevada Law Enforcement Agencies. In general, Part I crimes are usually reported to law enforcement agencies. Part I crimes are comprised of the following offenses.

1. HOMICIDE

1a. Murder and Non-Negligent Manslaughter - The unlawful killing of a human being with malice aforethought.

General Rule - Any death due to a fight, quarrel, argument, assault or commission of a crime.

1b. Manslaughter by Negligence - The unlawful killing of a human being, by another, through gross negligence.

General Rule - The killing may result from the commission of an unlawful act or from a lawful act performed with gross negligence.

2. FORCIBLE RAPE

2a. Rape by Force -The carnal knowledge of a female forcibly and against her will.

General Rule - Forcible rape of a female, excluding carnal abuse (statutory rape) or other sex offenses.

2b. Attempted Forcible Rape - All assaults and attempts to rape.

3. ROBBERY

The felonious and forcible taking of the property of another, against his will, by violence or by putting him in fear. Includes all attempts.

- 3a. Gun All robberies and attempted robberies involving the use of any type firearm (revolvers, automatic pistols, shotguns, zip guns, rifles, pellet guns, etc.)
- 3b. Knife or Cutting Instrument All robberies and attempted robberies involving the use of cutting or stabbing objects (knife, razor, hatchet, axe, scissors, glass, dagger, ice pick, etc.)
- 3c. Other Dangerous Weapon All robberies or attempted robberies when any other object or thing is used as a weapon. (This includes clubs, bricks, jack handles, explosives, acid, etc.)
- 3d. Strong Arm-Hands, Fists, Feet, etc. All robberies which include mugging and similar offenses where no weapon is used, but strong-arm tactics are employed to deprive the victim of his property. This is limited to hands, arms, fists, feet, etc. As in armed robbery, all attempts are included.

4. ASSAULT

An assault is an attempt or offer, with unlawful force or violence, to do physical injury to another.

General Rule - All assaults will be classified in the following categories excluding assaults with intent to rob or rape.

- 4a. Gun All assaults and attempted assaults involving the use of any type of firearm (revolvers, automatic pistols, shotguns, zip guns, etc.)
- 4b. Knife or Cutting Instrument All assaults and attempted assaults, involving the use of cutting or stabbing objects (knife, razor, hatchet, axe, scissors, glass, dagger, ice pick, etc.)
- 4c. Other Dangerous Weapon All assaults or attempted assaults when any other object or thing is used as a weapon (clubs, bricks, jack handles, explosives, acid, poison, burning, and cases of attempted drowning, etc.)
- 4d. Hands, Fists, Feet, Etc. Aggravated Assaults which are of an aggravated nature when hands, fists, feet, etc., are used. To be classified as aggravated assault, the attack must result in serious injury.

5. BURGLARY

Breaking and Entering - Unlawful entry or attempted forcible entry of any structure to commit a felony or larceny.

Note: For Uniform Crime Reporting purposes the terms "Burglary" and "Breaking and Entering" are considered synonymous. All such offenses and attempts are scored as burglary. Breaking and Entering of a motor vehicle is classified as a larceny for Uniform Crime Reporting purposes.

General Rule - Any unlawful entry or attempted forcible entry of any dwelling house, attached structure, public building, shop, office, factory, storehouse, apartment, house trailer (considered to be a permanent structure), warehouse, mill, barn, camp, other building, ship or railroad car.

- 5a. Forcible Entry All offenses where force of any kind is used to enter unlawfully a locked structure, with intent to steal or commit a felony. This includes entry by use of a master key, celluloid, or other device that leaves no outward mark but is used to open a lock. Concealment inside a building, followed by the breaking out of the structure is also included.
- 5b. Unlawful Entry No Force Any unlawful entry without any evidence of forcible entry.
- 5c. Attempted Forcible Entry When determined that forcible entry has been attempted.

6. LARCENY-THEFT (except auto theft)

The unlawful taking of the property of another with intent to deprive him of ownership.

General Rule - All larcenies and thefts resulting from pocket-picking, purse-snatching, shoplifting, larceny from auto, larceny of auto parts and accessories, theft of bicycles, larceny from buildings, and from coin-operated machines. Any theft that is not a robbery or the result of breaking and entering is included. Embezzlement, larceny by bailee, fraud or bad check cases is excluded.

7. MOTOR VEHICLE THEFT

The larceny or attempted larceny of a motor vehicle.

General Rule - This classification includes the theft or attempted theft of a motor vehicle which, for Uniform Crime Reporting designation, is described as a self- propelled vehicle that runs on the surface of the land and not on rails. Excludes reported offenses where there is a lawful access to the vehicle, such as a family situation or unauthorized use by others with lawful access to the vehicle (chauffeur, employees, etc.) Includes "Joy Riding." Excluded from this category are airplanes, boats, farm equipment and heavy construction vehicles, which are scored in the larceny category.

8. ARSON

The willful or malicious burning to defraud, a dwelling house, church, college, jail, meeting house, public building, or any building, ship or vessel, motor vehicle or aircraft, contents of buildings, personal property of another, goods or chattels, crops, trees, fences, gates, lumber, woods, bogs, marshes, meadows, etc., are scored as arson.

Include all arrests for violations of state laws and municipal ordinances relating to arson and attempted arson.

PART II OFFENSES

The Part II offenses encompass all other crime classifications outside of those defined as Part I offenses. In November 1932, the national UCR Program adopted a Standard Classification of Offenses for the compilation of criminal statistics. This classification was devised and adopted in order that law enforcement, judicial and penal statistics might be uniformly compiled in terms of a single classification of offenses. The definitions of the Part II offenses that follow include some of the offense titles described in NRS and in county or municipal code. These titles have been included as descriptive data to aid in determining the offenses that are included or excluded from each classification.

9. OTHER ASSAULTS

Assaults and attempted assaults where no weapon was used or which did not result in serious or aggravate injury to the victim are included as other assaults.

Examples of local jurisdiction offense titles that would be included in "other assaults" are:

- A. Simple assault
- B. Minor assault
- C. Assault and battery
- D. Injury by culpable negligence
- E. Resisting or obstructing an officer
- F. Intimidation
- G. Coercion
- H. Hazing
- I. Attempts to commit the above

10. FORGERY AND COUNTERFEITING

In the majority of states, forgery and counterfeiting are treated as allied offenses. Placed in this class are all offenses dealing with the making, altering, uttering or possessing, with intent to defraud, anything false in the semblance of that which is true. Including:

- A. Altering or forging public or other records
- B. Making, altering, forging or counterfeiting bills, notes, drafts, tickets, checks, credit cards, etc.
- C. Forging wills, deeds, bonds, seals, trademarks, etc.
- D. Counterfeiting coins, plates, bank notes, checks, etc.
- E. Possessing or uttering forged or counterfeited instruments
- F. Erasures
- G. Signing the name of another or fictitious person with intent to defraud
- H. Using forged labels
- I. Possession, manufacture, etc., of counterfeiting apparatus
- J. Selling goods with altered, forged, or counterfeited trademarks
- K. All attempts to commit above

11. FRAUD

Fraudulent conversion and obtaining money or property by false pretense. Include:

- A. Bad checks, except forgeries or counterfeiting
- B. Confidence games
- C. Leaving full-service gas station without paying attendant
- D. Unauthorized withdrawal of money from an automatic teller machine
- E. Attempts to commit the above

12. EMBEZZLEMENT

Misappropriation or misapplication of money or property entrusted to one's care, custody or control. Attempts are included.

13. STOLEN PROPERTY; BUYING, RECEIVING, POSSESSING

Included in this class are all offenses of buying, receiving, and possessing stolen property, as well as all attempts to commit any of these offenses.

14. VANDALISM

Vandalism consists of the willful or malicious destruction, injury, disfigurement or defacement of any public or private property, real or personal, without consent of the owner or person having custody or control by cutting, tearing, breaking, marking, painting, covering with filth, or any other such means as may be specified by local law. This offense covers a wide range of malicious behavior directed at property, such as: cutting auto tires, drawing obscene pictures on public restrooms walls, smashing windows, destroying school records, tipping over gravestones, defacing library books, etc. Attempts are included.

15. WEAPONS; CARRYING, POSSESSING, CONCEALING

This class deals with weapons offenses, regulatory in nature such as:

- A. Manufacture, sale, or possession of deadly weapons
- B. Carrying deadly weapons, concealed or openly
- C. Using, manufacturing, etc., silencers
- D. Furnishing deadly weapons to minors
- E. Aliens possessing deadly weapons
- F. All attempts to commit any of the above

16. PROSTITUTION & COMMERCIALIZED VICE

Included in this class are sex offenses of a commercialized nature such as:

- A. Prostitution
- B. Keeping a bawdyhouse, disorderly house or house of ill repute
- C. Pandering, procuring, transporting or detaining women for immoral purposes
- D. All attempts to commit the above

17. SEX OFFENSES (except forcible rape, prostitution, commercialized vice)

Includes offenses against chastity, common decency, morals, and the like, such as:

- A. Adultery and fornication
- B. Buggery

- C. Incest
- D. Indecent exposure
- E. Indecent liberties
- F. Seduction
- G. Sodomy or crime against nature
- H. Statutory rape (no force)
- I. All attempts to commit any of the above

18. DRUG ABUSE VIOLATIONS

Drug abuse violation arrests are requested on the basis of the narcotics used. Included are all arrests for violations of state and local ordinances, specifically those relating to the unlawful possession, sale, use, growing, manufacturing and making of narcotic drugs.

SALE / MANUFACTURING

- A. Opium or cocaine and their derivatives (morphine, heroin, codeine)
- B. Marijuana
- C. Synthetic narcotics manufactured narcotics which can cause true drug addiction (Demerol, Methadones)
- D. Dangerous non-narcotic drugs (barbiturates, Benzedrine)

POSSESSION

- E. Opium or cocaine and their derivatives (morphine, heroin, codeine)
- F. Marijuana
- G. Synthetic narcotics manufactured narcotics which can cause true drug addiction (Demerol, Methadones)
- H. Dangerous non-narcotic drugs (barbiturates, Benzedrine)

Includes all attempts to sell, manufacture, or possess any of the above

19. GAMBLING

All charges which relate to promoting, permitting or engaging in gambling. To provide a more refined collection of gambling arrests, the following break- downs are furnished:

- A. Bookmaking (horse and sport books)
- B. Numbers and lottery
- C. All other

20. OFFENSES AGAINST FAMILY & CHILDREN

Included are all charges of non-support and neglect of family and children, such as:

- A. Desertion, abandonment, or non-support of spouse or child
- B. Neglect or abuses of spouse or child (if injury is serious, score as aggravated assault)
- C. Non-payment of alimony
- D. All attempts to commit any of the above

Note: Not counted are victims of these charges who are merely taken into custody for their own protection.

21. DRIVING UNDER THE INFLUENCE

This class is limited to the driving or operating of any vehicle while drunk or under the influence of liquor or narcotic drugs. It includes:

- A. Operating a motor vehicle while under the influence
- B. Operating an engine, train, streetcar, boat, etc., while under the influence

22. LIQUOR LAWS

With the exception of "Drunkenness" (offense 23) and "Driving under the Influence" (offense 21), liquor law violations, state or local, are placed in this class, excluding federal violations, It includes:

- A. Manufacturing, sale, transportation, furnishing, possessing, etc., intoxicating liquor
- B. Maintaining unlawful drinking places
- C. Bootlegging
- D. Operating a still
- E. Furnishing liquor to a minor or intemperate person
- F. Using a vehicle for illegal transportation of liquor
- G. Drinking on train or public conveyance
- H. All attempts to commit any of the above

23. DRUNKENNESS

Included in this class are all offenses of drunkenness or intoxication, with the exception of "Driving under the Influence" (offense 21).

- A. Drunkenness
- B. Drunk and disorderly
- C. Common or habitual drunkard
- D. Intoxication

24. DISORDERLY CONDUCT

In this class are placed all charges of committing a breach of the peace. Include:

- A. Affray
- B. Unlawful assembly
- C. Disturbing the peace
- D. Disturbing meetings
- E. Disorderly conduct in state institutions, at court, at fairs, on trains or public conveyances, etc.
- F. Blasphemy, profanity, and obscene language
- G. Desecrating the flag
- H. Refusing to assist an officer
- I. All attempts to commit the above

25. VAGRANCY

Persons prosecuted on the charge of being, "a suspicious person, etc.," are included in this class. Include:

- A. Vagrancy
- B. Begging
- C. Loitering, (persons 18 and over)
- D. Vagabondage

26. ALL OTHER OFFENSES

Included in this class are all other state or local offenses (except traffic violations) not included in offenses 1 through 25.

- A. Admitting minors to improper places
- B. Abduction and compelling to marry
- C. Bigamy and polygamy
- D. Blackmail and extortion

- E. Bribery
- F. Combination in restraint of trade; trusts, monopolies
- G. Contempt of court
- H. Criminal anarchism
- I. Criminal syndicalism
- J. Discrimination, unfair competition
- K. Kidnapping
- L. Marriage within prohibited degrees
- M. Offenses contributing to juvenile delinquency (except as provided for in offenses 1 to 25), such as employment of children in immoral vocations or practices, admitting minors to improper places
- N. Perjury and subornation of perjury
- O. Possession, repair, manufacture, etc. of burglar's tools
- P. Possession of drug paraphernalia
- Q. Possession or sale of obscene literature, pictures, etc.
- R. Public nuisances
- S. Riot and rout
- T. Trespass
- U. Unlawfully bringing weapons into prisons or hospitals
- V. Unlawfully bringing drugs or liquor into state prisons, hospitals, etc.; furnishing to convicts
- W. Unlawful disinterment of the dead and violation of sepulture
- X. Unlawful use, possession, etc. of explosives
- Y. Violations of state regulatory laws and municipal ordinances
- Z. Violation of quarantine
- AA. All offenses not otherwise classified and all attempts to commit any of the above

27. SUSPICION

While "suspicion" is not an offense, it is the grounds for many arrests in those jurisdictions where the law permits. After examination by law enforcement officers, the prisoner is either formally charged or released. Those formally charged are entered in one of the Part I or Part II offense classes. This class is limited to "suspicion" arrests where persons arrested are released by police.

28. CURFEW AND LOITERING LAWS (persons under 18)

Contains all arrests made for violations of local curfew or loitering ordinances where such laws exist.

29. RUNAWAY (persons under 18)

For purposes of the UCR program, reported in this category are apprehensions for protective custody as defined by local statute. Arrests of runaways from one jurisdiction by another agency are counted by the home jurisdiction. Protective custody actions with respect to runaways taken for other jurisdictions are not included.

CALCULATION OF RATES

The Uniform Crime Reporting Program provides data for police executives to measure local problems. To facilitate this function, local data must be converted into terms of rates and percentages. Simple formulas are displayed here which may assist in these computations.

CRIME RATES

One of the most meaningful crime statistics is the crime rate. This is the number of Part I offenses per 1,000 inhabitants. This rate can be calculated for any city, town or county.

To compute crime rates, divide the community population by 1,000 and divide the number of offenses in each class by that number. The answer is the number of offenses per 1,000 population and is the crime rate for that particular offense.

Example:

a. Population - 75,000

b. Number of burglaries - 215
 Divide: 75,000 by 1,000 = 75.0
 Divide: 215 by 75.0 = 2.87

The crime rate for burglary is 2.87 per 1,000 inhabitants.

CLEARANCE RATES

The percentage of crimes cleared is obtained by dividing the number of offenses cleared by the number of offenses known. This answer is then multiplied by 100.

Example:

a. Number of clearances in robbery - 38

b. Number of total robberies - 72Divide: 38 by 72 = 0.528Multiply: 0.528 by 100 = 52.8

The clearance rate for robbery is 52.8%.

CRIME TREND DATA

Local agencies can compute crime trends for a given offense for their individual agency for a particular period of time.

Example:

- a. Auto thefts in your jurisdiction for July through December last year numbered 21.
- b. Auto thefts in your jurisdiction for July through December this year numbered 29.

Subtract: 29-21 = 8, notice that 8 is an increase over the past year.

Divide: 8 by 21 = 0.38, always divide the difference by the total in the earlier time period.

Multiply: $0.38 \times 100 = 38.0$

Your trend in auto theft is a 38.0% increase for the last six months of this year compared to the last six months of last year.

POLICE EMPLOYEE DATA

Police employee rates are expressed as the number of employees per 1,000 population. To compute this rate, divide the population by 1,000 and divide the number of enforcement employees by this number.

Example:


a. Your jurisdiction's population - 75,000

b. Your agency's number of employees - 102 Divide: 75,000 by 1,000 = 75

Divide: 102 by 75 = 1.36

Your employee rate is 1.36 employees per 1,000 population.

Red Room in the White House – Washington $\ensuremath{\mathsf{DC}}$



Domestic Violence

DOMESTIC VIOLENCE IN NEVADA

2001

Crime Clock – One Domestic Violence incident every 22 minutes, 2 seconds

Domestic Violence – NRS 217.400: "(a) The attempt to cause or the causing of bodily injury to a family or household member or the placing of the member in fear of imminent physical harm by threat of force. (b) Any of the following acts committed by a person against a family or household member, a person with whom he had or is having a dating relationship or with whom he has a child in common, or upon his minor child or that person:

- (1) A battery.
- (2) An assault.
- (3) Compelling the other by force or threat of force to perform an act from which he has the right to refrain or to refrain from an act, which he has the right to perform.
- (4) A sexual assault
- (5) A knowing, purposeful or reckless course of conduct intended to harass the other. Such conduct may include, without limitation:
 - (I) Stalking.
 - (II) Arson
 - (III) Trespassing.
 - (IV) Larceny.
 - (V) Destruction of private property.
 - (VI) Carrying a concealed weapon without a permit.
- (6) False imprisonment.
- (7) Unlawful entry of the other's residence, or forcible entry against the other's will if there is a reasonably foreseeable risk of harm to the other from the entry."

NRS 171.1227: "Peace officer to submit written report concerning suspected acts of domestic violence; copy of report to be forwarded to central repository."

In accordance with NRS 171.1227 the state's Uniform Crime Reporting (UCR) Program assumed responsibility for the collection of domestic violence statistics on a statewide basis. To facilitate the collection of data in a uniform manner, the UCR Technical Subcommittee designed and presented the "State of Nevada Domestic Violence Statistical Form" to the state's UCR Advisory Committee for recommendation to the Director of the Department of Motor Vehicles and Public Safety for adoption and implementation statewide. On January 1, 1998 this statistical instrument was available for use statewide by 35 Nevada law enforcement agencies. The majority of those agencies have successfully implemented the use of the form in support of the program's data collection efforts. Provided at the end of this report is a copy of the "State of Nevada Domestic Violence Statistical Form" that is curently in use.

2001 Domestic Violence Data Summary



A total of 22,881 Domestic Violence incidents were reported for 2001. Nevada has a population of approximately 2,132,498*, which would equal a crime rate of 10.7 crimes committed per 1,000 people.



Clark County, with a population of 1,778,052 (83.2% of the state's total), submitted the largest number of domestic violence reported at 17,896 equaling 77.7%.



Arrests were reported in 51.0% of all incidents for a total of 11,684 arrests.



Among the mitigating circumstances for no arrest that were reported, at 13,406, "Gone upon arrival", was by far the most common (56.7%). *More than one "mitigating" circumstance is possible for each incident.*



A total of 23,843 victims were reported in 2001.



Females were reported as the victim in 77% (17,611) and offender in 21% (4,797) of reported cases. Males, conversely, were reported as victim in 27.2% (6,232) and offender in 61.1% (13,984) of cases. The number of victims and offenders may not be exactly relational to the total number if incidents due to: 1) multiple victims or offenders in one incident, or 2) an incident where the aggressor was undetermined, in which case, there are 2 victims and/or offenders for one incident.



There were a total of 238 Protective Orders reported in place at the time of the incident for 2001

^{*} Population total provided by Nevada State Demographer's Office as of 7/01/02

2001 Domestic Violence Data Summary



A total of 22,881 Domestic Violence incidents were reported for 2001. Nevada has a population of approximately 2,132,498*, which would equal a crime rate of 10.7 crimes committed per 1,000 people.



Clark County, with a population of 1,778,052 (83.2% of the state's total), submitted the largest number of domestic violence reported at 17,896 equaling 77.7%.



Arrests were reported in 51.0% of all incidents for a total of 11,684 arrests.



Among the mitigating circumstances for no arrest that were reported, at 13,406, "Gone upon arrival", was by far the most common (56.7%). *More than one "mitigating" circumstance is possible for each incident.*



A total of 23,843 victims were reported in 2001.



Females were reported as the victim in 77% (17,611) and offender in 21% (4,797) of reported cases. Males, conversely, were reported as victim in 27.2% (6,232) and offender in 61.1% (13,984) of cases. The number of victims and offenders may not be exactly relational to the total number if incidents due to: 1) multiple victims or offenders in one incident, or 2) an incident where the aggressor was undetermined, in which case, there are 2 victims and/or offenders for one incident.



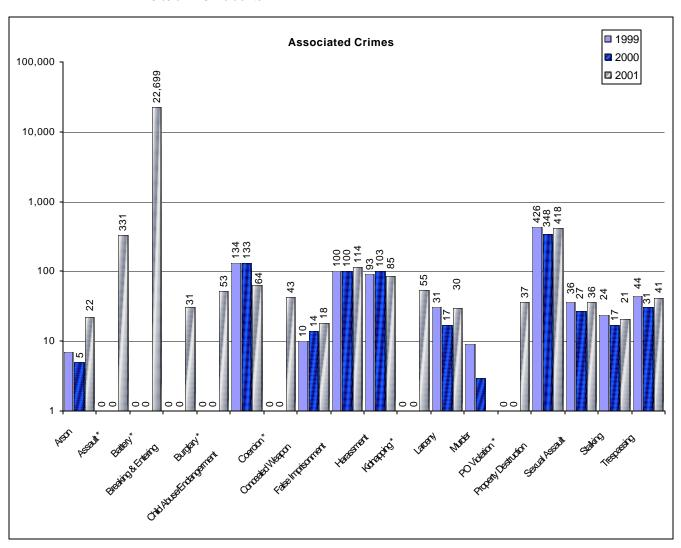
There were a total of 238 Protective Orders reported in place at the time of the incident for 2001

^{*} Population total provided by Nevada State Demographer's Office as of 7/01/02

Associated Crimes

	1999	2000	2001	Change
Arson	7	5	22	+17
Assault *	N/A	N/A	331	N/A
Battery *	N/A	N/A	22,699	N/A
Breaking & Entering	N/A	N/A	31	N/A
Burglary *	N/A	N/A	53	N/A
Child Abuse/Endangerment	134	133	64	-69
Coercion *	N/A	N/A	43	N/A
Concealed Weapon	10	14	18	+4
False Imprisonment	100	100	114	+14
Harassment	93	103	85	-18
Kidnapping *	N/A	N/A	55	N/A
Larceny	31	17	30	+13
Murder	9	3	1	-2
PO Violation *	N/A	N/A	37	N/A
Property Destruction	426	348	418	+70
Sexual Assault	36	27	36	+9
Stalking	24	17	21	+4
Trespassing	44	31	41	+10
Total	914	798	24,099	+52

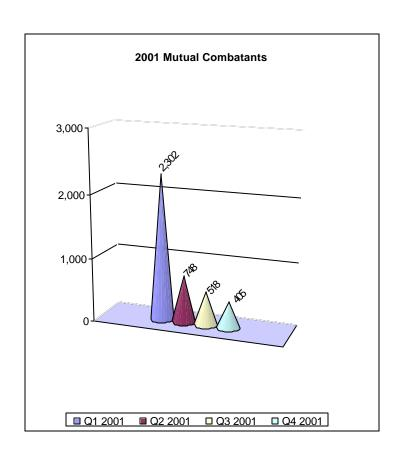
New categories for 2001 are assault, battery, burglary, coercion, kidnapping and PO violation. Besides battery, property destruction was the most crime committed in 1.73 % or 418 incidents.



2001 Mutual Combatants *

Q1 2001	Q2 2001	Q3 2001	Q4 2001	YTD
2,302	748	518	405	3,973

Mutual combatants, a new category for 2001, indicates that there were mutual combatants in 17.4% or 3,973 incidents.

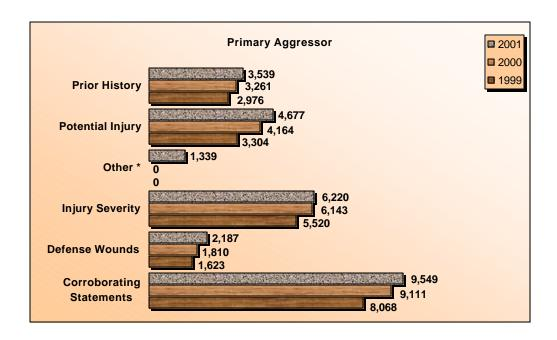


Primary Aggressor

	1999	2000	2001	Change
Corroborating Statements	8,068	9,111	9,549	438
Defense Wounds	1,623	1,810	2,187	+377
Injury Severity	5,520	6,143	6,220	+77
Other *	N/A	N/A	1,339	N/A
Potential Injury	3,304	4,164	4,677	+513
Prior History	2,976	3,261	3,539	+278
Total	21,491	24,489	27,511	+1,683

Corroborating statements was the main reason for determining the aggressor in 9,549 arrests or 34.7% of the time.

The other category was added in 2001.



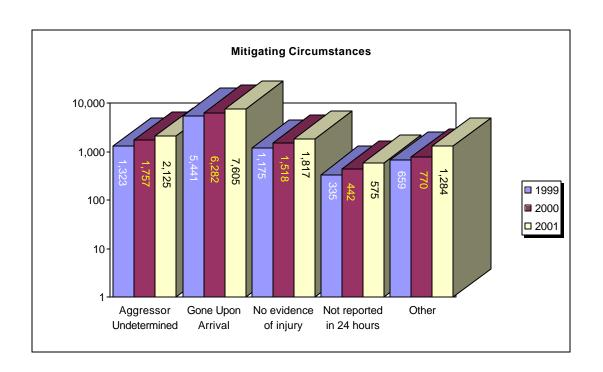
203

* Added in 2001.

Mitigating Circumstances for No Arrest

	1999	2000	2001	Change
Aggressor Undetermined	1,323	1,757	2,125	+368
Gone Upon Arrival	5,441	6,282	7,605	+1,323
No evidence of injury	1,175	1,518	1,817	+299
Not reported in 24 hours	335	442	575	+133
Other	659	770	1,284	+514
Total	8,933	10,769	13,406	+2,637

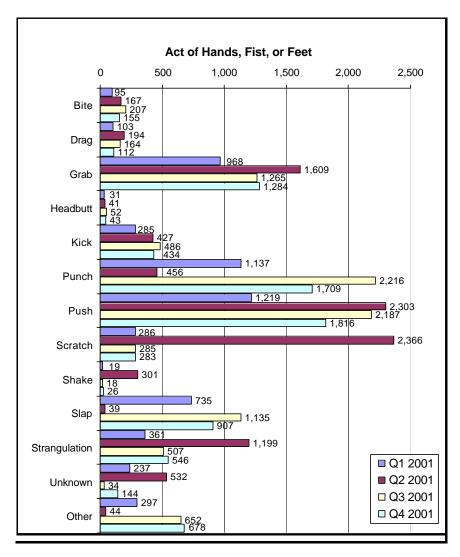
Gone upon arrival at 7,605 or 56.7% was the most reported reason for no arrest.



Acts of Hands, Fist, or Feet *

	Q1 2001	Q2 2001	Q3 2001	Q4 2001	YTD
Bite	95	167	207	155	624
Drag	103	194	164	112	573
Grab	968	1,609	1,265	1,284	5,126
Headbutt	31	41	52	43	167
Kick	285	427	486	434	1,632
Punch	1,137	456	2,216	1,709	5,518
Push	1,219	2,303	2,187	1,816	7,525
Scratch	286	2,366	285	283	3,220
Shake	19	301	18	26	364
Slap	735	39	1,135	907	2,816
Strangulati	361	1,199	507	546	2,613
Unknown	237	532	34	144	947
Other	297	44	652	678	1,671
Total	5,773	9,678	9,208	8,137	32,796

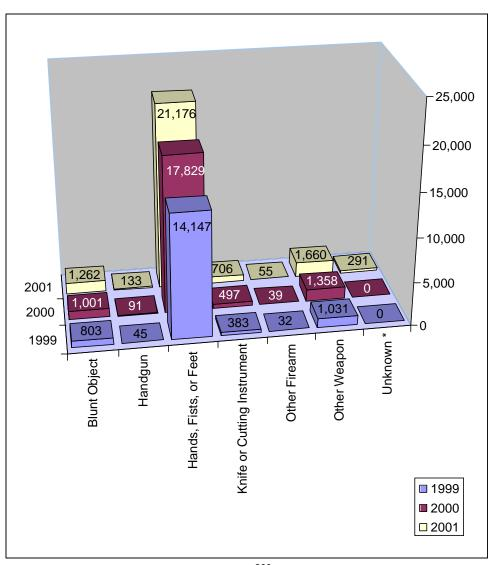
Act of hands, fist or feet was another category added in 2001. Push was signified as the most used act at 22.6% (7,525). Punch was used the second most in 5,518 incidents or 21% of the time.



Associated Weapon

	1999	2000	2001	Change
Blunt Object	803	1,001	1,262	+261
Handgun	45	91	133	+42
Hands, Fists, or Feet	14,147	17,829	21,176	+3,347
Knife or Cutting Instrument	383	497	706	+209
Other Firearm	32	39	55	+16
Other Weapon	1,031	1,358	1,660	+302
Unknown *	N/A	N/A	291	+291
Total	16,441	20,815	25,283	+4,468

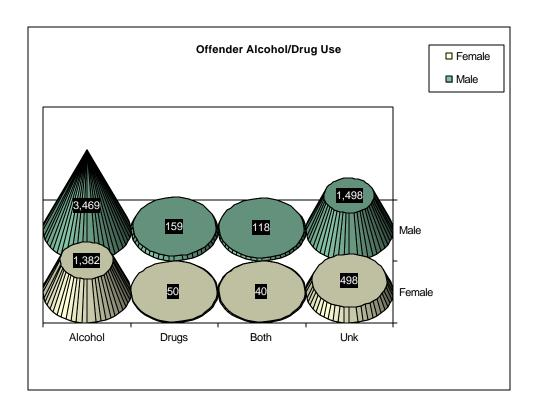
Unknown weapon was added in 2001 and constituted 0.11%. Once again, Hands, Fist, or Feet was the most used weapon in 21,176 or 83.8% of incidents.



2001 Offender Drug/Alcohol Use

	Alcohol	Drugs	Both	Unk	Total
Female	1,382	50	40	498	1,970
Male	3,469	159	118	1,498	5,244
Total	4,851	209	158	1,996	7,214

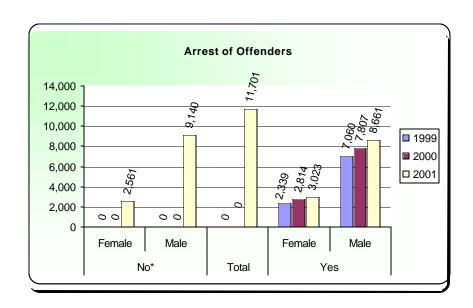
Offenders used alcohol most frequently in 21.2% (3,469) of reported incidents.



Arrest of Offenders

		1999	2000	2001	Change
No*	Female	N/A	N/A	2,561	+2561
	Male	N/A	N/A	9,140	+9,140
Total		0	0	11,701	+11,701
Yes	Female	2,339	2,814	3,023	+209
	Male	7,060	7,807	8,661	+854
Total		9,399	10,621	11,684	+1,063

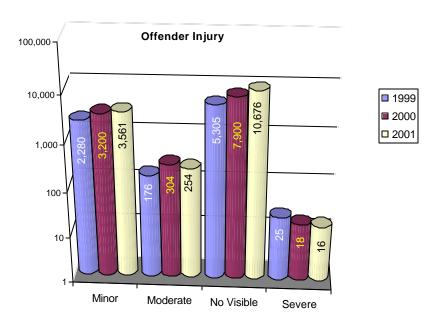
Total arrests for 2001 were 11,684 or in 51% of incidents. There were 8,661 male and 3,023 female offenders arrested.



Offender Injury

	1999	2000	2001	Change
Minor	2,280	3,200	3,561	+361
Moderate	176	304	254	-50
No Visible	5,305	7,900	10,676	+2,776
Severe	25	18	16	-2
Total	7,786	11,422	14,507	+3,085

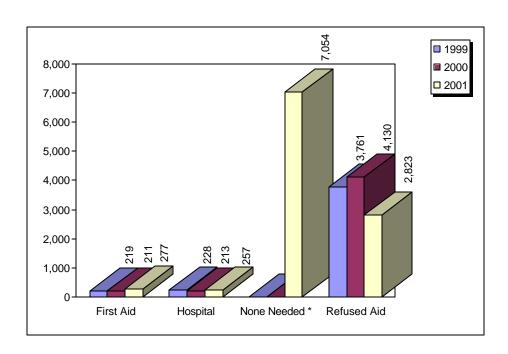
At 73.6%, none needed was the most reported with 10, 676 when indicated in incidents.



Offender Medical

	1999	2000	2001	Change
First Aid	219	211	277	66
Hospital	228	213	257	44
None Needed *	N/A	N/A	7,054	N/A
Refused Aid	3,761	4,130	2,823	-1,307
Total	4,208	4,554	10,411	-1,197

Added in 2001, none needed (7,054)was most often reported in 67.8% of incidents where medical treatment was indicated.



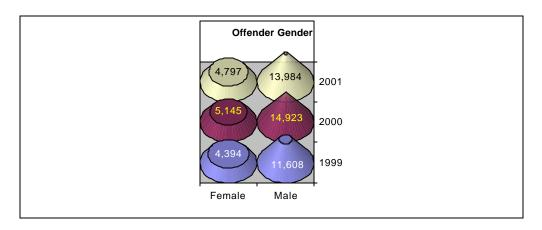
2001 Offenders Reported

												Ethni	city *
Race	America	n Indian	Asi	an	Bla	ack	Unkr	nown	Wh	ite	Total	Hisp	anic
Age	Female	Male	Female	Male	Female	Male	Female	Male	Female	Male		Female	Male
<18	4	5	15	20	111	211	4	13	383	566	1,332	92	173
18-24	12	35	33	78	260	906	9	33	656	1,349	3,371	196	946
25-34	34	44	62	118	273	1,213	13	58	918	2,545	5,278	265	1,470
35-44	12	53	48	90	252	1,043	17	58	937	2,786	5,296	132	784
45-54	9	25	26	35	65	409	7	20	326	1,184	2,106	55	214
55-64	1	5	4	18	19	87	3	5	94	253	489	9	40
65>	0	0	0	6	13	22	1	0	27	98	167	3	11
Age Unk	6	13	4	15	33	133	17	84	89	348	742	35	177
Total	78	180	192	380	1,026	4,024	71	271	3,430	9,129	18,781	787	3,815

Offender Gender

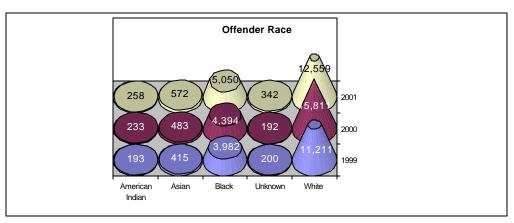
Total	40.000	~~ ~~	18,781	-1.287
Male	11,608	14,923	13,984	-939
Female	4,394	5,145	4,797	-348
	1999	2000	2001	Change

Females were reported as the offender in 21% (4,797) incidents, males were conversely reported as the offender in 61.1% of incidents.



Offender Race

1999	2000	2001	Change
193	233	258	+25
415	483	572	+89
3,982	4,394	5,050	+656
200	192	342	+150
11,211	15,811	12,559	-3,252
16,001	21,113	18,781	-2,332
	415 3,982 200 11,211	193 233 415 483 3,982 4,394 200 192 11,211 15,811	193 233 258 415 483 572 3,982 4,394 5,050 200 192 342 11,211 15,811 12,559



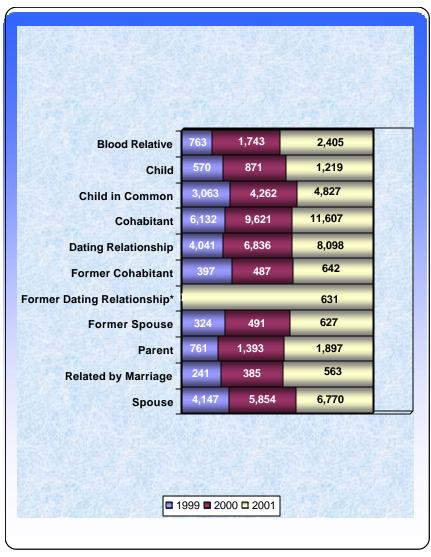
NOTE: The number of victims and offenders may not be exactly relational to the total number of incidents due to: 1) multiple victims or offenders in one incident or, 2) an incident where the aggressor was undetermined.

^{*} Ethnicity added in 2001 and included in white race...

Cohabitants (11,607) at 29.5% was the most common relationship, second was dating at 20.6% (8,098)

Victim to Offender Relationship

	1999	2000	2001	Change
Blood Relative	763	1,743	2,405	+662
Child	570	871	1,219	+348
Child in Common	3,063	4,262	4,827	+565
Cohabitant	6,132	9,621	11,607	+1,986
Dating Relationship	4,041	6,836	8,098	+1,262
Former Cohabitant	397	487	642	+155
Former Dating Relationship*	N/A	N/A	631	N/A
Former Spouse	324	491	627	+136
Parent	761	1,393	1,897	+504
Related by Marriage	241	385	563	+178
Spouse	4,147	5,854	6,770	+916
Total	20,439	31,943	39,286	+7,343



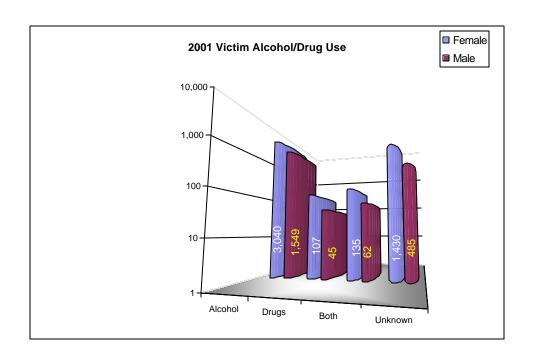
The total number of relationships may not be equal to the total number of victims. While the majority of reports indicated only one relationship, it is also possible to have more than one relationship or participant in an incident.

^{*} Former Dating Relationship added in 2001.

Reports indicate that victims were under the influence of alcohol 19.2% of the time where drugs and or alcohol were indicated.

2001 Victim Drugs/Alcohol Use

	Alcohol	Drugs	Both	Unknown	Total
Female	3,040	107	135	1,430	4,712
Male	1,549	45	62	485	2,141
Total	4,589	152	197	1,915	6,853

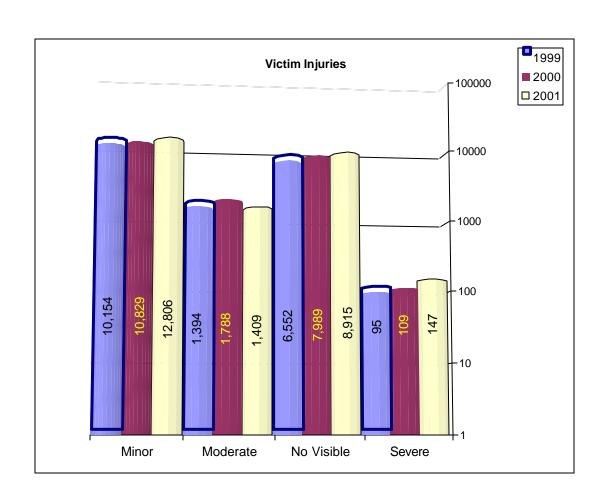


Minor injuries at 12,806 constituted 55% of injuries reported.

Injuries may be misrepresented due to the lack if inconsistency in reporting "medical treatment received" by contributing law enforcement agencies.

Victim Injuries

	1999	2000	2001	Change
Minor	10,154	10,829	12,806	+1,977
Moderate	1,394	1,788	1,409	-379
No Visible	6,552	7,989	8,915	+926
Severe	95	109	147	+38
Total	18,195	20,715	23,277	+2,562

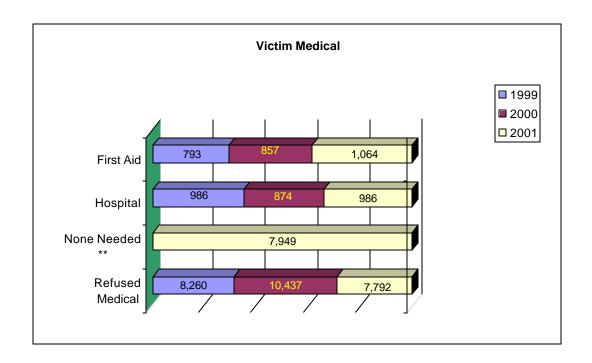


None Needed was added to this category for 2001. It is the most reported at 7,949 incidents in 34.7% of the time.

Medical treatment may be misrepresented due to the lack if inconsistency in reporting "medical treatment received" by contributing law enforcement agencies.

Victim Medical

	1999	2000	2001	Change
First Aid	793	857	1,064	+207
Hospital	986	874	986	+112
None Needed **	N/A	N/A	7,949	N/A
Refused Medical	8,260	10,437	7,792	N/A
Total	10,039	12,168	17,791	+319



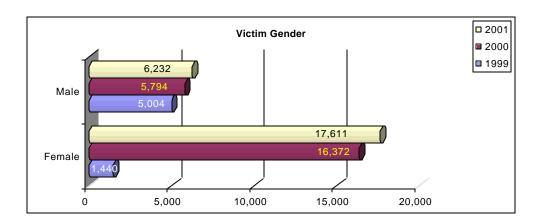
2001 Victims Reported

Race	America	n Indian	F	Asian	Bla	ck	Unkr	nown	W	nite	Total	Ethni	city *
								-				Hispa	anic
Age	Female	Male	Female	Male	Female	Male	Female	Male	Female	Male		Female	Male
<18	11	4	18	9	186	107	6	12	710	466	1,529	213	98
18-24	50	8	125	20	922	179	40	10	2,980	776	5,110	921	249
25-34	72	9	191	40	1,026	244	41	12	4,060	1,265	6,274	1,157	338
35-44	49	20	139	35	799	284	25	5	3,595	1,323	6,274	668	201
45-54	18	8	49	15	268	116	11	2	1,329	689	2,505	197	107
55-64	3	3	15	6	50	45	5	3	320	219	669	32	20
65>	1	2	2	2	23	16	0	7	138	127	318	10	8
Age Unknown	9	4	4	4	28	13	24	13	269	110	478	50	24
Total	213	58	543	131	3,302	1,004	152	64	13,401	4,975	23,843	3,248	1,045

Victim Gende<u>r</u>

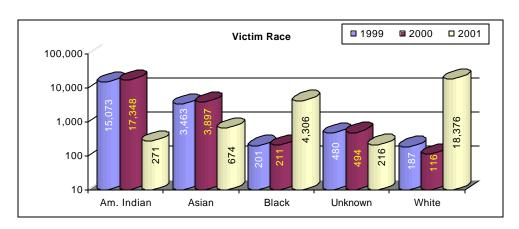
Total	6,444	22,166	23,843	+1,677
Male	5,004	5,794	6,232	+438
Female	1,440	16,372	17,611	+1,239
	1999	2000	2001	Change

Females were reported as the victim 77% (17,611) in reported incidents. Males were victims in 6,232 cases for 27.2%.



Victim Race

Total	19,404	22,066	23,843	+1,777
White	187	116	18,376	+18,260
Unknown	480	494	216	-278
Black	201	211	4,306	+4,095
Asian	3,463	3,897	674	-3,223
Am. Indian	15,073	17,348	271	-17,077
	1999	2000	2001	Change



^{*} Ethnicity added in 2001 and included under white category.

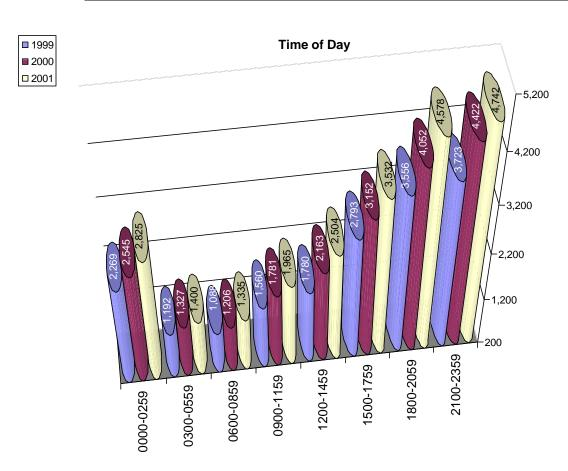
NOTE: The number of victims and offenders may not be exactly relational to the total number of incidents due to: 1) multiple victims or offenders in one incident or, 2) an incident where the aggressor was undetermined.

The hours between 1800 and 2359 again continue to experience the most incidents of domestic violence (9,320). This represented more than 40.7% of the total.

The fewest incidents occurred between 0300 and 0859 (2,735) representing 12% of the total.

Time of Day

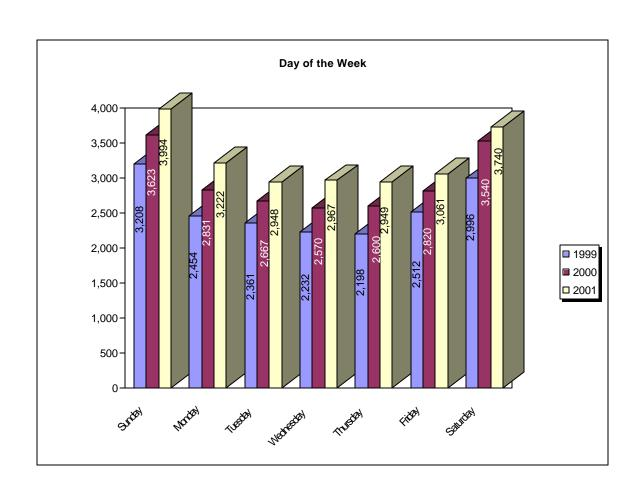
	1999	2000	2001	Change
0000-0259	2,269	2,545	2,825	+280
0300-0559	1,192	1,327	1,400	+73
0600-0859	1,088	1,206	1,335	+129
0900-1159	1,560	1,781	1,965	+184
1200-1459	1,780	2,163	2,504	+341
1500-1759	2,793	3,152	3,532	+380
1800-2059	3,556	4,052	4,578	+526
2100-2359	3,723	4,422	4,742	+320
Total	17,961	20,648	22,881	+2,233



Incidents of domestic violence occurred most frequently on Sunday (3,994) and Saturday (3,740). Their cumulative number (7,734) represented 33.8% of the total. With 2,948 incidents, indications are that Tuesdays have the fewest incidents reported.

Day of The Week

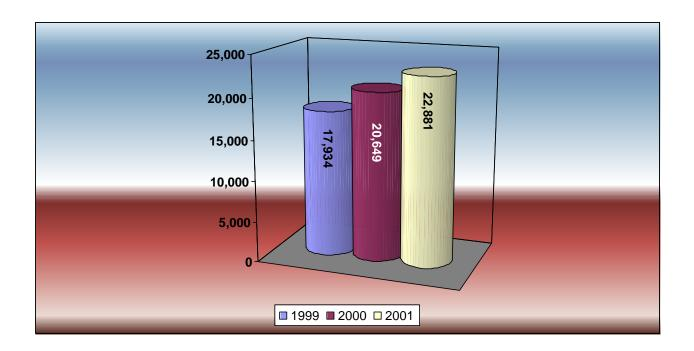
-				
	1999	2000	2001	Change
Sunday	3,208	3,623	3,994	371
Monday	2,454	2,831	3,222	+391
Tuesday	2,361	2,667	2,948	+281
Wednesday	2,232	2,570	2,967	+397
Thursday	2,198	2,600	2,949	+349
Friday	2,512	2,820	3,061	+241
Saturday	2,996	3,540	3,740	+200
Total	17,961	20,651	22,881	+2,230



Monthly Occurrences

	1999	2000	2001	Change
January	1,431	1,650	1,759	+109
February	1,235	1,486	1,642	+156
March	1,375	1,636	1,947	+311
Quarter 1 Total	4,041	4,772	5,348	+576
April	1,456	1,743	1,895	+152
May	1,555	1,918	2,072	+154
June	1,484	1,812	2,021	+209
Quarter 2 Total	4,495	5,473	5,988	515
July	1,600	1,869	2,085	+216
August	1,623	1,803	1,995	+192
September	1,541	1,716	1,933	+217
Quarter 3 Total	4,764	5,388	6,013	625
October	1,685	1,808	1,880	+72
November	1,449	1,502	1,772	+270
December	1,500	1,706	1,880	+174
Quarter 4 Total	4,634	5,016	5,532	+516
Year to Date Total	17,934	20,649	22,881	+1,032

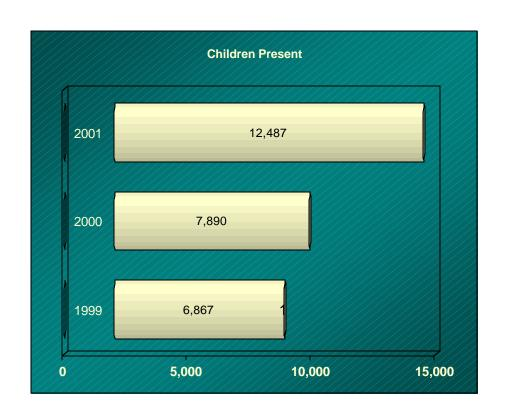
In the month of July 2001, 2,085 incidents were reported which made it the highest reporting month. February with the fewest incidents in any given month, reports received were 1,642.



12,487 children were present 54.6% of the time in 2001.

Children present

	1999	2000	2001
# of children present	6,867	7,890	12,487



2000-2001 Incidents reported, Victim/Offender information, and Children Present

	2001 Estimated	% of State	2000 Offenses	2001 Offenses	Change	% of State	2000 Female	2001 Female	2000 Male	2001 Male	2000 Female	2001 Female	2000 Male	2001 Male	2000 Children	2001 Children	Change
	Population		Reported	Reported	of	Total	Victims	Victims	Victims	Victims	Offenders	Offenders	Offenders	Offenders	Present	Present	of
CONTRIBUTING AGENCY	Opulation	i op.	Reported	Reported	Oi	Total	VICIIIIS	VICIIIIS	VICIIIIS	VICIIIIS	Arrested	Arrested	Arrested	Arrested	i ieseiit	1 1636III	OI I
CONTINUE TING AGENCY											711100100	711100100	711100100	711100100			
CARSON COUNTY	ı																
Carson City SO	54,171		497	413	-84		392	329	165	138	81	60	209	194	226	100	-126
County Total	54,171	2.54%	497	413	-84	1.80%	392	329	165	138	81	60	209	194	226	100	-126
CHURCHILL COUNTY																	
Churchill CO SO	16,766		79	75	-4		67	59	29	24	20	13	47	51	38	48	+10
Fallon PD	8,162		41	60	+19		36	50	10	18	5	10	19	24	21	73	+52
County Total	24,928	1.17%	120	135	+15	0.59%	103	109	39	42	25	23	66	75	59	121	+62
CLARK COUNTY																	
Boulder City PD	14,760		130	232	+102		109	180	69	105	16	18	32	53	42	122	+80
Clark CO Schools PD	267,697		1	11	+10		1	8		3	0	2	1	6	1	6	
Henderson PD	196,780		1,528		+69		1,163	1,174	464	473	293	277	628	626	577	834	+257
Las Vegas Metro PD	1,134,478		12,614	14,357	1,743		9,975	10,995	3,346	3,704	1,706	1,853	4,792	5,245	4,536		+2,481
Mesquite PD	11,940		77	54	-23		58	44	36	15	31	13	59	40	15		
North Las Vegas PD	127,897		1,351	1,641	+290		1,125	1,322	347	463	146	183	462	543	704	1,002	+298
UNLV	24,500		9	4	-5		6	4	5	0	1	1	3	2	0	v	
County Total	1,778,052	69.68%	15,710	17,896	+2,186	78.21%	12,437	13,727	4,267	4,763	2,193	2,347	5,977	6,515	5,875	9,024	+3,149
DOUGLAS COUNTY																	
Douglas CO SO	43,450		256	256	0		198	180	99	104	50	49	122	109	85	185	+100
County Total	43,450	2.04%	256	256	+0	1.12%	198	180	99	104	50	49	122	109	85	185	+100
ELKO COUNTY																	
Carlin PD	2,166		21	19	-2		19	18		2	4	2	12		11	13	
Elko CO SO	21,604		100		-5		150	136		44	21	10	57	58	89		
Elko PD	17,093		186		-20		89	84	25	32	10	8	39		49	71	+22
Wells PD	1,191		2	0	-2		2	0	_	0	0	0	2		1	0	
West Wendover PD	4,614		69		-8		49	43		18					31	32	
County Total	46,668	2.19%	378	351	-37	1.53%	309	281	106	96	48	35	145	121	181	265	+84
ESMERALDA COUNTY																	
Esmeralda CO SO	1,038		2		0		1	0		0	1	0	0		2	_	
County Total	1,038	0.05%	2	0	0	0.00%	1	0	1	0	1	0	0	0	2	0	-2
EUREKA COUNTY									_				_	_		_	
Eureka CO SO	1,506		1	4	+3		1	3		1	1	0	0		1	6	
County Total	1,506	0.07%	1	4	+3	0.02%	1	3	0	1	1	0	0	2	1	6	+5
HUMBOLDT COUNTY																	
Humboldt CO SO	9,163		35		+5		30	32	9	12	4	4	19		19		
Winnemucca PD	7,001		89		-28		73	46		18		8	30		40		
County Total	16,164	0.76%	124	101	-23	0.44%	103	78	32	30	15	12	49	37	59	73	+14

184

2000-2001 Incidents reported, Victim/Offender information, and Children Present

<u> </u>	CONTRIBUTING AGENCY	2001 Estimated Population	% of State Pop.**	2000 Offenses Reported	2001 Offenses Reported	Change of	% of State Total	2000 Female Victims	2001 Female Victims	2000 Male Victims	2001 Male Victims	2000 Female Offenders Arrested	2001 Female Offenders Arrested	2000 Male Offenders Arrested	2001 Male Offenders Arrested	2000 Children Present	2001 Children Present	Change of
Ī	ANDER COUNTY																	
	Lander CO SO	5,761		19	65	+46		16	48	10	19	2	7	11	28	9	38	+29
_	County Total	5,761	0.27%	19	65	+46	0.28%	16	48	10	19	2	7	11	28	9	38	+29
Ī	INCOLN COUNTY																	
	Lincoln CO SO	3,861		0	7	+7		0	4	0	3	0	0	0	5	0	6	+6
_	County Total	3,861	0.18%	0	7	+7	0.03%	0	4	0	3	0	0	0	5	0	6	+6
Ī	YON COUNTY																	
	Lyon CO SO	34,440		197	233	+36		162	195	78	80	26	27	81	94	91	215	+124
	Yerington PD	2,889		5	7	+2		3	6	3	1	1	0	0	3	4	5	+1
_	County Total	37,329	1.76%	202	240	+38	1.05%	165	201	81	81	27	27	81	97	95	220	+125
Ī	MINERAL COUNTY																	
	Mineral CO SO	4,743		66	56	-10		46	30	37	29	12		19	14	29	45	
_	County Total	4,743	0.22%	66	56	-10	0.24%	46	30	37	29	12	8	19	14	29	45	+16
Ī	NYE COUNTY																	
	Nye CO SO	34,384		272	238	-34		218	180	107	101	45	48	131	123	131	195	+64
185	County Total	34,384	1.61%	272	238	-34	1.04%	218	180	107	101	45	48	131	123	131	195	+64
-	OTHER COUNTY																	1
	Nevada Highway Patrol	0		3	2	0		0	0	0	0	0	0	0	0	0	0	0
_	County Total	0	0.00%	3	2	0	0.00%	0	0	0	0	0	0	0	0	0	0	0
Ī	PERSHING COUNTY																	1
	Lovelock PD	2,144		16	12	-4		15	9	3	5	3	2	11	6	7	3	-4
	Pershing CO SO	4,729		20	19	-1		19	11	7	9	9	5	0	6	13	25	+12
	County Total	6,873	0.32%	36	31	-5	0.14%	34	20	10	14	12	7	11	12	20	28	+8
-	STOREY COUNTY																	
	Storey CO SO	3,714		34	30	-4		29	26	9	9	7	5	20	1	14	17	+3
_	County Total	3,714	0.17%	34	30	-4	0.13%	29	26	9	9	7	5	20	17	14	17	+3
7	WASHOE COUNTY																	
	Pyramid Lake PD	0		18	0	-18		18	0		0	2	0	5	0	6	0	-6
	Reno PD	186,883		1,644	1,658	+14		1,308	1,334	429	397	196		628		509	1,184	+675
	Sparks PD	71,753		904	936	+32		719	732	283	253	123	145	373	422	382	571	+189
	TMCC	12,331		0	0	0		0	0		0	0		0		0		0
	UNR	15,000		4	0	-4		3	0		0	0		3	0	1	0	-1
	Washoe CO Schools PD	57,592		7	1	-6		5	0	3	1	2	0	4		3	2	-1
	Washoe CO SO	94,634		340	444	+104		254	313	104	150	48		171	207	197	390	+193
_	County Total	438,193	16.56%	2,917	3,039	+122	13.28%	2,307	2,379	824	801	371	390	1,184	1,298	1,098	2,147	+1,049
1	WHITE PINE COUNTY		ļ															
	White Pine CO SO	8,783		15	17	+2		10		5	1	4	5	11	12	6	17	+11
_	CountyTotal	8,783	0.41%	15	17	+2	0.07%	10		5	1	4	5	11		6		+11
- 3	State Quarter Total *	2,132,498	######	20,652	22,881	+2,222	99.97%	16,369	17,611	5,792	6,232	2,894	3,023	8,036	8,659	7,890	12,487	+4,597

^{*} This population number does not include students.

^{**} May not add to 100% because of rounding of numbers

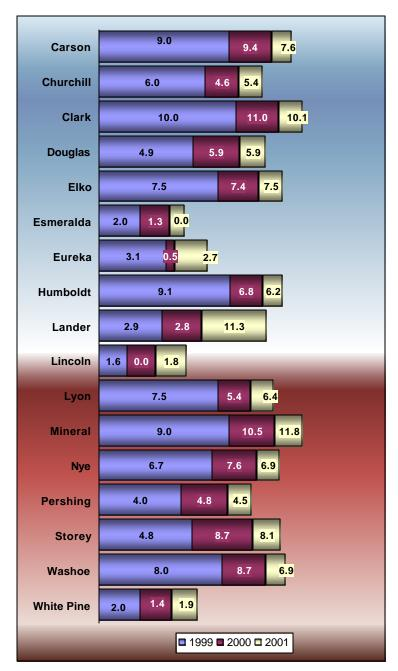
POPULATION AND CRIME RATES FOR DOMESTIC VIOLENCE

Crime rate - The Nevada Domestic Violence Crime Rate is based on the occurrence of all reported incidents incidents per 1,000 residents of the state. The population utilized was 2,132,498, the latest available estimates for 2001 from the Nevada State Demographers Office as of 7/01/02. A total of 22,881 domestic violence incidents were reported in 2001. As such, the crime rate for domestic violence in Nevada is 10.7 per 1,000. The County Domestic Violence Crime Rate is also based on the occurrence of all reported incidents in a county per 1,000 residents of that county.

To compute the crime rate, divide the state or county population by 1,000 and divide the number of offenses by that number.

Domestic Violence Crime Rates

County	1999	2000	2001
Carson	9	9.4	7.6
Churchill	6	4.6	5.4
Clark	10	11	10.1
Douglas	4.9	5.9	5.9
Elko	7.5	7.4	7.5
Esmeralda	2	1.3	0
Eureka	3.1	0.5	2.7
Humboldt	9.1	6.8	6.2
Lander	2.9	2.8	11.3
Lincoln	1.6	0	1.8
Lyon	7.5	5.4	6.4
Mineral	9	10.5	11.8
Nye	6.7	7.6	6.9
Pershing	4	4.8	4.5
Storey	4.8	8.7	8.1
Washoe	8	8.7	6.9
White Pine	2	1.4	1.9



There were a total of 238 Protective Orders reported in place at the time of the incident for 2001.

Protective Orders in Place

	1999	2000	2001
Female	42	46	49
Male	192	250	189

